Adopted Budget FY 2016/2017 Escambia County, Florida



Grover C. Robinson, IV Chairman District 4

Wilson B. Robertson Vice-Chairman District 1

Lumon J. May Commissioner District 3 Douglas Underhill Commissioner District 2

Steven Barry Commissioner District 5

Jack Brown County Administrator





GOVERNMENT FINANCE OFFICERS ASSOCIATION

Distinguished Budget Presentation Award

PRESENTED TO

Escambia County Florida

For the Fiscal Year Beginning

October 1, 2015

Jeffrey R. Ener

Executive Director





TABLE OF CONTENTS

GENERAL BUDGET INFORMATION	
Budget Message	
Overview & Guide to Budget	
Map of Escambia County	25
Information About Escambia County	27
Comparison Tables	
Budget Philosophy and Process	
Budget Calendar	
Financial Policies	
SUMMARY SCHEDULES	
Budget Summary	5 ²
Revenue by Source	55
Major Revenue Sources	
Expenditures by Function	
Detail of Interfund Transfers	
Position Summary	
BOARD OF COUNTY COMMISSIONERS	_
BCC Organizational Chart	
Fund Names and Numbers by Department BCC and Non-Departmental Programs	
County Attorney	
County Administrator	
Community and Media Relations	107
PUBLIC WORKS DEPARTMENT	109
DEVELOPMENT SERVICES DEPARTMENT	139
HUMAN RESOURCES DEPARTMENT	149
PARKS & RECREATION DEPARTMENT	163
NEIGHBORHOOD & HUMAN SERVICES DEPARTMENT	175
ASSISTANT COUNTY ADMINISTRATOR	201
MANAGEMENT & BUDGET SERVICES	205
LIBRARY SERVICES DEPARTMENT	225
INFORMATION TECHNOLOGY DEPARTMENT	233
WASTE SERVICES DEPARTMENT	243
NATURAL RESOURCES MANAGEMENT DEPARTMENT	26
ASSISTANT COUNTY ADMINISTRATOR	285
CORRECTIONS DEPARTMENT	289
PUBLIC SAFETY DEPARTMENT	
FACILITIES MANAGEMENT DEPARTMENT	
BUILDING SERVICES DEPARTMENT	349



ELECTED OFFICIALS	
Sheriff	37
Property Appraiser	37
Tax Collector	
Supervisor of Elections	38
Clerk of the Circuit Court & Comptroller	
Merit System Protection Board	38
JUDICIAL SERVICES	
State Attorney	389
Public Defender	
Medical Examiner	40
Judicial Services	40
Court Administration	
PROPRIETARY FUND ACTIVITIES	42
Operations & Working Capital Summary	
BONDS AND CONSTRUCTION	
Description of County Debt	43
Debt Service and Bond Redemption	
Purpose of the Capital Improvement Program	44
FY 2016/2017 Capital Improvement Program	
APPENDIX	
Glossary	45
Fund Structure and Governmental Accounting	
Grants Provided to Community Service and Other Agencies	
Grants to be Received	



September 30, 2016

Board of County Commissioners County of Escambia 221 Palafox Place Pensacola, Florida 32502

Re: Fiscal Year 2016/17 Adopted Budget

Honorable Members:

I am presenting the Fiscal Year 2016/17 Adopted Budget in accordance with my responsibility, as outlined in Florida Statutes Chapter 129.03(3).

VISION AND MISSION STATEMENT, POLICIES AND GOALS

Vision Statement: Escambia County - Exceeding expectations and leading the way through excellence in service and quality of life.

Mission Statement: To provide efficient, responsive services that enhance the quality of life, meet common needs and promote a safe and healthy community.

Current and Future Initiatives: The Adopted Budget was developed around the framework set by the County's strategic planning initiative. The primary themes of the strategic initiative are to Improve Customer Service, Restore Public Trust & Confidence, Economic Development, Maintenance of Infrastructure, and Fiscal Responsibility.

Improve Customer Service:

We strive for ways to be more functional, effective, and efficient organizationally, as well as a good steward of tax payer dollars. This coming year we pledge to continue becoming ever more customer centric, and focus on providing the best possible service to the citizens of our County at the lowest possible cost.

Long Term Goal: Adopt Process Improvement Methodology to assess our Public Service

Process improvement is the key. We will strive to promote and adopt process improvements in all that we do as local government. If problems arise in the processes themselves, we will undertake a thorough review of the process to determine ways to change and improve them; that is our goal. The County will continue its commitment to process improvement and performance excellence.

County employees, including management, continue their commitment to customer service and quality. For FY2016/17 the County is increasing the number of vehicles with tracking systems and support for monitoring the whereabouts of County vehicles, expansion of the fraud-waste-abuse hotline, these initiatives allow continuous tracking and reporting, allowing employees and citizens to have more involvement in their government. These initiatives are working well and are part of our plan to improve our service levels to the community and to go above and beyond what is expected.

The County will continue using the Public Works work order system and the Citizen Support Portal. The work order system is a centralized medium for work orders, phone, smart phone, and internet requests. It also has the capability to track the status of these requests creating greater efficiencies, while the citizen portal is another avenue for citizen requests for information. The records management system and the continuation of the modified alphanumeric mnemonic filing system is used to standardize our filing processes in accordance with Florida Law. It is our goal to generate as many records as possible in electronic format and make them available for our citizens. For FY15/16 we disposed of 758.80 cubic ft. and 3.83 GB of data and files. Other efficiency gains include electronic payroll, electronic payables, and electronic change order submissions to the Clerk's Office. Also noteworthy, the



Clerk's Office has converted/migrated to the County's email server as well as partnered with the Property Appraiser's Office on a new integrated Value Adjustment Board (VAB) Software System. We strive to find ways to incorporate services between other county government agencies to reduce costs and increase functionality.

Restore Public Trust & Confidence:

Government bureaucracy has become synonymous with endless and unnecessary red tape inflicted by uncaring civil servants. It is the never ending goal and the challenge of Escambia County to change that image. To that end, the County staff continues the implementation of the ethics policy, annual ethics training, conducting annual community and employee surveys, and education of the public and media on our county processes.

<u>Long Term Goal:</u> Enhance the relationship between Escambia County government, its citizens and the media through positive public and media relations

The office of community and media Relations is responsible for proactively coordinating county communications and releasing accurate and timely information to Escambia County residents, the media and board of county commissioners' employees. CMR assists with heightening awareness of the county's mission, programs, policies, initiatives and services in order to foster good relationships with our citizens and media partners. Acting as a full-service communication office for county departments, our services include:

- Developing educational and outreach campaigns for county departments in order to better inform residents of county services
- Answering questions for our residents about county services
- Writing, designing and distributing the county's informational products including press releases, mailers, reports, guides, fact sheets, newsletters and service brochures
- Coordinating the streaming, closed captioning, and broadcast of county commission meetings
- Providing photo, video and social media coverage of county events and commissioner activities, including town hall meetings, parks and recreation events, neighborhood outreach and more
- Scripting and producing original programming for ECTV
- Website content and design management
- Overseeing the county's social media account
- Day to day and crisis media relations, including 24/7 availability to the media
- Organizing and assisting with special events
- · Working in the field during emergencies

Long Term Goal: Restore Public Trust

The County has fifteen (15) Departments/equivalents for Fiscal Year 2016/17 that provide access and assistance to the public. There was a reorganization of Board Departments during FY14/15 that realigned the County structure to include an additional Assistant County Administrator in order to continue to streamline responsibilities, reporting, resources, personnel, and services to more effectively provide the community higher levels of service along with functionality.

The new County website www.myescambia.com was online and available during the month of July 2016 and has many updates for greater utility, transparency, and access to their local government. The site has a revised look and feel for our citizens; we are also utilizing the citizen's portal powered by GovQA that allows questions on any variety of subjects and to get quick responses from the County. The County continues this positive trend into the future and to address any deficiencies in an ongoing capacity.

Improve Economic Development:

The County has promoted activities and programs designed to improve the quality of life in Escambia County and to build a sustainable, livable community by implementing the goals and objectives contained in the Escambia County Comprehensive Plan. Specific activities and programs, which were completed last year, related to future land use planning, transportation planning, affordable housing, infrastructure monitoring, coastal management, conservation, recreation, improving intergovernmental and community relations, capital improvement monitoring,



community redevelopment and economic development are highlighted in the 2015 Comprehensive Plan Implementation Annual Report.

<u>Long Term Goal</u>: Promote Activities and Programs that Improve the Quality of Life and Build a Sustainable, Livable Community

In an effort to keep pace with growth and changes in the law, the County continues the process of rewriting its land development code with the intent of eliminating inconsistencies and streamlining multiple processes. This in turn is intended to make the development review process more efficient while boosting the standards demanded by the local community and the State of Florida. Recent changes to the Florida Statutes have returned much of the Comprehensive Planning Process to local government. County staff is poised to take on these additional challenges with limited resources.

The centrally located One-Stop Facility located on Fairfield Drive handles all the various county permitting and zoning issues under one roof, providing a greater level of convenience and service to the citizens of Escambia County. The Pensacola Bay Center formerly called the Pensacola Civic Center located in downtown Pensacola has approximately 10,000 seats for concerts and other forms of entertainment including Pensacola's Ice Flyers hockey team. The County has also purchased a garbage transfer station formerly owned by Allied Waste that funnels more local waste materials to the County Landfill. The Landfill maintains great success with the "landfill to gas" project that converts methane gas to energy also known as "Green Energy" in conjunction with Gulf Power as a new sustainable revenue source for the County and potentially county vehicles.

The Escambia library system ranks nearly last in the State for the percentage of the population with a library card, total attendance at library programs and square footage of library space per capita. In an effort to remedy this, the county recently completed additional branch libraries, one in the southwestern section of the county and one in the northernmost area with the addition of the Old Molino School branch library bringing our total number of Library locations to 7. For Fiscal Year 16/17 the Library System is consolidated under County governance with oversight from the Library Board of Governance (BOG) and maintains a dedicated funding source with a millage of .3590 levied county-wide that generates approximately \$5.5 million in funding.

Long Term Goal: Foster Economic Growth and Development

One of the primary focuses of the Board of County Commissioners during the budget process is to continue the enhancement of neighborhood services throughout the County. As a result there are some areas within the County that are of interest to become a (Tax increment Financing) TIF District. Those locations are in Ensley, Oakfield and Atwood. For Fiscal Year 16/17 the Board provided direction to increase the TIF increment from 65% to 75% which increased funding by \$510,000 in the TIF Districts. Escambia County currently has a total of 15 TIF Districts for budgeting purposes. The TIF Districts fund a variety of Community Redevelopment Areas (CRA) in the County. These funds are used to pay for infrastructure improvements in these districts, neighborhood programs, safety initiatives, and are intended to alleviate the blight felt in these communities as well as increasing property values.

Post recovery from hurricane and damage to the Gulf of Mexico, newer and more up-to-date hotel/motel facilities have been constructed. This has lead to a current revenue stream approaching nearly \$10 million annually in bed tax collections. The County has also undertaken various bond defeasements and bond refinancing that were partially funded with the "bed tax"; this action unallocated recurring funds of \$1.1 million for tourism related activities in previous fiscal years. The bed tax will contribute approximately \$1.3 million annually through 2019 toward debt service and satisfaction of these bonds. BP provided grant funding to boost tourism revenues due to the gulf oil spill and the resulting increases in collections were roughly 9.1% between FY2014 and FY2015. Currently, the County is working with the Federal Government and State of Florida for project and grant funds associated with the Restore Act, Natural Resource Damage Assessment (NRDA), and the National Fish and Wildlife Federation (NFWF) relative to the coastal counties affected by the oil disaster. As part of this endeavor for Fiscal Year 16/17 the County maintains its relationship with Visit Pensacola to do a consolidated marketing and tourism efforts for the greater Pensacola Area. These activities enhance the County's ability to protect and expand one of its major industries and compete with areas such as Destin, Florida, and Gulf Shores, Alabama as well as aid in local job creation.

Central Commerce Park was developed using a combination of County funds and State and Federal grants. The County is now marketing properties in this park using partnerships with the newly named Greater Pensacola Chamber of Commerce and through an on-line auction place, which allows the County to reach a wider audience and saves time and money for receiving sealed bids. In Fiscal Year 2016 the county did not sell any commercial lots in the various Commerce Parks due to current economic conditions. These transactions contribute to the county government



coffers in the form of land sale proceeds and property taxes, and spurs economic development by luring new businesses to the area. Adding to the economic development initiative, the county has partnered with the Greater Pensacola Chamber of Commerce to move forward with land sales in the Technical Park located in the downtown area next to the Pensacola Bay Center. The park was partially funded with Local Option Sales Tax (LOST) funding.

The County is also involved in a land swap with the United States Navy for design of an additional commerce park to grow the local economy. The OLFx Navy property is located in District 1 or the Beulah Area off 9 mile road; geographically close to Navy Federal Credit Union, it is a prime location for economic growth and close access to Interstate I10. A new exit is also in the planning stages to facilitate this potential growth moving forward. An additional property called OLF8 was purchased in Santa Rosa County as a land exchange so the Navy would still have available property for their future use and associated training activities.

On October 4, 2007, and May 5, 2009, the County adopted Economic Development Incentive Ordinances. The first of their kind in Escambia County, they provide rebates/grants of local taxes/funding to companies in targeted industries that create a minimum of 10 new jobs in the County with an average salary greater than \$31,500. The County is also donating business lots in the new Technical Park for qualified industries as well as EDATES. Additionally, incentive funding granted to Navy Federal Credit Union assists with facility expansions and increased employment initiatives as part of our unprecedented initiatives to stimulate and grow the local economy.

Maintain Infrastructure:

It is of vital importance that the county maintains its infrastructure such as the roads, bridges and stormwater holding ponds. Well maintained infrastructure adds to public safety initiatives undertaken by the County, we also leverage our dedicated funding source or the Local Option Sales Tax approved by voter referendum for this purpose. As part of these initiatives County Code Enforcement is more involved in making sure our neighborhoods are clean and meets county codes. We are currently using the ACCELA Software information system to keep our citizens and County Commissioners informed of code, roads, and building permit activities in real time.

Long Term Goal: Capital Improvement Elements & Projects

During November of 2014, the citizens of Escambia County voted to extend the one-cent local option sales tax (LOST) for infrastructure that will begin in 2018. This is the fourth time the citizens have approved levying this tax. The county has invested more than \$378,000,000 in the county's infrastructure with the current and third allocation of LOST between 2008 and 2018. The proceeds of this tax has made large investments in the construction of new libraries including a new "main" branch, road reconstruction and dirt road paving, drainage improvements and vehicle replacements for EMS, the Fire Department and the Sheriff's Office. It is anticipated that some portion of this tax will contribute towards the construction of the new Escambia County Jail Facility. Of this amount non-residents of the county will pay one-third of the tax; thus minimizing the amount paid by the citizens of the county.

The new Pensacola Bay Bridge Project is moving forward that will have a major impact on the Greater Pensacola Area for years to come. A new replacement bridge will cost an estimated \$399 million connecting downtown Pensacola with the City of Gulf Breeze. The Florida Department of Transportation has allocated funds to cover the cost of the new bay bridge to replace old and aging infrastructure. The new bridge will have 3 lanes per bridge span, includes bike and walking paths, and an estimated completion date of Winter/2020. We are also in the process of implementing a ferry service from Downtown Pensacola to Pensacola Beach. The Ferry boat can hold a maximum of 149 passengers and an excursion time of 30-45 minutes each way at an estimated cost of \$15-\$20 per day per person. This is expected to reduce traffic congestion and lower the number of vehicles on Pensacola Beach.

In January of 2010 the County received Federal funding for energy infrastructure improvements in the amount of \$2.6 million. This funding was allocated for three specific projects that include energy upgrades to the Blanchard and Old County Courthouse Buildings located downtown as well as the Road Prison Geothermal HVAC, and Landfill to Gas Energy Projects. The downtown and Road Prison Geothermal energy projects are now complete and the Landfill to Gas project is now functional. The Landfill project's system converts methane gas into energy that is sufficient enough to power more than 900 homes, with an average output of over 23,000 mmbtu per month. Revenue is realized from landfill gas-to-energy at a rate of \$2.70 per mmbtu and generates roughly \$700,000 per year. This "green" project earned the Solid Waste Department the U.S. Environmental Protection Agency's "Community Partner of the Year" award for 2010. These energy projects created substantial energy savings to the County now and into the future.



At the other end of the spectrum the County has dramatically increased neighborhood environmental enforcement activities as well as implementation of a new complaint tracking system. Environmental Enforcement has assisted in concentrated enforcement sweeps in target neighborhoods such as Myrtle Grove, Cottage Hill, Rolling Hills, Mayfair-Oakcrest, Montclair, Avondale, Century, Wedgewood, Brentwood and Davenport, Miles Subdivision, Ensley, Gonzalez, Cantonment and Farm Hill. The Brownsville, Englewood, Palafox and Warrington Community Redevelopment Areas were also targeted. In addition to the environmental enforcement sweeps, the County also instituted neighborhood cleanups. For Fiscal Year 15/16 the County cleaned up 460 illegal dump sites and disposed on over 234.08 tons of trash. These initiatives are intended to provide concentrated services in areas that need the most attention.

Fiscal Accountability:

It is our goal to provide the most efficient and effective budget strategies to the citizens of Escambia County. We will continue to capitalize on alternative revenue sources while not increasing the ad-valorem millage rates for our property owners.

Long Term Goal: Promote Fiscal Responsibility & Cost Effectiveness

The 2008 Florida Amendment One forced reductions in local government millage rates and caps on advalorem growth. In Fiscal Year 2008/09 the Escambia County BCC reduced the millage rate from 8.017 to 6.9755 mills for a reduction of thirteen (13) percent in ad-valorem and an overall budget reduction of \$25,462,201. The County maintains the following millage levies for the FY 2016/17 Budget: the county-wide millage at 6.6165, the Library MSTU at .3590, and .6850 for the Sheriff's MSTU (No increase to the overall county millage rates from FY15/16). Consequently, the county continues to create prudent financial strategies in order maintain basic service levels to the residents of Escambia County and now include funding a consolidated Library System, County Jail, as well as Santa Rosa Island Authority (SRIA) Public Safety and Public Works under the BCC. The County incorporated and consolidated these SRIA Division functions during FY15/16 and conversely decreased the SRIA budget by an estimated \$4 million, and reduced lease fees on Pensacola Beach an equal amount. The County maintains these two SRIA Divisions for FY16/17 with improved service levels and response times on Pensacola Beach.

For the 2016/17 Fiscal Year staffing revisions were necessary to address service level changes needed within a few County Departments. For instance, an additional allocation of 24 new firefighters to staff fire stations and 4 EMT /Paramedics for ambulance service, 2 dispatchers and 2 call-takers for 911 Communications was necessary to provide public safety services to the citizens after a thorough review of those operations. Total position counts are now up by 39 for operations under the Board of County Commissioners. We continue discussions with the other constitutional officers and other governmental organizations to gain efficiencies of scale through consolidation efforts and promote cost effectiveness on a range of issues including employee benefits, financial systems, and geographic information systems.

OVERVIEW OF COUNTY GOVERNMENT

Growth and Service Requirements: Nearly all of the growth in the county in the last ten years has been in the unincorporated area of the county. Escambia County has a current population estimated at greater than 300,000 Citizens, which means county government provides services to the largest "city" in the County, with an urban population of more than 230,000. These urban-type services provided by the Board include parks and recreation, public works, growth management, engineering, code enforcement, social and veteran's services, fire protection services and a host of internal services such as information resources and facilities management. In addition, the Board provides emergency operations, emergency medical services, building inspections, environmental protection programs, mass transit, the bay (civic) center, and solid waste disposal facilities.

The Board is also responsible for funding a wide array of county-wide services that are provided by other Constitutional Officers such as the Clerk of the Circuit Court, Tax Collector, Property Appraiser, Supervisor of Elections, Sheriff's Law Enforcement, Jail Facilities, and certain court functions.



OVERVIEW OF ADOPTED BUDGET

The Government Finance Officers' Association of U.S. and Canada presented, for the twentieth year, an award for Distinguished Budget Presentation to Escambia County for its Fiscal Year 2015/16 Annual Budget. The County has also been presented with the Certificate of Achievement for Excellence in Financial Reporting for the 33rd time.

Balanced Budget: State law requires that the Board adopt a balanced budget; that is, projected expenses must be funded by available revenue sources. The Fiscal Year 16/17 budget was balanced at the prior year fiscal year's levies; 6.6165 County-wide millage rate, .3590 Library MSTU millage rate, and .6850 for the Law Enforcement MSTU. This budget includes a 3% pay increase for all BCC and the Constitutional Office employees. The County maintains its commitment to responsible levels of taxation.

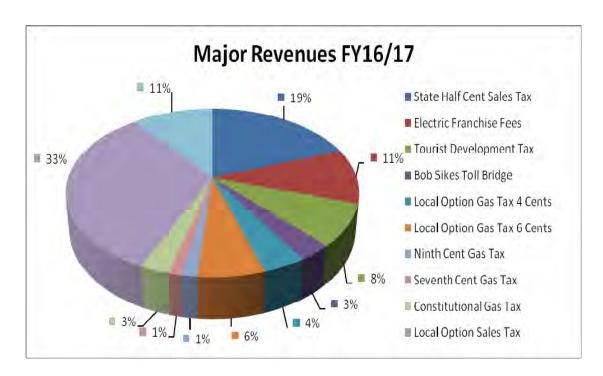
Santa Rosa Island (SRI), a gulf-front community within the County, is comprised of governmental properties and privately held leasehold properties. The term on these land leases is ninety-nine (99) years with automatic options to renew. In October of 2004 the improvements on the leasehold properties were placed on the tax roll for the first time, the ensuing residential lawsuit was won in the County's favor and held to be taxable by the trial court allowing the taxation of improvements on Pensacola Beach. The Property Appraiser has placed the land associated with the leasehold properties on the tax roll; generating an estimated \$3.5 million in additional recurring property tax revenue, also resulting in continued litigation. During Fiscal Year 13/14 the cases involving improvements on Pensacola Beach were resolved in the County's Favor. During Fiscal Year 15/16 certain cases involving land taxes associated with condominiums were not ruled in the County's favor by the Florida Supreme Court; however other land taxes are anticipated to remain on the tax roll. The Public Safety and Public Works Divisions of the SRIA Budget migrated over to Escambia County and are performing very well with increased services levels. These General Fund components are funded from recurring property tax revenues on Pensacola Beach. The County has escrowed SRI taxes totaling \$9.8 million pending the outcome of the remaining lawsuits.

Future Operating Impact: There continues to be pressure from a variety of sources on county governmental revenue streams, some of these pressures have been mitigated by funding various functions in other legally allowable funds instead of the General Fund. The Library MSTU is levied for FY2016/17 and fully funds the County Library System, and associated operations with no overall county-wide tax increases. The Library is also funded outside the General Fund and has the MSTU as a dedicated funding source. The county-wide millage rate was reduced as an offset to the Library MSTU. The 4 penny gas tax is a levy for Mass Transit and generates roughly \$4.4 million and removes a recurring \$3.7 million dollar subsidy from the General Fund annually. These actions provide additional funding for general governmental purposes along with modest increases in property tax values. The County continues moving forward with building a modern 1,476 bed Jail with the use of Insurance, LOST, and FEMA funding to secure the cost of building the new facility and eliminating the much older main jail, this action should reduce operating costs in the short term and trend back up somewhat over time.

Major Revenues: The Office of Management and Budget prepares financial reports for the Board as requested. These reports highlight major revenue trends in the current year as compared with the previous fiscal year. The Half Cent Sales Tax, Tourist Development Tax, Local Option Sales Tax, and Bob Sikes Toll Bridge Revenues are pledged to fund debt service on outstanding bond and other debt issues detailed in the Bonds and Construction portion of this document. The Ninth Cent Gas Tax is dedicated to enhance transportation functions. The Local Option Gas Tax, Seventh Cent Gas Tax and the balance of the Constitutional Gas Tax are used to fund the operations, maintenance and capital equipment needs of the Road Department and the Engineering Department.



Revenues and the balance of the available Sales Tax Revenue are used to fund General Fund operations. The following is a summary of these <u>Major</u> Revenues estimated in the Adopted Budget as compared with the Fiscal Year 2015/16 Adopted Budget:



	Actual	Adopted	Adopted	%
Revenue	FY 13/14	FY 15/16	FY 16/17	Change
State Sales Tax	\$22,513,588.56	\$21,350,000.00	\$21,450,000.00	0.47%
Electric Franchise Fees	\$11,830,914.09	\$11,000,000.00	\$11,700,000.00	6.36%
Tourist Development Tax	\$9,159,624.05	\$8,100,000.00	\$8,900,000.00	9.88%
Bob Sikes Toll Bridge	\$3,537,142.49	\$3,280,000.00	\$3,475,000.00	5.95%
Local Option Gas Tax 4 Cents	\$4,600,034.83	\$4,320,000.00	\$4,468,950.00	3.45%
Local Option Gas Tax 6 Cents	\$6,866,198.74	\$6,875,000.00	\$6,900,000.00	0.36%
Ninth Cent Gas Tax	\$1,523,854.02	\$1,530,000.00	\$1,575,000.00	2.94%
Seventh Cent Gas Tax	\$1,342,336.18	\$1,290,000.00	\$1,330,000.00	3.10%
Constitutional Gas Tax	\$3,061,992.18	\$2,955,000.00	\$3,025,000.00	2.37%
Local Option Sales Tax	\$39,560,886.26	\$35,522,666.00	\$36,055,506.00	1.50%
Commercial Hauler Tipping Fees	\$11,825,698.54	\$8,900,000.00	\$11,850,000.00	33.15%
Total	\$115,822,269.94	\$105,122,666.00	\$110,729,456.00	5.33%



Funding Considerations: The following table illustrates the change in funding from Fiscal Year 2016 to the Adopted Budget:

	Adopted	Adopted	Adopted	Adopted	%
_	FY 13/14	FY 14/15	FY 15/16	FY 16/17	Change
Board Departments	\$67,074,174	\$70,342,287	\$77,360,278	\$81,887,429	5.85%
Non-Departments	40,695,051	42,056,331	42,065,327	45,589,791	8.38%
Elected Offices & Boards	62,797,433	66,698,319	70,143,971	71,810,302	2.38%
General Fund	170,566,658	179,096,937	189,569,576	199,287,522	5.13%
Special Revenue	83,606,832	84,203,402	93,247,415	104,286,066	11.84%
Debt	6,995,583	9,183,146	10,661,864	11,466,310	7.55%
Capital Improvements	32,931,468	33,652,815	34,146,533	34,652,731	1.48%
Enterprise	41,712,584	42,660,623	47,495,803	49,088,016	3.35%
Internal Service	28,706,930	36,139,128	37,080,029	37,800,883	1.94%
Other	0	0	0	0	0%
Total County	\$364,520,055	\$384,936,051	\$412,201,220	\$436,581,528	5.91%

As it relates to the millage recommendations, the Adopted Budget is \$436,581,528 of which \$199,287,522 is to be funded from the General Fund.

The Adopted Ad Valorem property tax rates based on countywide assessments for Fiscal Year 2016/17, as compared with the prior year's property tax rates, are as follows:

Taxing Unit	FY 12/13	FY 13/14	FY 14/15	FY 15/16	FY 16/17
Countywide	6.976	6.976	6.617	6.617	6.617
Library MSTU	0.00	0.00	0.359	0.359	0.359
Law Enforcement MSTU	0.685	0.685	0.685	0.685	0.685
Total	7.661	7.661	7.661	7.661	7.661

OVERVIEW OF GENERAL FUND

Constitutional Officers, the Courts and Court Related Funding Issues: With regard to the General Fund, after providing for the Sheriff and other Constitutional Officers, Courts and State required appropriations, and Debt Services, the Board's departments are vying for 41% (\$81,887,429) in the Fiscal Year 2016-17 General Fund as compared to 41% (\$77,360,287) in the Fiscal Year 2015-16 General Fund Budget. The following is a summary of the Constitutional Officers and other mandated expenses in the General Fund:

The Property Appraiser's Adopted General Fund Budget is \$5,603,358, which is an increase of 2.10% from the previous year due to a 3% pay increase for employees and operating expense increases. The Property Appraiser is funded primarily by the General Fund and a reimbursement from Northwest Florida Water Management for work performed.

The General Fund's portion of the Tax Collector's Adopted Budget is estimated at \$4,421,691, which is a decrease of 1.62% from the previous year. A 3% pay increase is included for these employees. This amount is based on a formula of the prior year's collection of taxes for all taxing jurisdictions, including the School Board and municipalities, and is set by Florida Statute.

The Sheriff's General Fund Adopted Budget is \$55,438,635; up from the prior year's funding of \$53,774,834 for the Law Enforcement and Court Security Functions and includes a 3% pay increase. County Jail and associated funding is in the Detention and Inmate Medical Budgets under the BCC. Double time holiday pay for holidays worked by Sheriff's employees is included in the FY16/17 Adopted Budget. The Sheriff receives a portion of the Local Option Sales Tax every year. This fiscal year the Sheriff will receive an allocation of \$2,681,818 which will be used to purchase law enforcement vehicles and equipment.



The Supervisor of Election's Budget is \$2,225,074, which is a decrease of 4.87% from the prior year. This decrease is due to a reduction in operating expenditures, a 3% employee increase is included as well as poll workers for Fiscal Year 2016/17.

The Clerk of the Circuit Court's General Fund Budget increased 1.75% to a total of \$2,863,525 due to a reduction in filling fee revenues, a reduction in operating expenses, and a 3% pay increase for employees. After July 1, 2004, most of the expenses of the Clerk's budget related to court functions are funded from court filling fees and are no longer the responsibility of the Board of County Commissioners. The portions of the Clerk's budget that remain the Board's responsibility deal with the functions as Clerk to the Board and Finance.

Outside Agencies: For Fiscal Year 2016/17 the commitment for the Greater Pensacola Chamber of Commerce's Pensacola Economic Development Commission (PEDC) is funded as part of the overall County economic development initiative in the Economic Development Fund in the amount of \$550,000 respectively (Foundations for the Future and PEDC were combined in FY14/15). The Appendix Section of this document details all of the allocations to outside agencies for Fiscal Year 2016/17. The General Fund Budget includes a total of \$1,606,883 for outside agencies. The Tourist Development Tax will also contribute \$5,803,412 for outside agencies performing tourism related activities such as the Naval Aviation Museum and the Pensacola Sports Association.

Property Tax Revenues: For Fiscal Year 2016/17 we projected a conservative increase of .5% in assessed values and a corresponding collection in property taxes. The Property Appraiser certified the County taxable value at a 4.10% increase in property taxes over July of FY15/16 resulting in an estimated additional \$4 million allocated within the adopted Fiscal Year 16/17 Budget. We set aside \$2 million in recurring property taxes in budgeted reserves for the litigation escrow on the land at Pensacola Beach for Fiscal Year 2016/17. The Public Safety and Public Works functions previously funded by the Santa Rosa Island Authority (SRIA) are funded from recurring County and Pensacola Beach Taxes in the amount of \$3,678,952. The SRIA Budget was reduced by roughly 50% on property lease fees providing tax relief to Pensacola Beach residents for Fiscal Year 2015/16.

ADOPTED IMPROVEMENTS

<u>Control Expenditures</u> - The County will continue to review the economy and efficiency of all programs and those presented to the Board. Costs will be controlled utilizing several approaches that have been effective over the past year. For example, the purchase of heavy equipment will be based on life-cycle costing to include the annual maintenance cost of a vehicle. When the annual maintenance cost approaches the annual depreciable cost of a vehicle, the vehicle is replaced. The County will also use one-time revenues to pay off recurring debt service payments or one-time expenditures for specific types of equipment.

<u>Develop and Maintain Infrastructure</u> - The County recognizes the importance of infrastructure and its long-term maintenance. Maintenance of the existing infrastructure consisting of transportation systems, County buildings, drainage and parks are a first priority. In addition to maintenance, construction of future infrastructure must accommodate growth in population and is detailed in the County's Capital Improvement Program. Construction and maintenance are substantial costs and are funded through different methods. Maintenance of facilities and other infrastructure are paid with general revenues and, therefore, may impact future ad valorem millage rates.

A brief history, in Fiscal Year 2001/2002 the County embarked on the fulfillment of a multi-year plan to increase the amount of office space available for County functions. The County refinanced outstanding debt and borrowed additional funds to build an office campus in downtown Pensacola. This project comprised two new building facilities as well as a parking garage. These buildings house the Supervisor of Elections, the Property Appraiser, the Board portions of the Clerk of the Circuit Court, County Administration, County Commissioners and their staffs as well as several BCC departments. These buildings were completed in October, 2007. The additional funds have been used to construct a new facility that houses all of the County's permitting agencies under one roof. The One-Stop building on Fairfield Drive allows citizens to pull all required permits for development in one location. The One-Stop building was completed in September, 2010 to better serve the citizens of Escambia County. In June of 2014, Escambia County experienced an unprecedented flood event, with an estimated 24 inches of rain in a 24 hour period with substantial damage to infrastructure and equipment. As a result, we anticipate a final decision determining the location of the new Escambia County Jail out of the flood prone areas to occur in FY16/17. Funding options include LOST, FEMA, and Insurance Proceeds to build the 1,476 bed facility and associated office space.



<u>Maintain a Cohesive Service Driven Organizational Structure</u> - The importance of a service-driven organization will be emphasized and continually examined so that changes can be made to continue operating in an effective and efficient manner. Employee incentives, an effective administrative code, and enhanced employee training and education programs will allow the accomplishment of the Board's Policies and Goals.

<u>Identify Alternative Revenue Sources</u> - The entire organization is now mobilized to aggressively pursue, under Board and administrative direction, capitalizing on and maximizing the use of all available revenue sources, particularly in identifying and implementing alternative funding sources including grants. In all cases where user fees can and should cover the cost of the services provided, they will be used. In addition, it will be necessary to perpetually monitor funds that are not totally self-supporting so that the subsidies do not get out of control and reduce the net effect on ad valorem proceeds.

IN CLOSING

This is a complex budget and trying to address County needs, expanding responsibilities and services with limited funding is difficult, however County Government will be responsive and respective to our citizenry. The Adopted Budget is Administration's effort to complete this process in a timely and legal manner, while laying out a plan for restoring the integrity of the organization and achieving the essential objectives of providing effective and efficient services at the lowest possible cost.

Needless to say, this Adopted Budget has been a group effort, and I would like to thank all of the employees for their efforts. Special thanks go to the Office of Management and Budget, the Board Departments and the Elected Officials. Truly, their long hours and dedicated performances made this budget presentation possible.

I appreciate the opportunity to serve as Escambia's County Administrator and want to again pledge to continue the successful progress that has been made over the last few years. As one of the most important aspects of that pledge, and as indicated above, my staff and I stand ready to work with you in implementing the Fiscal Year 2016/17 Budget.

Sincerely,

County Administrator



Citizen's Guide to the Adopted FY17 Budget

Top 10 Things to Know

- 1 Escambia County Governance
- 2 Our Goals
- 3 Total Budget FY13-FY17
- 4 Where Do Your Property Taxes Go?
- 5 Millage Rate
- 6 Major Revenues
- 7 Adopted Total Budget
- 8 Capital Improvement Program Projects by Department
- 9 Constitutional Officers' Budgets
- 10 Adopted Budgetary Cost Summary

1 Escambia County Governance

Current Board of County Commissioners

Wilson Robertson
District 1 Commissioner

Doug Underhill

District 2 Commissioner

Lumon May

District 3 Commissioner

Grover C. Robinson, IV District 4 Commissioner

Steven Barry
District 5 Commissioner

County Administrator

Jack Brown



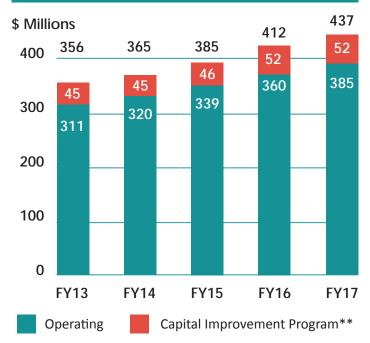
2 Our Goals

- Improve Customer Service
- Restore Public Trust, Confidence
- Improve Economic Development
- Maintain Infrastructure
- Fiscal Accountability

Vision

Exceeding expectations and leading the way through excellence in service and quality of life.

3 Total Budgets FY13-17



** Capital Improvement Program includes Capital and Debt Service

Where Do Your Property Taxes Go?





Escambia
County
(Unincorporated)

Escambia County

43.8 Escambia County3.2 Sheriff MSTU2.4 Library MSTU

49.4¢

Districts

.2 Water Management

.2¢

Escambia County School Board

34.2 School (State)16.2 School (Local)

50.4¢

5 Millage Rate*

Escambia County's FY16 countywide millage rate is 6.6165. Other Florida rates (FY15) range from 3.1275 (Monroe County) to 10.0 (Dixie, Hamilton, Liberty, Madison and Union Counties).

FY16 Millage Rates for Municipalities and Districts in Escambia County

City of Pensacola = 4.2895

Downtown Improvement Board = 2.0000

Town of Century = 0.9732

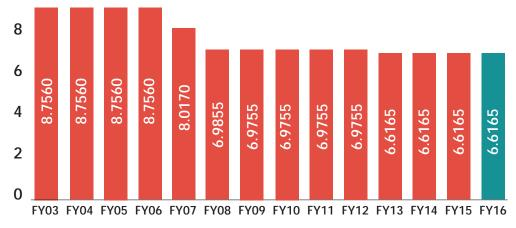
NWFL Water Management = 0.0366

Escambia School District:

By Local Board = 2.2100

By State Law = 4.6660

10 Escambia Countywide Millage Rate

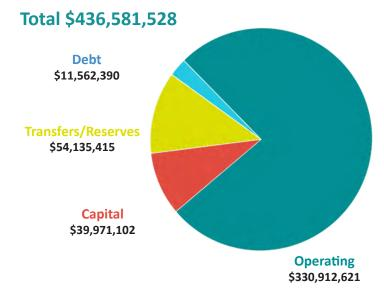


*Millage Rate - the tax rate that is applied to the assessed value of real estate. One mill is equivalent to \$1 in taxes per \$1,000 in taxable value. For example, if your property has a taxable value of \$100,000, and your assessed a a 1 mill tax rate, you'll pay \$100 in taxes. To calculate your actual tax bill based on the millage rate, take that rate, multiply it by the taxable value of your property, then divide by 1,000.

6 Major Revenues

Ad	FY16 lopted Budget	FY17 Adopted Budget
Property Taxes (Ad-valorem)	104,939,534	109,425,234
		, ,
Local Option Sales Tax (LOST)	35,522,666	36,055,506
Half-Cent Sales Tax	21,350,000	21,450,000
State Revenue Sharing	7,320,000	7,650,000
Local Option Gas Tax (LOGT)	6,875,000	6,900,000
Commercial Hauler Tipping Fe	ees 8,900,000	11,850,000
Electric Franchise Fees	11,000,000	11,700,000
Tourist Development Tax	8,100,000	8,900,000
Fire MSBU	13,201,049	16,327,550
Library MSTU	5,310,326	5,537,072
TOTAL	\$222,518,575	\$235,795,362

7 Adopted Total Budget



DEFINITIONS

Debt - Funds used to account separately for the principal and interest payments on bonds, commercial paper and other debt.

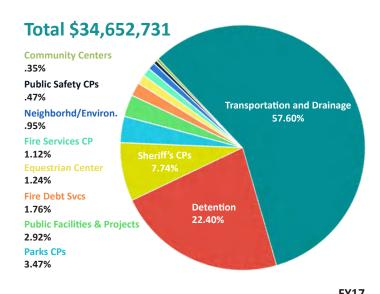
Capital - Purchase of land, construction of buildings, major improvements and construction of basic infrastructure.

Reserves - Funds that cannot be appropriated and spent or that are legally limited to use for a particular purpose.

Transfers - Funds transferred from one fund to another to assist in financing the services of the recipient fund.

Operating - expenses that are ongoing costs of providing government services as well as the maintenance and operations of facilities and infrastructure.

8 LOST Capital Improvement Projects by Department



	L11/
Departments	Adopted Budget
Dublic Footilities and Ducinete	Ć4 040 40E
Public Facilities and Projects	\$1,010,185
Transportation and Drainage	\$19,959,571
Neighborhood and Environmental Projects	\$328,000
Detention	\$7,761,796
Community Centers	\$119,932
Fire Services Capital Projects	\$387,854
Fire Lost Debt Services	\$610,805
Public Safety Capital Projects	\$162,000
Parks Capital Projects	\$1,202,641
Equestrian Center LOST	\$428,129
Sheriff's Capital Projects	\$2,681,818

9 Constitutional Officers' Total Budgets

Sheriff			\$55,4	95,65	9	
Property Appraiser	\$5,	603,35	8			
Tax Collector	\$4,	421,69	1			
Clerk of Courts	\$2,	863,52	25			
Court Administration	\$2,	769,31	7			
Supervisor of Elections	\$2,	225,07	4			
Brd of County Commissioners	\$1,	254,78	0			
State Attorney	\$71	3,730				
Public Defender	\$33	39,036				
Regional Conflict Counsel	\$0					
Guardian Ad Litem	\$0					
	10	20	30	40	50	60
				\$ [Million	IS

10 Adopted Budgetary Cost Summary

and Other Boards/Agencies Adopted Budget Budget

FY2017

% of Total

FTEs

Constitutional Officers

Property Appraiser	\$5,603,358	1.28%	70.00
Tax Collector	\$4,421,691	1.01%	100.00
Clerk of Courts	\$2,863,525	0.66%	42.66
Sheriff	\$55,495,659	12.71%	704.00
Supervisor of Elections	\$2,225,074	0.51%	15.00
Tourist Development	\$10,300,026	2.36%	0
County Attorney	\$1,462,398	0.33%	13.00
Medical Examiner	\$872,370	0.20%	0
Public Health Unit	\$337,649	0.08%	0
Merit System Protection Board	\$48,000	0.01%	0
Board of County Commissioners		0.29%	10.00
State Attorney	\$713,730	0.16%	0
Public Defender	\$339,036	0.08%	0
Court Administration	\$2,769,317	0.63%	18.00
Regional Conflict Counsel	\$0	0.00%	0
Guardian Ad Litem	\$0	0.00%	0
Sub-Total	\$88,706,613	20.32%	972.66
Departments (BCC Controlled)			
County Administration	\$1,252,909	0.29%	9.00
Corrections	\$46,561,228	10.66%	580.00
Neighborhood & Human Svcs	\$19,071,005	4.37%	20.00
Natural Resources Management	t \$4,536,465	1.04%	60.00
Human Resources	\$25,440,747	5.83%	16.00
Information Technology	\$3,794,614	0.87%	22.00
Management and Budget Svcs	\$11,231,864	2.57%	18.00
Development Services	\$2,125,241	0.49%	29.00
Facilities Management	\$10,018,529	2.29%	66.00
Public Works	\$26,000,692	5.96%	229.00
Public Safety	\$42,946,520	9.84%	474.00
Parks	\$1,492,376	0.34%	27.00
Community & Media Relations	\$383,110	0.09%	4.00
Economic Development	\$655,000	0.15%	0
Escambia County Area Transit	\$12,715,000	2.91%	0
Grants	\$866,219	0.20%	0
Northwest Florida Library	\$5,488,218	1.26%	77.00
Solid Waste/County Landfill	\$19,548,533	4.48%	47.00
Building Services	\$4,436,835	1.02%	65.00
Pensacola Bay Center	\$7,583,649	1.74%	0
Sub-Total	\$246,148,817	56.38%	1,743.00
Total Operating Budget	\$334,855,430	76.70%	
Total Non-Departmental	\$55,607,057	12.74%	
Local Option Sales Tax	\$34,652,731	7.94%	
Total Debt Service	\$11,466,310	2.63%	
	\$436,581,528		2,715.66
.o.a. county budget	¥ .50,501,520	_00.00/0	_,, _5.00

Office of Management and Budget

The Escambia County Office of Management and Budget Services is responsible for all aspects of the budgetary accounting system, including budget preparation, expenditure and revenue forecasting, monitoring and reporting. The office supports the policy and program initiatives of the Escambia County Board of County Commissioners and County Administrator by providing professional municipal finance and budget analysis assistance to functions under the Board.

Budget Manager: Stephan Hall **Phone:** (850) 595-4960 **Email:** sdhall@myescambia.com









AN OVERVIEW AND GUIDE TO THE ANNUAL BUDGET

This section is intended to assist those readers not familiar with the Escambia County budget documents, or local government organizations, in gaining an understanding of how the budget document is organized and what information is presented. The following sections provide information about Escambia County and detail regarding the Escambia County "Budget Philosophy and Process".

County Administrator's Budget Message

This section provides an overview of the entire budget and highlights how the County is responding to the needs of our community and the Board of County Commissioners' policy direction.

General Budget Information

This section provides general information about the County and its budget philosophy and process. It highlights the County's approved financial policies which form the foundation of the County's budget development and financial management processes.

Summary Schedules

This section provides a quick reference to basic budget information in a capsulized format. Tables, charts, and graphs show an overall picture of the County's budget from several perspectives; budget assumptions; a description of how various factors affecting the budget are projected; and information relating to the County's major revenue source - the property tax.

Budget by Department

This section provides a breakdown of the County's budget by department and contains a description of each department's function, goals, workload measures, and expenditure analysis.

Proprietary Fund Activities

This section provides detailed working capital summaries for the enterprise and internal service funds.

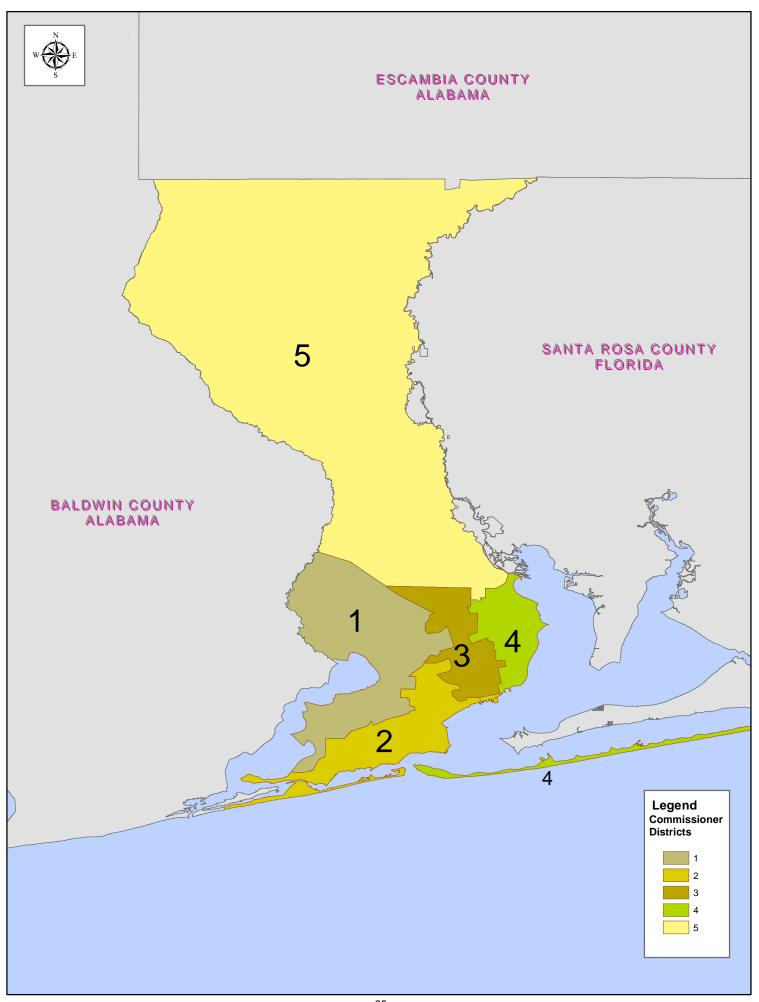
Bonds and Construction

This section highlights the County's Capital Improvement Program and outstanding and anticipated bond issues.

Appendix

This section contains general reference material. It includes general information on accounting policies, fund structure, assessed and actual value of taxable property, and a glossary.









INFORMATION ABOUT ESCAMBIA COUNTY

Location and Area:

Escambia County is located in the extreme Northwestern part of the State, bordered on the west and north by Alabama, on the east by Santa Rosa County, and on the south by the Gulf of Mexico. The County encompasses approximately 661 square miles, or 420,480 acres, with an additional 64,000 acres of water area. From the Gulf of Mexico north to Alabama is a distance of approximately 50 miles. The annual mean temperature in the region is 68.4 degrees; average January temperature is 52.5 degrees; average July temperature is 83 degrees; average annual rainfall is 62-87 inches; and the average annual sunshine percentage is 66%. There are 343 days of sunny weather annually. There are two municipalities within the County, the largest of which is Pensacola, the County seat.

Although northwest Florida has not experienced the rapid growth that southern and central Florida evidenced after World War II, the area has grown significantly during the past two decades. The military, industry, shipping, tourism and recreation, agriculture, and retail sales trade are all part of the County's economic structure. Because of this diversified base, the economy of the area has historically been stable.

Housing

Escambia County residents choose from a variety of lifestyles offered by the area: rural setting, beaches, bayfront, or one of many lovely subdivisions at a range of prices. Most of the developments are close to shopping, churches, schools, and parks.

Education

The Escambia County School District has a total of 67 schools to provide educational services to over 40,110 students. The School District operates 31 elementary, 9 middle, and 7 high schools, 3 special centers, 11 other educational facilities, and 6 charter schools. The University of West offers many four-year degree programs, and is one of the twelve universities of the State of Florida University System providing higher education facilities to students. Pensacola State College offers two and select four-year college degree programs with three campuses in the City of Pensacola and one in Town of Century. Troy State University-Florida Region operates a four-year university located near Pensacola International Airport. Escambia County also has one private four-year college, Pensacola Christian College (PCC).

Media Services

Escambia County is served by one daily newspaper, the *Pensacola News Journal*. Pensacola is also home to WEAR-TV, the ABC affiliate for the Pensacola – Mobile Markets, while the local PBS member station which is operated by Pensacola State College. Pensacola Magazine, and Bella Magazine focus on community and lifestyle issues, while the Northwest Florida's Business Climate is the only business magazine devoted to the region. There is also a weekly newspaper called *The Independent News*. The area is also served by 15 AM and 26 FM radio stations, there are also 20 television stations serving the local market, including public broadcasting. The County is also served by 3 cable companies.

Transportation

The County area is served by a full array of transportation systems. Commercial air service to all parts of the United States is provided through the Pensacola International Airport by Southwest, American, Delta, United Airlines, and Silver Airways.

The County also has excellent bus, rail and trucking transportation services. Local bus service is provided by the Escambia County Area Transit System (ECATS). Intercity service is provided by Greyhound-Trailways. Rail service is provided by Burlington Northern and CSX Transportation for freight.



Medical Facilities

Medical facilities are provided by four (4) hospitals located in Escambia County, all of which have surgical centers. Baptist Hospital, a part of Baptist Health Care, a 492-bed tertiary hospital, operates the area's only 24-hour a day air ambulance service, emergency room, and trauma center. West Florida Regional Medical Center is a 531-bed Columbia/HCA Healthcare Corporation facility that includes West Florida Hospital; The Rehabilitation Institute of West Florida; The West Florida Cancer Institute; The Pavilion, a mental health facility; The Medical Center Clinic, P.A.; The Family Birthplace; and West Florida Senior Health Services. Navy Hospital is a 60-bed acute care medical and surgical hospital. Sacred Heart Hospital, is a 449-bed acute care, general hospital includes the Centers for Cardiac Care and Cancer Care. In addition, Sacred Heart is the only hospital to offer a Children's Hospital and Neonatal Intensive Care Nursery for children from across northwest Florida.

Services Provided

The County provides a wide range of services including law enforcement, fire protection, conservation and resource management, employment opportunity and development, parks and recreation facilities, planning and zoning, transportation, and general administrative services.

Form of Government

The 1868 Florida Constitution established the structure of county government. One hundred years later the 1968 Revision of the Florida Constitution made virtually no change to that structure. The Constitution provided for a Board of County Commissioners whose primary responsibility was to provide roads and levy the necessary taxes to fund county government.

Although most county governments in Florida today have the same structure described in the 1868 Constitution, the mission of county government has changed dramatically in the ensuing century. Where once the primary responsibility of county government was to provide roads and fund law enforcement, it now must deal with issues such as comprehensive planning, environmental protection, impact fees, water and sewer utilities, bond issues, solid waste management, computerization and management information systems.

The County has a non-charter government structure established by the State of Florida Constitution. Pursuant to Florida Statutes, the legislative powers are vested with the five-member Board of County Commissioners. Separate powers for operation of specific functions of County government are vested with the five Constitutional Officers - Clerk of Courts, Property Appraiser, Sheriff, Supervisor of Elections, and Tax Collector. The Board of County Commissioners of Escambia County is the principal legislative and governing body of the County, as provided by the Florida Constitution and Chapter 125, Florida Statutes. The County Administrator, the chief administrative official of the County, is appointed by and serves at the discretion of the Board. The County Administrator is directly responsible to the Board for administration and operation of all departments of the County. The Office of the County Attorney, who is appointed by the Commission, provides legal services to the County government.

Annually, the Board elects one of their members as Chairman. The Chairman presides over all meetings, signs all legal documents, and appoints Commissioners to various committees. The Chairman is the official representative of the Board.

The Board meets at the Escambia County Courthouse Building, on the first and third Thursday of each month. Minutes are recorded of all Commission meetings, committee meetings and public hearings and made a part of the record in the Clerk to the Board's Office.

The Economy

The military is a large factor in the area's economy. Navy and Air Force expenditures, including construction, have historically accounted for nearly half of the total payroll in the Pensacola MSA. Navy installations include Pensacola Naval Air Station, Saufley Field and Corry Station. Whiting Field is located in Milton, Florida, about 30 miles northeast of Pensacola.

In neighboring Okaloosa County, Eglin Air Force Base and Hurlburt Field are that County's largest employers and have a total economic impact on the area exceeding \$5,000,000,000 annually, in addition to serving as magnets for high tech businesses.



Escambia County has several commercial/industrial parks. The County has two relatively new commerce parks, Central and Heritage Oaks as well as the newest Downtown Technology Park. The Port of Pensacola produces an economic impact of approximately \$60 million annually for Pensacola, Escambia, and surrounding counties.

The area's largest employers are listed below.

Company(1)	Product(1)	Number of Employees(1)
Media Com	Communications	300
Armstrong World Industries	Manufacturing	300
Hitachi Cable	Manufacturing	340
CHCS/iGate	Customer Service Center	409
International Paper	Paper Products	475
ECUA	Public Utilities	561
Pensacola Care, Inc	Disability Care Services	624
Innisfree Hotels	Hospitality	750
Covenant Hospice	Health Care Service	787
Alorica/West Corporation	Telemarketing	800
Ascend Performance Materials	Nylon Fiber/Industrial Organic Materi	als 830
Diocese of Pensacola	Religious Institution	850
Pensacola Christian College	School & Publishing	1,072
Pensacola State College	Education	1,128
West Florida Hospital	Health Care Service	1,200
Lakeview Center, Inc	Health Care Service	1,553
Gulf Power Company	Electric Utility	1,774
University of West Florida	Education	3,005
Sacred Heart Health System	Health Care Service	4,820
Navy Federal Credit Union	Financial Institution	5,240
Baptist Health Care	Health Care Service	5,571
Local Government	Government services	8,685

⁽¹⁾ Florida West (Economic Development), City of Pensacola, Town of Century, and Escambia County School Board.



DEMOGRAPHIC STATISTICS

Fiscal Year Income(1)	Population(1) Enrollment	Per Capita Rate(1)	School(1)	Unemployment	Median Age(1)
1989	261,600	14,230	43,396	5.8%	31.6
1990	262,800	15,155	44,800	6.0%	32.4
1991	265,118	15,636	41,339	6.1%	32.4
1992	267,800	16,377	44,278	6.1%	32.4
1993	272,083	17,074	46,360	5.1%	32.4
1994	277,067	17,572	44,568	4.9%	32.4
1995	282,742	18,189	44,725	4.2%	32.4
1996	286,300	19,291	47,748	5.0%	33.5
1997	291,100	19,852	45,692	4.2%	34.6
1998	296,164	20,249	45,692	3.8%	34.8
1999	301,613	21,862	45,666	3.5%	35.0
2000	294,410	22,389	45,296	4.0%	35.4
2001	296,700	24,201	45,007	4.0%	35.4
2002	299,485	24,676	44,648	4.5%	35.6
2003	303,300	25,234	43,871	5.1%	36.0
2004	307,226	27,677	43,984	4.9%	35.9
2005	303,623	29,242	43,442	3.9%	35.9
2006	309,647	31,375	42,708	3.2%	35.9
2007	311,775	33,084	41,851	3.9%	35.9
2008	313,480	33,742	50,690	5.9%	35.9
2009	312,980	33,357	40,610	9.9%	36.1
2010	297,619	34,338	40,227	10.1%	37.6
2011	299,261	35,807	40,495	9.7%	37.4
2012	299,511	35,927	40,669	8.4%	37.5
2013	301,120	35,698	40,753	7.3%	37.5
2014	303,907	36,632	40,699	6.5%	37.7

⁽¹⁾ Florida Statistical Abstract and Bureau of Economic and Business Research (BEBR).



			nty Comparison	luo				
Counties by Real Property Tax Value 2014 2015 2015 Total County 2015 Real Property Operating Per Capita								
	Population		Tax Value	Millage	Income			
Miami-Dade	2,653,934	\$	230,036,394,474	4.6669	\$ 41,88			
Palm Beach	1,378,417	Ψ	152,562,817,106	4.7815	66,91			
Broward	1,827,367		150,623,153,459	5.4741	43,28			
Orange	1,252,396		100,914,686,930	4.4347	38,00			
Hillsborough	1,325,563		73,654,469,019	5.7322	41,90			
Collier	343,802		70,088,827,067	3.5645	73,86			
Pinellas	944,971		63,639,808,833	5.3377	45,92			
Lee	665,845		62,686,090,992	4.1506	42,24			
Duval	905,574		52,599,729,534	-	41,31			
Sarasota	392,090		46,542,124,786	3.1983	54,14			
Brevard	561,714		29,684,313,125	4.5497	38,87			
Manatee	349,334		28,242,402,945	6.4046	40,89			
Volusia	510,494		27,118,051,931	6.3189	36,05			
Seminole	442,903		27,107,881,459	4.8751	41,80			
Polk	633,052		26,895,748,220	6.7815	32,6			
Monroe	74,206		21,596,270,894	2.9753	69,59			
Pasco	487,588		21,438,768,973	7.6076	33,9			
St. Johns	213,566		20,262,955,982	5.8746	58,3			
Osceola	308,327		19,516,750,608	6.7500	28,0			
Martin	150,062		18,633,364,511	6.1264	65,5			
St. Lucie	287,749		16,322,236,568	7.4897	34,1			
Lake	316,569		16,272,949,966	5.3051	35,78			
Okaloosa	191,898		15,034,519,041	3.4308	44,69			
Marion	341,205		14,965,662,167	3.8400	32,5			
Escambia	306,944		14,789,880,471	6.6165	36,6			
Bay	173,310		14,637,979,228	4.6500	38,48			
Leon	284,443		14,394,027,724	8.3144	38,30			
Indian River	143,326		14,301,405,281	3.3602	63,14			
Walton	60,687		13,970,938,809	3.6363	45,70			
Charlotte	167,141		13,154,406,553	6.3007	36,3			
Alachua	254,893		12,115,799,426	8.7950	38,9			
Sumter	115,657		9,823,187,927	5.7000	37,5			
Clay	201,277		8,815,259,974	5.2349	37,3			
Citrus	141,501		8,094,151,446	7.4554	34,1			
Santa Rosa	162,925		8,059,860,390	6.0953	37,6			
Hernando	176,819		7,384,341,655	7.8105	32,3			
Flagler	101,353		6,987,545,919	7.9417	36,7			
Nassau	76,536		6,828,455,401	6.5670	47,1			
Highlands	100,748		4,508,483,473	8.5500	30,6			
Putnam	72,756		3,361,381,529	9.0730	27,0			
Columbia	68,163		2,308,305,124	8.0150	30,4			
Hendry	38,096		1,812,071,084	8.4909	27,9			
Franklin	11,840		1,692,990,268	6.3065	32,4			
Levy	40,448		1,602,234,509	8.2741	30,5			
Suwannee	44,452		1,582,261,775	9.0000	28,5			
Okeechobee	40,052		1,579,698,555	8.4741	28,5			
Hardee	27,645		1,540,923,939	8.8991	24,1			
Jackson	50,458		1,503,357,394	7.9000	28,4			
Gulf	16,346		1,408,209,863	7.2442	27,5			
DeSoto	34,777		1,387,223,022	8.5060	21,6			
Gadsden	48,315		1,346,292,135	8.9064	28,9			
Taylor	22,824		1,326,730,675	7.0113	27,9			
Wakulla	31,283		1,050,560,880	8.5000	29,5			
Bradford	27,310		855,802,803	9.1104	27,3			
Washington	24,975		831,313,165	9.2520	25,7			
Baker	27,017		777,186,107	7.2230	27,0			
Hamilton Madison	14,630		732,704,674	10.0000	24,1			
Madison Cilobriot	19,200		651,152,713	10.0000	28,1			
Gilchrist	16,839		600,297,515	9.5000	31,8			
Jefferson	14,519		567,262,358	8.3114	35,4			
Glades	12,853		561,010,487	9.1367	21,2			
Dixie	16,468		492,913,673	10.0000	24,8			
Holmes	19,902		425,539,501	9.4912	26,4			
Calhoun	14,549		404,735,692	9.9000	23,3			
Lafayette	8,664		252,645,522	8.8730	22,2			
Union	15,918		222,640,920	10.0000	17,8			
Liberty	8,698		217,157,904	10.0000	24,82			

Sources: 1)State of Florida, Office of Economic and Demographic Research (http://edr.state.fl.us) 2)US Department of Commerce, Bureau of Economic Analysis (www.bea.gov)



2015 County Comparison Exempt Values as a Percentage of Assessed Property Values 2015 Operating 2015 Just 2015 Taxable 2015 Ad Valorem County Property Property 2015 Percentage Operating Ad Valorem per Capita Values Values Population Exempt Millage Taxes in dollars Glades 3,234,261,272 561,010,487 12,853 82.65% 9.1367 5,125,780 398.80 Liberty 870,019,147 217,157,904 8.698 75.04% 10.0000 2,171,519 249 66 Union 825,429,384 222,640,920 15,918 73.03% 10.0000 2,226,180 139.85 Dixie 1.512.280.107 492.913.673 16.468 67.41% 10.0000 4.929.137 299 32 Hendry 5.361.098.890 1,812,071,084 38 096 66 20% 8 4909 15.386.119 403 88 Lafavette 702.077.183 252.645.522 8.664 64.01% 8.8730 2.241.724 258.74 62.54% 4.714.746 Jefferson 1.514.421.560 567.262.358 14.519 8.3114 324.73 425,539,501 4,038,879 Holmes 1,124,041,150 19,902 62.14% 9.4912 202.94 DeSoto 3,175,741,472 1,387,223,022 34,777 56.32% 8.5060 11.799.724 339.30 Calhoun 910,163,013 404.735.692 14.549 55.53% 9.9000 4.005.666 275.32 Gilchrist 1,332,002,204 600,297,515 16,839 54.93% 9.5000 5,699,821 338.49 Gadsden 2,978,120,827 1,346,292,135 48,315 54.79% 8.9064 11,989,283 248.15 13 Wakulla 2,309,209,936 1,050,560,880 31,283 54.51% 8.5000 8,929,776 285.45 14 Madison 1.400.440.711 651.152.713 19.200 53 50% 10 0000 6.511.527 339.14 15 Hardee 3.279.671.525 1.540.923.939 27.645 53 02% 8 8991 13.712.609 496.02 16 Baker 1,609,766,343 777,186,107 27,017 51.72% 7.2230 5,613,616 207.78 24.414.645.619 12.115.799.426 254.893 8.7950 106.556.878 17 Alachua 50.37% 418.05 40.448 49.87% 8.2741 13.257.051 327.76 3.196.031.148 1.602.234.509 18 Levv 19 2,995,993,686 1,503,357,394 50,458 49.82% 7.9000 11,876,531 235.37 Jackson 6,487,257,152 3,361,381,529 72,756 48.18% 9.0730 30,497,831 419.18 20 Putnam Okeechobee 2,948,155,735 1,579,698,555 40,052 46.42% 8.4741 13,386,526 334.23 Bradford 1.589.663.556 855.802.803 27,310 46.16% 9.1104 7.796.706 285.49 23 Columbia 4,188,573,617 2,308,305,124 68,163 44.89% 8.0150 18,501,067 271.42 24 Escambia 26,677,321,565 14.789.880.471 306,944 44.56% 6.6165 97.857.239 318.81 25 Brevard 53,424,677,382 29,684,313,125 561,714 44.44% 4.5497 135,054,773 240.43 26 Suwannee 2.845.234.766 1.582.261.775 44.452 44 39% 9 0000 14.240.356 320.35 27 Washington 1 468 404 591 831 313 165 24 975 43 39% 9 2520 7.691.267 307.96 28 Leon 25,122,332,655 14,394,027,724 284.443 42.70% 8.3144 119,677,708 420.74 29 Hamilton 1.255.266.109 732.704.674 14.630 41.63% 10.0000 7.327.047 500.82 41.37% 30 Citrus 13.804.417.468 8.094.151.446 141.501 7.4554 60.345.166 426.46 31 Duval 89,233,938,568 52,599,729,534 905,574 41.05% 0.00 32 Gulf 2,375,136,239 1,408,209,863 16,346 40.71% 7.2442 10,201,174 624.08 33 Hernando 12,394,815,217 7,384,341,655 176,819 40.42% 7.8105 57,675,400 326.18 34 Taylor 2,188,792,268 1,326,730,675 22.824 39.39% 7.0113 9,302,107 407.56 35 Marion 24,482,653,992 14,965,662,167 341,205 38.87% 3.8400 57,468,255 168.43 36 Clay 13,994,695,156 8,815,259,974 201,277 37.01% 5.2349 46,146,625 229.27 37 Osceola 30,893,037,608 19.516.750.608 308.327 36.82% 6.7500 131,742,618 427.28 38 Volusia 42.649.689.871 27.118.051.931 510.494 36 42% 6.3189 171 356 258 335 67 39 St. Lucie 122.248.634 25.665.201.528 16.322.236.568 287.749 36.40% 7.4897 424.84 36.15% 40 8.059.860.390 162.925 6.0953 49.124.224 301.51 Santa Rosa 12.623.375.543 21,438,768,973 35.80% 487,588 7.6076 163,097,584 334.50 41 Pasco 33,394,531,777 42 2,615,444,645 1,692,990,268 11,840 35.27% 6.3065 10.676.848 901.76 Franklin Polk 41,350,735,424 26,895,748,220 633,052 34.96% 6.7815 182.393.629 288.12 6,828,455,401 34.42% 585.89 44 Nassau 10.412.477.923 76.536 6.5670 44.841.694 45 6,987,545,919 101,353 34.17% 7.9417 55,493,000 547.52 Flagler 10,615,189,321 46 Highlands 6,838,477,713 4,508,483,473 100,748 34.07% 8.5500 38,547,582 382.61 47 Pinellas 95.627.598.951 63.639.808.833 944.971 33.45% 5 3377 339.690.449 359.47 48 Miami-Dade 345.348.235.999 230,036,394,474 2.653.934 33.39% 4.6669 1,073,244,358 404.40 49 Hillsborough 109.941.137.176 73.654.469.019 1.325.563 33.01% 5.7322 422.197.381 318.50 50 Charlotte 19.591.032.262 13.154.406.553 167.141 32.85% 6.3007 82.881.064 495.88 51 224.087.008.814 150.623.153.459 1.827.367 32.78% 5.4741 824.520.968 451.21 Broward 52 Orange 147,725,926,367 100,914,686,930 1,252,396 31.69% 4.4347 447,519,605 357.33 53 23,709,393,582 16,272,949,966 316,569 31.36% 5.3051 86,329,627 272.70 Lake 54 Monroe 31,459,482,260 21,596,270,894 74,206 31.35% 2.9753 64,255,386 865.91 Sumter 14.264.831.925 9.823.187.927 115.657 31.14% 5.7000 55.991.427 484.12 56 Indian River 20,640,095,535 14,301,405,281 143,326 30.71% 3.3602 48,055,593 335.29 Palm Beach 217,610,910,675 152,562,817,106 1,378,417 29.89% 729,479,214 529.22 57 4.7815 58 St. Johns 28,825,087,418 20,262,955,982 213,566 29.70% 5.8746 119,036,793 557.38 59 Bay 20.764.762.875 14.637.979.228 173.310 29.51% 4.6500 68.058.768 392 70 60 Martin 26 387 345 321 18 633 364 511 150 062 29 39% 6 1264 114 155 444 760.72 61 Seminole 38,196,480,828 27,107,881,459 442.903 29.03% 4.8751 132,152,775 298.38 65.508.568.792 46.542.124.786 392.090 28.95% 3.1983 148.855.440 379.65 62 Sarasota 87.338.998.450 62.686.090.992 665.845 28.23% 4.1506 260.184.889 390.76 63 Lee Okaloosa 20,828,134,088 15,034,519,041 191,898 27.82% 3.4308 51,580,428 268.79 64 Manatee 39,093,924,521 28,242,402,945 349,334 27.76% 6.4046 180,879,981 517.79 65 Collier 90,999,965,960 70,088,827,067 343,802 22.98% 3.5645 249,831,642 726.67 66

Source: State of Florida, Office of Economic and Demographic Research (http://edr.state.fl.us)

13.970.938.809

17.326.205.341

Waltor

67

60 687

19.37%

3.6363

50.802.529

837.12



	2015 Land Area and Persons Per Square Mile							
County	Land Area (square miles)	2015 Population	Persons Per Square Mile					
1 Pinellas	279.90	944,971	3,376.10					
2 Broward	1,205.40	1,827,367	1,515.98					
3 Seminole	308.20	442,903	1,437.06					
4 Orange	907.50	1,252,396	1,380.05					
5 Miami-Dade 6 Hillsborough	1,946.10 1,050.90	2,653,934 1,325,563	1,363.72 1,261.36					
7 Duval	773.70	905,574	1,170.45					
B Lee	803.60	665,845	828.58					
9 Palm Beach	1,974.10	1,378,417	698.25					
Sarasota	571.60	392,090	685.95					
1 Pasco 2 Brevard	744.90	487,588 561,714	654.57 551.67					
St. Lucie	1,018.20 572.50	287,749	502.62					
Manatee	741.00	349,334	471.44					
Escambia	662.40	306,944	463.38					
6 Volusia	1,103.30	510,494	462.70					
Leon	666.70	284,443	426.64					
Hernando	478.30	176,819	369.68					
St. Johns Polk	609.00 1,874.40	213,566 633,052	350.68 337.74					
1 Clay	601.10	201,277	334.85					
2 Lake	953.20	316,569	332.11					
3 Alachua	874.30	254,893	291.54					
Indian River	503.20	143,326	284.83					
Martin	555.60	150,062	270.09					
Citrus Charlotte	583.80 693.60	141,501 167,141	242.38 240.98					
Osceola	1,321.90	308,327	233.25					
Bay	763.70	173,310	226.93					
Marion	1,578.90	341,205	216.10					
Sumter	545.70	115,657	211.94					
Flagler	485.00	101,353	208.98					
S Okaloosa I Collier	935.60 2,025.30	191,898 343,802	205.11 169.75					
Santa Rosa	1,016.90	162,925	160.22					
Nassau	651.60	76,536	117.46					
Putnam	721.90	72,756	100.78					
Highlands	1,028.30	100,748	97.98					
Gadsden	516.10	48,315	93.62					
Bradford Columbia	293.10 797.10	27,310 68,163	93.18 85.51					
Monroe	996.90	74,206	74.44					
Union	240.30	15,918	66.24					
Suwannee	687.60	44,452	64.65					
Walton	1,057.60	60,687	57.38					
Jackson	915.60	50,458 34,777	55.11 54.57					
DeSoto Okeechobee	637.30 773.90	34,777 40,052	54.57 51.75					
Wakulla	606.70	31,283	51.56					
Gilchrist	348.90	16,839	48.26					
Baker	585.20	27,017	46.17					
Hardee	637.30	27,645	43.38					
Washington	579.90	24,975	43.07					
Holmes Levy	482.50 1,118.40	19,902 40,448	41.25 36.17					
Hendry	1,152.50	38,096	33.06					
Gulf	554.60	16,346	29.47					
Hamilton	514.90	14,630	28.41					
Madison	691.80	19,200	27.75					
Calhoun	567.30	14,549	25.65					
Jefferson Dixie	597.70 704.00	14,519 16,468	24.29 23.39					
Taylor	1,041.90	22,824	21.91					
Franklin	544.30	11,840	21.75					
Glades	773.60	12,853	16.61					
6 Lafayette	542.80	8,664	15.96					
7 Liberty	835.90	8,698	10.41					

Source: Florida Statistical Abstract, UF Bureau of Economic and Business Research & U.S. Department of Commerce, Bureau of Census, Geography Division & State of Florida, Office of Economic and Demographic Research (http://edr.state.fl.us)



	Median Single Family Home Price (Nominal \$)							
		2	2011		2012		2013	
1	Monroe County	\$	465,000	\$	480,000	\$	535,000	
2	Collier County		370,000		420,000		431,000	
3	Walton County		341,250		370,500		392,000	
4	Palm Beach County		280,000		311,000		318,000	
5	Martin County		250,000		275,000		275,500	
6	St. Johns County		260,350		285,000		275,000	
	Miami-Dade County		245,000		261,990		275,000	
	Broward County		237,000		250,000		269,000	
	Manatee County Sumter County		229,850 228,850		259,300 250,000		259,450 253,000	
	Franklin County		290,250		240,000		250,000	
	Sarasota County		217,000		235,600		239,900	
13	Nassau County		206,950		233,600		239,000	
	Lee County		200,000		223,515		219,900	
	Orange County Seminole County		210,800		240,000		219,100	
	Okaloosa County		197,000 199,900		209,750 206,250		213,000 209,500	
	Leon County		192,500		195,000		200,000	
19	Gulf County		181,000		198,000		195,000	
	Indian River County		170,000		187,000		192,500	
	Pinellas County		170,000		185,900		192,000	
	Santa Rosa County Alachua County		181,400 177,000		185,000 183,000		187,000 183,000	
	Bay County		177,000		184,000		182,250	
	Duval County		164,000		179,900		180,000	
26	Hillsborough County		178,000		180,000		180,000	
	Lake County		155,000		165,000		178,000	
	Clay County		170,000		181,050		176,000	
	Flagler County Charlotte County		161,400 141,000		170,000 150,000		175,000 170,000	
	Brevard County		154,700		165,000		169,000	
	Osceola County		170,000		184,900		166,000	
	St. Lucie County		125,500		148,300		160,000	
	Wakulla County		159,200		158,950		157,000	
	Baker County Pasco County		150,000 127,000		147,000 145,000		155,000 150,000	
	Gadsden County		117,500		131,850		149,900	
	Escambia County		148,000		154,900		149,700	
	Volusia County		129,900		145,000		149,000	
	Polk County		135,000		150,000		148,500	
41 42	Columbia County Gilchrist County		125,000 147,500		139,500 149,900		145,000 142,000	
	Bradford County		118,000		128,785		141,500	
	Suwannee County		99,300		118,450		131,750	
	Jefferson County		128,750		125,000		130,000	
	DeSoto County		90,450		98,000		129,900	
	Marion County		121,650		127,900		127,000	
	Calhoun County Hernando County		119,000 103,300		102,500 118,000		123,000 120,000	
	Levy County		113,500		120,000		118,000	
	Dixie County		70,000		95,000		115,000	
	Lafayette County		65,000		73,000		110,000	
	Citrus County		109,000		108,500		110,000	
	Union County Highlands County		117,500 89,000		119,900 90,000		108,750 106,250	
	Okeechobee County	,	100,000		94,000		105,000	
57	Taylor County		116,000		100,000		102,000	
58	Jackson County		95,000		95,000		100,250	
	Putnam County		105,000		104,500		98,000	
	Washington County		115,000		107,000		96,000	
	Hendry County Glades County		77,000 76,500		87,250 100,000		95,000 90,000	
	Hardee County		75,000		80,000		86,000	
	Hamilton County		75,000		85,000		72,000	
65	Holmes County		79,750		85,000		69,000	
	Liberty County		114,950		120,000		64,850	
67	Madison County		77,500		68,400		62,500	

Source: Florida Housing Data Clearinghouse http://flhousingdata.shimberg.ufl.edu



Hendry 9.9 9.3	
2 Citrus 8.7 7.8 3 Sumter 8.3 7.6 4 Highlands 8.5 7.5 5 Putnam 9.0 7.6 6 Gadsden 8.3 7.4 7 Glades 6.8 6.8 8 Hernando 8.0 7.1 9 Indian River 8.2 6.4 10 Taylor 7.2 6.7 11 Miami-Dade 6.8 6.1 12 Marion 7.6 6.6 13 Calhoun 7.0 6.3 14 Hardee 7.0 6.5 15 Flagler 7.4 6.5 16 Dixie 7.5 6.5 17 Okeechobee 7.5 6.5 17 Okeechobee 7.5 6.5 18 Polk 7.1 6.4 19 Saint Lucie 8.7 6.4 20 Desoto 6.9 6.2 21 Madison 7.3 6.5 22 Bay 6.9 6.4 23 Brevard 7.3 6.2 24 Holmes 7.1 6.4 25 Jackson 6.4 6.0 26 Levy 7.1 6.9 27 Washington 6.9 6.3 28 Charlotte 6.8 6.0 29 Levy 7.1 6.0 20 Liberty 6.4 5.7 21 Pasco 6.8 6.0 21 Liberty 6.4 5.7 21 Pasco 6.8 6.0 22 Escambia 6.5	2015
3 Sumter 8.3 7.6 4 Highlands 8.5 7.5 5 Putnam 9.0 7.6 6 Gadsden 8.3 7.4 7 Glades 6.8 6.8 8 Hernando 8.0 7.1 10 Taylor 7.2 6.7 11 Miami-Dade 6.8 6.1 12 Marion 7.6 6.6 13 Calhoun 7.0 6.3 14 Hardee 7.0 6.5 15 Flagler 7.4 6.5 16 Dixie 7.5 6.5 17 Okeechobee 7.5 6.5 18 Polk 7.1 6.4 19 Saint Lucie 8.7 6.4 19 Saint Lucie 8.7 6.4 19 Saint Lucie 8.7 6.4 20 Desoto 6.9 6.2 21 Madison 7.3 6.5 22 Bay 6.9 6.4 31 Brevard 7.3 6.5 24 Holmes 7.1 6.4 25 Jackson 6.4 6.0 26 Jefferson 6.8 6.1 27 Washington 6.9 6.3 28 Charlotte 6.8 6.0 29 Levy 7.1 6.0 20 Liberty 6.4 5.7 21 Pasco 6.8 6.0 22 Escambia 6.5 5.8	8.3
4 Highlands 8.5 7.5 5 Putnam 9.0 7.6 6 Gadsden 8.3 7.4 7 Glades 6.8 6.8 8 Hernando 8.0 7.1 9 Indian River 8.2 6.4 10 Taylor 7.2 6.7 11 Miami-Dade 6.8 6.1 12 Marion 7.6 6.6 13 Calhoun 7.0 6.3 14 Hardee 7.0 6.5 15 Flagler 7.4 6.5 16 Dixie 7.5 6.5 17 Okeechobee 7.5 6.5 18 Polk 7.1 6.4 19 Saint Lucie 8.7 6.4 20 Desoto 6.9 6.2 21 Madison 7.3 6.5 22 Bay 6.9 6.4 23 Brevard 7.3 6.2 24 Holmes 7.1 6.4 25 Jackson 6.4 6.0 26 Jefferson 6.8 6.1 27 Washington 6.9 6.3 28 Charlotte	6.6
5 Putnam 9.0 7.6 6 Gadsden 8.3 7.4 7 Glades 6.8 6.8 8 Hernando 8.0 7.1 9 Indian River 8.2 6.4 10 Taylor 7.2 6.7 11 Miami-Dade 6.8 6.1 12 Marion 7.6 6.6 13 Calhoun 7.0 6.3 14 Hardee 7.0 6.5 15 Flagler 7.4 6.5 15 Flagler 7.4 6.5 10xie 7.5 6.5 16 Dixie 7.5 6.5 17 Okeechobee 7.5 6.5 18 Polk 7.1 6.4 20 Desoto 6.9 6.2 21 Madison 7.3 6.5 22 Bay 6.9 6.4 23 Brevard	6.6
6 Gadsden 8.3 7.4 7 Glades 6.8 6.8 8 Hernando 8.0 7.1 9 Indian River 8.2 6.4 10 Taylor 7.2 6.7 11 Miami-Dade 6.8 6.1 12 Marion 7.6 6.6 13 Calhoun 7.0 6.3 14 Hardee 7.0 6.5 15 Flagler 7.4 6.5 16 Dixie 7.5 6.5 17 Okeechobee 7.5 6.5 18 Polk 7.1 6.4 19 Saint Lucie 8.7 6.4 20 Desoto 6.9 6.2 21 Madison 7.3 6.5 22 Bay 6.9 6.4 23 Brevard 7.3 6.2 24 Holmes 7.1 6.4 25 Jackson 6.4 6.0 26 Jefferson 6.8 6.1 27 Washington 6.9 6.3 28 Charlotte 6.8 6.0 29 Levy 7.1 6.0 31 Pasco <t< td=""><td>6.4 6.2</td></t<>	6.4 6.2
8 Hernando 8.0 7.1 9 Indian River 8.2 6.4 10 Taylor 7.2 6.7 11 Miami-Dade 6.8 6.1 12 Marion 7.6 6.6 13 Calhoun 7.0 6.3 14 Hardee 7.0 6.5 15 Flagler 7.4 6.5 16 Dixie 7.5 6.5 17 Okeechobee 7.5 6.5 18 Polk 7.1 6.4 19 Saint Lucie 8.7 6.4 20 Desoto 6.9 6.2 21 Madison 7.3 6.5 22 Bay 6.9 6.4 23 Brevard 7.3 6.2 24 Holmes 7.1 6.4 25 Jackson 6.4 6.0 26 Jefferson 6.8 6.1 27 Washington 6.9 6.3 28 Charlotte 6.8 <td>6.1</td>	6.1
9 Indian River 8.2 6.4 10 Taylor 7.2 6.7 11 Miami-Dade 6.8 6.1 12 Marion 7.6 6.6 13 Calhoun 7.0 6.3 14 Hardee 7.0 6.5 15 Flagler 7.4 6.5 16 Dixie 7.5 6.5 17 Okeechobee 7.5 6.5 18 Polk 7.1 6.4 19 Saint Lucie 8.7 6.4 20 Desoto 6.9 6.2 21 Madison 7.3 6.5 22 Bay 6.9 6.4 23 Brevard 7.3 6.2 24 Holmes 7.1 6.4 25 Jackson 6.4 6.0 26 Jefferson 6.8 6.1 27 Washington 6.9 6.3 28 Charlotte 6.8 6.0 29 Levy 7.1 6.0 20 Liberty 6.4 5.7 31 Pasco 6.8 6.0	6.1
10 Taylor 7.2 6.7 11 Miami-Dade 6.8 6.1 12 Marion 7.6 6.6 13 Calhoun 7.0 6.5 14 Hardee 7.0 6.5 15 Flagler 7.4 6.5 16 Dixie 7.5 6.5 7 Okeechobee 7.5 6.5 18 Polk 7.1 6.4 19 Saint Lucie 8.7 6.4 20 Desoto 6.9 6.2 21 Madison 7.3 6.5 22 Bay 6.9 6.4 23 Brevard 7.3 6.2 24 Holmes 7.1 6.4 25 Jackson 6.4 6.0 25 Jefferson 6.8 6.1 27 Washington 6.9 6.3 28 Charlotte 6.8 6.0 29 Levy 7.1 6.0 31 Pasco 6.8 6.0 32 Escambia 6.5 5.8	6.0
11 Miami-Dade 6.8 6.1 12 Marion 7.6 6.6 13 Calhoun 7.0 6.3 14 Hardee 7.0 6.5 15 Flagler 7.4 6.5 16 Dixie 7.5 6.5 17 Okeechobee 7.5 6.5 18 Polk 7.1 6.4 19 Saint Lucie 8.7 6.4 20 Desoto 6.9 6.2 21 Madison 7.3 6.5 23 Brevard 7.3 6.2 24 Holmes 7.1 6.4 25 Jackson 6.4 6.0 26 Jefferson 6.8 6.1 27 Washington 6.9 6.3 28 Charlotte 6.8 6.0 29 Levy 7.1 6.0 30 Liberty 6.4 5.7 31 Pasco 6.8 6.0 28 Escambia 6.5 5.8	5.9 5.9
12 Marion 7.6 6.6 13 Calhoun 7.0 6.3 14 Hardee 7.0 6.5 15 Flagler 7.4 6.5 16 Dixie 7.5 6.5 17 Okeechobee 7.5 6.5 18 Polk 7.1 6.4 19 Saint Lucie 8.7 6.4 19 Desoto 6.9 6.2 1 Madison 7.3 6.5 22 Bay 6.9 6.4 23 Brevard 7.3 6.2 24 Holmes 7.1 6.4 25 Jackson 6.4 6.0 26 Jefferson 6.8 6.1 27 Washington 6.9 6.3 28 Charlotte 6.8 6.0 29 Levy 7.1 6.0 30 Liberty 6.4 5.7 31 Pasco 6.8 6.0 28 Escambia 6.5 5.8	5.8
14 Hardee 7.0 6.5 15 Flagler 7.4 6.5 16 Dixie 7.5 6.5 7 Okeechobee 7.5 6.5 18 Polk 7.1 6.4 19 Saint Lucie 8.7 6.4 20 Desoto 6.9 6.2 21 Madison 7.3 6.5 22 Bay 6.9 6.4 23 Brevard 7.3 6.2 24 Holmes 7.1 6.4 25 Jackson 6.4 6.0 26 Jefferson 6.8 6.1 27 Washington 6.9 6.3 28 Charlotte 6.8 6.0 29 Levy 7.1 6.0 30 Liberty 6.4 5.7 31 Pasco 6.8 6.0 32 Escambia 6.5 5.8	5.7
15 Flagler 7.4 6.5 16 Dixie 7.5 6.5 17 Okeechobee 7.5 6.5 18 Polk 7.1 6.4 19 Saint Lucie 8.7 6.4 20 Desoto 6.9 6.2 21 Madison 7.3 6.5 22 Bay 6.9 6.4 23 Brevard 7.3 6.2 24 Holmes 7.1 6.4 25 Jackson 6.4 6.0 26 Jefferson 6.8 6.1 27 Washington 6.9 6.3 28 Charlotte 6.8 6.0 29 Levy 7.1 6.0 30 Liberty 6.4 5.7 31 Pasco 6.8 6.0 32 Escambia 6.5 5.8	5.6
16 Dixie 7.5 6.5 17 Okeechobee 7.5 6.5 18 Polk 7.1 6.4 19 Saint Lucie 8.7 6.4 20 Desoto 6.9 6.2 21 Madison 7.3 6.5 22 Bay 6.9 6.4 23 Brevard 7.3 6.2 24 Holmes 7.1 6.4 25 Jackson 6.4 6.0 26 Jefferson 6.8 6.1 27 Washington 6.9 6.3 28 Charlotte 6.8 6.0 29 Levy 7.1 6.0 31 Pasco 6.8 6.0 32 Escambia 6.5 5.8	5.6
17 Okeechobee 7.5 6.5 18 Polk 7.1 6.4 19 Saint Lucie 8.7 6.4 20 Desoto 6.9 6.2 21 Madison 7.3 6.5 22 Bay 6.9 6.4 23 Brevard 7.3 6.2 24 Holmes 7.1 6.4 25 Jackson 6.4 6.0 26 Jefferson 6.8 6.1 27 Washington 6.9 6.3 28 Charlotte 6.8 6.0 29 Levy 7.1 6.0 30 Liberty 6.4 5.7 31 Pasco 6.8 6.0 32 Escambia 6.5 5.8	5.5 5.4
18 Polk 7.1 6.4 19 Saint Lucie 8.7 6.4 20 Desoto 6.9 6.2 21 Madison 7.3 6.5 22 Bay 6.9 6.4 23 Brevard 7.3 6.2 24 Holmes 7.1 6.4 25 Jackson 6.4 6.0 26 Jefferson 6.8 6.1 27 Washington 6.9 6.3 28 Charlotte 6.8 6.0 29 Levy 7.1 6.0 30 Liberty 6.4 5.7 31 Pasco 6.8 6.0 32 Escambia 6.5 5.8	5.4
19 Saint Lucie 8.7 6.4 20 Desoto 6.9 6.2 21 Madison 7.3 6.5 22 Bay 6.9 6.4 23 Brevard 7.3 6.2 24 Holmes 7.1 6.4 25 Jackson 6.4 6.0 26 Jefferson 6.8 6.1 27 Washington 6.9 6.3 28 Charlotte 6.8 6.0 29 Levy 7.1 6.0 31 Pasco 6.8 6.0 32 Escambia 6.5 5.8	5.4
21 Madison 7.3 6.5 22 Bay 6.9 6.4 23 Brevard 7.3 6.2 24 Holmes 7.1 6.4 25 Jackson 6.4 6.0 26 Jefferson 6.8 6.1 27 Washington 6.9 6.3 28 Charlotte 6.8 6.0 29 Levy 7.1 6.0 30 Liberty 6.4 5.7 31 Pasco 6.8 6.0 32 Escambia 6.5 5.8	5.4
22 Bay 6.9 6.4 23 Brevard 7.3 6.2 24 Holmes 7.1 6.4 25 Jackson 6.4 6.0 26 Jefferson 6.8 6.1 27 Washington 6.9 6.3 28 Charlotte 6.8 6.0 29 Levy 7.1 6.0 30 Liberty 6.4 5.7 31 Pasco 6.8 6.0 32 Escambia 6.5 5.8	5.3
23 Brevard 7.3 6.2 24 Holmes 7.1 6.4 25 Jackson 6.4 6.0 6 Jefferson 6.8 6.1 27 Washington 6.9 6.3 28 Charlotte 6.8 6.0 29 Levy 7.1 6.0 30 Liberty 6.4 5.7 31 Pasco 6.8 6.0 32 Escambia 6.5 5.8	5.3
24 Holmes 7.1 6.4 25 Jackson 6.4 6.0 26 Jefferson 6.8 6.1 27 Washington 6.9 6.3 28 Charlotte 6.8 6.0 29 Levy 7.1 6.0 30 Liberty 6.4 5.7 31 Pasco 6.8 6.0 32 Escambia 6.5 5.8	5.2 5.2
25 Jackson 6.4 6.0 26 Jefferson 6.8 6.1 27 Washington 6.9 6.3 28 Charlotte 6.8 6.0 29 Levy 7.1 6.0 30 Liberty 6.4 5.7 31 Pasco 6.8 6.0 32 Escambia 6.5 5.8	5.2
27 Washington 6.9 6.3 28 Charlotte 6.8 6.0 29 Levy 7.1 6.0 30 Liberty 6.4 5.7 31 Pasco 6.8 6.0 32 Escambia 6.5 5.8	5.2
28 Charlotte 6.8 6.0 29 Levy 7.1 6.0 30 Liberty 6.4 5.7 31 Pasco 6.8 6.0 32 Escambia 6.5 5.8	5.2
29 Levy 7.1 6.0 30 Liberty 6.4 5.7 31 Pasco 6.8 6.0 32 Escambia 6.5 5.8	5.2
30 Liberty 6.4 5.7 31 Pasco 6.8 6.0 32 Escambia 6.5 5.8	5.1
31 Pasco 6.8 6.0 32 Escambia 6.5 5.8	5.1 5.1
2004111014	5.1
	5.0
33 Osceola 6.9 6.0	5.0
34 Volusia 7.2 6.1	5.0
35 Gilchrist 7.1 5.8 36 Suwannee 6.2 5.9	4.9 4.9
37 Duval 6.5 5.9	4.8
38 Gulf 6.3 5.6	4.8
39 Lake 6.5 5.7	4.7
40 Martin 6.2 5.3	4.7
41 Baker 6.5 5.6 42 Columbia 6.8 5.7	4.6 4.6
43 Collier 5.9 5.1	4.5
44 Palm Beach 6.1 4.8	4.5
45 Broward 5.8 5.2	4.4
46 Leon 5.4 4.9	4.4
47 Manatee 5.7 5.0 48 Nassau 5.9 5.3	4.4 4.4
49 Santa Rosa 5.6 4.8	4.4
50 Walton 5.6 5.1	4.4
51 Bradford 5.5 5.0	4.3
52 Clay 5.6 5.1	4.3
53 Franklin 5.6 5.5 54 Hillsborough 5.8 5.1	4.3 4.3
54 Hillsborough 5.8 5.1 55 Lee 6.1 5.1	4.3
56 Orange 5.9 5.2	4.3
57 Pinellas 5.8 5.1	4.3
58 Sarasota 5.9 5.1	4.3
59 Union 6.1 5.4 60 Seminole 5.7 5.1	4.3
60 Seminole 5.7 5.1 61 Okaloosa 5.3 4.9	4.2 4.1
62 Wakulla 5.4 4.6	4.1
63 Alachua 5.2 4.6	4.0
64 Lafayette 5.0 5.0	2.0
65 Hamilton 8.1 6.2	3.9
66 Saint Johns 4.8 4.0 67 Monroe 4.3 3.7	3.9 3.8 3.5

Source: US Department of Labor, Bureau of Labor Statistics http://data.bls.gov



County Inmate Population and per Capita Rates (at April 1)

	(at April 1)							
	County	Percent Change County 2013 2014 2015 13 to 14 14 to 15 Po		2015 Population	2015 Inmates per Capita			
1	Union	4,809	4,843	4,903	0.71%	1.24%	15,918	0.3080
		1,758	1,829	1,771	4.04%	-3.17%	8,698	0.2036
3	Gulf	3,358	3,445	3,221	2.59%	-6.50%	16,346	0.1971
4	Lafayette	1,703	1,724	1,647	1.23%	-4.47%	8,664	0.1901
5	Hamilton	2,452	2,287	2,489	-6.73%	8.83%	14,630	0.1701
6	Jackson	7,731	7,784	7,650	0.69%	-1.72%	50,458	0.1516
7	Franklin	1,706	1,837	1,774	7.68%	-3.43%	11,840	0.1498
8	Taylor	3,391	3,172	3,058	-6.46%	-3.59%	22,824	0.1340
9 10	Calhoun Bradford	1,692 2,893	1,703 2,836	1,617 2,926	0.65% -1.97%	-5.05% 3.17%	14,549 27,310	0.1111 0.1071
	Wakulla	3,466	3,546	3,300	2.31%	-6.94%	31,283	0.1071
	Washington	2,443	2,544	2,534	4.13%	-0.39%	24,975	0.1015
	Dixie	1,281	1,290	1,536	0.70%	19.07%	16,468	0.0933
14	Madison	1,655	1,640	1,585	-0.91%	-3.35%	19,200	0.0826
15	Baker	2,056	2,021	2,098	-1.70%	3.81%	27,017	0.0777
16	Jefferson	1,119	1,130	1,119	0.98%	-0.97%	14,519	0.0771
	Glades	970	980	981	1.03%	0.10%	12,853	0.0763
18	Sumter	8,750 1.549	8,401	8,528	-3.99%	1.51%	115,657	0.0737
20	Holmes DeSoto	1,549 1,940	1,530 2,578	1,457 2,491	-1.23% 32.89%	-4.77% -3.37%	19,902 34,777	0.0732 0.0716
	Gadsden	2,810	3.175	3,285	12.99%	3.46%	48,315	0.0680
	Hardee	1,908	1,919	1,867	0.58%	-2.71%	27,645	0.0675
23	Suwannee	2,806	2,949	2,920	5.10%	-0.98%	44,452	0.0657
24	Columbia	4,010	4,106	4,126	2.39%	0.49%	68,163	0.0605
25	Okeechobee	1,973	2,012	2,013	1.98%	0.05%	40,052	0.0503
	Gilchrist	847	846	681	-0.12%	-19.50%	16,839	0.0404
	Santa Rosa	4,922	4,964	5,456	0.85%	9.91%	213,566	0.0255
	Walton	1,520	1,547	1,459	1.78%	-5.69%	60,687	0.0240
	Marion Martin	5,566 1,946	5,642	5,732	1.37% 4.52%	1.60% -4.67%	341,205 150,062	0.0168 0.0129
	Escambia	2,682	2,034 2,706	1,939 2,598	0.89%	-4.07 % -3.99%	306,944	0.0129
	Charlotte	1,285	1,289	1,261	0.31%	-2.17%	167,141	0.0075
	Okaloosa	1,462	1,359	1,348	-7.05%	-0.81%	191,898	0.0070
34	Bay	1,159	1,150	1,176	-0.78%	2.26%	173,310	0.0068
35	Putnam	481	483	485	0.42%	0.41%	72,756	0.0067
	Alachua	1,269	1,316	1,290	3.70%	-1.98%	254,893	0.0051
	Polk	3,300	3,314	3,033	0.42%	-8.48%	633,052	0.0048
	Leon Volusia	1,408	1,381	1,258	-1.92% 3.83%	-8.91% -0.92%	284,443	0.0044
	Miami-Dade	1,878 9,554	1,950 9,427	1,932 9,284	-1.33%	-0.92%	510,494 2,653,934	0.0038 0.0035
	Lake	1,070	1,057	1,105	-1.21%	4.54%	316,569	0.0035
	Hernando	521	520	483	-0.19%	-7.12%	176,819	0.0027
43	Orange	3,351	3,146	3,206	-6.12%	1.91%	1,252,396	0.0026
44	Palm Beach	3,169	2,923	2,937	-7.76%	0.48%	1,378,417	0.0021
	Pasco	778	787	807	1.16%	2.54%	487,588	0.0017
	Pinellas	1,272	1,146	1,025	-9.91%	-10.56%	944,971	0.0011
	Osceola Citrus	315 136	318	313 137	0.95%	-1.57% -4.86%	308,327	0.0010 0.0010
	Oitrus Nassau	70	144 70	72	5.88% 0.00%	-4.86% 2.86%	141,501 76,536	0.0010
	Monroe	68	63	61	-7.35%	-3.17%	74,206	0.0009
	Duval	530	685	644	29.25%	-5.99%	905,574	0.0007
	Highlands	23	24	67	4.35%	179.17%	100,748	0.0007
53	Hillsborough	793	901	791	13.62%	-12.21%	1,325,563	0.0006
	Broward	958	1,012	1,046	5.64%	3.36%	1,827,367	0.0006
	Seminole	158	160	88	1.27%	-45.00%	162,925	0.0005
	Manatee	182	149	188	-18.13%	26.17%	349,334	0.0005
	St. Johns Lee	216	192	180	-11.11% -9.62%	-6.25%	392,090 665,845	0.0005
	Lee Brevard	260 526	235 251	283 211	-9.62% -52.28%	20.43% -15.94%	561,714	0.0004 0.0004
	St. Lucie	125	122	125	-2.40%	2.46%	442,903	0.0004
	Collier	49	53	42	8.16%	-20.75%	343,802	0.0001
	Sarasota	6	6	6	0.00%	0.00%	287,749	0.0000
	Clay	0	-	-			201,277	0.0000
	Flagler	0	-	-			101,353	0.0000
	Hendry	0	-	-			38,096	0.0000
	Indian River	0	-	-			143,326	0.0000
0/	Levy	0	-				40,448	0.0000

Source: State of Florida, Office of Economic and Demographic Research (http://edr.state.fl.us)



Criminal Offenses Counties by Crime Rate 2015 Crime per Violent Total Offenses 100,000 pop Offense Miami Dade 116,311 16,577 4,382.6 Broward 65,601 7,745 3,589.9 Orange 56,959 8,685 4,548.0 Palm Beach 47,769 6,539 3,465.5 Pinellas 40,391 4,592 4,274.3 5,907 4,407.9 Duval 39,917 Hillsborough 31,390 4,611 2,368.1 18,308 2,485 3,586.8 Volusia 2,195 2,869.7 Polk 18.167 3,194.5 17,944 2,988 Brevard 2.477 5.335.7 15.177 Leon 2,488 2,263.9 12 15.074 Lee 2,160 13 Escambia 14,533 4,734.7 14 Pasco 1.652 2.673.0 13.033 2,620.2 15 Seminole 11,605 1,548 16 Manatee 11,354 2,137 3,209.1 17 Sarasota 9,676 1,048 2,496.2 18 Osceola 9.432 1,344 3,059.1 19 Alachua 8,915 1,546 3,497.5 20 Lake 8,520 1,032 2,691.4 21 Marion 8,370 1,237 2,453.1 22 Bay 7,865 953 4,538. 23 St. Lucie 6,729 882 2,338.5 24 Collier 5,843 1,025 1,699.5 Okaloosa 5,699 774 2,969.8 26 Hernando 4,443 528 2,512.7 27 Clay 4,216 580 2,094.6 28 St. Johns 4,046 425 1,894.5 29 Indian River 3,940 391 2,749.0 347 1,757.2 30 Charlotte 2,937 31 Martin 2,879 411 1,918.5 32 Monroe 2,838 365 3,824.5 Highlands 300 33 2 721 2 700 8 438 34 Putnam 2,602 3.576.3 35 475 Columbia 2.497 3.663.3 1,647.3 36 2.331 419 Citrus 37 Santa Rosa 2.106 285 1.292.6 282 2,060.9 38 Flagler 2,090 39 Hendry 1,562 286 4,100.2 40 Walton 1,557 209 2,565.6 41 Sumter 1,415 280 1,223.4 42 Okeechobee 1,333 159 3,328.2 43 Levy 1,154 381 2,853.0 44 Nassau 1,105 97 1,443.8 45 Jackson 1,065 189 2,110.7 46 Gadsden 1,039 189 2,150.5 47 De Soto 913 149 2,625.3 48 Taylor 696 255 3,049.4 49 Suwannee 669 147 1,505.0 203 3,349.0 50 Madison 643 1,978.7 51 Wakulla 619 102 52 Hardee 531 72 1,920.8 53 Baker 54 Dixie 499 125 1,847.0 71 431 2.617.2 55 Hamilton 427 70 2 918 7 56 97 Bradford 399 1,461.0 57 48 397 1,589.6 Washington 58 324 76 Gulf 1.982.1 59 Jefferson 303 139 2.086.9 60 270 25 Franklin 2,280.4 61 Holmes 253 50 1,271.2 62 Glades 232 35 1,805.0 63 Calhoun 113 28 776.7 64 Union 96 22 603. 65 Lafayette 80 22 923.4

Source: Florida Department of Law Enforcement website

19

9

66 Gilchrist

Liberty





BUDGET PHILOSOPHY AND PROCESS

PHILOSOPHY

Escambia County is committed to providing high levels of service to its residents, at the lowest possible cost, in order to minimize taxpayer burden. By law, the County's Budget must be in balance, both on an overall basis and within each of the funds.

PROCESS

Fiscal Year

Escambia County's budget is based on a fiscal, rather than calendar year. The fiscal year begins on October 1 and ends on September 30. Fiscal year 2016/17 runs from October 1, 2016 through September 30, 2017.

Statutory Requirements

In the State of Florida, county budgets are governed by State Statutes. Chapter 129 of the Florida Statutes, entitled "County Annual Budget", specifically directs (among other requirements) that a budget be prepared annually and that it be balanced, and that in no case shall total appropriations of any budget be exceeded (Florida Statutes 129.07).

Funds Included

The County's Budget is consolidated and presents planned disposition of all available resources in all funds. The County Commissioners' adopted budget serves as the County's financial plan for the ensuing fiscal year.

Basis of Budgeting/Accounting

The budget is prepared by fund, function, and department, and is adopted on a basis consistent with GAAP as required by F.S. 129. The budget is also reported in the county-wide financial statements in a manner consistent with GAAP in the audited financial statements. The operations of each fund are accounted for with a separate set of self-balancing accounts that comprise its assets, liabilities, fund equity, revenues and expenditures, or expenses, as appropriate. Government resources are allocated to and accounted for in individual funds based upon the purposes for which they are to be spent and the means by which spending activities are controlled.

The modified accrual basis of accounting and budgeting is used for Governmental Funds (General, Special Revenue, Debt Service and Capital Projects). Revenues are recognized in the accounting period in which they become available and measurable. Expenditures are recognized in the accounting period in which services or goods are received and liabilities are incurred.

Revenue is considered available when it is collectable during the current period, and the actual collection will occur either during the current period, or after the end of the period but in time to pay current year-end liabilities. Generally, property taxes, grants, and inter-fund transfers are accounted and budgeted for on a modified accrual basis. Revenue is generally considered to be measurable if it has the ability to provide a reasonable estimate of actual cash flow. Expenditures, for the most part, are recorded on an accrual basis because they are measurable when they are incurred.

In Proprietary Funds (Enterprise and Internal Service), the accrual basis of accounting and budgeting is used. Revenues are recognized in the accounting period in which they are earned and become measurable. Expenditures are recognized in the accounting period in which they are incurred.



Adoption Process

The annual budget process is based on Florida statutory requirements.

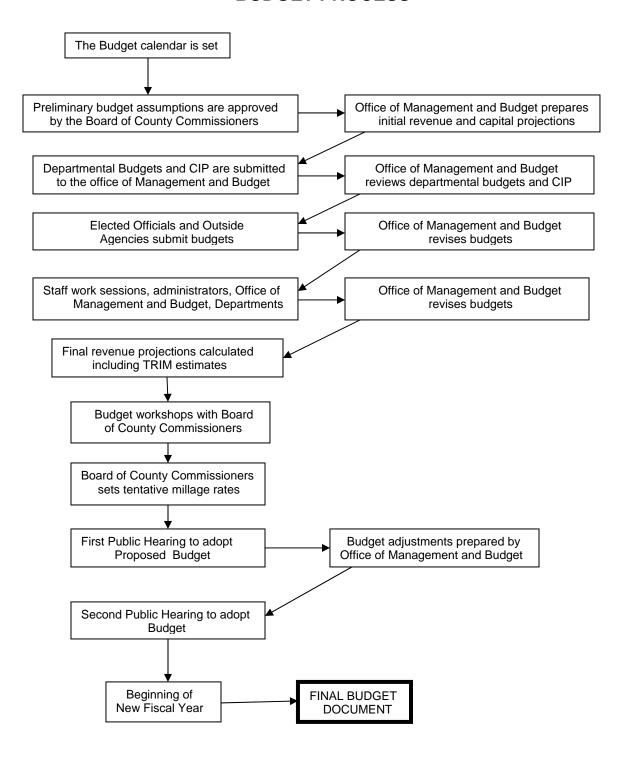
During March, the Office of Management and Budget, in conjunction with input received from the Departments/Divisions, prepares revenue forecasts and updates revenue projections for the budget year. Departments, State and Outside Agencies, and Constitutional Officers then complete their budget proposals and after review by the Office of Management and Budget, these are presented to the Budget Review Committee. The Office of Management and Budget prepares the County Administrator's Proposed Budget for presentation to the Board of County Commissioners in July.

The Board holds budget Work Sessions during July to review the County Administrator's Proposed Budget and provides direction in developing the Proposed Budget which is made available to the public and forms the basis for the First Public Hearing in September. Any changes directed by the Board at the First Public Hearing are incorporated into the Tentative Final budget which forms the basis for the Second Public Hearing in September.

During the Second Public Hearing, the board adopts a resolution stating the millage rates to be levied and adopts the final Budget. The Adopted Budget becomes effective October 1.



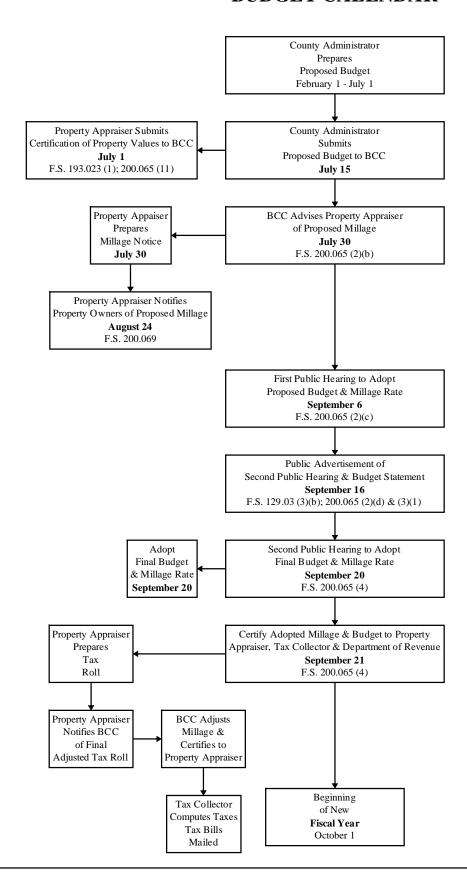
BUDGET PROCESS







BUDGET CALENDAR







FINANCIAL POLICIES RELATING TO FY 2016/17 BUDGET

Escambia County's FY 2016/2017 Budget has been developed using the financial policies adopted by the Board of County Commissioners and further described in this segment of the budget document and is intended to facilitate management actions on financial decisions, as well as to assist other readers of this document in understanding County finances.

The establishment of consolidated financial policies will also have the following beneficial results:

- provide a concise reference guide for consideration of County financial matters
- direct attention to overall financial condition rather than a narrow focus on single issues
- exhibit a commitment to sound financial management and fiscal integrity, establishing credibility and confidence for citizens, investors and rating agencies
- demonstrate a compliance with applicable Florida Statutory requirements.

The financial policies on the following pages are grouped into the following categories:

- I. Budget Policies
- **II. Revenue Policies**
- **III. Expenditure Policies**
- IV. Reserve Policies
- V. Debt Policies
- VI. Capital Improvement Policies

I. BUDGET POLICIES:

Balanced Budget

The County's Annual Budget shall be balanced; that is, the total of the estimated receipts, including balances brought forward, shall equal the total of the appropriations and reserves (Florida Statutes, 129.01(2)(b)).

Budget Adoption

The County's Annual Budget shall be adopted by the Board of County Commissioners at a fund level.

Estimates of Receipts

The estimated receipts shall include 95% of all receipts reasonably to be anticipated from all sources, including taxes to be levied, and 100% of balance to be brought forward at the beginning of the fiscal year (Florida Statutes, 129.01(2)(b) and 200.065(2)(a).)



Budget Transfers

Section 129.06, Florida Statutes provides that the Board of County Commissioners may establish procedures by which the designated Budget Officer may authorize certain intradepartmental budget amendments with certain exceptions, provided that the total appropriation of the departments is not changed. Pursuant to this authority and pursuant to the Home Rule authority of the Board of County Commissioners, the following procedures have been adopted.

- All requests for the approval of intradepartmental budget amendments shall be signed by the County Administrator who is the designated Budget Officer.
- All requests shall identify the funds to be transferred, the Account Title, the affected Cost Center, the appropriate Object Code, and the justification for the transfer. Each request that must be approved by the Board of County Commissioners shall include a certification by the County Administrator that the requested transfer is consistent with the functions and duties of the department involved and that need for the appropriation to be increased exceeds or outweighs the importance of the appropriation to be decreased.
- All requests for intradepartmental budget transfers shall be consistent with the provisions of Chapter 129, Florida Statutes. To that end, no budget amendment shall transfer funds encumbered by prior obligations of the department.
- Upon receipt of a request for approval of an intradepartmental budget amendment, the Office of Management and Budget shall consult the department director to determine that there are sufficient unencumbered funds to fully fund the amount to be transferred.
- Upon determination that all of the requirements of the policy have been met, the County Administrator/Budget Officer may execute his approval of the proposed intradepartmental budget amendment transfer. The approved budget amendment is then filed with the Clerk of the Circuit Court and becomes a part of the County Budget.

Notwithstanding the policy as detailed above, no budget amendment relating to the following matters shall be approved by the County Administrator/Budget Officer without prior approval of the Board of County Commissioners.

- Budget amendment requests increasing total personal services appropriated with each Department/Elected Official.
- Budget amendment requests affecting the General Fund and Transportation Trust Fund reserve for contingencies.

Budget amendment requests that involve capital items must specifically identify all such requested capital items being purchased and must indicate whether or not those items were appropriated within the annual budget process.

New Positions

Partial year funding requests for new permanent full-time positions subsequent to approval of FY 2016/17 Budget must be specifically authorized by the Board of County Commissioners as a special or emergency need.

II. REVENUE POLICIES:

1. General Revenue Policy

Estimated revenue and fee schedules are reviewed as part of the budget process. Estimated revenue is conservatively projected (at 95% of estimate) and is updated annually.



Proposed fee increases are based upon the following:

- Fee policies applicable to each fund or activity
- The related cost of the service provided
- The impact of inflation in the provision of services
- Equity of comparable fees

2. Revenue Summaries

As part of the annual budget process, a consolidated summary of revenue sources will be prepared and incorporated into the County's budget documents.

3. Ad Valorem Taxes

The use of ad valorem tax revenues will be generally limited to the General Fund.

4. Gas Taxes

The use of gas tax revenues will be generally limited to the following funds:

Mass Transit Transportation FTA Capital Road Assessment Program

5. Sales Taxes

The use of sales tax revenues will be generally limited to the following funds:

General Local Option Sales Tax Sales Tax Debt Service

6. Tourist Development Tax

The use of tourist development tax revenues will be generally limited to the Tourist Development Fund, Tourist Development Tax Debt Service and Civic Center operations, renewal and replacement.

7. Grants

Only such grants as can reasonably be expected to be received will be considered as revenue sources for budget development purposes. The County shall amend its budget to reflect additional grants received during the budget year.

8. Restricted Revenues - Bonds

Revenues which have been pledged to bondholders will be restricted and shall conform in every respect to bond covenants.

9. County-wide Revenues

Revenues collected on a County-wide basis will be generally allocated only to funds which provide County-wide services.



10. User Fees

User fees, where appropriate, should be established to offset the cost of providing specific services, and will be reviewed annually.

11. Fund Balance

The amount of cash (or working capital) within a fund remaining at the close of one fiscal year, after deducting encumbrances and established reserves, which then becomes available to help finance the budget in the ensuing year.

III. EXPENDITURE POLICIES:

1. Community Service/Outside Agencies

As part of its annual budget process, the County identifies amounts to be granted to various community service/outside agencies which provide valuable services to the County residents.

2. Grant Supported County Programs

The County conducts a variety of programs which depend on outside grants to the County for partial funding.

3. Performance Measures

The County will develop "Performance Measures" for each of its departments in order to provide criteria to use in evaluating departmental operations and requests for increased funding levels.

4. Categorization of Services

The County will segregate its budget into two distinct categories, in order to set priorities for allocating available revenues. The categories can be generally defined as follows:

Basic Services - These are services which are best performed at the County level and are most closely linked to protecting the health and safety of citizens. Legally mandated services or commitments are also included in this category.

Program Enhancements - An improvement and/or enhancement to the programmatic service level.

IV. RESERVE POLICIES:

A formally adopted reserve policy is an important factor in maintaining the fiscal health of Escambia County. There are three primary types of reserves:

Operating Reserves Capital Reserves Debt Reserves

The degree of need for these reserves differ based upon the type of fund or operation involved. However, one policy statement for each type of reserve can be uniformly applied to most funds.

1. Operating Reserve

It is the goal of the County to maintain an adequate undesignated reserve of ten percent (10%) to provide a buffer against revenue shortfalls and cash flow.



2. Capital Reserves

Capital reserves are established primarily to set aside funds to provide for additional projects, or additions to existing budgeted projects, which may be deemed appropriate for funding after the annual budget is adopted.

Debt Reserves

Debt reserves are established to protect bondholders from payment defaults. Adequate debt reserves are essential in maintaining good bond ratings and the marketability of bonds. The amount of debt reserves is established by bond indenture in association with each bond issuance.

These policy statements are intended to apply to various funds of the County. It is recognized that various federal, state, and local laws and regulations and specific financial policies, may supersede these policies.

V. DEBT POLICIES:

A formal debt policy is an important factor to insure the most efficient methods of financing are utilized by the County resulting in the lowest total cost of borrowing. It is the County's policy to use competitive bidding, whenever possible, for all debt issued by the County. The complexity of the debt issuance process varies depending on the type of financing requiring the County to employ qualified consultants (bond counsel, financial advisor, independent accountants, etc.) to assist the County in obtaining the most cost effective financing.

County staff and consultants should follow the following guidelines in structuring each debt issuance.

1. Method of Financing

The County will use a "pay as you go" policy unless internal funding is not sufficient to meet capital needs or a significant portion of the benefit of a project will be realized by future citizens.

Financing Parameters (Guidelines)

- 2. Projects will not be financed for greater than the useful life of the improvement.
- **3.** Whenever economically feasible, the County will use Non Ad Valorem Revenue, special assessment, or other self-supporting bonds instead of General Obligating Bonds.
- 4. The County will utilize the competitive method of sale unless one or more of the following conditions exists:
 - 1. Unstable market conditions which require flexibility in pricing or precise timing which would not be expected through a competitive sale.
 - 2. Concerns regarding credit quality and availability of credit enhancements.
 - 3. Security for repayment is new, unproven, or may be perceived as unreliable by the market.
 - 4. Innovative, complex, or unusual structuring techniques are required.
 - Changes or anticipated changes in laws or regulations would make the prompt sale of the bonds desirable.
- **5.** Credit enhancement will be utilized when necessary to lower total borrowing costs.
- **6.** The County will competitively bid investment of escrow funds for advance refunding if it is expected that bids will result in lower costs and the required securities are available in the market, except when obligations are purchased directly from the Federal Government.



7. The County will include debt issuance plans in its long term capital plan.

VI. CAPITAL IMPROVEMENT POLICIES:

1. Five-Year Program

The County will develop a five-year Capital Improvements Program (CIP) as part of each year's annual budget process, and will make all capital improvements in accordance with the adopted annual County budget. The County will identify the estimated costs and potential funding sources for each capital project before it is submitted to the Board of County Commissioners as a component of the five-year program.

2. Operating Costs

The costs of operating and maintaining all proposed projects will be identified and incorporated into five-year financial projections for operations.

3. Capital Financing

The County Administrator will determine, and recommend to the Board, the least costly financing method for all capital projects.

4. Renewal and Replacement

The County shall develop and implement a program for identifying, scheduling, and budgeting the renewal and replacement requirements of capital facilities.



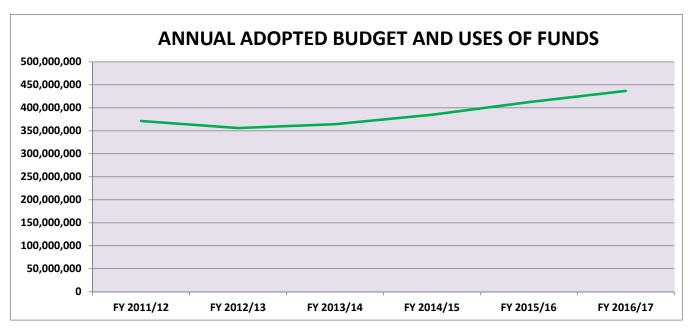


	Adopted FY 2011/12	Adopted FY 2012/13	Adopted FY 2013/14	Adopted FY 2014/15	Adopted FY 2015/16	Adopted FY 2016/17
PROPERTY TAX RATES (In Mills)						
Countywide Operating Law Enforcement MSTU Library MSTU Community Service MSTU General MSTU	6.976 0.685 0 0 0	6.976 0.685 0 0 0	0.685 0.359 0	6.617 0.685 0.359 0	6.617 0.685 0.359 0	6.617 0.685 0.359 0
Total	7.661	7.661	7.661	7.661	7.661	7.661
VALUE OF ONE MILL (In Thousands)						
Countywide Unincorporated	13,296,902 9,602,329	13,425,794 9,403,344		14,222,700 9,930,829	14,557,791 10,152,860	15,423,600 10,766,405
BUDGET SUMMARY						
Personal Services Operating Capital Debt Service Grants and Aids Non-Operating	58,704,710 93,160,089 44,383,480 11,030,777 28,873,725 135,197,184	98,282,593 35,784,616	107,671,182 35,975,509 8,615,543 20,314,121	35,380,916	105,395,342 120,995,967 39,643,805 12,167,660 22,868,160 111,130,286	110,368,616 128,176,635 39,971,102 11,562,390 24,040,161 122,462,624
Totals	371,349,965	356,102,136	364,520,055	384,936,051	412,201,220	436,581,528
BUDGET BY FUNCTION						
General Government Public Safety Physical Environment Transportation Economic Environment Human Services Culture/Recreation Criminal Court Costs Non-Departmental	103,751,424 48,420,726 17,695,215 46,952,703 25,999,848 2,291,956 10,220,166 4,524,659 111,493,268	46,177,740 16,878,468 43,444,040 17,378,518 2,732,409	80,328,939 19,370,550 46,452,549 18,241,717 2,295,666 15,703,979	87,876,024 16,108,660 48,654,592 15,944,752 2,528,135	114,023,832 93,200,869 20,218,375 55,096,630 20,908,189 3,114,105 15,616,803 3,858,402 86,164,015	21,609,686 52,468,950 22,868,025
Totals	371,349,965	356,102,136	364,520,055	384,936,051	412,201,220	436,581,528

COUNTY OF ESCAMBIA FY 2016/17 BUDGET SUMMARY



	Adopted FY 2011/12	Adopted FY 2012/13	Adopted FY 2013/14	Adopted FY 2014/15	Adopted FY 2015/16	Adopted FY 2016/17
	F1 2011/12	F1 2012/13	F1 2013/14	F1 2014/13	F1 2013/10	F1 2010/17
BUDGET SOURCES						
Beginning Fund Balance	50,690,964	41,541,525	39,902,987	44,413,101	55,106,363	53,518,307
Revenue:						
Ad Valorem	99,330,134	100,092,915	96,295,430	100,907,115	104,939,534	109,425,234
Other Taxes	63,415,155	63,657,252				
Licenses and Permits	14,606,035	15,448,206				
Intergovernmental	54,306,737	47,178,148	50,064,090	48,950,148		
Charges for Services	64,096,635	64,444,487	69,628,344	76,882,348	79,124,797	85,818,600
Fines and Forfeitures	235,000	227,500	326,000	322,400	361,700	397,500
Miscellaneous Revenues	24,669,305	23,512,103	18,718,251	21,787,486	23,990,166	28,820,629
TOTAL SOURCES OF FUNDS	371,349,965	356,102,136	364,520,055	384,936,051	412,201,220	436,581,528
BUDGET USES						
Personal Services	58,704,710	57,622,424	89,505,727	96,320,442	105,395,342	110,368,616
Operating	93,160,089	98,282,593		116,729,568		128,176,635
Capital	44,383,480	35,784,616	35,975,509			39,971,102
Debt Service	11,030,777	8,883,294	8,615,543	10,837,600	12,167,660	11,562,390
Grants and Aids	28,873,725	22,865,319		18,048,055		
Non-Operating	135,197,184	132,663,890	102,437,973	107,619,470	111,130,286	122,462,624
TOTAL LISES OF FUNDS	274 240 065	256 402 426	264 520 055	204 026 054	442 204 220	426 E04 E20
TOTAL USES OF FUNDS	371,349,965	356,102,136	364,520,055	384,936,051	412,201,220	436,581,528



COUNTY OF ESCAMBIA BUDGET FUND SUMMARY FISCAL YEAR 2016/17

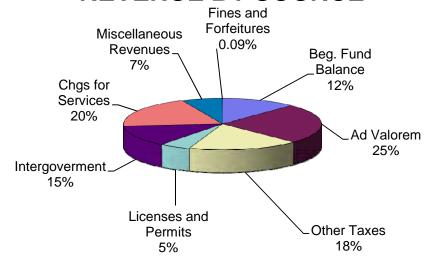


Fund	Fund # FY 2012/2013 FY 2013/2014		FY 2014/2015	Y 2014/2015 FY 2015/2016		FY 2016/2017	
		Actual	Actual	Actual	Adopted	Appropriations	Revenues
General	001	148,237,694	148,515,770	158,630,436	189,569,576	199,287,522	199,287,522
Escambia County Restricted	101	355,539	453,996	491,633	542,983	605,801	605,801
Economic Development	102		1,839,476	1,134,401	640,000	655,000	655,000
Code Enforcement	103		2,167,957	2,391,714		1,919,000	1,919,000
Mass Transit	104		10,474,039	12,610,689	10,908,043	12,715,000	12,715,000
Mosquito and Arthropod	106	12,346	34,891	30,668	31,540	33,540	33,540
Tourist Promotion	108		8,316,778	9,028,965	8,245,000	10,300,026	10,300,026
Other Grants Projects	110	2,599,201	2,349,728	1,739,830	1,481,976	866,219	866,219
Jail Inmate Commissary	111	0	1,223,633	766,501	760,000	902,500	902,500
Disaster Relief Fund	112	0	8,393,813	7,821,688	0	0	(
Library Fund	113	0	4,318,764	4,852,609	5,268,060	5,488,218	5,488,218
Misdemeanor Probation	114	2,361,110	2,231,930	3,537,649	2,604,756	2,880,325	2,880,325
Article V Fine & Forfeiture Fund	115	2,717,736	3,053,324	3,344,089	3,518,687	3,865,583	3,865,583
Development Review Fee	116	356,722	393,473	384,211	437,555	501,600	501,600
Perdido Key Beach Mouse In Lieu Fee	117	0	0	2,061,780	0	0	C
Gulf Coast Restoration Fund	118	0	0	0	0	60,311	60,311
SHIP	120	337,125	650,212	954,120	2,675,276	5,506,347	5,506,347
Law Enforcement Trust	121	494,600	449,869	342,088	0	0	C
Escambia Affordable Housing	124	141,108	304,429	3,770	1,524,763	1,500,000	1,500,000
CDBG Entitlement	129	1,785,187	1,899,762	718,850	4,575,406	4,976,123	4,976,123
Handicapped Parking	130		14,406	11,430	28,500	14,250	14,250
Family Mediation	131	1,292	4,111	3,343	80,000	80,000	80,000
Fire Protection	143	11,024,726	12,030,664	12,950,784	15,366,636	17,847,086	17,847,086
E-911 Operations	145		1,925,005	1,452,201	1,344,250	1,344,250	1,344,250
HUD CDBG Housing Rehab Loan	146		1,216	6,232	50,000	50,000	50,000
HUD HOME	147	1,453,487	1,132,562	939,186	3,828,637	3,214,625	3,214,625
Community Redevelopment	151	1,713,647	1,244,804	1,482,029	2,216,674	2,304,759	2,304,759
Southwest Sector CRA	152		791,090	256,763	0	0	_,;;;;;;
Bob Sikes Toll	167	3,015,086	2,634,346	2,818,448	3,116,000	3,301,250	3,301,250
Transportation Trust	175	20,455,232	20,121,694	22,004,800	21,211,498	22,083,999	22,083,999
MSBU Program Fund	177	1,186,688	691,875	724,710	878,507	1,170,601	1,170,601
Drainage Basin	181	197,361	115,826	171,221	71,676	99,653	99,653
Drainage Basins	182-199	0	0	0	0 , 5 . 6	0	00,000
Debt Service Fund	203	15,073,603	7,634,281	10,097,990	10,661,864	11,466,310	11,466,310
Capital Improvements Program	310		0,001,201	0,007,000	0,001,001	0	11,100,010
UMTA Capital	320	457,189	1,971,917	3,638,842	0	0	Č
Capital Projects New Road Construction	333	07,100	29,262	0,000,012	0	0	Č
Escambia County Toll Expressway	340	0	20,202	0	0	0	Č
Local Option Sales Tax	350	0	0	0	0	0	
Local Option Sales Tax Local Option Sales Tax II	351	0	0	0	0	0	
Local Option Sales Tax III	351	33,779,081	39,170,491	36,200,747	34,146,533	34,652,731	34,652,731
Solid Waste	352 401	10,360,204	10,231,935	11,157,068	19,223,599	19,548,533	19,548,533
	_	1,876,077	2,069,211	2,685,692	2,471,585	2,477,097	2,477,097
Inspection	406 408	1,070,077	11,019,840	2,665,692 15,896,169	2,471,565 18,910,673	19,478,737	19,478,737
Emergency Medical Services	408 409		6,560,115	6,684,435	6,889,946	7,583,649	7,583,649
Civic Center			0,000,115	0,004,435	0,009,946	7,303,049	1,503,048
Economic Development and Industrial Park	415 501		44 704 605	44 205 204	27,000,000	27 000 000	27 000 000
Workers Comp and Health and Life Self Insurance		30,997,561	44,734,685	44,205,364	37,080,029	37,800,883	37,800,883
CRA Expendable Trust	683	0	0	0	0	0	
General Trust	882	U	U	U	U	U	
Total All Essale		220 407 200	264 204 404	204 222 440 22	440 004 000	426 504 500	406 504 500
Total All Funds		329,167,329	301,201,181	384,233,146.69	412,201,220	436,581,528	436,581,528





REVENUE BY SOURCE



Beginning Fund Balance \$53,518,307

Includes beginning fund balances which are funds remaining at the end of the year after all bills have been paid and are incorporated as part of the subsequent year's budget, loan proceeds, and other non-revenue adjustments.

<u>Ad Valorem</u> \$109,425,234

Taxes levied on the assessed value of real property (also known as "Property Taxes").

<u>Other Taxes</u> \$79,187,028

Includes all sale or use taxes such as the Local Option Sales, Gas, Tourist Development, and Franchise Fees.

<u>Licenses and Permits</u> \$21,896,665

Fees collected from the sale of County licenses and permits.

Intergovernmental \$57,517,565

Includes all revenue received from federal, state, and other local government sources in the form of grants and shared revenues.

Charges for Services \$85,818,600

Charges for services performed by County Government such as landfill tip fees.

Fines and Forfeitures \$397,500

Includes revenues received from fines and penalties imposed for the commission of statutory offenses, violation of lawful administrative rules and regulations.

Miscellaneous Revenues \$28,820,629

Includes interest on County owned investments, sale of surplus assets, interfund transfers, statutory requirement to reduction of 5% of revenues, depreciation, and debt proceeds.





MAJOR REVENUE SOURCES

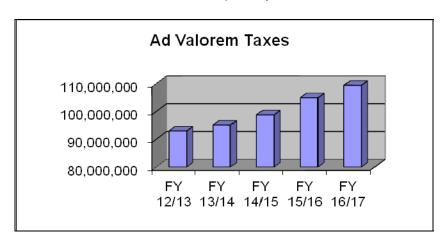
Detailed below are the County's major revenue sources along with a description, method of estimation and trend information. Together these revenue streams account for 84% of the County's total revenues of \$436,581,528.

Ad Valorem Taxes

These taxes, also known as "property taxes" are taxes levied per \$1,000 value of assessed real and tangible personal property based on the millage rate adopted annually by the Board of County Commissioners. The millage rate, also known as the property tax rate, is applied to these taxable values to calculate the property tax to be paid. Ad Valorem taxes are the greatest source of revenue for the County accounting for about 30% or \$109,425,234 the County's total operating revenues.

By July 1st of every year the Property Appraiser submits the official assessment of taxable value for all property contained in the County. This assessment of taxable value is then multiplied by the current or estimated millage rate to obtain the estimate of the property taxes to be collected.

Escambia County currently levies a countywide millage, or property tax rate that is paid by all property owners in the County as well as a Municipal Services Taxing Unit (MSTU), a separate millage is paid by all property owners in the unincorporated areas of the County to offset certain costs associated with Sheriff's protection. For FY 16/17 the County has its countywide millage rate at 6.617, the countywide Library MSTU rate is set at .359 (separated from the countywide millage in FY13/14 and budgeted outside the General Fund) and the Law Enforcement MSTU rate at .685 respectively.



* In FY 04/05 the improvements to properties on Santa Rosa Island were added to the tax roll for the first time. Properties on Santa Rosa Island are leasehold properties with a standard 99-year lease with options to renew. Previous to the 2004/2005 fiscal year no property taxes were collected on either the leasehold property or the improvements to these properties. Based on new court rulings the improvements were added to the final tax roll in October of 2005. The leasehold properties on Pensacola Beach were added to the tax roll in FY 11/12. The County has set aside funding (escrowed reserves) as part of the litigation to cover any court decision that is not in favor of the County's decision to levy property taxes on Pensacola Beach. The Florida Supreme Court ruled the County can levy taxes on improvements, however a decision during FY15/16 indicated certain land lease verbiage that equates to ownership can be taxed and other land lease with alternate verbiage cannot be taxed; There are currently two condominium case appeals on valuation and land taxes on Pensacola Beach.

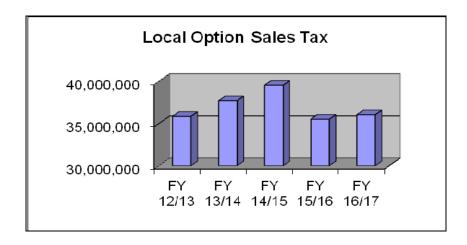


Local Option Sales Tax

Local Option Sales Tax (LOST) is a 1% surtax on each \$1.00 sale on the first \$5,000 per item occurring in Escambia County. The voters of the County originally approved the imposition of the Local Option Sales Tax (LOST) in 1992 for a period of 7 years. The voters subsequently approved an extension to this tax in 1997. Escambia voters passed an extension to this tax for an additional 11 years on March 7, 2006. LOST accounts for approximately 10% of the County's total operating revenues. The fourth extension of LOST was approved by referendum in November of 2014, and extends the tax for another 10 years through 2028.

The proceeds of this tax are limited to funding capital infrastructure projects. The County uses these proceeds to fund roads, drainage, public safety, parks, court facilities, correctional facilities and public amenities according to the County's Capital Improvement Plan.

This revenue stream is estimated using historical trends. A 5-year moving average for the percentage increase realized from year to year is used to predict the following year's receipts. Historically this growth factor has been between 2.5% and 3.0%. The revenues associated with the sales tax have been increasing annually with the Country's economic recovery. The extraordinary growth from previous hurricanes was not included in the trend analysis for the estimate of this tax.

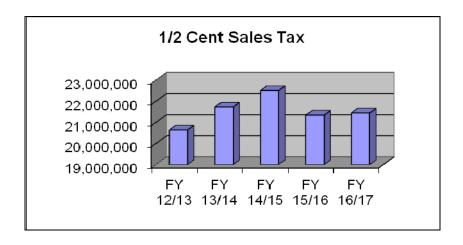


Half-Cent Sales Tax

This tax is a State shared revenue of 8.8% of the general sales and use tax collections remaining after deductions have been made from the State Department of Revenue. On July 1, 2004 this distribution percentage for Counties was decreased from 9.653% to fund the State Court system causing a decrease in the receipts in future years. The general sales and use tax collected by the State consists of a 6% tax on each \$1.00 sale occurring in the State of Florida, as specifically provided in the Florida Statutes. Revenues received are used for countywide programs and to repay the outstanding 2002 Sales Tax Revenue Bonds. The Half-Cent Sales Tax accounts for roughly 5.86% of the total County operating revenues.

This revenue stream is typically estimated using historical trends. A 5-year moving average for the percentage increase realized from year to year is used to predict the following year's receipts. Historically, this growth factor has been between 3.5% and 4.0%. However, in FY 2004/2005 the distribution formula from the State to the Counties was changed. For this particular year, the Legislative Committee on Intergovernmental Relations (LCIR) now known as Economic & Demographic Research (EDR) provided a revenue estimate based on the new distribution percentage. Any revenue growth from past hurricanes was not included in the trend analysis for the estimate of this tax.

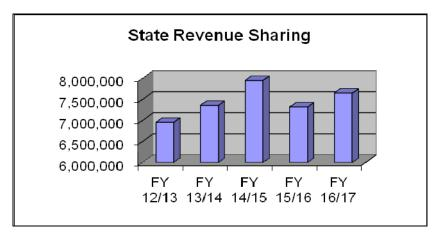




State Revenue Sharing Proceeds

The County revenue sharing program, administered by the State Department of Revenue, shares with the counties 2.9% of net cigarette and 2.044% of sales and use taxes collected by the State. Initial collections are deposited into their respective trust funds from which a service charge is assessed before transferring into the County Revenue Sharing Trust Fund. Available funds are distributed to the Counties based on a formula consisting of countywide population, unincorporated population, and sales tax collections. The distribution is based on three (3) types of monies; two (2) guaranteed entitlements and growth money. The guaranteed entitlements may be used for bonding purposes and no other use restrictions are placed on the remaining revenues.

This revenue is guaranteed every year by the State. Annually the EDR provides the amount to be distributed to each County. This revenue represents 2% of total County operating revenues.

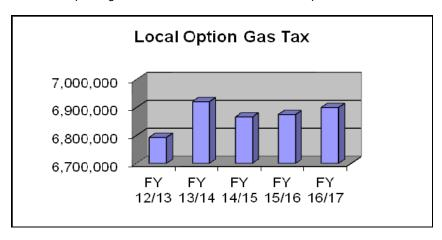


Local Option Gas Tax

The Local Option Gas Tax (LOGT) is a tax of six (6) cents per gallon. The County currently receives 81.15% of the LOGT collections, the City of Pensacola receives 18.22% and the Town of Century receives .63%, this is currently at impasse with the City of Pensacola, pending a revised Interlocal Agreement. Revenues received are used for transportation expenditures including support of the Engineering Department and road repairs and maintenance. On July 23, 2015, the BCC voted to extend the LOGT for an additional ten years. This tax represents 2% of the County's total operating revenues.



This revenue stream is estimated using historical trends. A 5-year moving average for the percentage increase realized from year to year is used to predict the following year's receipts. Historically this growth factor has been about 1%. In FY 06/07 the County allowed the sharing formula for the proceeds of this tax to default to the State formula. This resulted in a greater percentage allocation to the County; Current economic conditions are improving collections due to increased consumption.



Commercial Hauler Tipping Fees

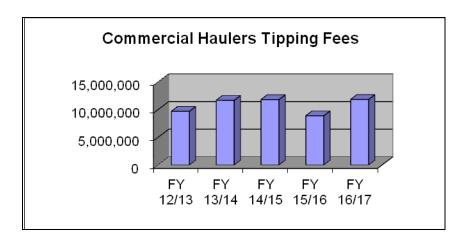
The Commercial Hauler Tipping Fees are fees collected from duly franchised commercial haulers for the disposal of waste at County-owned landfills or convenience centers. The funds generated are used to support the operations and maintenance of the Solid Waste Enterprise Fund, including the operations of the landfills and landfill closure costs. The current fee structure is as follows:

- Class I & III Waste No rate change, \$45.06 per ton effective October 1, 2015
- Yard Waste No rate change, \$27.62 per ton effective October 1, 2015
- Waste Tires No rate change, \$196.25 per ton effective October 1, 2015

This revenue stream is estimated using historical trends for the amount of waste disposed at the landfill. A 5-year moving average for the percentage change in tons of waste disposed at the landfill from year to year is used to calculate the estimated disposal tonnage in the ensuing fiscal year. The tonnage estimate is then multiplied by the expected charge per ton. Following Hurricane Ivan, the County contracted with independent debris haulers to dispose of hurricane debris. This has caused tipping fees from franchised haulers to decrease 2% while tipping fees from "miscellaneous" haulers to substantially increase. This revenue accounts for roughly 3% of the County's overall operating revenues.

In October of 2015 rates were increased and there is no change to the rates as mentioned previously. Increased receipts are anticipated as a result of the rate changes for this revenue source beginning in FY 16/17.



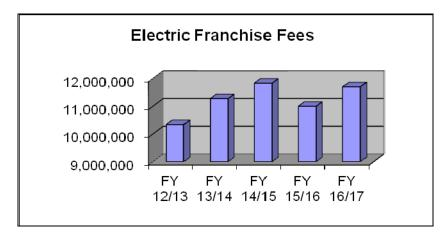


Electric Franchise Fees

The Electric Franchise Fees are used to support the departmental operations and maintenance of the General Fund. It accounts for 3.2% of the County's total operating revenues.

The Electric Franchise Fee is levied at a rate of 5% of revenues collected per month for the sale of electrical power billed to customers within the unincorporated area of Escambia County. The maximum amount of franchise fee paid in any one month will not exceed the following limits: \$10 per month for each customer is the RS Service Category; \$10 per month for each customer in the GS/GST Service Category; \$75 per month for each customer in the GSD/GSDT Service Category; \$300 per month for each customer in the LP/LPT Category; and \$3,000 per month for each customer in the PX/PXT Service Category. The franchise fee is paid within thirty days after the third day of each month for the preceding month.

This revenue stream is estimated using historical trends. A 5-year moving average for the percentage increase realized from year to year is used to predict the following year's receipts. Historically this growth factor has been about 6%. Gulf Power has raised their rates anywhere from 5% to 21% over the last few years thus increasing the franchise fee. This extraordinary growth was not included in the trend analysis for the estimate of this tax; however Gulf Power, the primary power company, is expected to have a rate increase.



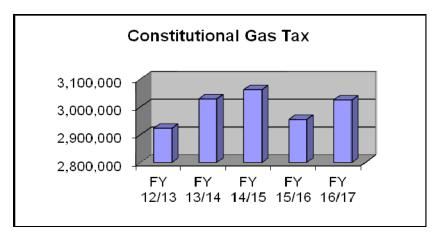


Constitutional Gas Tax

The Constitutional Gas Tax is used to support the operations and maintenance of the Transportation Trust Fund (175). This tax accounts for about 1% of the County's total operating revenues.

The Constitutional Gas Tax is levied at a rate of two cents per gallon on motor fuel. The proceeds are distributed monthly based on the county's distribution factor multiplied by the monthly statewide receipts. The distribution factor is calculated as follows:

This revenue stream is estimated using historical trends. A 5-year moving average for the percentage increase realized from year to year is used to predict the following year's receipts. Historically this growth factor has been between 1% and 1.5%. After Hurricane Ivan, this tax increased 5%; however current fuel tax collections are relatively flat. Growth spikes are not included in the trend analysis for the estimate of this tax.

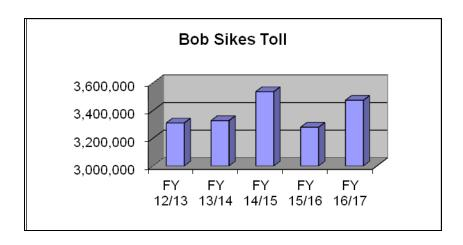


Bob Sikes Toll Bridge Revenue

The Bob Sikes Bridge connects Santa Rosa Island to the mainland. There is a \$1 toll for all vehicles to cross onto the Island and a \$5 homestead exemption pass for property owners. Annual passes may be purchased for \$50 for individual vehicles and \$70 for commercial vehicles. The proceeds of this toll are used to support the maintenance of the bridge, the operations of the toll facility and are pledged as debt service on the 2002 Capital Improvement Revenue Bonds and the 2002 Tourist Development Revenue Refunding Bonds. The toll revenue accounts for about 1% of all County operating revenues.

Under normal circumstances, this revenue stream is estimated using historical trends. A 5-year moving average for the percentage increase realized from year to year is used to predict the following year's receipts. Historically this growth factor has been about 1.5%; the current trend is about 1% without rate changes. The revenue has reflected an average increase at around 5% the last few years as compared to post-hurricane revenue levels. The normal trend rate was applied to obtain the FY 16/17 revenue forecast.



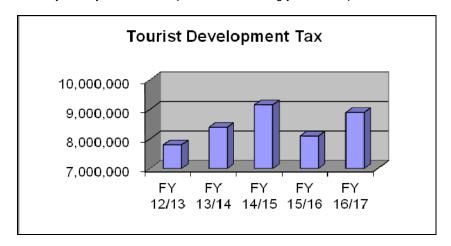


Tourist Development Tax

The Tourist Development Tax is a heads-in-beds tax charged on transient rentals such as hotels and motels. It is used to fund debt service on the 2002 Tourist Development Refunding Revenue Bonds, to subsidize the operations and renewal and replacement of the Pensacola Bay (Civic) Center and to provide funding for various tourist promotion activities recommended by the Tourist Development Council and the Board of County Commissioners. It accounts for 2.4% of the total County operating revenues.

Escambia County imposes three of the five separate tourist development taxes authorized by the State Legislature. The three imposed by the county are the Original Tax at the rate of 2%, the 1% Additional Tax, and the Professional Sports Franchise Facility Tax at the rate of 1%. The revenues less the costs of administration are paid monthly to the county. The 2010 British Petroleum (BP) Deepwater Horizon oil spill incident created a 10% revenue loss over the summer months, since then BP provided approximately \$4.4 million for tourism activities in Escambia County during FY 10/11 due to the disaster. The resulting ripple effect created consistent increases in this revenue through FY16/17.

This revenue stream is estimated using historical trends. A 5-year moving average for the percentage increase realized from year to year is used to predict the following year's receipts.

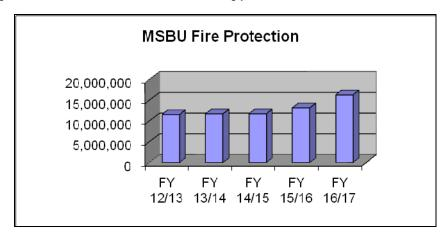


Fire Protection MSBU Assessment

Escambia County charges a municipal services benefit unit (MSBU) assessment to every residential, commercial and vacant property in the unincorporated areas of the County. The proceeds of this assessment are used to fund fire protection services in the 22 County Fire Stations. The MSBU accounts for nearly 4.5% of the total County operating revenues. The rate for residential properties is \$125.33, and for commercial, a minimum of \$125.33 for footages less than 2,163 sq. ft or \$.0526 per sq. ft., vacant property



is also \$15.03 + \$.03/per acre and is effective FY 16/17. Every year the County obtains the number of residential units, commercial square footage and vacant parcels. These numbers are multiplied by the corresponding rate to estimate the revenue for the coming year.

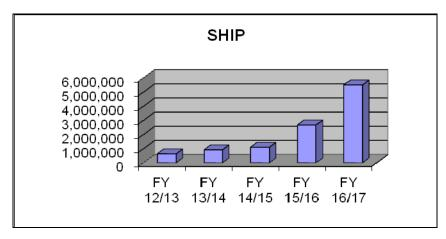


State Housing Initiatives Partnership (SHIP) Grants

SHIP funds are used to provide funding specifically for the preservation and development of affordable housing primarily for first time home buyers and to meet the 25% local cash matching requirements associated with the federal HUD HOME program. The State of Florida collects these funds through a documentary stamp tax on the sales of homes. These funds are then remitted to local governments based on a population-based formula.

Over the last several fiscal years, these funds have been drastically reduced by the Federal Government. SHIP funds represent 1.51% of the County operating revenues and have a substantial increase for FY16/17.

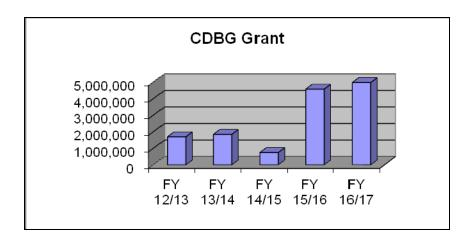
Escambia County relies on the State of Florida to determine the amount of SHIP funds that will be received in a fiscal year.



Community Development Block Grant (CDBG)

Historical note: In 2004 Congress appropriated supplemental CDBG funds to aid various states in recovery from natural disasters. The State of Florida's portion of these funds was \$100,000,000, and Escambia County received a total of \$9,000,000 in addition to normal CDBG funds. The special allocation was required to be spent in blighted areas on eligible recovery projects, and fully expended within 2 years of receipt. CDBG funds represent 1.36% of the total County operating revenues for FY 16/17.

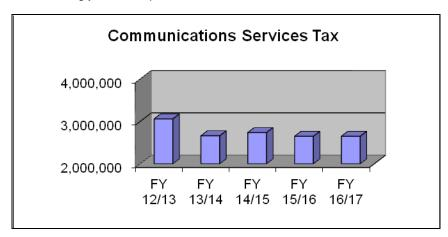




Communications Services Tax

The Communications Services Tax Simplification Law was enacted by the State of Florida in 2001. This tax superceded and replaced local government franchise fees for communication companies. Non-charter counties may, by ordinance, enact a tax not to exceed 1.84% on the retail sale of all communication services within the county. The definition of communication services includes voice, data, audio, video or other information or signals, including cable services that are transmitted by any medium. Escambia County currently levies this tax at 1.84%.

This revenue stream is estimated using historical trends and also accounts for 1% of the County's total operating revenues. A 5-year moving average for the percentage increase realized from year to year is used to predict the following year's receipts.

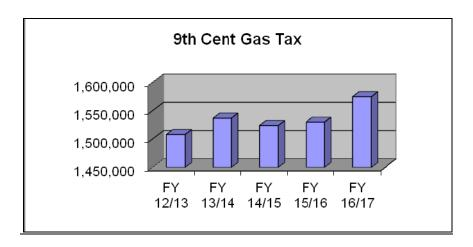


9th Cent Gas Tax

The 9th Cent Fuel Tax is a locally levied tax of 1 cent on every net gallon of motor and diesel fuel sold within a county. This tax was originally levied by Escambia County in 1993 and was subsequently renewed in 2001. The proceeds of this tax are used to support the County resurfacing program and other transportation needs.

This revenue stream is estimated using historical trends and also accounts for about .43% of the County's total operating revenues. A 5-year moving average for the percentage increase realized from year to year is used to predict the following year's receipts. Current economic conditions continue to place pressure on fuel taxes as consumption remains flat.

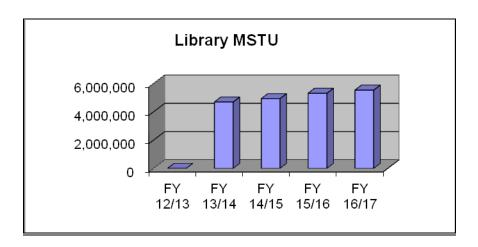




Library MSTU

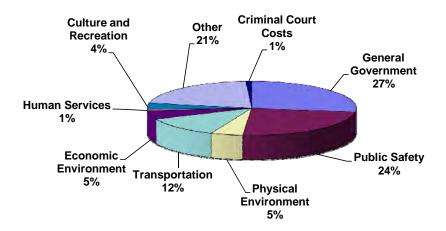
The Library MSTU has a countywide millage levy of .359; it was also broken out from the countywide Ad-Valorem reducing that property tax rate to 6.617 from 6.976 in FY 2013/14. The proceeds from this millage levy will be a dedicated funding source for a unified countywide Library System. This revenue generates about 1.5% of the County's total operating revenues or \$5,511,578 for the County Library System.

By July 1st of every year the Property Appraiser submits the official assessment of taxable value for all property contained in the County. This assessment of taxable value is then multiplied by the current or estimated millage rate to obtain the estimate of the property taxes to be collected for the Library MSTU.





EXPENDITURES BY FUNCTION



General Government

\$118,874,739

Services provided by the County for the benefit of the public and governmental body as a whole that include: legislative, financial/administrative, legal, comprehensive planning and other general government services. This also includes reserves.

Public Safety \$105,404,048

Services provided by the County for the safety and security of the public that includes: animal control, fire control, emergency and disaster relief, and other public safety services.

Physical Environment \$21,609,686

Functions performed by the County to achieve a satisfactory living environment for the community as a whole that includes: solid waste disposal, conservation and resource management, and mosquito and arthropod.

Transportation \$52,468,950

Expenditures for developing and improving the safe and adequate flow of vehicles, travelers and pedestrians which includes road and street facilities.

Economic Environment \$22,868,025

Expenditures used to develop and improve the economic condition of the community and its citizens that includes: industrial development, housing and urban development and other human services.

Human Services \$3,426,156

Expenditures with the purpose of promoting the general health and well-being of the community as a whole that includes: health and mental health, welfare and other human services.

<u>Culture and Recreation</u> \$16,322,176

Expenditures to provide county residents opportunities and facilities for cultural, recreational, and educational programs that include: libraries, parks and recreation, Civic Center and other cultural and recreational services.

Other \$91,566,165

Expenditures to record transfers to Constitutional Officers, Self Insurance and operating funds and reserves.

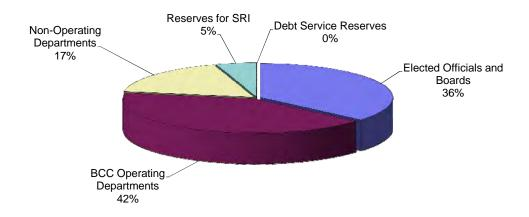
<u>Criminal Court Costs</u> \$4,041,583

Expenditures to provide funding of court systems and other criminal court costs.



Escambia County General Fund Budget FY 2016/17





Elected Officials and Boards	<u>Amount</u>	BCC Operating Departments	Amount	Non-Operating Departments	<u>Amount</u>
Property Appraiser	5,603,358	Board of County Commissioners	1,254,780	Inter-Fund Transfers	6,716,670
Tax Collector	4,421,691	Corrections		Other	11,653,734
Clerk of Courts	2,863,525	Pre-Trial Release	585,716	Reserves	14,173,233
Sheriff	55,438,635	Detention/Jail/Medical	35,792,577	Payment to Outside Agencies	1,620,095
Supervisor of Elections	2,225,074	County Attorney	1,462,398	Reserves for SRI	9,805,859
Medical Examiner	872,370	County Administrator	606,923	Debt Service Reserves	0
Public Health Unit	337,649	Deputy County Administrator	187,827	DJJ Cost Shift	1,620,200
Merit System Protection Board	48,000	Deputy County Administrator	258,159	Economic Development	0
•		Budget	625,743	·	
		Purchasing	544,388		
		Property Sales	64,426		
		Neighborhood & Human Services			
		Neighborhood Services Admin	1,176,675		
		Community Redevelopment Areas	1,875,000		
		Building Services			
		Animal Services Administration	1,947,388		
		Natural Resources Management			
		Code Enforcement	0		
		Extension Services	610,969		
		Mosquito Control	591,806		
		Natural Resources Management	1,108,439		
		Human Resources	950,891		
		Information Technology	3,794,614		
		Planning & Zoning	1,240,834		
		GIS	382,807		
		Facilities Management Public Works	9,767,386		
		Roads & Bridges/Engineering	8,324,591		
		SRI Public Works	2,581,159		
		Escambia County Area Transit	_,;;;,;;		
		Parks	•		
		Parks Maintenance	1,223,944		
		Parks Recreation	268,432		
		Public Safety	, -		
		Emergency Management	650,875		
		Emergency Communications	2,527,779		
		Emergency Medical Services	0		
		SRI Public Safety	1,097,793		
		Community & Media Relations/PIO	383,110		
Total	\$71,810,302		\$81,887,429		\$45,589,791





COUNTY OF ESCAMBIA DETAIL OF INTERFUND TRANSFERS

		Description/Analysis				
	Fund	To Fund:	Amount	From Fund:	Amount	
001	General	103 102 104 115 151 175 152 203 408	0 550,000 0 360,099 1,875,000 8,387,098 0 5,744,064	115 143 145	543,208 893,000 257,038 658,222 333,510	
102	Economic Development		0	001	550,000	
103	Code Enforcement		0	001 401	0 0	
104	Mass Transit		0	001	0	
108	Tourist Promotion	203 409	2,099,009 1,300,000			
110	Other Grants & Projects		0			
112	Disaster Recovery		0	001	0	
114	Misdemeanor Probation Fund	001	543,208			
115	Article V Trust Fund	001	893,000	001	360,099	
129	CDBG HUD Entitlement Fund	151	17,500			
143	Fire Protection	001	257,038			
145	E-911 Emergency	001	658,222			
151	CRA - Expendable Trust		0	001 129	1,875,000 17,500	
152	Southwest Sector CRA		0	001	0	
167	Bob Sikes Toll Bridge	203	1,321,715			
175	Transportation Trust		0	001 401	8,387,098 353,201	
203	Debt Service Fund		0	001 108 114 167 333	5,744,064 2,099,009 0 1,321,715	
401	Solid Waste	175 103	353,201 0			
408	Emergency Medical Services	001	333,510	001	0	
409	Civic Center		0	108	1,300,000	
	Totals		24,692,664		24,692,664	

COUNTY OF ESCAMBIA DETAIL OF PROVISIONS FOR RESERVES



Fund	Fund #	Reserve Balance	Reserve Balance	Adopted Reserve Balance	Adopted Reserve Balance
		FY 2013/14	FY 2014/15	FY 2015/16	FY 2016/17
0 - 7 - 7 - 1	004	24 620 204	22 647 242	24 002 720	22.070.002
General	001	21,630,281	22,647,313		
Escambia County Restricted	101	2,602	4,806	48,624	
Economic Development	102	0	0	00.004	550,000
Code Enforcement	103	0	0	88,804	167,716
Mass Transit	104	0	0	0	402,800
Mosquito and Arthropod	106	0	0	0	0
Tourist Promotion	108	552,619	550,000	•	550,000
Other Grants Projects	110	250,000	10,000	128,065	100.075
Jail Inmate Commissary	111	0	0	0	129,375
Disaster Recovery	112	0	0	0	0
Library Fund	113	0	63,828		
Misdemeanor Probation	114	10,000	5,767	10,000	
Article V Fine & Forfeiture Fund	115	376,308	330,192	279,933	
Development Review Fee	116	7,378	10,000	19,253	25,069
Perdido Key Beach Mouse In-Lieu Fee	117	0	0	0	0
Restore	118	0	0	0	0
SHIP	120	0	0	17,000	18,461
Law Enforcement Trust	121	0	0	0	0
Escambia Affordable Housing	124	45,000	39,000		200,000
CDBG Entitlement	129	0	0	2,178	39,677
Handicapped Parking Fines	130	0	0	0	0
Family Mediation	131	61,400	56,400	66,100	66,100
Fire Protection	143	0	0	0	0
E-911 Operations	145	0	0	0	0
HUD CDBG Housing Rehab Loan	146	0	0	0	0
HUD-HOME Fund	147	0	0	577	7,534
Community Redevelopment Agency	151	21,924	0	0	0
Southwest Sector CRA	152	0	0	0	0
Bob Sikes Toll	167	1,374,554	621,694	590,058	386,809
Transportation Trust	175	0	0	0	0
MSBU Program Fund	177	37,055	37,575	37,575	38,874
Master Drainage Basin Fund	181	0	0	0	0
Debt Service	203	0	0	0	803,983
Capital Improvement Program	310	0	0	0	0
FTA Capital	320	0	0	0	0
New Road Construction	333	0	0	0	0
Local Option Sales Tax	350	0	0	0	0
Local Option Sales Tax II	351	0	0	0	0
Local Option Sales Tax III	352	8,751	144,853	283,835	
Solid Waste	401	17,409	107,731	0	1,030,495
Inspections	406	0	0	0	0
Emergency Medical Services	408	0	0	0	0
Civic Center	409	0	0	0	0
Internal Service Fund	501	0	0	0	0
Self Insurance	509	0	0	0	0
CRA Expendable Trust	683	0	0	0	0
Escambia County General Trust Fund	882	0	0	0	0
Total All Funds		\$24,395,281	\$24,629,159	\$24,094,271	\$29,442,751





BUDGET SUMMARY
COUNTY OF ESCAMBIA - FISCAL YEAR 2016/17
*THE ADOPTED OPERATING BUDGET EXPENDITURES OF THE ESCAMBIA COUNTY BOARD OF COUNTY COMMISSIONERS
ARE 5.9% MORE THAN LAST YEARS TOTAL OPERATING EXPENDITURES.

	-	GENERAL FUND	SPECIAL REVENUE FUNDS	DEBT SERVICE	CAPITAL PROJECTS FUNDS	ENTERPRISE FUNDS	INTERNAL SERVICE FUNDS	TRUST & AGENCY FUNDS	TOTAL
FUND BALANCES BROUGHT FORWARD		\$42,008,418	\$6,993,901	\$0	\$200,000	\$4,315,988	\$0	\$0	\$53,518,307
ESTIMATED REVENUES:	_								
Taxes:	Millage per \$1,000								
Ad Valorem Taxes	6.6165	102,050,246							102,050,246
Sheriff MSTU	0.6850	7,374,988							7,374,988
Library MSTU	0.3590	0	5,537,072						5,537,072
Sales and Use Taxes		2,650,000	21,843,950	0	36,055,506	0	0	0	60,549,456
Franchise Taxes		13,100,500	0	0	0	0	0	0	13,100,500
Licenses and Permits		1,459,313	18,445,352	0	0	1,992,000	0	0	21,896,665
Intergovernmental Revenue		29,658,000	27,859,565	0	0	0	0	0	57,517,565
Charges for Services		1,196,500	12,276,500	0	200,000	34,829,144	37,316,456	0	85,818,600
Fines and Forfeitures		40,000	337,000	0	0	20,500	0	0	397,500
Other		(250,443)	10,992,726	11,466,310	(1,802,775)	7,930,384	484,427	0	28,820,629
TOTAL REVENUES AND OTHER	-							_	
FINANCING SOURCES	-	157,279,104	97,292,165	11,466,310	34,452,731	44,772,028	37,800,883	0	383,063,221
TOTAL ESTIMATED REVENUES AND BAI	ANCES	\$199,287,522	\$104,286,066	\$11,466,310	\$34,652,731	\$49,088,016	\$37,800,883	\$0	\$436,581,528
EXPENDITURES/EXPENSES:	_								
General Government		38,768,022	4,394,916	10,662,327	1,195,612	432,648	37,800,883	0	93,254,408
Public Safety		42,381,474	30,271,010	0	10,993,468	21,189,676	0	0	104,835,628
Physical Environment		1,446,872	600,608	0	328,000	18,164,837	0	0	20,540,317
Transportation		2,768,986	29,337,593	0	19,959,571	0	0	0	52,066,150
Economic Environment		0	21,502,353	0	0	0	0	0	21,502,353
Human Services		3,207,230	98,994	0	119,932	0	0	0	3,426,156
Culture and Recreation		1,492,376	5,615,381	0	1,630,770	7,583,649	0	0	16,322,176
Other Financing Uses		85,243,470	5,635,984	0	0	686,711	0	0	91,566,165
Criminal Court Costs	-	0	3,625,424	0	0	0	0	0	3,625,424
TOTAL EXPENDITURES/EXPENSES		175,308,430	101,082,263	10,662,327	34,227,353	48,057,521	37,800,883	0	407,138,777
Reserves	-	23,979,092	3,203,803	803,983	425,378	1,030,495	0	0	29,442,751
TOTAL APPROPRIATED EXPENDITURES									
AND RESERVES		\$199,287,522	\$104.286.066	\$11,466,310	\$34,652,731	\$49,088,016	\$37.800.883	\$0	\$436,581,528
AND RESERVES		Ψ133,E01,5EE	ψ10-1,200,000	\$11,400,310	φ34,032,731	\$43,000,010	\$37,000,003	ψΟ	ψ100,001,020



COUNTY OF ESCAMBIA SCHEDULE OF FUND BALANCES FISCAL YEAR 2016/2017



	10/1/2012 10/01/13 10/01/14 10/01/15 10/01/16								/01/16	
Fund	Fund #	Fund Balance	Difference	Fund Balance	Difference	Fund Balance	Difference	Fund Balance	Difference	Fund Balance
General	001	32,439,886	(3,008,334)	29,431,552	2,977,936	32,409,488	6,053,418	38,462,906	3,545,512	42,008,418
Escambia County Restricted Fund	101	15,695	0	23,589	(8,095)		2,682	18,176	40,112	58,288
Economic Development	102	2,215,000	(15,000)	2,200,000	(1,320,486)		(679,514)	200,000	(95,000)	105,000
Code Enforcement	103	0	0	0	500,000	500,000	(500,000)	0	0	0
Mass Transit	104	0	0	0	0	0	0	0	0	0
Hurricane Georges - FEMA	105	0	0	0	0	0	0	0	0	0
Mosquito and Arthropod	106	0	0	0	0	0	0	0	0	0
Hurricane Erin - FEMA	107	0	0	0	0	0	0	0	0	0
Tourist Promotion	108	800,000	(250,000)	550,000	0	550,000	0	550,000	1,295,026	1,845,026
Hurricane Opal - FEMA	109	0	0	0	0	0	0	0	0	0
Other Grants Projects	110	0	0	0	0	0	0	0	0	0
Jail Inmate Commissary	111	0	0	0	0	0	0	0	0	0
Disaster Recover	112	0	0	0	0	0	0	0	0	0
Library Fund	113	0	0	0	0	0	0	0	0	0
Misdemeanor Probation	114	61,946	73,561	135,507	45,887	181,394	90,400	271,794	(266,419)	5,375
Article V	115	429,859	1,213	431,072	748,477	1,179,549	(186,402)	993,147	(34,138)	959,009
Development Review	116	0	0	0	0	0	0	0	0	0
Perdido Key Beach Mouse	117	0	0	0	0	0	0	0	0	0
SHIP	120	0	0	0	0	0	0	0	0	0
Law Enforcement Trust	121	0	0	0	0	0	0	0	0	0
Escambia Affordable Housing	124	1,625,000	(270,000)	1,355,000	(52,758)	1,302,242	183,521	1,485,763	(24,763)	1,461,000
CDBG Entitlement	129	0	0	0	0	0	. 0		0	0
Handicapped Parking	130	0	0	0	0	0	0	0	0	0
Family Mediation	131	100,000	(15,000)	85,000	(5,000)	80,000	0	80,000	0	80,000
Fire Protection	143	455,832	308,788	764,620	320,112	1,084,732	1,610,407	2,695,139	(695,225)	1,999,914
E-911 Operations	145	. 0	0	0	. 0	0	0	0	0	0
HUD CDBG Housing Rehab Loan	146	0	0	0	0	0	0	0	0	0
HUD HOME	147	0	0	0	0	0	0	0	0	0
Community Redevelopment Agency	151	782,415	0	733,420	(324,820)	408,600	426,074	834,674	(422,415)	412,259
Bob Sikes Toll	167	0	0	0	0	0	0	0	0	0
Transportation Trust	175	0	96,848	96.848	(96,848)	0	0	0	0	0
MSBU Assessment Program	177	48,762	(191)	48,571	2,106	50,677	2,726	53,403	14,627	68,030
Master Drainage Basin	181	0	0	0	0	0	0	0	0	0
Drainage Basins	182-199	0	0	0	0	0	0	0	0	0
Debt Service	203	0	0	0	1,299,626	1,299,626	(7,204)	1,292,422	(1,292,422)	0
Capital Improvements Program	310	0	0	0	0	0	0	0	0	0
FTA Capital	320	0	0	0	0	0	Ö	0	Ö	0
Capital Projects New Road Construction	333	0	0	0	0	0	0	0	0	0
Escambia County Toll Expressway	340	0	0	0	0	0	0	0	0	0
Local Option Sales Tax	350	0	0	0	0	0	0	0	0	0
Local Option Sales Tax II	351	0	0	0	0	0	0	0	0	0
Local Option Sales Tax III	352	0	0	0	200,000	200,000	0	200,000	0	200,000
Solid Waste Fund	401	2,090,934	(193,914)	1,897,020	(516,942)		4,180,896	5,560,974	(2,902,258)	
Inspection Fund	406	476,196	(56,304)	419,892	(117,326)	302,566	68,575	371,141	(180,838)	
Emergency Medical Services	408	0	1,730,896	1,730,896	858,245	2,589,141	(478,317)	2,110,824	(643,855)	
Civic Center Fund	409	0	0	1,700,000	000,240	2,000,141	(470,017)	2,110,024	(040,000)	.,,
Economic Development & Industrial Park	415	0	0	0	0	0	0	0	0	0
Internal Service	501	0	0	0	n	0	ı ö	0	0	0
Worker's Comp and Health and Life Ins	509	0	0	0	0	0	0	0	0	0
CRA Expendable trust	683	0	0	0	0	0	0	0	0	0
Escambia County General Trust	882	0	0	0	0	0	0	0	0	0



FY 2016/17 POSITION SUMMARY BY DEPARTMENT

DEPARTMENTS	FY 12/13	FY 13/14	FY 14/15	FY 15/16	FY 16/17
Board of County Commissioners	_				
Board of County Commissioners	10.00	10.00	10.00	10.00	10.00
Building Inspections Department	0.00	34.00	34.00	0.00	0.00
Building Services Department	0.00	0.00	0.00	63.00	65.00
Community Affairs Department	19.00	21.00	22.00	0.00	0.00
Community & Environment Department	46.00	44.00	50.00	0.00	0.00
Community & Media Relations	0.00	0.00	0.00	4.00	4.00
Corrections Bureau	0.00	0.00	0.00	0.00	0.00
Corrections Department**	157.00	607.00	616.00	581.00	580.00
County Administrator	9.00	9.00	8.00	9.00	9.00
County Attorney	11.00	13.00	13.00	13.00	13.00
Development Services Bureau	0.00	0.00	0.00	0.00	0.00
Development Services Department	62.00	27.00	27.00	28.00	29.00
Facilities Management Department	66.00	66.00	66.00	66.00	66.00
Human Resources Department	13.00	16.00	15.00	15.00	16.00
Information Resources Department	19.00	20.00	20.00	22.00	22.00
Library Department*	0.00	76.00	77.00	77.00	77.00
Management & Budget Services Bureau	0.00	0.00	0.00	0.00	0.00
Management & Budget Services Department Management & Budget Services Department	21.00	19.00	19.00	18.00	18.00
Natural Resources Management	0.00	0.00	0.00	59.00	60.00
Neighborhood & Human Services	0.00	0.00	0.00	21.00	20.00
Neighborhoods/Community Services Bureau	0.00	0.00	0.00	0.00	0.00
Office of Public Information & Communication	4.00	4.00	4.00	0.00	0.00
Parks and Recreation Department	26.00	26.00	26.00	26.00	27.00
	377.00	396.00	398.00	441.00	474.00
Public Safety Department*** Public Safety Bureau	0.00	0.00	0.00	0.00	0.00
Public Works Bureau	0.00	0.00		0.00	0.00
			0.00		
Public Works Department***	201.00	200.00	201.00	227.00	229.00
Solid Waste Management Department	47.00	47.00	47.00	47.00	47.00
Total Board of County Commissioners	1,088.00	1,635.00	1,653.00	1,727.00	1,766.00
Constitutional Officers/Judicial	_				
Property Appraiser	70.00	70.00	70.00	70.00	70.00
Clerk of the Courts	38.12	41.53	41.63	42.63	42.66
Sheriff	1,122.00	674.00	689.00	700.00	704.00
Supervisor of Elections	15.00	15.00	15.00	15.00	15.00
Tax Collector	103.00	103.00	100.00	100.00	100.00
Court Administrator	9.00	9.00	9.00	14.00	18.00
Total Constitutional Officers/Judicial	1,357.12	912.53	924.63	941.63	949.66
Grand Total	2,445.12	2,547.53	2,577.63	2,668.63	2,715.66
Employees per 10,000 in Population	78.12	81.40	82.36	85.27	86.77

SIGNIFICANT CHANGES:

^{*} The Library was added under the BCC in FY 13/14.

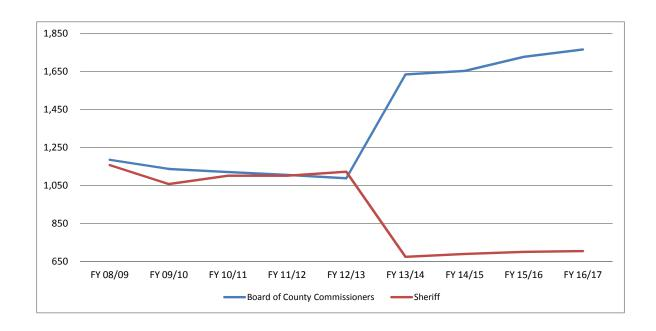
** The Jail was added under the BCC Corrections Department for FY 13/14, and is no longer under the Sheriff.

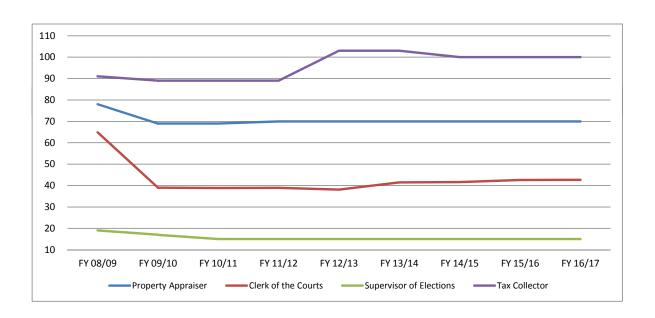
^{***}The County transitioned the areas of Public Safety and Public Works from Santa Rosa Island Authority to the BCC on 10/1/15.

^{****}Public Safety added 3 Lieutenants and 9 Firefighters during FY 14/15, added 6 Lieutenants, 18 Firefighters and a Storekeeper/ Warehouse Supervisor in FY 15/16, and another 6 Lieutenants and 18 Firefighters in FY 16/17.



ESCAMBIA COUNTY AND ELECTED OFFICIALS POSITION SUMMARY







CITIZENS OF ESCAMBIA COUNTY

BOARD OF COUNTY COMMISSIONERS

COUNTY ADMINISTRATOR COUNTY ATTORNEY ASSISTANT COUNTY ADMINISTRATOR ASSISTANT COUNTY ADMINISTRATOR Natural Resources Management Public Safety IOMB Corrections Budget-Code Enforcement-Community Corrections -Communications Contract Management-UF/IFAS Extension--Emergency Business Operations -Check Diversion Property Sales Marine Resources--Emergency Management -Community Work Release Mosquite Control--Emergency Medical Services -Community Services Work Natural Resources Conservation--Fire Rescue -Misdemeanor Probation -SRI Public Safety RESTORE--Pre-Trial Diversion Water Quality/Land Management--Pre-Trial Release Community Detention Library Services Waste Services Facilities Management **Building Services Purchasing Office** Risk Management Office Custodial Services Animal Services -Building Inspections -Design/Construction Bay Center Information Technology -Maintenance -Utilities Public Works Development Services Neighborhood & Human Services Parks & Recreation Design & Traffic-Developmental Review-Community Centers Community Centers GIS--Community Redevelopment Agencies -Equestrian Center -Bob Sikes Toll Booth Permitting--Community Resource Centers -Park Maintenance -Mass Transit Planning & Zoning--Direct Assistance -Park Construction -Surveying -Indigent Burial Recreational Services Roads & Bridges--Job Skills Training -Neighborhood Enterprise Construction Safe Neighborhoods -Engineering -Fleet/Fuel SRI Public Works -Stormwater **Economic Development** Military Affairs & Relations Human Resources |Community & Media Relations|





FY2016/2017 FUND NAMES AND NUMBERS BY DEPARTMENT

FUND NAME:	DEPARTMENT BY FUND:

Board of County Commissioners, County Attorney, County Administrator, Assistant County Administrator, Public Works Department, Development Services Department, Public Safety Department, Natural Resources Management Department, Management and Budget Services, Parks Department, Neighborhood and Human Services

General Fund 1 Department, IT Department, Facilities Department

> Corrections Department, Management and Budget Services, Natural Resources Management Department, Parks Department, Neighborhood and Human Services

Escambia County Restricted Fund 101 Department

Mass Transit Fund

Economic Development Fund 102 Board of County Commissioners, Management and Budget Services

104 Public Works Department

Code Enforcement Fund 103 Corrections Department

Mosquito and Arthropod Control 106 Natural Resources Management Department

Tourist Promotion 108 Board of County Commissioners, Management and Budget Services

Other Grants and Projects 110 All Departments

Jail Commissary Fund 111 Corrections Department

Disaster Recovery 112 Management and Budget Services

Library Fund 113 County Administrator, Library Services Misdemeanor Probation 114 Corrections Department

Article V Fund

115 Management and Budget Services, Court Administration

Development Review Fees 116 Development Services Department Perdido Beach Mouse Fund 117 Natural Resources Management Department

Gulf Coast Restoration Fund 118 Natural Resources Management Department

SHIP Fund 120 Neighborhood and Human Services Department Law Enforcement Trust Fund 121 Management and Budget Services, Sheriff

Escambia Affordable Housing 124 Neighborhood and Human Services Department

CDBG Entitlement Funds 129 Neighborhood and Human Services Department

130 Management and Budget Services, Sheriff Handicapped Parking Fines

Family Mediation Fund 131 Court Administration

Fire Protection Fund 143 Public Safety Department

E911 Operations Fund 145 Public Safety Department HUD CDBG Housing Rehab Loan Fund 146 Neighborhood and Human Services Department

HUD Home Fund 147 Neighborhood and Human Services Department

151 Neighborhood and Human Services Department, Management and Budget Services Community Redevelopment Fund

Southwest Sector CRA 152 Management and Budget Services Bob Sikes Toll Fund

167 Management and Budget Services, Public Works Department Transportation Trust Fund

175 Corrections Department, Public Works Department

MSBU Assessment Program 177 Management and Budget Services Drainage Basin Funds 181 Public Works Department

Debt Service 203 Management and Budget Services

Capital Improvements Program 310 Management and Budget Services, Public Works Department

FTA Capital Project Funds 320 Public Works Department

Capital Projects New Road Construction Fund 333 Public Works Department

> Local Option Sales Tax Fund 350 Management and Budget Services, Public Works Department Local Option Sales Tax II Fund 351 Management and Budget Services, Public Works Department

Local Option Sales Tax III Fund 352 Management and Budget Services, Public Works Department, Parks Department

> Solid Waste Fund 401 Solid Waste Department

Building Inspection Fund 406 Development Services Department

Emergency Services 408 Public Safety Department

Civic Center Fund 409 Management and Budget Services

Management and Budget Services, Human Resources Department, Facilities

Internal Service Fund 501 Department



DEPARTMENT: BOARD OF COUNTY COMMISSIONERS



MISSION STATEMENT

To provide efficient, responsive services that enhance the quality of life, meet common needs, and promote a safe and healthy community.

OBJECTIVES

The objectives established by the Board for FY 2016/2017 include:

- <u>Maintain the Public Trust in County Government</u> through professionalism in government and improved community perception.
- <u>Provide Fiscal Restraint and Accountability</u> and capitalize on alternative revenue generation without increasing the tax burden.
- <u>Enhance Customer Service</u> by cultivating the development of a quality work force and strengthening customer service orientation, and increasing transparency/accessibility to County services through its website/citizens portal. Improve delivery of neighborhood and public services to the highest level possible.
- <u>Foster Economic Growth and Development</u> through the creation of an environment that cultivates planned growth, quality of life sustainability, job development, and tourism opportunities.
- <u>Promote Infrastructure Excellence</u> by way of improved road networks and transportation systems that meet growth demands, environmental preservation, and safe neighborhoods. Institutionalize continual reassessment and improvement of service, internal processes, methodology, efficiency, and cost-effectiveness.

GOAL

The goal of the Board of County Commissioners, serving as the governing body of Escambia County, is to represent the community's interests and to reflect its standards in the adoption of public policy. The Board has legislative, executive, and quasi-judicial powers. The legislative authority, which derives from powers delegated to it by the state legislature, is exercised through the enactment of ordinances and resolutions. It exercises its executive authority by setting policy and, through the County Administrator, giving direction to County departments, commissions, and agencies. Judicial powers include passing on claims against the County, and serving in a review capacity in a wide variety of appeals.

STATUTORY RESPONSIBILITIES

The statutory responsibilities, powers and duties of the Board of County Commissioners are set forth in Florida Statutes Chapter 125, Part I (ss. 125.001-125.59) and in the Florida Constitution, Article VIII Local Government, Section 1. Counties.

ADVISORY BOARD

In November/December of each year, the new Chairman of the Board of County Commissioners appoints various members of the Commission to serve on the following Boards/Committees: Area Agency on Aging, Greater Pensacola Chamber Board of Directors, Bay Area Resource Council, Community Action Program Committee, Inc., Community Drug & Alcohol Commission, Community Enterprise Investments, Inc., Council on Aging, Circuit One Juvenile Justice Circuit Advisory Board, Downtown Improvement Board, Early Learning Coalition of Escambia County, Extension Council, Florida-Alabama Transportation Planning Organization, Juvenile Justice Council, Military Affairs Committee, Northwest Florida Regional Transportation Planning Organization, Pensacola-Escambia Development Commission, Public Safety Coordinating Council, Escambia County Resource, Conservation & Development Council, Tourism Administration & Convention Committee, Tourist Development Council, Value Adjustment Board, Escambia County Transportation Disadvantaged Coordinating Board, and West Florida Regional Planning Council.

In addition to Commissioner appointees to these standing boards/committees, a member of the Commission represents Escambia County on three task forces related to the Deepwater Horizon oil spill: NACo's Oil Spill Task Force for Economic Recovery, the FAC Eight-Counties Oil Spill Task Force, and the Northwest Florida Oil Impact Coalition.

DEPARTMENT: BOARD OF COUNTY COMMISSIONERS



SIGNIFICANT CHANGES FOR FY 2016-2017

No significant changes are anticipated in the Board's operating budget for FY 2016-2017.

STAFFING ALLOCATION

Position Classification	Pay	2014-15	2015-16	2016-17
	<u>Grade</u>	Authorized	Authorized	<u>Adopted</u>
Commissioner Aide	B32	5	5	5
Commissioner	G200	5	5	5
TOTAL		10	10	10

FUND: General Government ACTIVITY: Legislative DEPARTMENT: Board of County Commissioners
DIVISION: Operating
COST CENTER: Administration



Account	Title		Actual FY 14-15	Adopted FY 15-16	Proposed FY 16-17	Adopted FY 16-17
51101	Executive Salaries	\$	374,719 \$	394,990 \$	396,345 \$	396,345
51201	Regular Salaries & Wages		364,879	344,746	336,891	336,891
51301	Other Salaries & Wages		0	0	0	0
51401	Overtime		0	0	0	0
51501	Special pay		0	12,000	12,000	12,000
52101	FICA Taxes		53,376	57,507	57,011	57,011
52201	Retirement Contributions		186,120	202,182	202,896	202,896
52301	Life & Health Insurance Workers' Compensation		143,747	90,000	90,000	90,000
52401 52501	Unemployment Compensation		1,868 0	1,885 0	1,887 0	1,887 0
32301	PERSONNEL COSTS	_	1,124,709	1,103,310	1,097,030	1,097,030
53101	Professional Services		0	0	0	0
53201	Accounting & Auditing		0	0	0	0
53301	Court Reporter Services		0	0	0	0
53401	Other Contractual Services		0	50,000	50,000	90,000
53501	Investigations		0	0	0	0
53601	Pension Benefits		0	0	0	0
54001	Travel & Per Diem		29,286	34,200	34,200	34,200
54101	Communications		15,080	13,300	13,300	13,300
54201	Freight & Postage Services		64	250	250	250
54301	Utility Services		0	0	0	0
54401	Rentals & Leases		0	0	0	0
54501	Insurance		0	0	0	0
54601	Repair & Maintenance Services		0	500	500	500
54701	Printing & Binding		693	750	750	750
54801 54001	Promotional Activities		0	0	0	0
54901 54931	Other Current Charges & Obligations Host Account		0 50	0 0	0	0
	Office Supplies		2,017	2,000	2,000	
55101 55201	Operating Supplies		2,017 5,554	2,000 4,500	2,000 4,500	2,000 4,500
55301	Road Materials & Supplies		0,554	4,500	4,500	4,500
55401	Books, Pubs, & Subs		795	1,450	1,450	1,450
55501	Training & Registrations		8,987	10,800	10,800	10,800
55801	Bad Debt		0,567	0	0	0,000
55901	Depreciation		0	0	0	0
00001	OPERATING COSTS	_	62,526	117,750	117,750	157,750
56101	Land		0	0	0	0
56201	Buildings		0	0	0	0
56301	Improvements Other Than Buildings		0	0	0	0
56401	Machinery & Equipment		0	0	0	0
56501	Construction in Progress		0	0	0	0
56601	Books, Publications & Library Materials		0	0	0	0
	CAPITAL OUTLAY		0	0	0	0
57101	Principal		0	0	0	0
57201	Interest		0	0	0	0
57301	Other Debt Service Costs		0	0	0	0
	DEBT SERVICE		0	0	0	0
58101	Aids to Governmental Agencies		0	0	0	0
58201	Aids to Private Organizations		0	0	0	0
58301	Other Grants and Aids		0	0	0	0
	GRANTS AND AIDS	_	0	0	0	0
59101	Transfers		0	0	0	0
59801	Reserves		0	0	0	0
00001	NON-OPERATING COSTS	_			0	0
	Non or Electric coord		· ·	ŭ	Ŭ	· ·
	TOTAL BUDGET	\$	1,187,235 \$	1,221,060 \$	1,214,780 \$	1,254,780
	RESOURCES					
		•	4 407 005 6	4 004 000 0	4 04 4 700 0	4.054.700
	General Fund Revenues	\$	1,187,235 \$	1,221,060\$	1,214,780 \$	1,254,780
	TOTAL REVENUES	\$	1,187,235 \$	1,221,060 \$	1,214,780 \$	1,254,780

FUND: General DEPARTMENT: Board of County Commissioners FUNCTION: General Government DIVISION: Non-Departmental

FUNCTION: General Government DIVISION: Non-Departme ACTIVITY: Executive COST CENTER: Administration



Account	Title		Actual FY 14-15	Adopted FY 15-16	Proposed FY 16-17	Adopted FY 16-17
			- 4	- 4	- •	_
51101 51201	Executive Salaries	\$	0 \$ 0	0 \$ 0	0 \$ 0	0
51301	Regular Salaries & Wages Other Salaries & Wages		0	0	0	0
51501	Special pay		0	0	0	0
52101	FICA Taxes		0	0	0	0
52201	Retirement Contributions		0	0	0	0
52301	Life & Health		0	0	0	0
52401	Workers Compensation		0	0	0	0
52501	Unemployment Compensation		50,783	100,000	100,000	100,000
	PERSONNEL COSTS		50,783	100,000	100,000	100,000
53101	Professional Services		257,254	218,500	226,500	226,500
53102	O'Sullivan Monthly Charge		0	0	0	0
53103	Sound Recording Services		0	0	0	0
53104	Financial Advisor		0	0 0	0	0
53105 53301	Appraisal Services Court Reporter Services		0	0	0	0
53401	Other Contractual Services		47,244	54,520	95,200	95,200
54001	Travel & Per Diem		219,990	225,000	225,000	225,000
54101	Communications		0	0	0	0
54201	Freight & Postage Services		434	0	0	0
54202	Postage - TRIM		127,638	127,500	129,000	129,000
54301	Utility Services		0	0	0	0
54401	Rentals & Leases		0	0	0	0
54501	Insurance		0	0	0	0
54509	Payment to Property Insurance		1,605,969	1,682,200	1,754,324	1,754,324
54601	Repair & Maintenance		16,567	27,775	77,275	77,275
54701	Printing & Binding		0	0	0	0
54801	Promotional Activities		0	0	0	0
54901 54903	Other Current Charges & Obligations Medical Assistance for the Needy		167,386 4,531,574	100,000 4,707,069	165,000 5,000,000	165,000 5,410,000
54904	Other Criminal Costs		4,551,574	4,707,009	0,000,000	5,410,000
54905	Legal Advertising		42,463	30,000	30,000	30,000
54906	Refunds Prior Year		0	0	0	0
54907	Tax Deed Sale		0	0	0	0
54908	Municipal Code		10,568	35,000	35,000	35,000
54909	FL DOR CSE Service		77,050	90,000	85,000	85,000
54910	Tax Increm Fin City of Pensacola		2,448,195	2,710,000	3,050,000	3,050,000
54911	Auction Expense		0	0	0	0
54922	Military Discharges		240	500	500	500
54931	Host Ordinance Items		11,893	15,500	15,500	15,500
55101	Office Supplies		30	0	0	0
55201	Operating Supplies		7,074	2,500	2,500	2,500
55226 55301	Fuel for General Fund Road Materials & Supplies		108 0	1,000 0	700 0	700 0
55401	Books, Pubs, & Subs		60,570	55,657	52,235	52,235
55501	Training & Registrations		00,570	0	0	0
55801	Bad Debt		0	0	0	0
55901	Depreciation		0	0	0	0
	OPERATING COSTS	_	9,632,247	10,082,721	10,943,734	11,353,734
56101	Land		0	0	0	0
56201	Buildings		0	0	0	0
56301	Improvements Other Than Buildings		0	0	0	0
56401	Machinery & Equipment		26,765	0	0	0
56601	Books, Publications & Library Materials		0	0	0	0
56801	Intagible Assets CAPITAL OUTLAY	_	26,765	0 0	0 -	0
=0.404					4.500.000	4 000 000
58101	Aids to Governmental Agencies		2,747,423	2,400,000	1,500,000	1,620,200
58201	Aids to Private Organizations Other Grants and Aids		1,085,024	1,289,357	1,410,857	1,474,370
58301	GRANTS AND AIDS		3,832,447	3,689,357	<u>0</u> 2,910,857	3,094,570
59101	Transfers		13,837,713	15,456,526	16,853,754	16,916,261
59801	Reserves		13,837,713	21,603,730	24,266,115	23,979,092
	NON-OPERATING COSTS		13,837,713	37,060,256	41,119,869	40,895,353
	TOTAL BUDGET	\$	27,379,955 \$	50,932,334 \$	55,074,460 \$	55,443,657
	RESOURCES					
	General Fund Revenues	\$	27,379,955 \$	50,932,334 \$	55,074,460 \$	55,443,657
	TOTAL REVENUES	\$	27,379,955 \$	50,932,334 \$	55,074,460 \$	55,443,657
						 -

FUND: Tourist Promotion
FUNCTION: Economic Environment
ACTIVITY: Other Economic Environment DEPARTMENT: Board of County Commissioners
DIVISION: Tourist Promotion
COST CENTER: Tourist Promotion



Account	Title		Actual FY 14-15	Adopted FY 15-16	Proposed FY 16-17	Adopted FY 16-17
51101	Executive Salaries	\$	0 \$	0 \$	0 \$	0
51201	Regular Salaries & Wages	•	0	0	0	0
51301	Other Salaries & Wages		0	0	0	0
51401	Overtime		0	0	0	0
51501	Special pay		0	0	0	0
52101	FICA Taxes		0	0	0	0
52201	Retirement Contributions Life & Health Insurance		0	0	0	0
52301 52401	Workers' Compensation		0	0	0	0
52501	Unemployment Compensation		0	0	0	0
02001	PERSONNEL COSTS	_	0	0	0	0
53101	Professional Services		0	0	0	0
53201	Accounting & Auditing		0	0	0	0
53301	Court Reporter Services		0	0	0	0
53401	Other Contractual Services		0	0	0	0
53501	Investigations		0	0	0	0
53601	Pension Benefits		0	0	0	0
54001 54101	Travel & Per Diem Communications		0	0 0	0	0
54201	Freight & Postage Services		0	0	0	0
54301	Utility Services		0	0	0	0
54401	Rentals & Leases		0	0	0	0
54501	Insurance		0	0	0	0
54601	Repair & Maintenance Services		0	0	0	0
54701	Printing & Binding		0	0	0	0
54801	Promotional Activities		0	0	0	0
54901	Other Current Charges & Obligations		284,589	303,750	307,050	286,775
54931	Host Account		0	0	0	0
55101	Office Supplies		0	0	0	0
55201	Operating Supplies		0	0	0	0
55301	Road Materials & Supplies		0	0	0	0
55401	Books, Pubs, & Subs		0	0	0	0
55501	Training & Registrations		0	0	0	0
55801	Bad Debt		0	0 0	0	0
55901	Depreciation OPERATING COSTS	_	284,589	303,750	307,050	286,775
	OF ENAMING GOOTS		204,000	303,730	307,030	200,773
56101	Land		0	0	0	0
56201	Buildings		0	0	0	0
56301	Improvements Other Than Buildings		0	0	0	0
56401	Machinery & Equipment		0	0	0	0
56501	Construction in Progress		0	0	0	0
56601	Books, Publications & Library Materials	_	0	0	0	0
	CAPITAL OUTLAY		0	0	0	0
57101	Principal		0	0	0	0
57201	Interest		0	0	0	0
57301	Other Debt Service Costs		0	0	0	0
	DEBT SERVICE	_	0	0	0	0
58101	Aids to Governmental Agencies		0	0	0	0
58201	Aids to Private Organizations		4,820,672	4,167,500	3,930,217	3,950,492
58301	Other Grants and Aids	_	0	0	0	0
	GRANTS AND AIDS		4,820,672	4,167,500	3,930,217	3,950,492
59101	Transfers		1,300,000	1,300,000	1,300,000	1,300,000
59123	Transfers to Fund 203		0	0	803,983	2,099,009
59801	Reserves	_	0	400,000	400,000	400,000
	NON-OPERATING COSTS		1,300,000	1,700,000	2,503,983	3,799,009
	TOTAL BUDGET	\$_	6,405,261 \$	6,171,250 \$	6,741,250 \$	8,036,276
	RESOURCES					
	Tourist Development Tax	\$	6,869,718 \$	6,075,000 \$	6,675,000 \$	6,675,000
	Interest	•	0	0	0	0
	Transferred from 4th Cent		0	0	0	0
	Fund Balance		(464,457)	400,000	400,000	1,695,026
	Less 5%		0	(303,750)	(333,750)	(333,750)
		. —				
	TOTAL REVENUES	\$_	6,405,261 \$	6,171,250 \$	6,741,250 \$	8,036,276

FUND: Tourist Promotion DEPARTMENT: Board of County Commissioners FUNCTION: Economic Environment DIVISION: Tourist Promotion

FUNCTION: Economic Environment DIVISION: Tourist Promotion ACTIVITY: Other Economic Environment COST CENTER: 4th Cent Projects



Account	Title		Actual FY 14-15	Adopted FY 15-16	Proposed FY 16-17	Adopted FY 16-17
51101	Executive Salaries	\$	0 \$	0 \$	0 \$	0
51201	Regular Salaries & Wages		0	0	0	0
51301 51401	Other Salaries & Wages Overtime		0	0 0	0 0	0
51501	Special pay		0	0	0	0
52101	FICA Taxes		0	0	0	0
52201	Retirement Contributions		0	0	0	0
52301	Life & Health Insurance		0	0	0	0
52401	Workers' Compensation		0	0	0	0
52501	Unemployment Compensation PERSONNEL COSTS	_	0 0	0 0	0 0	0
53101	Professional Services		0	0	0	0
53201	Accounting & Auditing		0	0	0	0
53301	Court Reporter Services		0	0	0	0
53401	Other Contractual Services		0	0	0	0
53501	Investigations		0	0	0	0
53601	Pension Benefits		0	0	0	0
54001	Travel & Per Diem		0	0	0	0
54101	Communications		0	0	0	0
54201	Freight & Postage Services		0	0	0	0
54301	Utility Services		0	0	0	0
54401 54501	Rentals & Leases Insurance		0	0 0	0 0	0
54601	Repair & Maintenance Services		0	0	0	0
54701	Printing & Binding		0	0	0	0
54801	Promotional Activities		0	0	0	0
54901	Other Current Charges & Obligations		94,864	101,250	102,350	95,675
54931	Host Account		0	0	0	0
55101	Office Supplies		0	0	0	0
55201	Operating Supplies		0	0	0	0
55301	Road Materials & Supplies		0	0	0	0
55401	Books, Pubs, & Subs		0	0	0	0
55501 55801	Training & Registrations Bad Debt		0 0	0	0 0	0
55901	Depreciation		0	0	0	0
33301	OPERATING COSTS	_	94,864	101,250	102,350	95,675
56101	Land		0	0	0	0
56201	Buildings		0	0	0	0
56301	Improvements Other Than Buildings		0	0	0	0
56401	Machinery & Equipment		0	0	0	0
56501	Construction in Progress		0	0	0	0
56601	Books, Publications & Library Materials	_	0 -	0 0	0 0	0
	CAPITAL OUTLAY					
57101	Principal		0	0	0	0
57201	Interest		0	0	0	0
57301	Other Debt Service Costs	_	0 -	0 -	0 -	0
	DEBT SERVICE		U	U	U	0
58101	Aids to Governmental Agencies		85,000	0	0	0
58201	Aids to Private Organizations		2,273,377	1,660,650	1,846,245	1,852,920
58301	Other Grants and Aids GRANTS AND AIDS	_	2,358,377	1,660,650	0 1,846,245	0 1,852,920
59101	Transfers		0	0	0	0
59801	Reserves		0	150,000	150,000	150,000
	NON-OPERATING COSTS	_	0	150,000	150,000	150,000
	TOTAL BUDGET	\$ <u></u>	2,453,241 \$	1,911,900 \$	2,098,595 \$	2,098,595
	RESOURCES					
	Tourist Development Tax	\$	2,289,906 \$	2,025,000 \$	2,225,000 \$	2,225,000
	Interest		0	0	0	0
	Fund Balance		333,798	150,000	150,000	150,000
	Transferred to Three Cents		(170.462)	(161.950)	(165 155)	(165 155)
	Marine Recreation Less 5%		(170,463) 0	(161,850) (101,250)	(165,155) (111,250)	(165,155) (111,250)
	TOTAL DEVENIUS	s ⁻	2,453,241 \$		2,098,595 \$	
	TOTAL REVENUES	*=	2,453,241 \$	1,911,900 \$	∠,∪98,595 \$	2,098,595

FUND: Handicapped Parking Fines FUNCTION: Human Services ACTIVITY: Other Human Services

DEPARTMENT: Board of County Commissioners
DIVISION: Non-Departmental

COST CENTER: ADA - Handicapped Parking



Account	_Title	 Actual FY 14-15	Adopted FY 15-16	Proposed FY 16-17	Adopted FY 16-17
51101	Executive Salaries	\$ 0 \$	0\$	0 \$	0
51201	Regular Salaries & Wages	0	0	0	0
51301	Other Salaries & Wages	0	0	0	0
51401	Overtime	0	0	0	0
51501	Special pay	0	0	0	0
52101	FICA Taxes	0	0	0	0
52201	Retirement Contributions	0	0	0	0
52301	Life & Health Insurance	0	0	0	0
52401	Workers' Compensation	0	0	0 0	0
52501	Unemployment Compensation PERSONNEL COSTS	 0 0	0 0	0	0
53101	Professional Services	6,701	15,202	7,000	7,000
53201	Accounting & Auditing	0	0	0	0
53301	Court Reporter Services	0	0	0	0
53401	Other Contractual Services	0	0	0	0
53501	Investigations	0	0	0	0
53601	Pension Benefits	0	0	0	0
54001	Travel & Per Diem	0	0	0	0
54101	Communications	0	0	0	0
54201	Freight & Postage Services	0	0	0	0
54301	Utility Services	0	0	0	0
54401	Rentals & Leases	0	0	0	0
54501	Insurance	0	0	0	0
54601	Repair & Maintenance Services	1,500	1,500	1,726	1,726
54701	Printing & Binding	0	0	0	0
54801	Promotional Activities	0	0	0	0
54901	Other Current Charges & Obligations	0	1,500	750	750
54931	Host Account	0	0	0	0
55101	Office Supplies	0	0	0	0
55201	Operating Supplies	0	750	0	0
55301	Road Materials & Supplies	0	0	0	0
55401	Books, Pubs, & Subs	0	0	0	0
55501	Training & Registrations	0	0	0	0
55801	Bad Debt	0	0	0	0
55901	Depreciation	0	0	0	0
	OPERATING COSTS	 8,201	18,952	9,476	9,476
56101	Land	0	0	0	0
56201	Buildings	0	0	0	0
56301	Improvements Other Than Buildings	0	0	0	0
56401	Machinery & Equipment	0	0	0	0
56501	Construction in Progress	0	0	0	0
56601	Books, Publications & Library Materials CAPITAL OUTLAY	 0 0	0 0	0 0	0
57101	Principal	0	0	0	0
57201	Interest	0	0	0	0
57301	Other Debt Service Costs	0	0	0	0
	DEBT SERVICE	 0	0	0	0
58101	Aids to Governmental Agencies	0	0	0	0
58201	Aids to Private Organizations	0	0	0	0
58301	Other Grants and Aids GRANTS AND AIDS	 0 0	0 0	0 0	0
F0101	Transfers	0	0	0	0
59101 59801	Reserves	0	0	0	0
39601	NON-OPERATING COSTS	 	0 -	0 -	0
	NON-OPERATING COSTS	0	U	U	U
	TOTAL BUDGET	\$ 8,201 \$	18,952 \$	9,476 \$	9,476
	RESOURCES				
	Handicapped Parking Fines	\$ 12,470 \$	19,950 \$	9,975 \$	9,975
	Interest	0	0	0	0
	Fund Balance	(4,269)	0	0	0
	Less 5%	 0	(998)	(499)	(499)
	TOTAL REVENUES	\$ 8,201 \$	18,952 \$	9,476 \$	9,476

FUND: Debt Service FUNCTION: General Government ACTIVITY: Debt Service Payments DEPARTMENT: Board of County Commissioners Non-Departmental COST CENTER: Sales Tax Revenue Bonds



Account	Title		Actual FY 14-15	Adopted FY 15-16	Proposed FY 16-17	Adopted FY 16-17
51101	Executive Salaries	\$	0 \$	0 \$	0 \$	0
51201	Regular Salaries & Wages	*	0	0	0	0
51301	Other Salaries & Wages		0	0	0	0
51401	Overtime		0	0	0	0
51501	Special pay		0	0	0	0
52101	FICA Taxes		0	0	0	0
52201	Retirement Contributions		0	0	0	0
52301	Life & Health Insurance		0	0	0	0
52401	Workers' Compensation		0	0	0	0
52501	Unemployment Compensation		0	0	0	0
	PERSONNEL COSTS	_	0	0	0	0
53101	Professional Services		0	0	0	0
53201	Accounting & Auditing		0	0	0	0
53301	Court Reporter Services		0	0	0	0
53401	Other Contractual Services		0	0	0	0
53501	Investigations		0	0	0	0
53601	Pension Benefits		0	0	0	0
54001	Travel & Per Diem		0	0	0	0
54101	Communications & Freight Services		0	0	0	0
54301	Utility Services		0	0	0	0
54401	Rentals & Leases		0	0	0	0
54501	Insurance		0	0	0	0
54601	Repair & Maintenance Services		0	0	0	0
54701	Printing & Binding		0	0	0	0
54801	Promotional Activities		0	0	0	0
54901	Other Current Charges & Obligations		0	0	0	0
55101	Office Supplies		0	0	0	0
55201	Operating Supplies		0	0	0	0
55301	Road Materials & Supplies		0	0	0	0
55401	Books, Publications, Subscriptions & Memberships		0	0	0	0
55801	Bad Debt		0	0	0	0
55901	Depreciation	_	0	0	0	0
	OPERATING COSTS		0	0	0	0
56101	Land		0	0	0	0
56201	Buildings		0	0	0	0
56301	Improvements Other Than Buildings		0	0	0	0
56401	Machinery & Equipment		0	0	0	0
56501	Construction in Progress		0	0	0	0
56601	Books, Publications & Library Materials		0	0	0	0
	CAPITAL OUTLAY	_	0	0	0	0
57101	Principal		3,005,000	2,780,000	2,895,000	2,895,000
57201	Interest		2,177,244	2,964,354	2,849,064	2,849,064
57301	Other Debt Service Costs		0	7,750	7,750	7,750
	DEBT SERVICE	_	5,182,244	5,752,104	5,751,814	5,751,814
58101	Aids to Governmental Agencies		0	0	0	0
58201	Aids to Private Organizations		0	0	0	0
58301	Other Grants and Aids		Ö	0	0	0
00001	GRANTS AND AIDS	-	0	0	0	0
59101	Transfers		0	0	0	0
59801	Reserves		0	0	0	0
	NON-OPERATING COSTS	_	0	0	0	0
	TOTAL BUDGET	\$_	5,182,244 \$	5,752,104 \$	5,751,814 \$	5,751,814
	RESOURCES					
	Interest	\$	7,750 \$	7,750 \$	7,750 \$	7,750
	Transfer 001	Ψ	5,174,494	5,744,354	5,744,064	5,744,064
	Miscellaneous		0	0	0	0
	Estimated Fund Balance		0	0	0	0
	TOTAL REVENUES	\$	5,182,244 \$	5,752,104 \$	5,751,814 \$	5,751,814
		Ψ=	σ, ισε,εττ ψ	<u>σ,ι σε, ιστ</u> ψ	5,751,017 ψ	3,731,014

FUND: Debt Service FUNCTION: General Government ACTIVITY: Debt Service Payments

DEPARTMENT: Board of County Commissioners
DIVISION: Non-Departmental
COST CENTER: Tourist Development Bonds



Account	Title		Actual FY 14-15	Adopted FY 15-16	Proposed FY 16-17	Adopted FY 16-17
Account	THE		1114-13	1113-10	1110-11	1 1 10-17
51101	Executive Salaries	\$	0 \$	0 \$	0 \$	0
51201	Regular Salaries & Wages	•	0	0	0	0
51301	Other Salaries & Wages		0	0	0	0
51401	Overtime		0	0	0	0
51501	Special pay		0	0	0	0
52101	FICA Taxes		0	0	0	0
52201	Retirement Contributions		0	0	0	0
52301	Life & Health Insurance		0	0	0	0
52401	Workers' Compensation		0	0	0	0
52501	Unemployment Compensation PERSONNEL COSTS		0 -	0 -	0 0	0
	TENSONNEE COSTS		Ü	O	O	U
53101	Professional Services		0	0	0	0
53201	Accounting & Auditing		0	0	0	0
53301	Court Reporter Services		0	0	0	0
53401	Other Contractual Services		0	0	0	0
53501	Investigations		0	0	0	0
53601	Pension Benefits		0	0	0	0
54001	Travel & Per Diem		0	0	0	0
54101 54301	Communications & Freight Services Utility Services		0 0	0	0 0	0
54401	Rentals & Leases		0	0	0	0
54501	Insurance		0	0	0	0
54601	Repair & Maintenance Services		0	0	0	0
54701	Printing & Binding		0	0	0	0
54801	Promotional Activities		0	0	0	0
54901	Other Current Charges & Obligations		0	0	0	0
55101	Office Supplies		0	0	0	0
55201	Operating Supplies		0	0	0	0
55301	Road Materials & Supplies		0	0	0	0
55401	Books, Publications, Subscriptions & Memberships		0	0	0	0
55801	Bad Debt		0	0	0	0
55901	Depreciation		0	0	0	0
	OPERATING COSTS		0	0	0	0
56101	Land		0	0	0	0
56201	Buildings		0	0	0	0
56301	Improvements Other Than Buildings		0	0	0	0
56401	Machinery & Equipment		0	0	0	0
56501	Construction in Progress		0	0	0	0
56601	Books, Publications & Library Materials	_	0 -	0 -	0 -	0
	CAPITAL OUTLAY		U	U	U	U
57101	Principal		1,201,000	1,252,711	1,265,013	1,265,013
57201	Interest		98,626	39,711	30,013	30,013
57301	Other Debt Service Costs	_	0	425	425	425
	DEBT SERVICE		1,299,626	1,292,847	1,295,451	1,295,451
58101	Aids to Governmental Agencies		0	0	0	0
58201	Aids to Private Organizations		0	0	0	0
58301	Other Grants and Aids		0	0	0	0
58510	PMT-Ref Bond Escrow		0	0	0	0
	GRANTS AND AIDS		0	0	0	0
59101	Transfers		0	0	0	0
59801	Reserves		0	0	0	803,983
	NON-OPERATING COSTS		0	0	0	803,983
	TOTAL BUDGET	\$	1,299,626 \$	1,292,847 \$	1,295,451 \$	2,099,434
	RESOURCES					
	Interest	¢	40E Φ	425 \$	40E Ø	405
	Interest Bob Sikes Toll Bridge	\$	425 \$ 0	425 \$	425 \$ 0	425 0
			0	0	0	0
	Payments from SRIA Tourist Development Tax		0	0	803,983	2,099,009
	General Fund		0	0	003,963	2,099,009
	Reimbursement of Escrow		0	0	0	0
	Estimated Fund Balance		1,299,201	1,292,422	491,043	0
		, <u>—</u>			·	
	TOTAL REVENUES	\$	1,299,626 \$	1,292,847 \$	1,295,451 \$	2,099,434

FUND: Debt Service

DEPARTMENT: Board of County Commissioners
DIVISION: Non-Departmental
COST CENTER: Beach Road Bonds FUNCTION: General Government ACTIVITY: Debt Service Payments



Account	Title		Actual FY 14-15	Adopted FY 15-16	Proposed FY 16-17	Adopted FY 16-17
51101	Executive Salaries	\$	0 \$	0 \$	0 \$	0
51201	Regular Salaries & Wages		0	0	0	0
51301	Other Salaries & Wages		0	0	0	0
51401	Overtime		0	0	0	0
51501	Special pay		0	0	0	0
52101	FICA Taxes		0	0	0	0
52201	Retirement Contributions		0	0	0	0
52301 52401	Life & Health Insurance		0 0	0	0 0	0
52401 52501	Workers' Compensation Unemployment Compensation		0	0	0	0
32301	PERSONNEL COSTS	_	0	0	0	0
53101	Professional Services		0	0	0	0
53201	Accounting & Auditing		0	0	0	0
53301	Court Reporter Services		0	0	0	0
53401	Other Contractual Services		0	0	0	0
53501	Investigations		0	0	0	0
53601	Pension Benefits		0	0	0	0
54001	Travel & Per Diem		0	0	0	0
54101	Communications & Freight Services		0	0	0	0
54301	Utility Services		0	0	0	0
54401	Rentals & Leases		0	0	0	0
54501	Insurance		0	0	0	0
54601	Repair & Maintenance Services		0	0	0	0
54701	Printing & Binding		0	0	0	0
54801 54901	Promotional Activities		0	0	0	0
	Other Current Charges & Obligations		0	0	0	0
55101 55201	Office Supplies Operating Supplies		0 0	0	0 0	0
55301	Road Materials & Supplies		0	0	0	0
55401	Books, Publications, Subscriptions & Memberships		0	0	0	0
55801	Bad Debt		0	0	0	0
55901	Depreciation		0	0	0	0
00001	OPERATING COSTS		0	0	0	0
56101	Land		0	0	0	0
56201	Buildings		0	0	0	0
56301	Improvements Other Than Buildings		0	0	0	0
56401	Machinery & Equipment		0	0	0	0
56501	Construction in Progress		0	0	0	0
56601	Books, Publications & Library Materials		0	0	0	0
	CAPITAL OUTLAY		0	0	0	0
57101	Principal		785,000	810,000	835,000	835,000
57201	Interest		536,253	511,906	486,715	486,715
57301	Other Debt Service Costs		0	300	300	300
	DEBT SERVICE		1,321,253	1,322,206	1,322,015	1,322,015
58101	Aids to Governmental Agencies		0	0	0	0
58201	Aids to Private Organizations		0	0	0	0
58301	Other Grants and Aids		0	0	0	0
	GRANTS AND AIDS		0	0	0	0
59101	Transfers		0	0	0	0
59801	Reserves NON-OPERATING COSTS	_	0 -	0 -	0 -	0
		¢.	-	-	-	_
	TOTAL BUDGET	\$	1,321,253 \$	1,322,206 \$	<u>1,322,015</u> \$	1,322,015
	RESOURCES					
	Interest	\$	300 \$	300 \$	300 \$	300
	Bob Sikes Toll Bridge		1,320,953	1,321,906	1,321,715	1,321,715
	Payments from SRIA		0	0	0	0
	Tourist Development Tax		0	0	0	0
	Miscellaneous		0	0	0	0
	Estimated Fund Balance		0	0	0	0
	TOTAL DEVENILES	_	1 221 252 €	1 222 206 6	1 222 045 6	1 222 045
	TOTAL REVENUES	\$_	1,321,253 \$	1,322,206 \$	1,322,015 \$	1,322,015

DEPARTMENT: Board of County Commissioners
DIVISION: Non-Departmental
COST CENTER: IHMC Capital Revenue Bonds FUND: Debt Service FUNCTION: General Government

ACTIVITY: Debt Service Payments



Account	Title		Actual FY 14-15	Adopted FY 15-16	Proposed FY 16-17	Adopted FY 16-17
51101	Executive Salaries	\$	0 \$	0 \$	0 \$	0
51201	Regular Salaries & Wages		0	0	0	0
51301	Other Salaries & Wages		0	0	0	0
51401	Overtime		0	0	0	0
51501	Special pay		0	0	0	0
52101	FICA Taxes		0	0	0	0
52201	Retirement Contributions		0	0	0	0
52301	Life & Health Insurance		0	0	0	0
52401	Workers' Compensation		0	0	0	0
52501	Unemployment Compensation		0	0	0	0
02001	PERSONNEL COSTS	-	0	0	0	0
53101	Professional Services		0	0	0	0
53201	Accounting & Auditing		0	0	0	0
53301	Court Reporter Services		0	0	0	0
53401	Other Contractual Services		0	0	0	0
53501	Investigations		0	0	0	0
53601	Pension Benefits		0	0	0	0
54001	Travel & Per Diem		0	0	0	0
54101	Communications & Freight Services		0	0	0	0
54301	Utility Services		0	0	0	0
	Rentals & Leases		0	0	0	0
54401						
54501	Insurance		0	0	0	0
54601	Repair & Maintenance Services		0	0	0	0
54701	Printing & Binding		0	0	0	0
54801	Promotional Activities		0	0	0	0
54901	Other Current Charges & Obligations		0	0	0	0
55101	Office Supplies		0	0	0	0
55201	Operating Supplies		0	0	0	0
55301	Road Materials & Supplies		0	0	0	0
55401	Books, Publications, Subscriptions & Memberships		0	0	0	0
55801	Bad Debt		0	0	0	0
55901	Depreciation		0	0	0	0
33301	OPERATING COSTS	-	0	0	0	0
56101	Land		0	0	0	0
56201	Buildings		0	0	0	0
56301	Improvements Other Than Buildings		0	0	0	0
56401	Machinery & Equipment		0	0	0	0
56501	Construction in Progress		0	0	0	0
56601	Books, Publications & Library Materials		0	0	0	0
	CAPITAL OUTLAY	_	0	0	0	0
57101	Principal		656,000	677,000	698,000	698,000
57201	Interest		355,389	334,850	313,592	313,592
57301	Other Debt Service Costs		0	400	400	400
0,00	DEBT SERVICE	_	1,011,389	1,012,250	1,011,992	1,011,992
E0101	Aida ta Cayaramartal Assassina		^	^	^	^
58101	Aids to Governmental Agencies		0	0	0	0
58201	Aids to Private Organizations		0	0	0	0
58301	Other Grants and Aids	_	0	0	0	0
	GRANTS AND AIDS		0	0	0	0
59101	Transfers		0	0	0	0
59801	Reserves		0	0	0	0
33001	NON-OPERATING COSTS	-		0 -		0
			-	-	· ·	U
	TOTAL BUDGET	\$_	1,011,389 \$	1,012,250 \$	1,011,992 \$	1,011,992
	RESOURCES					
		*	*	,	,	
	Interest	\$	400 \$	400 \$	400 \$	400
	IHMC Reimbursements		1,010,989	1,011,850	1,011,592	1,011,592
	Miscellaneous		0	0	0	0
	Estimated Fund Balance		0	0	0	0
	TOTAL REVENUES	\$	1,011,389 \$	1,012,250 \$	1,011,992 \$	1,011,992
		=				

DEPARTMENT: **Board of County Commissioners**

FUND: Debt Service
FUNCTION: General Government
ACTIVITY: Debt Service Payments DIVISION: Non-Departmental
COST CENTER: SRIA Capital Revenue Bonds



Account	Title		Actual FY 14-15	Adopted FY 15-16	Proposed FY 16-17	Adopted FY 16-17
51101	Executive Salaries	\$	0 \$	0 \$	0 \$	0
51201	Regular Salaries & Wages		0	0	0	0
51301	Other Salaries & Wages		0	0	0	0
51401	Overtime		0	0	0	0
51501	Special pay		0	0	0	0
52101	FICA Taxes		0	0	0	0
52201	Retirement Contributions		0	0	0	0
52301	Life & Health Insurance		0	0	0	0
52401 52501	Workers' Compensation Unemployment Compensation		0 0	0 0	0 0	0 0
32301	PERSONNEL COSTS	_	0	0	0 -	0
53101	Professional Services		0	0	0	0
53201	Accounting & Auditing		0	0	0	0
53301	Court Reporter Services		0	0	0	0
53401	Other Contractual Services		0	0	0	0
53501	Investigations		0	0	0	0
53601	Pension Benefits Travel & Per Diem		0	0	0	0
54001 54101			0 0	0 0	0 0	0 0
54301	Communications & Freight Services Utility Services		0	0	0	0
54401	Rentals & Leases		0	0	0	0
54501	Insurance		0	0	0	0
54601	Repair & Maintenance Services		0	0	0	0
54701	Printing & Binding		0	0	0	0
54801	Promotional Activities		0	0	0	0
54901	Other Current Charges & Obligations		0	0	0	0
55101	Office Supplies		0	0	0	0
55201	Operating Supplies		0	0	0	0
55301	Road Materials & Supplies		0	0	0	0
55401	Books, Publications, Subscriptions & Memberships		0	0	0	0
55801	Bad Debt		0	0	0	0
55901	Depreciation	_	0	0	0	0
	OPERATING COSTS		0	0	0	0
56101	Land		0	0	0	0
56201	Buildings		0	0	0	0
56301	Improvements Other Than Buildings		0	0	0	0
56401	Machinery & Equipment		0	0	0	0
56501	Construction in Progress		0	0	0	0
56601	Books, Publications & Library Materials CAPITAL OUTLAY	-	0 0	0 0	0 0	0
57404						_
57101 57201	Principal		1,165,000	1,180,000	1,195,000	1,195,000
57201			118,479	101,957	85,555	85,555
57301	Other Debt Service Costs DEBT SERVICE	_	0 1,283,479	500 1,282,457	500 1,281,055	500 1,281,055
						1,201,000
58101	Aids to Governmental Agencies		0	0	0	0
58201	Aids to Private Organizations		0	0	0	0
58301	Other Grants and Aids	_	0 0	0 0	0 0	0
	GRANTS AND AIDS		U	U	-	U
59101	Transfers		0	0	0	0
59801	Reserves	_	0		0	0
	NON-OPERATING COSTS		0	0	0	0
	TOTAL BUDGET	\$	1,283,479 \$	1,282,457 \$	1,281,055 \$	1,281,055
	RESOURCES					
	Interest	\$	500 \$	500 \$	500 \$	500
	SRIA Reimbursements	*	1,282,979	1,281,957	1,280,555	1,280,555
	Miscellaneous		0	0	0	0
	Estimated Fund Balance		0	0	0	0
	TOTAL REVENUES	\$	1,283,479 \$	1,282,457 \$	1,281,055 \$	1,281,055

FUND: Escambia County Restricted Fund FUNCTION: Physical Environment ACTIVITY: Water/Sewer Comb Services

DEPARTMENT: DIVISION: **Board of County Commissioners**

DIVISION: Non-Departmental
COST CENTER: Innerarity Island Dev Corporation (IIDC) Operating



Account	Title		Actual FY 14-15	Adopted FY 15-16	Proposed FY 16-17	Adopted FY 16-17
51101	Executive Salaries	\$	0 \$	0 \$	0 \$	0
51201	Regular Salaries & Wages		0	0	0	0
51301	Other Salaries & Wages		0	0	0	0
51401 51501	Overtime Special pay		0	0	0 0	0
52101	Special pay FICA Taxes		0	0	0	0
52201	Retirement Contributions		0	0	0	0
52301	Life & Health Insurance		0	0	0	0
52401	Workers' Compensation		0	0	0	0
52501	Unemployment Compensation		0	0	0	0
	PERSONNEL COSTS	_	0	0	0	0
53101	Professional Services		0	0	0	0
53102	Professional Services - Water		0	0	0	0
53201	Accounting & Auditing		0	2,000	0	0
53301	Court Reporter Services		0	0	0	0
53401	Other Contractual Services		61,031	0	50,000	50,000
53501	Investigations		0	0	0	0
53601	Pension Benefits		0	0	0	0
54001	Travel & Per Diem		0	0	0	0
54101	Communications		267	750	350	350
54201	Postage & Freight		0	0	0	0
54301 54302	Utility Services Utilities - Purchase of Water		3,246 54,568	15,000 25,000	3,500 49,050	3,500 49,050
54302	Utilities - Purchase of Wastewater		60,141	70,000	60,500	60,500
54401	Rentals & Leases		00,141	70,000	00,500	00,500
54501	Insurance		0	0	0	0
54601	Repair & Maintenance Services		0	0	0	0
54701	Printing & Binding		0	0	0	0
54801	Promotional Activities		0	0	0	0
54901	Other Current Charges & Obligations		0	2,000	0	0
55101	Office Supplies		0	500	0	0
55201	Operating Supplies		0	250	0	0
55301	Road Materials & Supplies		0	0	0	0
55401	Books, Pubs, & Subs		0	0	0	0
55501	Training & Registrations		0	0	0	0
55801	Bad Debt		0	0	0	0
55901	Depreciation	_	0	0	0	0
	OPERATING COSTS		179,253	115,500	163,400	163,400
56101	Land		0	0	0	0
56201	Buildings		0	0	0	0
56301	Improvements Other Than Buildings		0	0	0	0
56401	Machinery & Equipment		0	0	0	0
56501	Construction in Progress		0	0	0	0
56601	Books, Publications & Library Materials	_	0	0	0	0
	CAPITAL OUTLAY		0	0	0	0
57101	Principal		0	0	0	0
57201	Interest		0	0	0	0
57301	Other Debt Service Costs DEBT SERVICE	_	0 -	0 -	0 -	0
	DEBT SERVICE		Ü	O	Ü	0
58101	Aids to Governmental Agencies		0	0	0	0
58201	Aids to Private Organizations		0	0	0	0
58301	Other Grants and Aids	_	0		0	0
	GRANTS AND AIDS		0	0	0	0
59101	Transfers		0	0	0	0
59801	Reserves	_	0	46,000	0	0
	NON-OPERATING COSTS		0	46,000	0	0
	TOTAL BUDGET	\$_	179,253 \$	161,500 \$	163,400 \$	163,400
	RESOURCES					
	Innerarity Island Development Revenues Fund Balance	\$	179,253 \$ 0	161,500 \$ 0	163,400 \$ 0	163,400 0
	TOTAL REVENUES	<u> </u>	179,253 \$	161,500 \$	163,400 \$	163,400
	TOTAL REVENUES	Φ=	179,200 \$	101,300 \$	100,400 \$	100,400

FUND: Local Option Sales Tax III FUNCTION: General Government

ACTIVITY: Other General Govt Sources

DEPARTMENT: Board of County Commissioners Non-Departmental

COST CENTER: Public Facilities and Projects



Account	Title		Actual FY 14-15	Adopted FY 15-16	Proposed FY 16-17	Adopted FY 16-17
51101	Executive Salaries	\$	0 \$	0 \$	0 \$	0
51201	Regular Salaries & Wages	Ψ	0	0	0	0
51301	Other Salaries & Wages		0	0	0	0
51401	Overtime		0	0	0	0
51501	Special pay		0	0	0	0
52101	FICA Taxes		0	0	0	0
52201	Retirement Contributions		0	0	0	0
52301	Life & Health Insurance		0	0	0	0
52401	Workers' Compensation		0	0	0	0
52501	Unemployment Compensation	_	0	0	0	0
	PERSONNEL COSTS		0	0	0	0
53101	Professional Services		0	0	0	0
53201	Accounting & Auditing		0	0	0	0
53301	Court Reporter Services		0	0	0	0
53401	Other Contractual Services		0	0	0	0
53501	Investigations		0	0	0	0
53601	Pension Benefits		0	0	0	0
54001	Travel & Per Diem		0	0	0	0
54101	Communications		0	0	0	0
54201	Postage & Freight		0	0	0	0
54301	Utility Services		0	0	0	0
54401	Rentals & Leases		0	0	0	0
54501	Insurance		0	0	0	0
54601	Repair & Maintenance Services		0	0	0	0
54701 54801	Printing & Binding Promotional Activities		0 0	0 0	0	0
54901	Other Current Charges & Obligations		0	0	0	0
55101	Office Supplies		0	0	0	0
55201	Operating Supplies		45,173	0	0	0
55301	Road Materials & Supplies		0	0	0	0
55401	Books, Publications, Subscriptions & Memberships		0	0	0	0
55801	Bad Debt		0	0	0	0
55901	Depreciation		0	0	0	0
	OPERATING COSTS	_	45,173	0	0	0
56101	Land		8,727	0	0	0
56201	Buildings		893,074	0	0	0
56301	Improvements Other Than Buildings		249,513	0	0	0
56401	Machinery & Equipment		651,109	285,000	584,807	584,807
56501	Construction in Progress		0	0	0	0
56601	Books, Publications & Library Materials	_	0	0	0	0
	CAPITAL OUTLAY		1,802,423	285,000	584,807	584,807
57101	Principal		0	0	0	0
57201	Interest		0	0	0	0
57301	Other Debt Service Costs	_	0	0	0	0
	DEBT SERVICE		0	0	0	0
E0101	Aide to Covernmental Agencies		0	0	0	0
58101 58201	Aids to Governmental Agencies		0 50,000	0 0	0 0	0
58201 58301	Aids to Private Organizations Other Grants and Aids		50,000	0	0	0
30301	GRANTS AND AIDS	-	50,000	0 -	0 -	0
59101	Transfers		0	0	0	0
59801	Reserves	_	0	283,835	425,378	425,378
	NON-OPERATING COSTS		0	283,835	425,378	425,378
	TOTAL BUDGET	\$_	1,897,596 \$	568,835 \$	1,010,185 \$	1,010,185
	RESOURCES					
	NEGOCIOLO					
	Interest	\$	0 \$	0	0 \$	0
	Local Option Sales Tax III		1,897,596	568,835	1,010,185	1,010,185
	TOTAL REVENUES	\$	1,897,596 \$	568,835 \$	1,010,185 \$	1,010,185
		Ψ=	.,σσ,,σσο φ	σοσ,σοσ φ	.,σ.το, του φ	.,010,100







MISSION STATEMENT

To provide quality legal services to the Board of County Commissioners and to County Administration in a timely, professional, and cost effective manner.

PROGRAM DESCRIPTION

Profile

The Office of the County Attorney represents the Board of County Commissioners and its Administrator in all civil legal matters arising in the discharge of their official duties.

The County Attorney is responsible for the prosecution and the defense of all lawsuits brought by or against the County, the representation of the County at administrative hearings, the drafting or review of ordinances and resolutions, approval of all contracts, bonds or written instruments as to form and legal sufficiency and the rendering of legal opinions upon request to the Board of County Commissioners, constitutional officers and the County Administrator.

In addition, the Deputy County Attorney and the Assistant County Attorneys, upon request, provide legal support for County Boards and Advisory Committees.

With its staff of highly trained and experienced attorneys, and skilled support staff, the Office of the County Attorney is committed to carry out its mission. All systems and policies of the County Attorney's Office will be developed to support this commitment.

Areas of Law

- A. <u>Administrative Law:</u> The Office of the County Attorney represents Escambia County, its officials and employees, at all levels and in all issues that are subject to the Florida Administrative Procedure Act, Chapter 120, Florida Statutes. This representation involves all aspects of administrative law, including the investigations, administrative hearings and appeals.
- B. <u>Appellate Law</u>: The Office of the County Attorney represents the County in all appellate proceedings brought in an administrative forum, or in state and federal courts.
- C. <u>Civil Rights:</u> The Office of the County Attorney defends civil actions brought against the County, or its officers and employees, involving violations of an individual's constitutional rights and certain federal statutory rights, such as, claims under the 4th, 8th, and 14th amendments, claims under ADEA, ADA, FMLA, Title VII, Florida Civil Rights Act of 1992 and EEOC and FCHR administrative complaints.
- D. <u>Code Enforcement</u>: The Office of the County Attorney prosecutes select Notices of Violation brought before the Special Master as established by Chapter 162, Florida Statutes, and Chapter 30, Article II, Section 30-31 through 30-38 of The Escambia County Code of Ordinances. Notices of Violation are issued for violations of the County Code provisions governing health, environment, noise, nuisances, land use and zoning regulations.

The Office of the County Attorney is also responsible for filing of nuisance abatement liens to recover the County's costs in clean-up of violations, as well as filings necessary to accomplish the release of liens when directed by the Board.

E. <u>Contract and Construction Law</u>: The Office of the County Attorney reviews all contracts to which the County is a party, including contracts for professional services subject to the CCNA, construction projects, special events, leases, use permits, grants and public works. The contract review process entails an initial review of the contracts for form and correctness and, if necessary, modification before execution. With respect to contracts for professional services subject to CCNA, the office represents the County in all phases of solicitation, ranking, selection, negotiation and dispute resolution. As to construction contracts, the office represents the County in all phases of construction including dispute resolution. All contracts wherein the County is a purchaser are reviewed for consistency with state and county procurement law.



PROGRAM DESCRIPTION

- F. <u>Corrections:</u> In October 2013, the County assumed management of the Escambia County Jail and the Office of the County Attorney advises its employees on all of corrections' legal issues.
- G. <u>Election Law</u>: The Office of the County Attorney, upon request, represents the Supervisor of Elections in all legal matters, including contract review, statutory interpretation and litigation. The office also monitors all canvassing board activities and serves as counsel to the Canvassing Board
- H. <u>Eminent Domain</u>: Upon a determination of public necessity by the board, the Office of the County Attorney institutes condemnation proceedings under the Florida Eminent Domain Law. Condemnation proceedings arise when negotiations to purchase property to be used for roads and other public facilities have been unsuccessful.
- I. <u>Franchise</u>: Escambia County grants franchises to private entities which provide water, solid waste, electrical and gas services to the citizens of Escambia County. The Office of the County Attorney assists staff in the preparation of ordinances and contracts relating to the granting and operating of such franchises and renders legal opinions on matters relating to these franchises.
- J. <u>General Government Practice</u>: The Office of the County Attorney advises the Board and County bureaus in local government matters such as the Florida Code of Ethics for Public Officials, dual office holding restrictions, government in the sunshine laws, financial disclosure laws and other statutes or regulations pertaining to local government officials.
- K. <u>Intergovernmental Agreements</u>: Escambia County has interlocal agreements with the City of Pensacola, the Town of Century and other governmental entities such as ECUA and the School Board. These agreements address a wide range of issues.
 - The Office of the County Attorney routinely reviews or prepares new interlocal agreements and amendments to existing agreements and provides assistance as requested by Administration.
- L. <u>Labor/Employment Law:</u> The Office of the County Attorney represents Escambia County in employment matters before the Merit System Protection Board and provides advice to Administration regarding employee grievances, personnel policies, internal disciplinary actions and due process hearings. Additionally, the County Attorney's Office works in conjunction with the County Administrator to emphasize preventative law. The County Attorney represents the County in all employment related litigation unless there is a conflict of interest.
- M. <u>Land Use and Planning</u>: The Office of the County Attorney advises and represents the County in all land use, planning, zoning and land development regulation matters including: County initiated rezonings; administrative appeals before the Board of Adjustments (upon request), special exceptions and variances (where the County is the applicant); the development, amendment and implementation of the Comprehensive Plan and land development regulations. The Office of the County Attorney serves as counsel to the Board of Adjustment, the Planning Board and the Board of County Commissioners during public hearings on land use matters. The office represents the County in proceedings before state agencies on these issues. The office provides legal counsel to the Department of Growth Management Development Services, and Neighborhood and Environmental Services for matters involving the County's Comprehensive Plan and Land Development Code.
- N. Real Property Law: The Office of the County Attorney routinely drafts and reviews legal documents relating to easements, dedications and conveyances and represents the County in all real property transactions as well as lawsuits arising from real property matters. The office reviews all contracts and instruments on behalf of Neighborhood Enterprise Foundation, Inc.
- O. <u>Risk Management</u>: The County Attorney provides legal support and counseling for all functions of the County's Risk Management, Safety and Loss Control Program, including the acquisition and management of the County's insurance policies, bonds, negotiations, settlements, and subrogation of property and liability claims as requested. The Risk Manager serves as a part of the Board of County Commissioners' senior executive service management team, regularly participating in decision-making sessions and is accountable for the legal and financial efficacy of the assigned areas of the Risk Management and Safety Program. Work is performed independently with latitude of judgment within the boundaries of the law.



PROGRAM DESCRIPTION

P. <u>Torts and Contract Actions:</u> The Office of the County Attorney defends civil actions brought against the County under state or federal law for alleged intentional or negligent conduct that causes injury to a person or damages to property. These claims include allegations of negligent operation of a motor vehicle and negligent maintenance of improvements to public buildings, roads and other infrastructure.

The County Attorney's Office represents the County in suits authorized by the Board of County Commissioners to recover damages to public property as well as the recovery of damages or losses as a result of a breach of any contract by a vendor, supplier, contractor or other party.

Q. <u>Workers' Compensation:</u> In certain instances, the County Attorney's Office provides professional services in the processing, administration, litigation and settlement negotiation of workers' compensation cases for all employees of the Board of County Commissioners, all the Sheriff's Office employees and all employees of the Santa Rosa Island Authority. When necessary, this office provides guidance on reimbursement for workers' compensation benefits already provided as well as satisfaction of workers' compensation liens.

GOALS & OBJECTIVES AT RECOMMENDED FUNDING LEVEL

- Continue to search for money saving ideas in order to balance resources with ever-increasing demands.
 We will continue to review all possibilities for the best use of tax dollars while maintaining quality people and product.
- Continue to upgrade its library in a cost effective manner in order to be able to provide accurate and timely legal advice to the Board of County Commissioners. Regularly evaluate our use of the Westlaw databases as to attorneys' needs and determine whether other databases or subscriptions would be more effective. As more and more publications are becoming available on the internet, the County Attorney's Office is reducing the amount of print volumes that are kept on hand in its library. For example, the Florida Statutes and Laws of Florida are available on-line from 1997 to present. The County Attorney's Office has removed the volumes from 1997 through the present from its shelves and has been able to increase the amount of shelf space for newer publications.
- 3. Streamline research materials and other resources in order to provide accurate and timely legal advice to the Board of County Commissioners. Our office has expanded its use of the Westlaw databases which has allowed our legal research to be more efficient and accurate. We have and continue to evaluate the print publications for applicability and overall levels of use. We have cancelled and consolidated duplicate subscriptions (i.e., print and Westlaw subscriptions) in an effort to reduce costs, where savings can be achieved.
- 4. Continue to develop incentives to encourage professional development of in-house legal staff such as continuing legal education (CLE) and obtaining board certification in areas of practice relevant to their positions with the County. CLE's taken this year by attorneys/staff include: Alison Perdue Rogers, (Board Certified in Local City, County and Local Government), Commission on Ethics Annual Training (November 2015); 2016 Legislative Conference (November 2015); 2016 Legislative Day (February 2016); Florida Association of Counties 2016 Annual Conference & Educational Exposition (June 2016); Charles V. Peppler, (Board Certified in Civil Trial), Commission on Ethics Annual Training (November 2015); Capturing WebPages as Evidence in Florida (December 2015); FLSA Overtime Exemption Status in Jeopardy (January, 2016); Stephen G. West, (Board Certified in Real Estate), Commission on Ethics Annual Training (November 2015): Kristin Hual, Judicial Nominating Commission Training, First Judicial Circuit (November 2015); Commission on Ethics Annual Training (November 2015); 2016 Sunshine Law, Public Records, and Ethics Course (March 2016); 2016 Advanced Topics in Administrative, Environmental, and Government Law (April 2016); Kerra A. Smith, Commission on Ethics Annual Training (November 2015); Meredith D. Crawford, Commission on Ethics Annual Training (November 2015); FSAFE Canvassing Board Workshop (January 2016); 2016 Advance Topics in Administrative, Environmental Government Law (April 2016)
- 5. **Continue to improve the system for lien foreclosures** of all unpaid nuisance abatement, code enforcement and special assessment liens



GOALS & OBJECTIVES AT RECOMMENDED FUNDING LEVEL

- 6. Continue to provide in-house educational programs, such as workshops concerning the Sunshine Law to help County staff avoid legal pitfalls before they happen with special emphasis on reducing the County's exposure to civil liability. This office appeared before the following committees to discuss the Sunshine Law: Animal Services Advisory Committee, BID Inspections Fund Advisory Board (IFAB), Board of Adjustment (BOA), Board of Electrical Examiners, Citizens' Environmental Committee, Contractor Competency Board, Enterprise Zone Development Agency Board (EZDA), Escambia County Mass Transit Advisory Committee, Escambia Marine Advisory Committee, Extension Council, Fire Services Advisory Committee, Planning Board, Tourist Development Council, RESTORE Act Advisory Committee, West Florida Public Library Board of Governance and Escambia County Transportation Disadvantaged Coordinating Board. This office will periodically brief the Board of County Commissioners on the Sunshine Law.
- 7. **Continue development of a computerized filing system** to reduce the need for cabinetry and storage space; and are continuing the process of destruction of obsolete files in accordance with laws relating to records disposition.
- 8. **Long-Term Goals**: Continue to critique and develop a filing/indexing system that will reduce the need for more storage and at the same time keep valuable records and use CountyLaw as fully as possible; not only for access while in the office, but also to have data and documents accessible from outside the office in case of an emergency situation. Continue to scan and transfer important documents to CountyLaw for retrieval.
- 9. **Work to retain staff of proven worth and excellence:** It is this office's intent to retain staff of proven worth and in doing so we strive to make the office conducive for productive work by providing ergonomic chairs, keyboards, large computer screens, etc. Furthermore, we encourage professional enhancement by supporting attendance at seminars or participation in professional organizations.
- 10. **Continue to provide legal support** to the Jail staff following assumption of jail management in October 2013.
- 11. **Continue working with the Merit Systems Protection Board** attorney Keith Wells to resolve issues regarding the interpretation of the Merit Systems Protection Board ordinance and rules and making adjustments as necessary to meet current budgetary restraints.
- 12. **Options for Continuing Legal Education to save on travel costs.** Continuing legal education has increasingly become available via internet. Attorneys have been able to attend seminars and obtain the CLE hours necessary to maintain their bar membership through use of the internet. Unfortunately, not all seminars or conferences that are of a timely or of particular use or interest to attorneys are available in this format. Internet seminars are an increasing method available to enable the office to cut back on travel costs associated with attending seminars.
- 13. **Increased awareness and participation with Administration.** Our office attends as many meetings with Administration and the Department Directors as possible, which has increased our knowledge as to current and future endeavors, enabling us to be better prepared for certain meetings.
- 14. **Nice to each other/teamwork.** In continuation of our "customer service" our office is also implementing the same approach with each other, e.g. making sure we are courteous and cordial towards fellow co-workers, taking that extra minute to stop and ask "how are things going" and listening to the answer, inviting input on certain tasks and projects. We are striving to implement teamwork in all facets of our jobs. We all do this together, thus practicing teamwork (the ability to work together towards a common vision).
- 15. **Efficient provision of services.** We are complying with our Mission Statement to provide quality legal services to the Board of County Commissioners and to County Administration in a timely, professional and cost effective manner. We have CountyLaw that is case management software with the capability of tracking assignments and cases, and can assist in filing, records management and providing objective measures to the Board of County Commissioners or the public.





SIGNIFICANT CHANGES FOR 2016-2017

No significant changes are anticipated for FY 2016-2017.

STAFFING ALLOCATION

Position Classification	Pay <u>Grade</u>	2014-15 <u>Authorized</u>	2015-16 <u>Authorized</u>	2016-17 Adopted
Administrative Assistant	B22	4	3	3
Assistant County Attorney (Certified)	E81	1	1	1
Assistant County Attorney (Non-cert)	E80	2	2	2
County Attorney	F101	1	1	1
Deputy County Attorney	E82	1	1	1
Legal Administrative Assistant	B23	1	2	2
Paralegal	C41	1	1	1
Program Coordinator	C42	1	1	1
Senior Assistant County Attorney	E82	1	1	1
TOTAL		13	13	13

FUND: General
FUNCTION: General Government
ACTIVITY: Legal Counsel

DEPARTMENT: Board of County Commissioners
DIVISION: County Attorney
COST CENTER: Administration

Account	Title		Actual FY 14-15	Adopted FY 15-16	Proposed FY 16-17	Adopted FY 16-17
_						_
51101	Executive Salaries	\$	0 \$	0 \$	0 \$	0
51201	Regular Salaries & Wages		945,849	967,113	962,388	963,203
51301	Other Salaries & Wages		0	0	0	0
51401	Overtime		0	0	0	0
51501	Special pay		6,000	6,000	6,000	6,000
52101	FICA Taxes		65,271	74,442	74,081	74,144
52201	Retirement Contributions		125,055	134,153	137,673	137,776
52301	Life & Health Insurance		156,634	117,000	117,000	117,000
52401 52501	Workers' Compensation		1,937 0	2,062 0	2,025 0	2,025 0
52501	Unemployment Compensation PERSONNEL COSTS		1,300,746	1,300,770	1,299,167	1,300,148
53101	Professional Services		11,187	42,500	64,000	64,000
53201	Accounting & Auditing		0	0	0	0
53301	Court Reporter Services		0	250	250	250
53401	Other Contractual Services		0	0	0	0
53501	Investigations		0	0	0	0
53601	Pension Benefits		0	0	0	0
54001	Travel & Per Diem		4,248	8,000	6,000	6,000
54101	Communications		1,938	2,700	2,700	2,700
54201	Postage & Freight Services		2,458	3,500	3,500	3,500
54301	Utility Services		0	0	0	0
54401	Rentals & Leases		918	1,000	1,100	1,100
54501	Insurance		0	0	0	0
54601	Repair & Maintenance Services		4,826	6,500	6,500	6,500
54701	Printing & Binding		229	0	350	350
54801	Promotional Activities		0	0	0	0
54901	Other Current Charges & Obligations		9,466	10,000	10,000	10,000
54931	Host Ordinance Items		0	0	0	0
55101	Office Supplies		5,004	9,000	7,000	7,000
55201	Operating Supplies		6,033	5,500	4,000	4,000
55301	Road Materials & Supplies		0	0	0	0
55401	Books, Pubs, & Subs		57,191	67,850	52,850	52,850
55501	Training & Registrations		5,384	5,450	4,000	4,000
55801	Bad Debt		0	0	0	0
55901	Depreciation		0	0	0	0
	OPERATING COSTS		108,882	162,250	162,250	162,250
56101	Land		0	0	0	0
56201	Buildings		0	0	0	0
56301	Improvements Other Than Buildings		0	0	0	0
56401	Machinery & Equipment		1,931	0	0	0
56501	Construction in Progress		0	0	0	0
56601	Books, Publications & Library Materials		0	0	0	0
	CAPITAL OUTLAY		1,931	0	0	0
57101	Principal		0	0	0	0
57201	Interest		0	0	0	0
57301	Other Debt Service Costs		0	0	0	0
	DEBT SERVICE		0	0	0	0
58101	Aids to Governmental Agencies		0	0	0	0
58201	Aids to Private Organizations		0	0	0	0
58301	Other Grants and Aids		0	ő	0	Ő
23001	GRANTS AND AIDS	_	0	0	0	0
59101	Transfers		0	0	0	0
59801	Reserves		0	0	0	0
	NON-OPERATING COSTS	_	0	0	0	0
	TOTAL BUDGET	\$	1,411,559 \$	1,463,020 \$	1,461,417 \$	1,462,398
		*=	.,,.σσ	.,.σσ,σ2σ	.,.σ.,,,,,	.,.52,000
	RESOURCES					
	General Fund Revenues	\$	1,411,559 \$	1,463,020 \$	1,461,417 \$	1,462,398
	TOTAL REVENUES	\$	1,411,559 \$	1,463,020 \$	1,461,417 \$	1,462,398
		· -	· · · · · · · · · · · · · · · · · · ·	· · · · · · · · · · · · · · · · · · ·	· -	<u> </u>

DEPARTMENT: COUNTY ADMINISTRATOR/ADMINISTRATION



MISSION STATEMENT

To provide efficient, responsive services that enhance the quality of life, meet common needs, and promote a safe and healthy community.

OBJECTIVES

- <u>Maintain the public's trust and confidence in County government</u> It is the objective and the challenge of Escambia County to change its image. To that end, County staff will adhere to an ethics policy and educate the public and media on its processes and operations.
- <u>Fiscal Responsibility</u> Provide the most efficient and effective budget strategies to the citizens of Escambia County. Continue to capitalize on alternative revenue sources and explore opportunities for functional consolidation of services with other local governmental entities.
- <u>Economic Development</u> Promote activities and programs designed to improve the quality of life in Escambia County and build a sustainable, livable community by implementing the goals and objectives contained in the Escambia County Comprehensive Plan. Foster economic growth and development using such means Tax Increment Financing (TIF) to pay for infrastructure improvements to alleviate blight in designated Community Redevelopment Areas; increase the budget for tourism related activities to be used exclusively for tourism advertising to protect and expand one of the County's major industries; market properties in Central Commerce Park to bring new businesses to the area, and promote the new Technical Park in the downtown area. Implement the provisions of the Economic Development Incentives Ordinance to encourage companies in targeted industries to do business in Escambia County.
- <u>Maintenance of Infrastructure</u> Maintain the County's infrastructure such as the roads, bridges, stormwater holding ponds, and other public facilities utilizing a variety of alternate revenue sources to supplement ad valorem tax dollars and expand the investment in capital improvements elements/projects. Enhance public safety initiatives undertaken by the County through well maintained infrastructure. As part of these initiatives, County Code Enforcement is to make sure neighborhoods are clean and meet County codes. Continue to establish an information system to keep citizens and elected officials s informed of these activities.

GOAL

The goal of the County Administrator is to ensure that all county activities are geared toward successfully meeting the "vital few" priorities established by the Board of County Commissioners – restoration of public trust and confidence in County government, fiscal responsibility, customer service superiority, economic development, and maintenance of infrastructure.

PERFORMANCE MEASURES

	FY 2014/15	FY 2015/16	FY 2016/17
Performance Measures		YTD (10/1/15 -6/30/16)	Estimate
Board Meeting Agenda's	38	26	35
Escambia County Public Records Requests	1151	1604	1600

STATUTORY RESPONSIBILITIES

The County Administrator is responsible for the administration of all departments responsible to the Board of County Commissioners and for the proper administration of all affairs as directed by the Board. The specific duties and responsibilities of the County Administrator are outlined in Florida Statutes Chapter 125, Part III (ss. 125.70 – 125.74) and Escambia County Ordinance 85-47.



ADVISORY BOARD

The County Administrator serves as a member of the Achieve Pensacola Board, the FloridaWest Board, and the Escambia County Citizen's Disability Awareness Committee.

SIGNIFICANT CHANGES FOR FY 2016-2017

No significant changes are anticipated in the County Administrator's operating budget for FY 2016-2017.

STAFFING ALLOCATION						
Position Classification	Pay <u>Grade</u>	2014-15 <u>Authorized</u>	2015-16 <u>Authorized</u>	2016-17 <u>Adopted</u>		
Administrative Assistant Assistant to County Administrator County Administrator Customer Service Specialist Program Coordinator Senior Office Support Assistant TOTAL	B22 D63 F102 B31 C42 A12	1 1 1 1 1 1 	1 1 1 1 1 1 1	1 1 1 1 1 1 1		
Personal Staff						
Assistant County Administrator Director's Aide Economic Development Coordinator TOTAL	E91 B32 B32	1 0 1	2 1 0 	2 1 0		
TOTAL DEPARTMENT		8	9	9		

FUND: General Government ACTIVITY: Executive

DEPARTMENT: Board of County Commissioners
DIVISION: COUNTY Administrator
COST CENTER: County Administration



Since Security Salaries Since	Account	Title		Actual FY 14-15	Adopted FY 15-16	Proposed FY 16-17	Adopted FY 16-17
ST201 Regular Salaries & Wages	51101	Executive Salaries	\$	165,132 \$	175,100 \$	180,369 \$	180,369
51310 Other Salaries & Wages 0			•				,
Special pay					,		
S2101 FICA Taxies 28,549 31,720 32,714 32,714 52201 Element Contributions 52,884 55,765 58,716 56,716 52301 Life & Health Insurance 59,103 54,000 54,000 54,000 52401 Workers' Compensation 1,005 0 0 0 0 0 0 0 0 0	51401	Overtime		0	0	0	0
S2201 Retirement Contributions 52,884 55,765 58,716 53,705 53,705 53,705 54,000 54,000 54,000 54,000 54,000 54,000 54,000 54,000 54,000 54,000 54,000 54,000 54,000 54,000 54,000 54,000 54,000 54,000 54,000 54,000 54,000 54,000 54,000 54,000 54,000 54,000 54,000 54,000 54,000 54,000 54,000 54,000 54,000 54,000 54,000 54,000 54,000 54,000 54,000 54,000 54,000 54,000 54,000 54,000 54,000 54,000 54,000 54,000 54,000 54,000 54,000 54,000 54,000 54,000 54,000 54,000 54,000 54,000 54,000 54,000 54,000 54,000 54,000 54,000 54,000 54,000 54,000 54,000 54,000 54,000 54,000 54,000 54,000 54,000 54,000 54,000 54,000 54,000 54,000 54,000 54,000 54,000 54,000 54,000 54,000 54,000 54,000 54,000 54,000 54,000 54,000 54,000 54,000 54,000 54,000 54,000 54,000 54,000 54,000 54,000 54,000 54,000 54,000 54,000 54,000 54,000 54,000 54,000 54,000 54,000 54,000 54,000 54,000 54,000 54,000 54,000 54,000 54,000 54,000 54,000 54,000 54,000 54,000 54,000 54,000 54,000 54,000 54,000 54,000 54,000 54,000 54,000 54,000 54,000 54,000 54,000 54,000 54,000 54,000 54,000 54,000 54,000 54,000 54,000 54,000 54,000 54,000 54,000 54,000 54,000 54,000 54,000 54,000 54,000 54,000 54,000 54,000 54,000 54,000 54,000 54,000 54,000 54,000 54,000 54,000 54,000 54,000 54,000 54,000 54,000 54,000 54,000 54,000 54,000 54,000 54,000 54,000 54,000 54,000 54,000 54,000 54,000 54,000 54,000 54,000 54,000 54,000 54,000 54,000 54,000 54,000 54,000 54,000 54,000 54,000 54,000 54,000 54,000 54,000 54,000 54,000 54,000 54,000 54,000 54,000 54,000 54,000 54,000 54,000 54,000 54,000 54,000 54,000 54,000 54,000 54,000 54,000 54	51501	Special pay		6,000	6,000	6,000	6,000
52301 Life & Health Insurance	52101	FICA Taxes		28,549	31,720	32,714	32,714
S2401 Workers Compensation	52201	Retirement Contributions		52,684	55,765	58,716	58,716
Demployment Compensation	52301	Life & Health Insurance		59,103	54,000	54,000	54,000
Personnel Services	52401	•		1,005	1,039	1,083	1,083
S3101 Professional Services 0	52501	' '					
S2201 Accounting & Auditing 0		PERSONNEL COSTS		552,688	557,166	574,158	574,158
Sa301 Court Reporter Services 0							
53401 Other Contractual Services 0							
53501 Investigations 0		·					
Sa601 Pension Benefits 0							
Travel & Per Diem 3,669 7,419 6,000 6,000		•					
54101 Communications 3,446 4,500 4,500 4,500 54201 Errigith & Postage Services 2,032 3,100 3,100 3,100 54301 Utility Services 0 0 0 0 0 0 0 0 0							-
Freight & Postage Services 2,032 3,100 3,100 3,100 5401 Services 0 0 0 0 0 0 0 0 0				,	,	,	,
S4401 Utility Services				,			
Set Sec Sec							
S4501 Insurance							
Separa & Maintenance Services							
54701		Repair & Maintenance Services					
S4901 Other Current Charges & Obligations 0		•		,	,		,
Host Ordinance Items	54801	5		0	0	0	0
55101 Office Supplies 5,741 6,000 6,000 5,000 5,000 5,000 5,000 5,000 5,000 5,000 5,000 6,000 5,000 6,000 5,000 6,000 6,000 6,000 6,000 6,000 6,000 6,000 6,000 6,000 6,000 6,000 6,000 6,000 6,000 6,000 6,000 6,000 6,000 6,000 6,000 6,000 6,000 6,000 6,000 6,000 6,000 6,000 6,000 6,000 6,000 6,000 6,000 6,000 6,000 6,000 6,000 6,000 6,000 6,000 6,000 6,000 6,000 6,000 6,000 6,000 6,000 6,000 6,000 6,000 6,000 6,000 6,000 6,000 6,000 6,000 6,000 6,000 6,000 6,000 6,000 6,000 6,000 6,000 6,000 6,000 6,000 6,000 6,000 6,000 6,000 6,000 6,000 6,000 6,000 6,000 6,000 6,000 6,000 6,000 6,000 6,000 6,000 6,000 6,000 6,000 6,000 6,000 6,000 6,000 6,000 6,000 6,000 6,000 6,000 6,000 6,000 6,000 6,000 6,000 6,000 6,000 6,000 6,000 6,000 6,000 6,000 6,000 6,000 6,000 6,000 6,000 6,000 6,000 6,000 6,000 6,000 6,000 6,000 6,000 6,000 6,000 6,000 6,000 6,000 6,000 6,000 6,000 6,000 6,000 6,000 6,000 6,000 6,000 6,000 6,000 6,000 6,000 6,000 6,000 6,000 6,000 6,000 6,000 6,000 6,000 6,000 6,000 6,000 6,000 6,000 6,000 6,000 6,000 6,000 6,000 6,000 6,000 6,000 6,000 6,000 6,000 6,000 6,000 6,000 6,000 6,000 6,000 6,000 6,000 6,000 6,000 6,000 6,000 6,000 6,000 6,000 6,000 6,000 6,000 6,000 6,000 6,000 6,000 6,000 6,000 6,000 6,000 6,000 6,000 6,000 6,000 6,000 6,000 6,000 6,000 6,000 6,000 6,000 6,000 6,000 6,000 6,000 6,000 6,000 6,000 6,000 6,000 6,000 6,000 6,000 6,000 6,000 6,000 6,000 6,000 6,000 6,000 6,000 6,000 6,000 6,000 6,000 6,000 6,000 6,000 6,000 6,000 6,000 6,000 6,000 6,000 6,000 6,000 6,000 6,000 6,000 6,000 6,	54901	Other Current Charges & Obligations		0	0	0	0
55201 Operating Supplies 1,237 2,345 2,250 2,250 55301 Road Materials & Supplies 0 0 0 0 55401 Books, Pubs, & Subs 974 4,840 4,840 4,840 55501 Training & Registrations 900 2,200 2,200 2,200 55801 Bad Debt 0 0 0 0 0 55901 Depreciation 0 0 0 0 0 0PERATING COSTS 20,262 34,779 32,765 32,765 56101 Land 0 0 0 0 56201 Buildings 0 0 0 0 0 56301 Improvements Other Than Buildings 0 0 0 0 0 0 0 0 0 0 0 0 0 0 0 0 0 0 0 0 0 0 0 0 0 0 <td< td=""><td>54931</td><td>Host Ordinance Items</td><td></td><td>355</td><td>2,000</td><td>1,500</td><td>1,500</td></td<>	54931	Host Ordinance Items		355	2,000	1,500	1,500
S5301 Road Materials & Supplies 0 0 0 0 0 0 0 0 0	55101	Office Supplies		5,741	6,000	6,000	6,000
S5401 Books, Pubs, & Subs 974 4,840 4,840 4,840 55501 Training & Registrations 900 2,200 2,200 2,200 2,200 55801 Bad Debt 0 0 0 0 0 0 0 0 0	55201	Operating Supplies		1,237	2,345	2,250	2,250
55501 Training & Registrations 900 2,200 2,200 2,200 55801 Bad Debt 0 0 0 0 0 0 0 0 0	55301	Road Materials & Supplies		0	0	0	0
Section Sad Debt O					,	,	
Depreciation					,		
OPERATING COSTS 20,262 34,779 32,765 32,765							
56101 Land 0 0 0 0 56201 Buildings 0 0 0 0 0 56301 Improvements Other Than Buildings 0 0 0 0 0 0 0 0 0 0 0 0 0 0 0 0 0 0 0 0 0 0 0 0 0 0 0 0 0 0 0 0 0 0 0 0 0 0 0 0 0 0 0 0 0 0 0 0 0 0 0 0 0 0 0 0 0 0 0 0 0 0 0 0 0 0 0 0 0 0 0 0 0 0 0 0 0 0 0 0 0 0 0 0 0 0 0	55901		_				
56201 Buildings 0 0 0 0 56301 Improvements Other Than Buildings 0 0 0 0 56401 Machinery & Equipment 0 0 0 0 56501 Construction in Progress 0 0 0 0 56601 Books, Publications & Library Materials 0 0 0 0 CAPITAL OUTLAY 0 0 0 0 0 57101 Principal 0 0 0 0 57201 Interest 0 0 0 0 57301 Other Debt Service Costs 0 0 0 0 58101 Aids to Governmental Agencies 0 0 0 0 58201 Aids to Governmental Agencies 0 0 0 0 58301 Other Grants and Aids 0 0 0 0 59801 Transfers 0 0 0 0				,	,	,	,
56301 Improvements Other Than Buildings 0 0 0 0 0 0 0 0 0 0 0 0 0 0 0 0 0 0 0 0 0 0 0 0 0 0 0 0 0 0 0 0 0 0 0 0 0 0 0 0 0 0 0 0 0 0 0 0 0 0 0 0 0 0 0 0 0 0 0 0 0 0 0 0 0 0 0 0 0 0 0 0 0 0 0 0 0 0 0 0 0 0 0 0 0 0 0 0 0 0 0 0 0 0 0 0 0 0 0 0 0 0 0							
Machinery & Equipment 0		•					
56501 Construction in Progress 0 0 0 0 56601 Books, Publications & Library Materials 0 0 0 0 CAPITAL OUTLAY 0 0 0 0 0 57101 Principal 0 0 0 0 57201 Interest 0 0 0 0 57301 Other Debt Service Costs 0 0 0 0 DEBT SERVICE 0 0 0 0 0 58101 Aids to Governmental Agencies 0 0 0 0 58201 Aids to Private Organizations 0 0 0 0 58301 Other Grants and Aids 0 0 0 0 GRANTS AND AIDS 0 0 0 0 0 59101 Transfers 0 0 0 0 0 59801 Reserves 0 0 0 0 0		,					
56601 Books, Publications & Library Materials CAPITAL OUTLAY 0 0 0 0 0 0 0 0 0 0 0 0 0 0 0 0 0 0 0 0 0 0 0 0 0 0 0 0 0 0 0 0 0 0 0 0 0 0 0 0 0 0 0 0 0 0 0 0 0 0 0 0 0 0 0 0 0 0 0 0 0 0 0 0 0 0 0 0 0 0 0 0 0 0 0 0 0 0 0 0 0 0 0 0 0 0 0 0 0 0 0 0 0 0 0 0 0 0 0 0 0 0							
CAPITAL OUTLAY 0 0 0 0 0 0 57101 Principal 0 0 0 0 0 0 57201 Interest 0 0 0 0 0 0 57301 Other Debt Service Costs DEBT SERVICE 0 0 0 0 0 0 58101 Aids to Governmental Agencies 0 0 0 0 0 0 58201 Aids to Private Organizations 0 0 0 0 0 0 58301 Other Grants and Aids 0 0 0 0 0 0 GRANTS AND AIDS 0 0 0 0 0 59101 Transfers 0 0 0 0 0 0 59801 Reserves 0 0 0 0 0 0 TOTAL BUDGET \$ 572,950 \$ 591,945 \$ 606,923 \$ 606,923 RESOURCES General Fund Revenues \$ 572,950 \$ 591,945 \$ 606,923 \$ 606,923							
57201 Interest 0 0 0 0 57301 Other Debt Service Costs 0 0 0 0 DEBT SERVICE 0 0 0 0 0 58101 Aids to Governmental Agencies 0 0 0 0 0 58201 Aids to Private Organizations 0 0 0 0 0 0 0 0 0 0 0 0 0 0 0 0 0 0 0 0 0 0 0 0 0 0 0 0 0 0 0 0 0 0 0 0 0 0 0 0 0 0 0 0 0 0 0 0 0 0 0 0 0 0 0 0 0 0 0 0 0 0 0 0 0 0 0 0 0 0	30001	•	_				
57201 Interest 0 0 0 0 57301 Other Debt Service Costs 0 0 0 0 DEBT SERVICE 0 0 0 0 0 58101 Aids to Governmental Agencies 0 0 0 0 0 58201 Aids to Private Organizations 0 0 0 0 0 0 0 0 0 0 0 0 0 0 0 0 0 0 0 0 0 0 0 0 0 0 0 0 0 0 0 0 0 0 0 0 0 0 0 0 0 0 0 0 0 0 0 0 0 0 0 0 0 0 0 0 0 0 0 0 0 0 0 0 0 0 0 0 0 0	57101	Princinal		0	0	0	0
57301 Other Debt Service Costs DEBT SERVICE 0 0 0 0 0 0 0 0 0 0 0 0 0 0 0 0 0 0 0 0 0 0 0 0 0 0 0 0 0 0 0 0 0 0 0 0 0 0 0 0 0 0 0 0 0 0 0 0 0 0 0 0 0 0 0 0 0 0 0 0 0 0 0 0 0 0 0 0 0 0 0 0 0 0 0 0 0 0 0 0 0 0 0 0 0 0 0 0 0 0 0 0 0 0 0 0 0 0 0 0 0 0 0							
DEBT SERVICE 0 0 0 0 58101 Aids to Governmental Agencies 0 0 0 0 58201 Aids to Private Organizations 0 0 0 0 0 58301 Other Grants and Aids Officers 0 0 0 0 0 0 0 0 0 0 0 0 0 0 0 0 0 0 0 0 0 0 0 0 0 0 0 0 0 0 0 0 0 0 0 0 0 0 0 0 0 0 0 0 0 0 0 0 0 0 0 0 0 0 0 0 0 0 0 0 0 0 0 0 0 0 0 0 0 0 0 0 0 0 0 0 0 0							
58201 Aids to Private Organizations 0 0 0 0 0 0 0 0 0 0 0 0 0 0 0 0 0 0 0 0 0 0 0 0 0 0 0 0 0 0 0 0 0 0 0 0 0 0 0 0 0 0 0 0 0 0 0 0 0 0 0 0 0 0 0 0 0 0 0 0 0 0 0 0 0 0 0 0 0 0 0 0 0 0 0 0 0 0 0 0 0 0 0 0 0 0 0 0 0 0 0 0 0 0 0 0 0 0 0 0 0 0 0 0			_				
58201 Aids to Private Organizations 0 0 0 0 0 0 0 0 0 0 0 0 0 0 0 0 0 0 0 0 0 0 0 0 0 0 0 0 0 0 0 0 0 0 0 0 0 0 0 0 0 0 0 0 0 0 0 0 0 0 0 0 0 0 0 0 0 0 0 0 0 0 0 0 0 0 0 0 0 0 0 0 0 0 0 0 0 0 0 0 0 0 0 0 0 0 0 0 0 0 0 0 0 0 0 0 0 0 0 0 0 0 0 0	58101	Aids to Governmental Agencies		0	0	0	0
58301 Other Grants and Aids GRANTS AND AIDS 0 0 0 0 59101 Transfers 0 0 0 0 59801 Reserves NON-OPERATING COSTS 0 0 0 0 TOTAL BUDGET \$ 572,950 \$ 591,945 \$ 606,923 \$ 606,923 RESOURCES General Fund Revenues \$ 572,950 \$ 591,945 \$ 606,923 \$ 606,923		•					
GRANTS AND AIDS 0 0 0 0 0 59101 Transfers 0 0 0 0 0 59801 Reserves 0 0 0 0 0 NON-OPERATING COSTS 0 0 0 0 0 TOTAL BUDGET RESOURCES General Fund Revenues \$ 572,950 \$ 591,945 \$ 606,923 \$ 606,923							
59801 Reserves NON-OPERATING COSTS 0 0 0 0 0 0 0 0 0 0 0 0 0 0 0 0 0 0 0 0 0 0 0 0 0 0 0 0 0 0 0 0 0 0 0 0 0 0 0 0 0 0 0 0 0 0 0 0 0 0 0 0 0 0 0 0 0 0 0 0 0 0 0 0 0 0 0 0 0 0 0 0 0 0 0 0 0 0 0 0 0 0 0 0 0 0 0 0 0 0 0 0 0 0 0 0 0 0 0 0 0 0 0 <			_	0	0		
NON-OPERATING COSTS 0 0 0 0 0 TOTAL BUDGET \$ 572,950 \$ 591,945 \$ 606,923 \$ 606,923 \$ 606,923 \$ 606,923 \$ 606,923 \$ 606,923 \$ 606,923 \$ 606,923 \$ 606,923 \$ 606,923 \$ 606,923 \$ 606,923 \$ 606,923 \$ 606,923 \$ 606,923 \$ 606,923 \$ 606,923 \$ 606,923 \$ 606,923 \$ 606,923 \$ 606,923 \$ 606,923 \$ 606,923 \$ 606,923 \$ 606,923 \$ 606,923 \$ 606,923 \$ 606,923 \$ 606,923 \$ 606,923 \$ 606,923 \$ 606,923 \$ 606,923 \$ 606,923 \$ 606,923 \$ 606,923 \$ 606,923 \$ 606,923 \$ 606,923 \$ 606,923 \$ 606,923 \$ 606,923 \$ 606,923 \$ 606,923 \$ 606,923 \$ 606,923 \$ 606,923 \$ 606,923 \$ 606,923 \$ 606,923 \$ 606,923 \$ 606,923 \$ 606,923 \$ 606,923 \$ 606,923 \$ 606,923 \$ 606,923 \$ 606,923 \$ 606,923 \$ 606,923 \$ 606,923 \$ 606,923 \$ 606,923 \$ 606,923 \$ 606,923 \$ 606,923 \$ 606,923 \$ 606,923 \$ 6	59101	Transfers		0	0	0	0
TOTAL BUDGET \$ 572,950 \$ 591,945 \$ 606,923 \$ 606,923 RESOURCES General Fund Revenues \$ 572,950 \$ 591,945 \$ 606,923 \$ 606,923	59801	Reserves		0	0	0	0
RESOURCES General Fund Revenues \$ 572,950 \$ 591,945 \$ 606,923 \$ 606,923		NON-OPERATING COSTS		0	0	0	0
RESOURCES General Fund Revenues \$ 572,950 \$ 591,945 \$ 606,923 \$ 606,923		TOTAL BUDGET	\$	572,950 \$	591,945 \$	606,923 \$	606,923
General Fund Revenues \$ 572,950 \$ 591,945 \$ 606,923 \$ 606,923			*=	- ,,,,,,,,,,,,,,,,,,,,,,,,,,,,,,,,,,,,			
		RESOURCES					
TOTAL REVENUES \$ 572,950 \$ 591,945 \$ 606,923 \$ 606,923		General Fund Revenues	\$	572,950 \$	591,945 \$	606,923 \$	606,923
		TOTAL REVENUES	\$	572,950 \$	591,945 \$	606,923 \$	606,923

FUND: Economic Development DEPARTMENT: Economic Development

FUNCTION: Economic Environment DIVISION: Administration ACTIVITY: Industry Development COST CENTER: Operating

Account	Title		Actual FY 14-15	Adopted FY 15-16	Proposed FY 16-17	Adopted FY 16-17
51101	Executive Salaries	\$	0 \$	0 \$	0 \$	0
51201	Regular Salaries & Wages		0	0	0	0
51301	Other Salaries & Wages		0	0	0	0
51401	Overtime		0	0	0	0
51501	Special pay		0	0	0	0
52101	FICA Taxes		0	0	0	0
52201	Retirement Contributions		0	0	0	0
52301	Life & Health Insurance		0	0	0	0
52401	Workers' Compensation		0	0	0	0
52501	Unemployment Compensation PERSONNEL COSTS	_	0 0	0 0	0 -	0
53101	Professional Services		211,635	0	0	0
53201	Accounting & Auditing		0	0	0	0
53301	Court Reporter Services		0	0	0	0
53401	Other Contractual Services		14,255	0	0	0
53501	Investigations		0	0	0	0
53601	Pension Benefits		0	0	0	0
54001	Travel & Per Diem		0	0	0	0
54101	Communications & Freight Services		0	0	0	0
54201	Postage & Freight		0	0	0	0
54301	Utility Services		96,193	0	0	0
54401	Rentals & Leases		0	0	0	0
54501	Insurance		0	0	0	0
54601	Repair & Maintenance Services		0	0	0	0
54701	Printing & Binding		0	0	0	0
54801	Promotional Activities		0	0	0	0
54901	Other Current Charges & Obligations		0	0	0	0
55101	Office Supplies		0	0	0	0
55201	Operating Supplies		0	0	0	0
55301	Road Materials & Supplies		0	0	0	0
55401	Books, Publications, Subscriptions & Memberships		0	0	0	0
55801	Bad Debt		0	0	0	0
55901	Depreciation Depreciation		0	0	0	0
33901	OPERATING COSTS		322,083	0	0	0
56101	Land		142,838	0	0	0
56201	Buildings		0	0	0	0
56301	Improvements Other Than Buildings		21,980	0	0	0
56401	Machinery & Equipment		0	0	0	0
56501	Construction in Progress		0	0	0	0
56601	Books, Publications & Library Materials		0	0	0	0
	CAPITAL OUTLAY		164,818	0	0	0
57101	Principal		0	0	0	0
57201	Interest		0	0	0	0
57301	Other Debt Service Costs		0	0	0	0
	DEBT SERVICE		0	0	0	0
58101	Aids to Governmental Agencies		7,500	0	0	0
58201	Aids to Private Organizations		640,000	640,000	640,000	105,000
58301	Other Grants and Aids		0	0	0	0
	GRANTS AND AIDS		647,500	640,000	640,000	105,000
59101	Transfers		0	0	0	0
59801	Reserves NON-OPERATING COSTS	_	0 -	0 -	0 -	550,000 550,000
	NON-OPERATING COSTS		U	U	U	550,000
	TOTAL BUDGET	\$_	1,134,401 \$	640,000 \$	640,000 \$	655,000
	RESOURCES					
	General Fund Revenues	\$	0 \$	440,000 \$	550,000 \$	550,000
	Depreciation		0	0	0	0
	Estimated Fund Balance		1,134,401	200,000	90,000	105,000

COMMUNITY AND MEDIA RELATIONS



MISSION STATEMENT

To provide efficient, responsive services that enhance the quality of life, meet common needs, and promote a safe and healthy community.

OBJECTIVES

Proactively facilitate the accurate, effective, timely and consistent flow of public information to internal and external audiences, while also providing community outreach and serving as the county's liaison with its media partners.

GOAL

The goal of Community and Media Relations is to provide services to enhance the relationship between Escambia County government, its citizens and the media through positive public and media relations.

PERFORMANCE MEASURES

Performance Measures	FY 2015-16 YTD	FY 2016-17 Estimate
Broadcast Official Meetings of the BOCC	38	55
Original Television Programming	37	50
News Releases	250+	600
Design/Print Products	NA	125
Special Events/Meetings Support	NA	15
Myescambia.com Unique Page Views	1,204,161	1,500,000
Myescambia.com Bounce Rate Overall	39.41%	30%
Myescambia.com Mobile Bounce Rate	45.86%	35%
Media Inquiry Responses	NA	700
Social Media Updates	NA	1,000

STATUTORY RESPONSIBILITIES

None

SIGNIFICANT CHANGES FOR FY 2016-2017

No significant changes are anticipated for FY 2016-2017.

STAFFING ALLOCATION

Position Classification	Pay <u>Grade</u>	2014-15 <u>Authorized</u>	2015-16 <u>Authorized</u>	2016-17 <u>Adopted</u>
Community & Media Relations Div Manager	D63	0	1	0
Community & Media Relations Manager	D63	0	0	1
Community & Media Relations Officer	C52	0	1	0
Community & Media Relations Specialist	C41	0	0	1
Division Manager	D63	1	0	0
Public Information Specialist/Graphics	B41	1	1	0
Public Information Specialist/Online Content	B41	1	1	0
Public Information Officer/Video Specialist	C52	1	0	0
Sr. Community & Media Relations Specialist	C52	0	0	1
Video Production Specialist	C41	0	0	1
TOTAL		4	4	4

FUND: General FUNCTION: Economic Environment ACTIVITY: Industry Development DEPARTMENT: County Administration
DIVISION: Community and Media Relations
COST CENTER: Community and Media Relations



Account	Title		Actual FY 14-15	Adopted FY 15-16	Proposed FY 16-17	Adopted FY 16-17
51101	Executive Salaries	\$	0 \$	0 \$	0 \$	0
51201	Regular Salaries & Wages		220,949	217,283	236,371	236,371
51301	Other Salaries & Wages		0	0	0	0
51401	Overtime		0	0	10,000	10,000
51501	Special pay		0	0	0	0
52101	FICA Taxes		16,387	16,623	18,083	18,083
52201 52301	Retirement Contributions Life & Health Insurance		16,215	15,774	29,959	29,959
52301	Workers' Compensation		28,004 601	36,000 544	36,000 597	36,000 597
52501	Unemployment Compensation		0	0	0	0
32301	PERSONNEL COSTS	_	282,156	286,224	331,010	331,010
53101	Professional Services		375	0	0	0
53201	Accounting & Auditing		0	0	0	0
53301	Court Reporter Services		0	0	0	0
53401	Other Contractual Services		0	500	11,750	11,750
53501	Investigations		0	0	0	0
53601	Pension Benefits		0	0	0	0
54001	Travel & Per Diem		23	2,000	2,000	2,000
54101	Communications		3,102	1,800	2,400	2,400
54201	Postage & Freight		0	1,400	1,400	1,400
54301	Utility Services		0	0	0	0
54401	Rentals & Leases		0	0	0	0
54501 54601	Insurance		0 906	-	-	-
54601 54701	Repair & Maintenance Services Printing & Binding		1,750	53,000 10,000	7,000 16,750	7,000 16,750
54701 54801	Promotional Activities		2,345	900	900	900
54901	Other Current Charges & Obligations		3,790	0	0	0
54931	Host Ordinance		25	200	200	200
55101	Office Supplies		792	7,000	5,000	5,000
55201	Operating Supplies		3,807	3,000	3,000	3,000
55301	Road Materials & Supplies		0,007	0,000	0,000	0,000
55401	Books, Pubs, & Subs		446	900	900	900
55501	Training & Registrations		0	800	800	800
55801	Bad Debt		0	0	0	0
55901	Depreciation		0	0	0	0
	OPERATING COSTS	_	17,361	81,500	52,100	52,100
56101	Land		0	0	0	0
56201	Buildings		0	0	0	0
56301	Improvements Other Than Buildings		0	0	0	0
56401	Machinery & Equipment		0	0	0	0
56501	Construction in Progress		0	0	0	0
56601	Books, Publications & Library Materials CAPITAL OUTLAY	_	0 -	0 -	<u> </u>	0
						_
57101	Principal		0	0	0	0
57201	Interest		0	0	0	0
57301	Other Debt Service Costs	_	0	0 _	0	0
	DEBT SERVICE		0	0	0	0
58101	Aids to Governmental Agencies		0	0	0	0
58201	Aids to Private Organizations		0	0	0	0
58301	Other Grants and Aids	_	0	0	0	0
	GRANTS AND AIDS		0	0	0	0
59101	Transfers		0	0	0	0
59801	Reserves	_	0	0	0	0
	NON-OPERATING COSTS		0	0	0	0
	TOTAL BUDGET	\$_	299,517 \$	367,724 \$	383,110 \$	383,110
	RESOURCES					
	General Fund Revenues	\$	299,517 \$	367,724 \$	383,110 \$	383,110
	TOTAL DELICATION					
	TOTAL REVENUES	\$_	299,517 \$	367,724 \$	383,110 \$	383,110

PUBLIC WORKS DEPARTMENT

Design & Traffic

-Bob Sikes Toll Booth

-Mass Transit

-Surveying

-Roads & Bridges

-Construction

-Engineering

-Fleet/Fuel

-SRI Public Works

-Stormwater





MISSION STATEMENT

To provide efficient, responsive services that enhance the quality of life, meet common needs, and promote a safe and healthy community.

OBJECTIVES

The Public Works Department includes Administration, Infrastructure (Roads, Fleet, Engineering and Pensacola Beach Public Works), Transportation and Traffic Operations Division (Transportation and Traffic Operations, Bob Sikes Toll Booth Facility, Design Team, ECAT):

Transportation and Traffic:

- Continue to evaluate and implement traffic control improvements to enhance the safety and efficiency of the roadway network throughout the County.
- Analyze roadway attributes and characteristics to optimize the capacity to handle increasing traffic volumes.
- Respond to citizens' concerns and requests regarding traffic issues in a courteous and timely manner.
- Either coordinates, has staff representation, offers support, and/or regularly attends multiple boards/committees related to all facets of transportation and traffic operations; such as, but not limited to, all Transportation Planning Organization Board and Advisory Board meetings (Technical Coordinating Committee, Citizens Advisory Committee), Transportation Disadvantaged Board, Escambia County Mass Transit Advisory Committee, and Escambia County Disability Awareness Committee.

Design Team:

 Provide professional in-house design of Escambia County LOST projects. The Team focuses on Capital Improvement Program design projects for Public Works and other Departments programs. Projects typically include infrastructure-type design to build or improve roadways, ponds, drainage systems, water quality features, parks, pedestrian paths, and boat ramps.

Survey:

Provide Professional Land and Hydrographic Surveying services to internal clients; review externally completed surveys for compliance with the Standards of Practice as set forth in Chapter 5J-17.050, 5J-17.051, and 5J-17.052, pursuant to Section 472.027 Florida Statutes; and review Subdivision Plats for compliance with the Plat Law, Florida Statutes Chapter 177. The Survey Team focuses on serving the needs of all departments, but will generally interact with the Design Team, Road Division, Real Estate, Risk Management, and Engineering & Construction.

Bob Sikes Toll Booth Facility:

- Provide Toll Collection Personnel
- Provide high quality of cash handling
- Work and report revenues to the Clerk of the Court for auditing purposes

Mass Transit [Escambia County Area Transit (ECAT)]:

- Is the County's public transportation system. This service is managed through a contract with First Transit, for which Public Works is the contract administrator.
 - Mass Transit is subsidized by the four cents sales tax with operating and capital funding assistance/grant also received through passenger fares, Florida Department of Transportation, Federal Transit Authority, Santa Rosa Island Authority, University of West Florida and other entities.
 - ECAT encompasses the daily bus routes to area locales as well as the Complimentary Paratransit Service in compliance with the Americans with Disabilities Act and the Non-Urbanized Area.
 - o Transportation Program.
 - ECAT provides maintenance services to non-transit vehicles including fire service, EMS vehicles and other county vehicles.
 - Public Works supports the Mass Transit Advisory Committee (MTAC) by preparing agendas/minutes and tracking actions items.



OBJECTIVES

Mass Transit [Escambia County Area Transit (ECAT)] Continued:

o Escambia County through an Interlocal Agreement with the City of Pensacola granting is responsible for management and maintenance of all bus stops within the City of Pensacola. This is in addition to all bus stops already being managed and maintained within Escambia County.

Infrastructure Branch:

Road Division:

- Provides maintenance and repair to the transportation and drainage infrastructure, which is performed through three operational task groups:
 - Road Maintenance Maintenance of roads and drainage systems; services include mowing of rights-of-way, dirt road grading, pothole repair, tree trimming/dead tree removal, road shoulder repair, driveway repair, cleaning, repair and maintenance of drainage structures, and street sweeping.
 - Holding Pond Maintenance Maintenance/repair of holding ponds as required by NPDES permit.
 - Sign Maintenance Maintenance/upgrade of traffic control sign systems according to MUTCD standards and regulations.

Fleet Maintenance Division:

- Ensure vehicles and equipment are safe and fully operational; perform preventative maintenance services
 on light, heavy, and miscellaneous other equipment on a scheduled basis, perform repairs as needed, and
 maintain replacement schedules for vehicles and equipment.
- Provide road and field service repairs on disabled vehicles, towing service, in-house tire repairs for all BCC vehicles, and schedule replacement due to wear and/or damage.
- Provide warehouse services for the Fleet Division and the Road Division, inventory and usage reports to all BCC departments/divisions for cost accounting, and Tier 2 reporting under Federal Code Regulations.
- Manage all fuel and lubricant purchases, storage, and distribution to all BCC and elected officials' agencies.
- Inspect all sites monthly to ensure Florida DEP compliance.
- Oversee and perform maintenance on thirty –two storage sites featuring nine fueling islands, nine fire stations, and fourteen generator sets.

Engineering Division:

- Provide professional management of construction of Escambia County LOST projects. The Division focuses on Capital Improvement Program projects for Public Works and many other Department programs. Projects typically include infrastructure-type construction to build or improve roadways, ponds, drainage systems, water quality features, parks, pedestrian paths, and boat ramps.
 - Provide and improve citizen services through effective and efficient communication.
 - Use County media (website, flyers, and press releases) to keep citizens informed regarding on-going capital improvement projects.
 - Initiate and attend community meetings that inform citizens and solicit their input and encourage participation.
 - Be liaison for FEMA and other Federal and State reimbursement and grant programs for infrastructure engineered projects.

Real Estate Acquisition

- Processes requests to vacate County rights-of-way, easements, subdivisions, and/or other related items.
- Prepares recommendations for presentation to the Board of County Commissioner's related to vacation requests, property and/or easement acquisitions.
- Assists Engineering Project Managers (or other County Staff) with obtaining real estate needs based on their projects.



OBJECTIVES

Pensacola Beach Public Works:

- Maintain and enhance landscaping and sprinkler system
- Maintain public parking lots
- Maintain and repair dune crosswalks, piers & docks, boardwalks, picnic shelters, lights and electrical
- Clean up of all beaches, parking areas, roadways, and other public areas
- Maintain and clean public restrooms and showers
- Maintain and clean the recreational trail
- Maintain recreational facilities
- Pave and repair streets and parking lots
- Storm water management
- Create and maintain information and regulatory signs
- Maintain, repair, clean governmental buildings
- Repair and maintain SRIA & PW's & Public Safety's Pensacola Beach vehicles and equipment
- Utilities management
- Turtle monitoring program
- Monitor beach nourishment and beach erosion
- Hurricane evacuation and return and clean-up

GOALS

The goal of the Infrastructure Branch is to oversee the transportation and drainage infrastructure within Escambia County, while ensuring that the maintenance, improvements, and rehabilitation of the infrastructure is in compliance with the Comprehensive Plan and Policies of the Escambia County Board of Commissioners.

The goal of the Transportation & Traffic Operations Division is to achieve excellence on all traffic projects for Escambia County while creating a better and more efficient transportation network. In addition, we work to safeguard the health, safety, and welfare of the County's residents, businesses, and visitors by ensuring that all traffic projects are in compliance with state and local requirements.

The goal of the Bob Sikes Toll Booth Facility is to maintain the traffic flow for a better commute onto the Pensacola Beach Island. To make the toll collection system a state-of-the-art toll facility with an automated billing process and cameras collecting data for violations and ease of billing.



PERFORMANCE MEASURES

	FY 2013/14	FY 2014/15	FY 2015/16	FY 2016/17
Performance Measures	Actual	Actual	Estimate	Estimate
Reported potholes patched within 48 hrs.	95%	95%	95%	95%
ROW mowing*, complete 4 cycles per year	60%	60%	60%	60%
Dirt road grading, complete route every 4 weeks	100%	100%	100%	100%
Holding pond mowing, complete 2 cycles per year	100%	100%	100%	100%
Street sweeping, complete 4 cycles per year**	80%	80%	80%	80%
Signs, inspect/repair all signs twice per year	100%	100%	100%	100%
Sidewalk maintenance (85 mi.), complete 4 cycles per year***	50%	65%	65%	65%
# of Fleet Repair/maintenance Work Orders	4976	4614	4726	4820
# of Fleet Preventive Maintenance Services	422	473	542	550
# of gallons of fuel delivered	1,805,045	1,768,538	1,701,852	1,700,000
# of reportable spills of fuel	0	0	0	0
# of gallons of lubricant delivered	5,200	5,500	5,700	5,900
# of reportable spills of lubricant	0	0	0	0
Maintain CIP budget within 10% - Engineering	100%	100%	100%	100%
Customer Service – Engineering	100%+	100%+	100%	100%
Minimum 4 community meetings per year - Eng	100%+	100%+	100%	100%
Minimum15 hrs training per year per PM - Eng	75%+	100%	100%	100%
ECAT Farebox Recovery Ratio	12%	12%	12%	12%
90% or more of the employees meet or exceed standards on performance evaluations - Traffic	90%	90%	90%	90%
Inspect all school zones annually - Traffic	90%	90%	90%	90%
Inspect all railroad crossings annually - Traffic	90%	90%	90%	90%
Attend two commissioner town hall meetings per year - Traffic	90%	90%	90%	90%
Conduct 125 surveys per year (to include boundary, topographic, specific purpose, sketch and description, and staking)	N/A	N/A	N/A	90%
\$500,000 in-house design work completed per year	N/A	N/A	N/A	90%
\$350,000 Bus Stop Amenities-Shelters/Benches	N/A	N/A	N/A	90%

Notes:

STATUTORY RESPONSIBILITIES

National Pollutant Discharge Elimination System (NPDES)

Manual on Uniform Traffic Control Devices (MUTCD)

Rule 62-620.200(1), Florida Administrative Code (F.A.C.), Rule 62-620.200(21), F.A.C.

Florida Statutes Chapters 62-761 and 62-762 F.A.C.

Federal Code of Regulations SARA Title III

Florida Statutes:

Chapter 163, pt II Local Government Comprehensive and land Development Regulation Act

Chapter 177 Land Boundaries Chapter 177.101 Vacation & Annulment of Plats S/D Land

Chapter 125.37 Exchange of County Property Chapter 286.23 Real Property Conveyed to Public Agency

Chapter 316 State Uniform Traffic Control Chapter 336 County Road System

Chapter 336.08 Relocation or Change of Roads (Vacations)

Chapter 471 Engineering Chapter 472 Land Surveying

Florida Administrative Code:

Chapter 5J-17, Board of Professional Surveyors and Mappers

Chapter 9J-5 Minimum Criteria for Review of Local Government Comprehensive Plan

^{*}ROW mowing figures reflected include the arterial and collector roads only. If smaller roads maintained in the districts are included, percentage would be less. The decrease in percentage for current and next FY reflects anticipated continuing loss of personnel/positions.

^{**}Street sweeping estimates for current and next FY reflect loss of personnel/positions, additional curb miles yearly, and aging sweepers with more downtime.

^{***}Sidewalk maintenance figures reflect loss of inmate crews in prior FYs and less than full staffing in current & next FY.



STATUTORY RESPONSIBILITIES

Escambia County Road Paving & Drainage Technical Specifications

Florida Statute Chapter 316.008(B),(F),(J) Determine/Designate/Coordinate Enforcement

Florida Statute Chapter 316.189 Determine / Designate / Coordinate Enforcement

Florida Statute Chapter 316.183 Determine / Designate / Coordinate Enforcement

Florida Statute Chapter 316.1895 Determine / Designate / Coordinate Enforcement

Florida Statute Chapter 316.008(A) Determine / Designate/Coordinate Enforcement

Florida Statute Chapter 316.1895 Determine/Maintain Inventory

Florida Statute Chapter 351.03 Determine / Maintain Inventory

Florida Statute Chapter 316.008(D),(I) Determine/Designate

Florida Statute Chapter 316.008(L) Determine/Designate/Maintain

Florida Statute Chapter 316.008(N),(I) Determine/Designate/Coordinate Enforcement Florida Statute Chapter 316.077 Determine/Coordinate Mitigation

Escambia County Comprehensive Plan-Mass Transit Element Section 8.03

Florida Public Transit Act-Florida Statute 341.011-341.061

Transportation Services (Transportation Disadvantaged)-Florida Statute 427-011-427017

Florida Statute Chapter 338.161 Electronic Toll Collections

Florida Statute Chapter 338.155 Payment of Tolls

Florida Statute Chapter 316.640 Enforcement of Traffic Laws

Florida Statute Chapter 316.1001 Payment of Tolls/Penalties

Florida Statute Chapter 318.18 Amount of Penalties

ADVISORY BOARD

Mass Transit Advisory Committee (MTAC)

Escambia County Disability Awareness Committee (ECDAC)

Professional Advisory Committee to Land Development Code Standards

BENCHMARKING

Benchmark Data	Escambia County	Benchmark
ROW Mowing	.74 man hours/acres	.65 man hours/acres
Pothole Patching*	9.286 man hours/ton	7.497 man hours/ton
Sign Maintenance (ground signs 30 sq. ft. or less)	.472 man hours/sign	.595 man hours/sign
Hourly shop rate for Fleet Maintenance	\$52.00	\$72.64 (avg)
Percent of available hours billed for Fleet Maintenance (avg)	67%	74.49% (avg)
# of gallons of fuel managed (avg)	1,768,538	1,803,738 (avg)
# of gallons of lubricant managed (avg)	5,500	3,900
NPDES - notices of violation during construction	0	0
Resurfacing cost per mile	\$136,000	\$352,800
Maintain traffic signals, school and warning beacons	365	1,250 hours/annual
Neighborhood Enhancement projects per year	5	1
New signal, school and/or warning beacon installations per year	30	15
Formal traffic studies per year	12	3
Maintain Street and Navigation Lighting (units)	615	100 hours/annual

Benchmark Sources:

Fleet: Shop rate—Lake County, FI \$ 68.00, Leon County FI, \$78.00 Okaloosa County \$ 71.92 (avg)

Billable hours: Ref. Florida Benchmarking Consortium 2012-13; 11 Florida Counties reporting

Fuel: Ref. Florida Benchmarking Consortium 2012-13; 13 Florida Counties reporting

Engineering – FDEP, FDOT

City of Pensacola

Florida Department of Transportation (FDOT) Maintenance Management Systems Manual

*FDOT utilizes "throw and go" for hand patching. Escambia County utilizes saw cut and hand tamp methods, which is more time-consuming

Fuel: Leon County, adopted budget FY2014 Public Works, Fleet Maintenance

Engineering - FDEP, FDOT

City of Pensacola

Florida Department of Transportation (FDOT) Maintenance Management Systems Manual

*FDOT utilizes "throw and go" for hand patching. Escambia County utilizes saw cut and hand tamp methods, which is more time-consuming





SIGNIFICANT CHANGES FOR FY 2016-2017

In the Public Works Roads/Fleet Division, enhancement of fleet tracking/utilization across the County fleet is expected, due to implementation of GPS monitoring mid-fiscal year of 2016.

In Engineering, it is anticipated that there will be an increase in the number of Construction projects resulting from the April 2014 flooding, FEMA, HMGP, NRCS, RESTORE Act and NRDA without an increase in the number of positions. All projects are available for review in the Engineering Quarterly Workload Report (April 2016) and http://www.myescambia.com/projects.

FEMA/NRCS/HMGP/FHWA projects: Of 182 April 2014 Storm related projects, 150 have been completed and the remaining 32 will be completed before the end of 2017.

LOST projects: 98 projects that are actively ongoing in various stages of design and construction.

As Traffic continues to manage Transit, we look forward to implementing the Comprehensive Operational Analysis (COA) to guide us in the updating (technology) and modification of the route system. This will increase efficiency, user-friendliness, and ride-ability. The enhancement of Bus Stop Amenities will continue to move forward. Traffic is also looking to continue the implementation of an ITS/ATMS System in Escambia County which will give enhanced efficiency with our signal system and afford better oversight of its functionality.

The Toll Booth Facility will be purchasing and installing new state-of-the-art tolling software and equipment. This will require extensive training in operating the new system, billing for the collections of all revenues, use of the camera system and sending out tolling violation citations.

	STAFFING A	ALLOCATION			
Position Classification	Pay <u>Grade</u>	2014-15 <u>Authorized</u>	2015-16 Authorized	2016-17 <u>Adopted</u>	
Public Works Administration					
Accounting Manager Accounting Technician Administrative Assistant Department Director III Directors Aide TOTAL	C51 B21 B22 E83 B32	1 2 1 1 1 6	1 2 1 1 1 1	1 2 1 1 1 	
Engineering					
Administrative Assistant County Surveyor Engineering Program Coordinator Engineering Specialist Engineering Technician Real Estate Acquisition Manager Real Estate Acquisition Technician	B22 C42 C42 B23 B22 C41 B21	1 1 1 2 5 1	1 0 1 0 1 1	1 0 1 0 1 1	
TOTAL		12	5	5	





ST	AFFING A	LLOCATION		
Position Classification	Pay <u>Grade</u>	2014-15 <u>Authorized</u>	2015-16 <u>Authorized</u>	2016-17 Adopted
Transportation and Drainage LOST				
Construction Inspector Construction Manager Deputy Division Manager Division Manager Engineering Manager (Environmental Quality) Engineering Project Coordinator Engineering Technician Senior Engineering Project Coordinator Stormwater Manager	B21 C51 D61 D63 C52 C41 B22 C43 C52	1 1 1 1 1 4 2 2	1 1 1 0 4 2 2	1 1 1 0 4 1 2
TOTAL		13	13	12
Road Administration				
Accountant Branch Director Directors' Aide Human Resource Associate I Storekeeper/Warehouse Supervisor	C42 E81 B32 B21 B22	1 1 1 1	1 1 1 1	1 1 1 1
TOTAL		5	5	5
Road Maintenance*				
Equipment Operator II Equipment Operator II (Term) Equipment Operator III Equipment Operator IV Field Supervisor Program Manager Road Construction Specialist Senior Office Support Assistant	B21 B21 B22 B23 B32 C51 B22 A12	39 5 24 16 7 3 2	39 5 24 16 7 3 2	39 5 22 16 7 3 2
TOTAL		98	98	96
Road Maintenance/Holding Ponds				
Equipment Operator II Equipment Operator III Equipment Operator IV Field Supervisor	B21 B22 B23 B32	8 6 2 2	8 6 2 2	8 6 2 2
TOTAL		18	18	18
Road Maintenance/Sign Maintenance				
Field Supervisor Road Construction Specialist	B32 B22	1 6	1 6	1 6
TOTAL		7	7	7
*Division includes approximately 14 Seasonal Equipment Op-	erator I positio	ns		



	STAFFING A	LLOCATION			
Position Classification	Pay <u>Grade</u>	2014-15 Authorized	2015-16 Authorized	2016-17 Adopted	
Fleet Maintenance					
Division Manager Fleet Maintenance Specialist Fleet Maintenance Supervisor Fleet Maintenance Technician Fleet Maintenance Worker Lead Fleet Maintenance Technician Lead Power Equipment Technician Office Support Assistant Power Equipment Technician Senior Office Support Assistant Storekeeper/Warehouse Technician	D63 B23 B31 B22 A12 B23 B23 A11 B21 A12 A13	1 1 1 11 2 3 0 1 1 1	1 1 1 11 2 3 1 1 1 1 3	1 1 1 11 2 3 1 1 1 1 3	
TOTAL		26	26	26	
<u>Fuel</u>					
Equipment Operator III Fuel Distribution Assistant Fuel Distribution Supervisor Fuel Distribution Supervisor	B22 A12 B21 B31	0 1 1 0	0 1 0 1	2 1 0 1	
TOTAL		2		4	
Santa Rosa Island Public Works					
Administrative Assistant Equipment Operator I Field Supervisor Fleet Maintenance Supervisor Fleet Maintenance Technician Lead Maintenance Technician Maintenance Technician Maintenance Worker Program Manager	B22 A12 B32 B31 B22 B23 B22 B21 C43	0 0 0 0 0 0 0	2 5 2 1 1 4 1 7	2 5 2 1 1 4 1 7	
TOTAL		0	24	24	





	STAFFING A	ALLOCATION			
		2014-15	2015-16	2016-17	
Position Classification	Pay <u>Grade</u>	Authorized	<u>Authorized</u>	Adopted	
Transportation and Traffic					
Administrative Supervisor Branch Director ¹ County Surveyor County Surveyor Director's Aide Division Manager Engineering Specialist ² Engineering Specialist-Signal ³ Engineering Technician Engineering Technician-Signal ³ Program Manager ⁴	B31 E81 C43 C53 B32 D63 B23 B23 B22 B22	1 0 0 0 0 1 4 0 3 0	0 1 1 0 1 0 5 0 7 0	0 1 0 1 1 0 5 1 7	
Senior Office Support Assistant Traffic Signalization Engineer	A12 D62	1 1	1 1	1 1	
TOTAL		12	17	20	
Bob Sikes Toll Bridge Administration					
Administrative Assistant ⁵ Division Manager Program Manager Transportation & Traffic Ops Mgr ⁵ TOTAL	B22 D63 C51 D63	1 0 1 0	1 1 0 0 0	1 0 0 1 1 2	
Design Team LOST					
Engineer Engineering Specialist ⁶ Lead Drafter/Eng Project Coordinator Program Manager Program Manager - Design	C42 B23 C41 C51 C51	0 0 0 0	1 1 1 1 0	1 1 1 0 1	
TOTAL		0	4	4	

TOTAL DEPARTMENT

¹Branch Director salary split 50% Transportation & Traffic & 50% Design Team LOST
²One Engineering Specialist salary split 50% Transportation & Traffic & 50% T&D LOST
³Positions funded by Florida Department of Transportation
⁴Program Manager salary split 50% Transportation & Traffic & 50% T&D LOST
⁵Salary split 70% Bob Sikes Toll Bridge Admin & 30% Transportation & Drainage LOST
⁶Engineering Specialist salary split 75% Design Team & 25% Transportation & Traffic

FUND: Transportation Trust DEPARTMENT: Public Works FUNCTION: Transportation DIVISION: Administration ACTIVITY: Road & Street Facilities COST CENTER: Administration



Account	Title		Actual FY 14-15	Adopted FY 15-16	Proposed FY 16-17	Adopted FY 16-17
51101	Executive Salaries	\$	0 \$	0 \$	0 \$	0
51201	Regular Salaries & Wages		371,223	399,859	348,940	348,940
51301	Other Salaries & Wages		0	0	0	0
51401	Overtime		0	0	0	0
51501	Special pay		4,800	4,800	4,800	4,800
52101	FICA Taxes		27,603	30,956	27,062	27,062
52201	Retirement Contributions		46,119	51,078	43,988	43,988
52301	Life & Health Insurance		49,526	54,000	54,000	54,000
52401	Workers' Compensation		940	1,014	896	896
52501	Unemployment Compensation PERSONNEL COSTS	_	500,212	<u>0</u> 541,707	479,686	479,686
53101	Professional Services		0	0	0	0
53201	Accounting & Auditing		0	0	0	0
53301	Court Reporter Services		0	0	0	0
53401	Other Contractual Services		0	8,750	0	0
53501	Investigations		0	0	0	0
53601	Pension Benefits		0	0	0	0
54001	Travel & Per Diem		2,876	6,500	6,500	6,500
54101	Communications		385	3,000	3,000	3,000
54201	Postage and Freight		0	500	500	500
54301	Utility Services		0	0	0	0
54401	Rentals & Leases		0	0	0	0
54501	Insurance		0	0	0	0
54601	Repair & Maintenance Services		3,615	4,600	4,600	4,600
54701	Printing & Binding		99	0	0	0
54801	Promotional Activities		0	0	0	0
54901	Other Current Charges & Obligations		9,245	8,000	8,000	8,000
54931	Host Ordinance		0	100	100	100
55101	Office Supplies		4,483	5,000	5,000	5,000
55201	Operating Supplies		5,861 0	3,100	3,100 0	3,100
55301 55401	Road Materials & Supplies		1,903	1 000	1,000	0 1,000
55501	Books, Publications, Subscriptions & Memberships Training & Registration		795	1,000 1,000	1,000	1,000
55801	Bad Debt		795	0	0	1,000
55901	Depreciation		0	0	0	0
33301	OPERATING COSTS		29,261	41,550	32,800	32,800
56101	Land		0	0	0	0
56201	Buildings		0	0	0	0
56301	Improvements Other Than Buildings		0	0	0	0
56401	Machinery & Equipment		0	0	0	0
56501	Construction in Progress		0	0	0	0
56601	Books, Publications & Library Materials		0	0	0	0
	CAPITAL OUTLAY		0	0	0	0
57101	Principal		0	0	0	0
57201	Interest		0	0	0	0
57301	Other Debt Service Costs		0	0	0	0
	DEBT SERVICE		0	0	0	0
58101	Aids to Governmental Agencies		0	0	0	0
58201	Aids to Private Organizations		0	0	0	0
58301	Other Grants and Aids		0	0	0	0
00001	GRANTS AND AIDS		0	0	0	0
			_		_	
59101	Transfers		0	0	0	0
59801	Reserves		0 0	0 -	0 -	0
	NON-OPERATING COSTS		U	Ü	U	0
	TOTAL BUDGET	\$	529,473 \$	583,257 \$	512,486 \$	512,486
	RESOURCES					
	Transportation Trust Poyers	¢	E20 472 6	E00 0E7 A	E10 400 ft	E40 400
	Transportation Trust Revenues	\$	529,473 \$	583,257 \$	512,486 \$	512,486
	Fund Balance		0	0	0	0
	TOTAL REVENUES	\$	529,473 \$	583,257 \$	512,486 \$	512,486

DEPARTMENT: Public Works
DIVISION: Engineering
COST CENTER: Engineering/Infrastructure FUND: Transportation Trust FUNCTION: Transportation ACTIVITY: Road & Street Facilities



Account	Title		Actual FY 14-15	Adopted FY 15-16	Proposed FY 16-17	Adopted FY 16-17
51101	Executive Salaries	\$	0 \$	0 \$	0 \$	0
51201	Regular Salaries & Wages	•	339,819	237,298	247,485	247,485
51301	Other Salaries & Wages		0	0	0	0
51401	Overtime		0	0	0	0
51501	Special pay		0	0	0	0
52101	FICA Taxes		24,636	18,153	18,933	18,933
52201	Retirement Contributions		26,874	19,549	22,116	22,116
52301	Life & Health Insurance		68,026	45,000	45,000	45,000
52401	Workers' Compensation		5,484	5,210	2,878	2,878
52501	Unemployment Compensation	_	0	0	0	0
	PERSONNEL COSTS		464,838	325,210	336,412	336,412
53101	Professional Services		0	0	0	0
53201	Accounting & Auditing		0	0	0	0
53301	Court Reporter Services		0	0	0	0
53401	Other Contractual Services		2,700	0	0	0
53501	Investigations		0	0 0	0	0
53601 54001	Pension Benefits		0 737	2,000	2,000	2 000
54101	Travel & Per Diem			,	,	2,000
54101	Communications Postage and Freight		12,287 0	11,500 0	11,500 0	11,500 0
54301	Utility Services		741	1,200	1,200	1,200
54401	Rentals & Leases		1,846	1,759	1,759	1,759
54501	Insurance		11,006	9,910	9,910	9,910
54601	Repair & Maintenance Services		49,647	69,283	69,283	69,283
54701	Printing & Binding		0	0	0	0
54801	Promotional Activities		0	0	0	0
54901	Other Current Charges & Obligations		3,114	0	0	0
54931	Host Ordinance Items		0	0	0	0
55101	Office Supplies		0	0	0	0
55201	Operating Supplies		25,736	22,000	22,000	22,000
55301	Road Materials & Supplies		0	0	0	0
55401	Books, Publications, Subscriptions & Memberships		318	1,000	1,000	1,000
55501	Training & Registration		5,694	11,280	11,280	11,280
55801	Bad Debt		0	0	0	0
55901	Depreciation	_	0	0	0	0
	OPERATING COSTS		113,825	129,932	129,932	129,932
56101	Land		0	0	0	0
56201	Buildings		0	0	0	0
56301	Improvements Other Than Buildings		0	0	0	0
56401	Machinery & Equipment		5,344	0	0	0
56501	Construction in Progress		0	0	0	0
56601	Books, Publications & Library Materials	-	0	0 0	0 -	0
	CAPITAL OUTLAY		5,344	U	U	U
57101	Principal		0	0	0	0
57201	Interest		0	0	0	0
57301	Other Debt Service Costs	_	0	0	0	0
	DEBT SERVICE		0	0	0	0
58101	Aids to Governmental Agencies		0	0	0	0
58201	Aids to Private Organizations		0	0	0	0
58301	Other Grants and Aids		0	0	0	0
	GRANTS AND AIDS	_	0	0	0	0
59101	Transfers		0	0	0	0
59801	Reserves		0	0	0	0
	NON-OPERATING COSTS	_	0	0	0	0
	TOTAL BUDGET	\$_	584,007 \$	455,142 \$	466,344 \$	466,344
	RESOURCES					
	Transportation Trust Revenues Local Option Sales Tax II	\$	584,007 \$ 0	455,142 \$ 0	466,344 \$ 0	466,344 0
	TOTAL REVENUES	\$	584,007 \$	455,142 \$	466,344 \$	466,344
	-	-		<u> </u>		

Master Drainage Basin Fund

FUND: Master Drainage Basin F FUNCTION: Transportation ACTIVITY: Road & Street Facilities DIVISION: Engineering
COST CENTER: Master Drainage Basin Funds

DEPARTMENT:

Public Works



Account	_Title		Actual FY 14-15	Adopted FY 15-16	Proposed FY 16-17	Adopted FY 16-17
51101	Executive Salaries	\$	0 \$	0 \$	0 \$	0
51201	Regular Salaries & Wages	•	0	0	0	0
51301	Other Salaries & Wages		0	0	0	0
51401	Overtime		0	0	0	0
51501	Special pay		0	0	0	0
52101	FICA Taxes		0	0	0	0
52201	Retirement Contributions		0	0	0	0
52301	Life & Health Insurance		0	0	0	0
52401	Workers' Compensation		0	0	0	0
52501	Unemployment Compensation		0	0	0	0
02001	PERSONNEL COSTS	-	0	0	0	0
53101	Professional Services		0	0	0	0
53201	Accounting & Auditing		0	0	0	0
53301	Court Reporter Services		0	0	0	0
53401	Other Contractual Services		0	0	0	0
53501	Investigations		0	0	0	0
53601	Pension Benefits		0	0	0	0
54001	Travel & Per Diem		0	0	0	0
54101	Communications		0	0	0	0
54201	Postage & Freight		0	0	0	0
54301	Utility Services		0	0	0	0
54401	Rentals & Leases		0	0	0	0
54501	Insurance		0	0	0	0
54601	Repair & Maintenance Services		6,645	0	0	0
54701	Printing & Binding		0	0	0	0
54801	Promotional Activities		0	0	0	0
54901	Other Current Charges & Obligations		3,024	3,774	5,247	5,247
55101	Office Supplies		0	0	0	0,2
55201	Operating Supplies		0	0	0	0
55301	Road Materials & Supplies		0	0	0	0
55401	Books, Publications, Subscriptions & Memberships		0	0	0	0
55501	Training & Registrations		0	0	0	0
55801	Bad Debt		0	0	0	0
55901	Depreciation	_	0	0	0	0
	OPERATING COSTS		9,669	3,774	5,247	5,247
56101	Land		650	0	0	0
56201	Buildings		0	0	0	0
56301	Improvements Other Than Buildings		138,522	67,902	94,406	94,406
56359	IOB-YrEnd		11,205	0	0	0
56401	Machinery & Equipment		11,175	0	0	0
56501	Construction in Progress		0	0	0	0
56601	Books, Publications & Library Materials		0	0	0	0
	CAPITAL OUTLAY	_	161,552	67,902	94,406	94,406
				,	,	,
57101	Principal		0	0	0	0
57201	Interest		0	0	0	0
57301	Other Debt Service Costs		0	0	0	0
	DEBT SERVICE		0	0	0	0
58101	Aids to Governmental Agencies		0	0	0	0
58201	Aids to Private Organizations		0	0	0	0
58301	Other Grants and Aids		0	0	0	0
30301	GRANTS AND AIDS	_			0	0
	GIVANTO AND AIDO		O	U	O	U
59101	Transfers		0	0	0	0
59801	Reserves		0	0	0	0
33001	NON-OPERATING COSTS	_				0
	NON-OFERATING COSTS		U	U	U	U
	TOTAL BUDGET	\$	171,221 \$	71,676_\$	99,653 \$	99,653
	RESOURCES					
	Interest	ø	2.4	0.0	2.5	^
	Interest	\$	0 \$	0 \$	0 \$	0
	City of Pensacola NPDES Contribution		0	0 75 450	0	0
	Drainage Fees		127,555	75,450	104,900	104,900
	Less: 5% Receipts		0	(3,774)	(5,247)	(5,247)
	Fund Balance	. —	43,666	0	0	0
	TOTAL REVENUES	\$	171,221 \$	71,676 \$	99,653 \$	99,653

FUND: Local Option Sales Tax III
FUNCTION: Transportation
ACTIVITY: Road & Street Facilities DEPARTMENT: Public Works
DIVISION: Engineering
COST CENTER: Transportation & Drainage LOST III



Account	Title		Actual FY 14-15	Adopted FY 15-16	Proposed FY 16-17	Adopted FY 16-17
54404	For earlier Ordering	Φ.	ο Φ	0.0	ο Φ	0
51101 51201	Executive Salaries Regular Salaries & Wages	\$	0 \$ 600,539	0 \$ 722,588	0 \$ 743,416	0 743.416
51301	Other Salaries & Wages		000,559	722,366	743,416	743,416
51401	Overtime		0	0	0	0
51501	Special pay		0	0	0	0
52101	FICA Taxes		44,284	55,279	56,869	56,869
52201	Retirement Contributions		43,471	52,459	55,904	55,904
52301	Life & Health Insurance		91,147	119,700	119,700	119,700
52401	Workers' Compensation		17,545	16,801	18,428	18,428
52501	Unemployment Compensation		0	0	0	0
	PERSONNEL COSTS	_	796,986	966,827	994,317	994,317
53101	Professional Services		0	0	0	0
53201	Accounting & Auditing		0	0	0	0
53301	Court Reporter Services		0	0	0	0
53401	Other Contractual Services		0	0	0	0
53501 53601	Investigations Pension Benefits		0 0	0	0 0	0
54001	Travel & Per Diem		0	0	0	0
54101	Communications		0	0	0	0
54201	Postage & Freight		0	0	0	0
54301	Utility Services		0	0	0	0
54401	Rentals & Leases		0	0	0	0
54501	Insurance		0	0	0	0
54601	Repair & Maintenance Services		0	0	0	0
54701	Printing & Binding		0	0	0	0
54801	Promotional Activities		0	0	0	0
54901	Other Current Charges & Obligations		0	0	0	0
55101	Office Supplies		0	0	0	0
55201	Operating Supplies		0	0	0	0
55301	Road Materials & Supplies		0	0	0	0
55401	Books, Publications, Subscriptions & Memberships		0	0	0	0
55801	Bad Debt		0	0	0	0
55901	Depreciation OPERATING COSTS	-	0 -	0 -	0 -	0
56101	Land		390,681	0	0	0
56201	Buildings		0	0	0	0
56301	Improvements Other Than Buildings		14,149,009	24,166,787	18,632,841	18,632,841
56401	Machinery & Equipment		19,500	0	0	0
56501	Construction in Progress		0	0	0	0
56601	Books, Publications & Library Materials		0	0	0	0
	CAPITAL OUTLAY	_	14,559,190	24,166,787	18,632,841	18,632,841
57101	Principal		0	0	0	0
57201	Interest		0	0	0	0
57301	Other Debt Service Costs	_	0 -	0 -	0 -	0
	DEBT SERVICE		0	0	0	0
58101	Aids to Governmental Agencies		90,000	0	0	0
58201	Aids to Private Organizations		0	0	0	0
58301	Other Grants and Aids	_	0	0	0	0
	GRANTS AND AIDS		90,000	0	0	0
59101	Transfers		0	0	0	0
59801	Reserves		0	0	0	0
	NON-OPERATING COSTS		0	0	0	0
	TOTAL BUDGET	\$_	15,446,176 \$	25,133,614 \$	19,627,158 \$	19,627,158
	RESOURCES					
	Interest	\$	0 \$	0 \$	0 \$	0
	Local Option Sales Tax III	Ψ	15,446,176	25,133,614	19,627,158	19,627,158
	TOTAL REVENUES	\$	15,446,176 \$	25,133,614 \$	19,627,158 \$	19,627,158
		-	-, -,	-,,	-,- ·,· •	.,,

FUND: Transportation Trust DEPARTMENT: Public Works FUNCTION: Transportation DIVISION: Road Division ACTIVITY: Road & Street Facilities COST CENTER: Administration



Account	Title	_	Actual FY 14-15	Adopted FY 15-16	Proposed FY 16-17	Adopted FY 16-17
51101	Executive Salaries	\$	0 \$	0 \$	0 \$	0
51201	Regular Salaries & Wages		274,594	272,462	280,622	280,622
51301 51401	Other Salaries & Wages Overtime		0 0	0	0	0
51501	Special pay		4,800	4,800	4,800	4,800
52101	FICA Taxes		21,087	21,210	21,834	21,834
52201	Retirement Contributions		33,554	34,313	36,133	36,133
52301	Life & Health Insurance		21,002	45,000	45,000	45,000
52401	Workers' Compensation		700	695	722	722
52501	Unemployment Compensation PERSONNEL COSTS		355,737	378,480	389,111	0 389,111
53101	Professional Services		0	0	0	0
53201	Accounting & Auditing		0	0	0	0
53301	Court Reporter Services		0	0	0	0
53401	Other Contractual Services		12,309	15,000	15,000	15,000
53501	Investigations		0	0	0	0
53601	Pension Benefits		0	0	0	0
54001	Travel & Per Diem		581	2,800	2,800	2,800
54101	Communications		50,689	45,000	70,000	70,000
54201	Postage & Freight		78	500	500	500
54301	Utility Services		0	0	0	0
54401	Rentals & Leases		0	0	0	0
54501	Insurance		0	0	0	0
54601	Repair & Maintenance Services		1,203	3,522	3,522	3,522
54701 54801	Printing & Binding Promotional Activities		0 0	0	0	0
54801 54901	Other Current Charges & Obligations		0	0	0	0
54931	Host Ordinance		0	0	0	0
55101	Office Supplies		1,789	3,000	3,000	3,000
55201	Operating Supplies		8,031	13,000	13,000	13,000
55204	Fuel		0	0	0	0
55301	Road Materials & Supplies		0	0	0	0
55401	Books, Publications, Subscriptions & Memberships		2,785	1,000	1,000	1,000
55501	Training & Registration		0	0	0	0
55801	Bad Debt		0	0	0	0
55901	Depreciation		0	0	0	0
	OPERATING COSTS		77,465	83,822	108,822	108,822
56101 56201	Land Buildings		0	0 0	0 0	0
56301	Improvements Other Than Buildings		0	0	0	0
56401	Machinery & Equipment		15,333	0	0	0
56501	Construction in Progress		0	0	0	0
56601	Books, Publications & Library Materials		0	0	0	0
56801	Intangible Assets		0	0	0	0
	CAPITAL OUTLAY		15,333	0	0	0
57101	Principal		0	0	0	0
57201	Interest		0	0	0	0
57301	Other Debt Service Costs DEBT SERVICE		0 0	0 0	0 0	0
58101	Aids to Governmental Agencies		0	0	0	0
58201	Aids to Governmental Agencies Aids to Private Organizations		0	0	0	0
58301	Other Grants and Aids		0	0	0	0
	GRANTS AND AIDS		0	0	0	0
59101	Transfers		0	0	0	0
59801	Reserves		0 _	0	0	0
	NON-OPERATING COSTS		0	0	0	0
	TOTAL BUDGET	\$	448,534 \$	462,302 \$	497,933 \$	497,933
	RESOURCES					
	Transportation Trust Revenues	\$	448,534 \$	462,302 \$	497,933 \$	497,933
	TOTAL REVENUES	\$	448,534 \$	462,302 \$	497,933 \$	497,933

FUND: Transportation Trust DEPARTMENT: Public Works
FUNCTION: Transportation DIVISION: Road Division
ACTIVITY: Road & Street Facilities COST CENTER: Road Maintenance



51101 Executive Salaries \$ 0 \$ 51201 Regular Salaries & Wages 3,259,961 3,279,3 51301 Other Salaries & Wages 1,200 134,6	134,627 134,627 134,627 1300 50,000 50,000
51201 Regular Salaries & Wages 3,259,961 3,279,3 51301 Other Salaries & Wages 1,200 134,6	43 3,330,024 3,330,024 27 134,627 134,627 00 50,000 50,000
51301 Other Salaries & Wages 1,200 134,6	134,627 134,627 134,627 134,627 50,000 50,000
· · · · · · · · · · · · · · · · · · ·	50,000 50,000
51401 Overtime 60,475 50,0	
51501 Special Pay 0 4,2	
52101 FICA Taxes 236,338 265,3	
52201 Retirement Contributions 250,408 270,0	
52301 Life & Health Insurance 1,049,489 882,0	00 864,000 864,000
52401 Workers' Compensation 391,655 343,7	45 392,468 392,468
52501 Unemployment Compensation 0 PERSONNEL COSTS 5,249,526 5,229,3	$\frac{0}{170}$ $\frac{0}{5,328,139}$ $\frac{0}{5,328,139}$
53101 Professional Services 0	0 0 0
53201 Accounting & Auditing 0	0 0 0
53301 Court Reporter Services 0	0 0 0
53401 Other Contractual Services 6,870 7,0	15,750
53501 Investigations 0	0 0 0
53601 Pension Benefits 0	0 0 0
54001 Travel & Per Diem 0 2,5	
54101 Communications 0 1,1	
	00 100 100
54301 Utility Services 148,669 148,0	
54401 Rentals & Leases 23,171 25,0	
54501 Insurance 430,112 498,2	-,
·	
, ,	
54901 Other Current Charges & Obligations 20,059 10,0	·
54931 Host Ordinance 0	0 0 0
55101 Office Supplies 0	0 0 0
55201 Operating Supplies 126,083 150,0	
55204 Fuel 711,386 1,077,0	
55301 Road Materials & Supplies 337,923 245,0	
55401 Books, Publications, Subscriptions & Memberships 1,463	0 0 0
55501 Training & Registration 2,346 5,0	
55801 Bad Debt 0	0 0 0
55901 Depreciation 0 OPERATING COSTS 1,827,526 2,174,9	$ \begin{array}{c c} 0 & 0 & 0 \\ \hline 50 & 2,133,596 & 2,133,596 \\ \end{array} $
50104	
56101 Land 0	0 0
56201 Buildings 0	0 0
56301 Improvements Other Than Buildings 0	0 0 0
56401 Machinery & Equipment 0	0 0 0
56501 Construction in Progress 0	0 0 0
56601 Books, Publications & Library Materials0	0 0
CAPITAL OUTLAY 0	0 0 0
57101 Principal 0	0 0 0
57201 Interest 0	0 0 0
57301 Other Debt Service Costs	0 0 0
DEBT SERVICE 0	0 0 0
58101 Aids to Governmental Agencies 0	0 0 0
58201 Aids to Private Organizations 0	0 0 0
58301 Other Grants and Aids 0	0 0 0
GRANTS AND AIDS 0	$\frac{0}{0}$ $\frac{0}{0}$ $\frac{0}{0}$
59101 Transfers 0	0 0 0
59801 Reserves 0	0 0 0
NON-OPERATING COSTS 0	0 0
No. C.	ů ů
TOTAL BUDGET \$\$	<u>\$ 7,461,735</u> \$ <u>7,461,735</u>
RESOURCES	
Transportation Trust Revenues \$ 7,077,052 \$ 7,404,3	20 \$ 7,461,735 \$ 7,461,735
TOTAL REVENUES \$\frac{7,077,052}{2} \\$\frac{7,404,3}{2}	\$ 7,461,735 \$ 7,461,735

FUND: Transportation Trust DEPARTMENT: Public Works
FUNCTION: Transportation DIVISION: Road Division
ACTIVITY: Road & Street Facilities COST CENTER: Holding Ponds



Account	Title		Actual FY 14-15	Adopted FY 15-16	Proposed FY 16-17	Adopted FY 16-17
51101	Executive Salaries	\$	0 \$	0 \$	0 \$	0
51201	Regular Salaries & Wages		586,298	602,069	616,992	616,992
51301	Other Salaries & Wages		0	0	7,159	7,159
51401	Overtime		0	0	0	0
51501	Special pay		0	0	0	0
52101	FICA Taxes		42,586	46,060	47,745	47,745
52201	Retirement Contributions		44,793	45,700	48,796	48,796
52301	Life & Health Insurance		164,001	162,000	162,000	162,000
52401	Workers' Compensation Unemployment Compensation		68,204	60,475	70,581	70,581
52501	PERSONNEL COSTS		905,881	916,304	953,273	953,273
53101	Professional Services		0	0	0	0
53201	Accounting & Auditing		0	0	0	0
53301	Court Reporter Services		0	0	0	0
53401	Other Contractual Services		0	0	0	0
53501	Investigations		0	0	0	0
53601	Pension Benefits		0	0	0	0
54001	Travel & Per Diem		0	0	0	0
54101	Communications		0	0	0	0
54201	Postage & Freight		0	0	0	0
54301	Utility Services		0	0	0	0
54401	Rentals & Leases		0	1,000	1,000	1,000
54501	Insurance		0	0	0	0
54601	Repair & Maintenance Services		3,560	10,000	10,000	10,000
54701	Printing & Binding		0	0	0	0
54801	Promotional Activities		0	0	0	0
54901 54931	Other Current Charges & Obligations Host Ordinance		0	0	0 0	0
55101	Office Supplies		0	0	0	0
55201	Operating Supplies		46,700	65,000	65,000	65,000
55204	Fuel		40,700	05,000	05,000	05,000
55301	Road Materials & Supplies		0	0	0	0
55401	Books, Publications, Subscriptions & Memberships		0	0	0	0
55501	Training & Registration		0	0	0	0
55801	Bad Debt		0	0	0	0
55901	Depreciation		0	0	0	0
	OPERATING COSTS		50,260	76,000	76,000	76,000
56101	Land		0	0	0	0
56201	Buildings		0	0	0	0
56301	Improvements Other Than Buildings		0	0	0	0
56401	Machinery & Equipment		15,997	0	0	0
56501	Construction in Progress		0	0	0	0
56601	Books, Publications & Library Materials		0	0	0	0
	CAPITAL OUTLAY		15,997	0	0	0
57101	Principal		0	0	0	0
57201	Interest		0	0	0	0
57301	Other Debt Service Costs		0	0	0	0
	DEBT SERVICE		0	0	0	0
E0101	Aida ta Cayaramantal Aganaiga		0	0	0	0
58101	Aids to Governmental Agencies		0	0	0	0
58201 58301	Aids to Private Organizations Other Grants and Aids		0	0	0	0
36301	GRANTS AND AIDS					0
			· ·	ŭ	ŭ	ŭ
59101	Transfers		0	0	0	0
59801	Reserves		0	0	0	0
	NON-OPERATING COSTS		0	0	0	0
	TOTAL BUDGET	\$	972,138 \$	992,304 \$	1,029,273 \$	1.029.273
		Ť <u></u>	Ψ		., <u></u> ψ	,,,,,,,,,,,,,,,,,,,,,,,,,,,,,,,,,,,,,,,
	RESOURCES					
	Transportation Trust Revenues	\$	972,138 \$	992,304 \$	1,029,273 \$	1,029,273
	TOTAL REVENUES	\$	972,138 \$	992,304 \$	1,029,273 \$	1,029,273

FUND: Transportation Trust DEPARTMENT: Public Works
FUNCTION: Transportation DIVISION: Road Division
ACTIVITY: Road & Street Facilities COST CENTER: Sign Maintenance



Account	Title		Actual FY 14-15	Adopted FY 15-16	Proposed FY 16-17	Adopted FY 16-17
51101	Executive Salaries	\$	0 \$	0 \$	0 \$	0
51201	Regular Salaries & Wages		261,942	277,079	246,213	246,213
51301	Other Salaries & Wages		0	0	0	0
51401	Overtime		0	0	0	0
51501	Special pay		0	0	0	0
52101	FICA Taxes		18,893	21,197	18,834	18,834
52201 52301	Retirement Contributions Life & Health Insurance		23,608 58,876	27,547 63,000	20,413 63,000	20,413 63,000
52401	Workers' Compensation		31,894	27,834	27,842	27,842
52501	Unemployment Compensation		0	0	0	0
	PERSONNEL COSTS	_	395,214	416,657	376,302	376,302
53101	Professional Services		0	0	0	0
53201	Accounting & Auditing		0	0	0	0
53301	Court Reporter Services		0	0	0	0
53401	Other Contractual Services		0	0	0	0
53501	Investigations		0	0	0	0
53601	Pension Benefits		0	0	0	0
54001	Travel & Per Diem		0	0	0	0
54101	Communications		0	0	0	0
54201	Postage & Freight		0	0	0	0
54301 54401	Utility Services Rentals & Leases		0 9,490	0 4.500	0 4.500	0 4 500
54501	Insurance		9,490	4,500 0	4,500 0	4,500 0
54601	Repair & Maintenance Services		0	0	0	0
54701	Printing & Binding		0	0	0	0
54801	Promotional Activities		0	0	0	0
54901	Other Current Charges & Obligations		0	0	0	0
54931	Host Ordinance		0	0	0	0
55101	Office Supplies		0	0	0	0
55201	Operating Supplies		56,973	90,000	90,000	90,000
55204	Fuel		0	0	0	0
55301	Road Materials & Supplies		0	0	0	0
55401	Books, Publications, Subscriptions & Memberships		0	0	0	0
55501	Training & Registration		0	0	0	0
55801	Bad Debt		0	0	0	0
55901	Depreciation		0	0	0	0
	OPERATING COSTS		66,463	94,500	94,500	94,500
56101	Land		0	0	0	0
56201	Buildings		0	0	0	0
56301	Improvements Other Than Buildings		0	0	0	0
56401	Machinery & Equipment		0	0	0	0
56501	Construction in Progress		0	0	0	0
56601	Books, Publications & Library Materials		0	0	0	0
	CAPITAL OUTLAY		0	0	0	0
57101	Principal		0	0	0	0
57201	Interest		0	0	0	0
57301	Other Debt Service Costs		0	0	0	0
	DEBT SERVICE		0	0	0	0
58101	Aids to Governmental Agencies		0	0	0	0
58201	Aids to Private Organizations		0	0	0	0
58301	Other Grants and Aids		0	0	0	0
	GRANTS AND AIDS		0	0	0	0
59101	Transfers		0	0	0	0
59801	Reserves		0	0	0	0
00001	NON-OPERATING COSTS		0	0	0	0
			•	•	-	-
	TOTAL BUDGET	\$	461,677 \$	511,157 \$	470,802 \$	470,802
	RESOURCES					
	Transportation Trust Revenues	\$	461,677 \$	511,157 \$	470,802 \$	470,802
	TOTAL REVENUES	\$	461,677 \$	511,157 \$	470,802 \$	470,802

FUND: Transportation Trust DEPARTMENT: Public Works
FUNCTION: Transportation DIVISION: Fleet Maintenance
ACTIVITY: Road & Street Facilities COST CENTER: Fleet Maintenance



Account	Title		Actual FY 14-15	Adopted FY 15-16	Proposed FY 16-17	Adopted FY 16-17
51101	Executive Salaries	\$	0 \$	0 \$	0 \$	0
51201	Regular Salaries & Wages		912,534	986,299	1,037,068	1,037,068
51301	Other Salaries & Wages		0	0	0	0
51401	Overtime		2,900	3,000	3,000	3,000
51501	Special pay		15,206	17,100	21,660	21,660
52101	FICA Taxes		65,630	76,993	81,220	81,220
52201	Retirement Contributions		74,320	83,172	89,779	89,779
52301	Life & Health Insurance		277,420	234,000	234,000	234,000
52401	Workers' Compensation		28,506	30,978	33,942	33,942
52501	Unemployment Compensation PERSONNEL COSTS	_	1,376,516	1,431,542	1,500,669	1,500,669
53101	Professional Services		0	0	0	0
53201	Accounting & Auditing		0	0	0	0
53301	Court Reporter Services		0	0	0	0
53401	Other Contractual Services		25,707	51,000	76,000	76,000
53501	Investigations		0	0	0	0
53601	Pension Benefits		0	0	0	0
54001	Travel & Per Diem		581	1,500	1,500	1,500
54101	Communications		0	0	0	0
54201	Postage & Freight		0	200	200	200
54301	Utility Services		0	0	0	0
54401	Rentals & Leases		0	0	0	0
54501	Insurance		27,925	33,163	54,470	54,470
54601	Repair & Maintenance Services		725,434	680,000	725,434	725,434
	·					
54701 54801	Printing & Binding		1,131	250	250	250
	Promotional Activities		0	0	0	0
54901	Other Current Charges & Obligations		0	0	0	0
54931	Host Ordinance Items		0	0	0	0
55101	Office Supplies		1,547	1,200	1,200	1,200
55201	Operating Supplies		56,681	25,000	25,000	25,000
55204	Fuel		0	0	0	0
55301	Road Materials & Supplies		0	0	0	0
55401	Books, Publications, Subscriptions & Memberships		2,178	5,000	5,000	5,000
55501	Training & Registration		1,343	5,400	5,400	5,400
55801	Bad Debt		0	0	0	0
55901	Depreciation	_	0	0	0	0
	OPERATING COSTS		842,528	802,713	894,454	894,454
56101	Land		0	0	0	0
56201	Buildings		0	0	0	0
56301	Improvements Other Than Buildings		0	0	0	0
56401	Machinery & Equipment		1,091,093	0	0	0
56501	Construction in Progress		0	0	0	0
56601	Books, Publications & Library Materials		0	0	0	0
	CAPITAL OUTLAY	_	1,091,093	0	0	0
57101	Principal		0	0	0	0
57201	Interest		0	0	0	0
57301	Other Debt Service Costs		0	0	0	0
	DEBT SERVICE	_	0	0	0	0
58101	Aids to Governmental Agencies		0	0	0	0
58201	Aids to Private Organizations		0	0	0	0
58301	Other Grants and Aids		0	0	0	0
00001	GRANTS AND AIDS	_	0	0	0	0
59101	Transfers		0	0	0	0
59801	Reserves		0	0	0	0
	NON-OPERATING COSTS		0	0	0	0
	TOTAL BUDGET	\$	3,310,137 \$	2,234,255 \$	2,395,123 \$	2,395,123
	TOTAL BUDGET	Φ=	3,310,137 p	2,234,255 \$	Z,395,125 p	2,395,125
	RESOURCES					
	Transportation Trust Revenues	\$	3,310,137 \$	2,234,255 \$	2,395,123 \$	2,395,123
		_				
	TOTAL REVENUES	\$_	3,310,137 \$	2,234,255 \$	2,395,123 \$	2,395,123

FUND: Internal Service Fund DEPARTMENT: Public Works
FUNCTION: General Government DIVISION: Fleet Maintenance
ACTIVITY: Other General Government Services COST CENTER: Fuel Distribution



Account	Title		Actual FY 14-15	Adopted FY 15-16	Proposed FY 16-17	Adopted FY 16-17
51101	Executive Salaries	\$	0 \$	0 \$	0 \$	0
51201	Regular Salaries & Wages	•	99,545	69,671	135,207	135,207
51301	Other Salaries & Wages		0	2,000	0	0
51401	Overtime		275	0	3,000	3,000
51501	Special pay		0	0	0	0
52101	FICA Taxes		7,557	5,483	10,573	10,573
52201	Retirement Contributions		8,499	5,203	12,256	12,256
52301	Life & Health Insurance		5,505	18,000	36,000	36,000
52401	Workers' Compensation		1,132	2,609	10,453	10,453
52501	Unemployment Compensation PERSONNEL COSTS		122,514	102,966	207,489	207,489
53101	Professional Services		0	0	0	0
53201	Accounting & Auditing		0	0	0	0
53301	Court Reporter Services		0	0	0	0
53401	Other Contractual Services		0	0	0	0
53501	Investigations		0	0	0	0
53601	Pension Benefits		0	0	0	0
54001	Travel & Per Diem		0	0	0	0
54101	Communications		0	0	0	0
54201	Postage & Freight		0	250	250	250
54301	Utility Services		0	2,500	2,500	2,500
54401	Rentals & Leases		0	0	0	0
54501	Insurance		8,830	16,000	16,000	16,000
54601	Repair & Maintenance Services		30,207	50,000	50,000	50,000
54701	Printing & Binding		0	0	0	0
54801	Promotional Activities		0	0	0	0
54901	Other Current Charges & Obligations		876	1.600	1,600	1,600
54931	Host Ordinance		0	0	0	0
55101	Office Supplies		167	500	500	500
55201	Operating Supplies		3,780,885	6,500,000	6,500,000	6,500,000
55204	Fuel		0	0	0	0
55301	Road Materials & Supplies		0	0	0	0
55401	Books, Publications, Subscriptions & Memberships		0	0	0	0
55501	Training & Registration		0	400	400	400
55801	Bad Debt		0	0	0	0
55901	Depreciation		0	0	0	0
	OPERATING COSTS		3,820,965	6,571,250	6,571,250	6,571,250
56101	Land		0	0	0	0
56201	Buildings		0	0	0	0
56301	Improvements Other Than Buildings		0	0	0	0
56401	Machinery & Equipment		0	0	0	0
56501	Construction in Progress		0	0	0	0
56601	Books, Publications & Library Materials		0	0	0	0
	CAPITAL OUTLAY		0	0	0	0
57101	Principal		0	0	0	0
57201	Interest		0	0	0	0
57301	Other Debt Service Costs		0	0	0	0
37301	DEBT SERVICE	_				0
58101	Aids to Governmental Agencies		0	0	0	0
58201	Aids to Private Organizations		0	0	0	0
58301	Other Grants and Aids		0	0	0	0
	GRANTS AND AIDS		0	0	0	0
59101	Transfers		0	0	0	0
59801	Reserves		0	0	0	0
39001	NON-OPERATING COSTS	_			0	0
	NON-OF ERATING COSTS		U	U	O	U
	TOTAL BUDGET	\$	3,943,479 \$	6,674,216 \$	6,778,739 \$	6,778,739
	RESOURCES					
	Charges for Fuel	\$	3,943,479 \$	6,674,216 \$	6,778,739 \$	6,778,739
		_				
	TOTAL REVENUES	\$	3,943,479 \$	6,674,216 \$	6,778,739 \$	6,778,739

FUND: General FUNCTION: Transportation

ACTIVITY: Road & Street Facilities

DEPARTMENT: Public Works
DIVISION: Santa Rosa Island

COST CENTER: Santa Rosa Island Public Works



Account	Title		Actual FY 14-15	Adopted FY 15-16	Proposed FY 16-17	Adopted FY 16-17
51101	Executive Salaries	\$	0 \$	0 \$	0 \$	0
51201	Regular Salaries & Wages		0	836,133	850,650	850,650
51301	Other Salaries & Wages		0	280,000	8,320	8,320
51401	Overtime		0	16,000	16,000	16,000
51501	Special pay		0	0	0	0
52101	FICA Taxes		0	86,607	66,935	66,935
52201	Retirement Contributions		0	66,218	72,857	72,857
52301	Life & Health Insurance		0	216,000	216,000	216,000
52401	Workers' Compensation		0	52,096	49,197	49,197
52501	Unemployment Compensation PERSONNEL COSTS	-	0 0	1,553,054	1,279,959	1,279,959
53101	Professional Services		0	0	0	0
53201	Accounting & Auditing		0	0	0	0
53301	Court Reporter Services		0	0	0	0
53401	Other Contractual Services		0	150,000	430,000	430,000
53501	Investigations		0	0	0	0
53601	Pension Benefits		0	0	0	0
54001	Travel & Per Diem		0	6,000	6,000	6,000
54101	Communications		0	0	18,000	18,000
54201	Postage & Freight		0	0	200	200
54301	Utility Services		0	371,000	371,000	371,000
54401	Rentals & Leases		0	110,000	110,000	110,000
54501	Insurance		0	0	0	0
54601	Repair & Maintenance Services		0	73,000	73,000	73,000
54701	Printing & Binding		0	500	500	500
54801	Promotional Activities		0	0	0	0
54901			0	0	0	0
	Other Current Charges & Obligations		0	0	0	0
54931	Host Ordinance Items		0	0		
55101	Office Supplies				4,000	4,000
55201	Operating Supplies		0	306,500	288,500	288,500
55301	Road Materials & Supplies		0	0	0	0
55401	Books, Pubs, & Subs		0	0	0	0
55501	Training & Registrations		0	0	0	0
55801	Bad Debt		0	0	0	0
55901	Depreciation OPERATING COSTS	-	0 0	1,017,000	1,301,200	1,301,200
56101	Land		0	0	0	0
56201	Buildings		0	0	0	0
56301	Improvements Other Than Buildings		0	0	0	0
56401	Machinery & Equipment		0	0	0	0
56501	Construction in Progress		0	0	0	0
56601	_		0	0	0	0
30001	Books, Publications & Library Materials CAPITAL OUTLAY	-	0	0	0	0
57101	Principal		0	0	0	0
57201	Interest		0	0	0	0
57301	Other Debt Service Costs		0	0	0	0
37301	DEBT SERVICE	-	0	0	0	0
58101	Aids to Governmental Agencies		0	0	0	0
58201	Aids to Private Organizations		0	0	0	0
58301	Other Grants and Aids		0	0	0	0
	GRANTS AND AIDS	-	0	0	0	0
59101	Transfers		0	0	0	0
59801	Reserves		0	0	0	0
	NON-OPERATING COSTS	_	0	0	0	0
	TOTAL BUDGET	\$_	0 \$	2,570,054 \$	2,581,159 \$	2,581,159
	RESOURCES					
	General Fund Revenues	\$	0 \$	2,570,054 \$	2,581,159 \$	2,581,159
	TOTAL REVENUES	\$	0 \$	2,570,054 \$	2,581,159 \$	2,581,159

FUND: Transportation Trust FUNCTION: Transportation ACTIVITY: Road & Street Facilities

DEPARTMENT: Public Works
DIVISION: Properties Transportation & Traffic Operations

COST CENTER: Transportation



Account	Title	Actual FY 14-15	Adopted FY 15-16	Proposed FY 16-17	Adopted FY 16-17
54404	Fire systims Coloring	0.0	0.0	0.0	0
51101 51201	Executive Salaries Regular Salaries & Wages	0 \$	0 \$	0\$	0
51201	6	674,253	788,436	895,858 0	895,858
51401	Other Salaries & Wages Overtime	0	0	0	0
51501	Special pay	2,635	2,400	2,400	2,400
52101	FICA Taxes	48,225	60,498	68,715	68,715
52201	Retirement Contributions	48,427	57,415	74,608	74,608
52301	Life & Health Insurance	175,497	153,450	171,450	171,450
52401	Workers' Compensation	27,395	17,703	32,962	32,962
52501	Unemployment Compensation	0	0	0	0
	PERSONNEL COSTS	976,431	1,079,902	1,245,993	1,245,993
53101	Professional Services	247,322	350,000	300,000	300,000
53201	Accounting & Auditing	0	0	0	0
53301	Court Reporter Services	0	0	0	0
53401	Other Contractual Services	51,695	60,000	60,000	60,000
53501	Investigations	0	0	0	0
53601	Pension Benefits	0	0	0	0
54001	Travel & Per Diem	1,083	4,664	6,964	6,964
54101	Communications	9,692	10,000	10,000	10,000
54201	Postage & Freight	333	750	750	750
54301 54401	Utility Services Rentals & Leases	75,515 0	85,000 0	85,000 0	85,000 0
54501	Insurance	12.452	14.719	19,532	19,532
54601	Repair & Maintenance Services	679,293	740,000	1,110,172	1,110,172
54701	Printing & Binding	079,293	740,000 550	650	650
54801	Promotional Activities	0	0	0	0
54901	Other Current Charges & Obligations	531	12,280	12,280	12,280
55101	Office Supplies	2,568	3,715	3,715	3,715
55201	Operating Supplies	27,472	20,000	57,657	57,657
55301	Road Materials & Supplies	0	0	0	0
55401	Books, Pubs, & Subs	1,460	1,600	3,603	3,603
55501	Training & Registrations	2,944	2,000	5,127	5,127
55801	Bad Debt	0	0	0	0
55901	Depreciation	0	0	0	0
	OPERATING COSTS	1,112,361	1,305,278	1,675,450	1,675,450
56101	Land	0	0	0	0
56201	Buildings	0	0	0	0
56301	Improvements Other Than Buildings	0	0	0	0
56401	Machinery & Equipment	19,228 0	0	0	0
56501 56601	Construction in Progress Books, Publications & Library Materials	0	0	0 0	0
30001	CAPITAL OUTLAY	19,228	0	0	0
57101	Principal	0	0	0	0
57201	Interest	0	0	0	0
57301	Other Debt Service Costs	0	0	0	0
	DEBT SERVICE	0	0	0	0
58101	Aids to Governmental Agencies	0	0	0	0
58201	Aids to Private Organizations	0	0	0	0
58301	Other Grants and Aids GRANTS AND AIDS	0 0	0 -	0 0	0
50404		-	-	-	
59101	Transfers	0	0	0	0
59801	Reserves	0	0 -	0	0
	NON-OPERATING COSTS	0	0	0	0
	TOTAL BUDGET	2,108,020 \$	2,385,180 \$	2,921,443 \$	2,921,443
					<u></u>
	RESOURCES				
	Transportation Trust Revenues Local Option Sales Tax III	1,621,497 \$ 0	1,710,180 \$ 0	2,064,443 \$ 0	2,064,443
	Federal Department of Transportation Revenues	486,523	675,000	857,000	857,000
	TOTAL REVENUES	2,108,020 \$	2,385,180 \$	2,921,443 \$	2,921,443

FUND: Local Option Sales Tax III FUNCTION: Transportation ACTIVITY: Road & Street Facilities

DEPARTMENT: Public Works
DIVISION: Design Team
COST CENTER: Design Team



Account	Title		Actual FY 14-15	Adopted FY 15-16	Proposed FY 16-17	Adopted FY 16-17
51101	Executive Salaries	\$	0 \$	0\$	0 \$	0
51201	Regular Salaries & Wages		75,584	239,028	243,313	243,313
51301	Other Salaries & Wages		0	0	0	0
51401	Overtime		0	0	0	0
51501	Special pay		1,365	2,400	2,400	2,400
52101 52201	FICA Taxes Retirement Contributions		5,437 5,526	18,468 17,528	18,797 25,536	18,797 25,536
52301	Life & Health Insurance		16,848	38,250	38,250	38,250
52401	Workers' Compensation		0	6,563	4,117	4,117
52501	Unemployment Compensation		0	0,000	0	0
	PERSONNEL COSTS	_	104,760	322,237	332,413	332,413
53101	Professional Services		0	0	0	0
53201	Accounting & Auditing		0	0	0	0
53301	Court Reporter Services		0	0	0	0
53401	Other Contractual Services		0 0	0 0	0 0	0
53501 53601	Investigations Pension Benefits		0	0	0	0
54001	Travel & Per Diem		0	0	0	0
54101	Communications		0	0	0	0
54201	Postage & Freight		0	0	0	0
54301	Utility Services		0	0	0	0
54401	Rentals & Leases		0	0	0	0
54501	Insurance		0	0	0	0
54601	Repair & Maintenance Services		0	0	0	0
54701	Printing & Binding		0	0	0	0
54801	Promotional Activities		0	0	0	0
54901	Other Current Charges & Obligations		0	0	0	0
55101	Office Supplies		0	0	0	0
55201	Operating Supplies		0	0	0	0
55301	Road Materials & Supplies		0	0	0	0
55401	Books, Pubs, & Subs		0	0	0	0
55501	Training & Registrations		0	0	0	0
55801	Bad Debt		0	0	0	0
55901	Depreciation		0	0	0	0
	OPERATING COSTS		0	0	0	0
56101	Land		0	0	0	0
56201	Buildings		0	0	0	0
56301	Improvements Other Than Buildings		0	0	0	0
56401	Machinery & Equipment		0	0	0	0
56501	Construction in Progress		0	0	0	0
56601	Books, Publications & Library Materials CAPITAL OUTLAY	_	0 -	0 -	0 -	0
57101	Principal		0	0	0	0
57101 57201	Interest		0	0	0	0
57301	Other Debt Service Costs		0	0	0	0
07001	DEBT SERVICE	_	0 -		0 -	0
	DEDI CERVICE		· ·	· ·	· ·	· ·
58101	Aids to Governmental Agencies		0	0	0	0
58201	Aids to Private Organizations		0	0	0	0
58301	Other Grants and Aids		0	0	0	0
	GRANTS AND AIDS		0	0	0	0
59101	Transfers		0	0	0	0
59801	Reserves	_	0	0	0	0
	NON-OPERATING COSTS		0	0	0	0
	TOTAL BUDGET	\$_	104,760 \$	322,237 \$	332,413 \$	332,413
	DESCRIBUTES	_				
	RESOURCES					
	Local Option Sales Tax III Federal Department of Transportation Revenues	\$	104,760 0	322,237 0	332,413 0	332,413 0
	TOTAL REVENUES	\$	104,760 \$	322,237 \$	332,413 \$	332,413
		~=		Ψ	, ···• •	,

FUND: Bob Sikes Toll
FUNCTION: General Government
ACTIVITY: Finance and Administrative DEPARTMENT: Public Works
DIVISION: Bob Sikes Toll Admin
COST CENTER: Bob Sikes Toll Admin



Account	Title		Actual FY 14-15	Adopted FY 15-16	Proposed FY 16-17	Adopted FY 16-17
51101	Executive Salaries	\$	0 \$	0 \$	0 \$	0
51201	Regular Salaries & Wages		90,339	78,869	81,237	81,237
51301 51401	Other Salaries & Wages Overtime		0	0	0	0
51501	Special pay		0	0	0	0
52101	FICA Taxes		6,547	6,034	6,215	6,215
52201	Retirement Contributions		6,628	5,725	6,109	6,109
52301	Life & Health Insurance		19,158	12,600	12,600	12,600
52401	Workers' Compensation		1,251	1,285	1,351	1,351
52501	Unemployment Compensation PERSONNEL COSTS	_	<u>0</u> 	0 104,513	0 107,512	107,512
	PERSONNEL COSTS		123,923	104,513	107,512	107,512
53101	Professional Services		2,745	21,500	0	0
53201	Accounting & Auditing		0	0	0	0
53301	Court Reporter Services		0	0	0	0
53401	Other Contractual Services		429,712	420,173	427,500	427,500
53501	Investigations		0	0	0	0
53601 54001	Pension Benefits Travel & Per Diem		0	5,000	0 2,500	0 2,500
54101	Communications		600	1,200	12,480	12,480
54201	Freight & Postage Services		126	400	400	400
54301	Utility Services		2,012	2,200	2,400	2,400
54401	Rentals & Leases		1,173	2,000	2,000	2,000
54501	Insurance		0	0	0	0
54601	Repair & Maintenance Services		13,196	10,000	222,710	222,710
54701	Printing & Binding		0	500	500	500
54801	Promotional Activities		0	0	0	0
54901	Other Current Charges & Obligations		375	3,000	1,000	1,000
54931	Host Account		0	0	0	0
55101	Office Supplies		2,498	1,000	1,000	1,000
55201 55301	Operating Supplies		10,427 0	50,000 0	5,000 0	5,000 0
55401	Road Materials & Supplies Books, Pubs, & Subs		0	300	0	0
55501	Training & Registrations		0	1,000	1,000	1,000
55801	Bad Debt		0	0	0	0
55901	Depreciation		0	0	0	0
	OPERATING COSTS	_	462,864	518,273	678,490	678,490
56101	Land		0	0	0	0
56201	Buildings		0	0	0	0
56301	Improvements Other Than Buildings		0	0	0	0
56401	Machinery & Equipment		140,122	0	0	0
56501	Construction in Progress		0	0	0	0
56601	Books, Publications & Library Materials	_	0	0	0	0
	CAPITAL OUTLAY		140,122	0	0	0
57101	Principal		0	0	0	0
57201	Interest		0	0	0	0
57301	Other Debt Service Costs	_	0	0	0	0
	DEBT SERVICE		0	0	0	0
58101	Aids to Governmental Agencies		0	0	0	0
58201	Aids to Private Organizations		0	0	0	0
58301	Other Grants and Aids	_	0	0	0	0
	GRANTS AND AIDS		0	0	0	0
59101	Transfers		0	0	0	0
59801	Reserves	_	0	0	0	0
	NON-OPERATING COSTS		0	0	0	0
	TOTAL BUDGET	\$	726,909 \$	622,786 \$	786,002 \$	786,002
	RESOURCES					
	Bob Sikes Toll	\$	726,909 \$	655,564 \$	827,371 \$	827,371
	Interest	Ψ	0	000,004 φ	0	027,571
	Miscellaneous Revenues		0	0	0	0
	Fund Balance		0	0	0	0
	Less 5%		0	(32,778)	(41,369)	(41,369)
	TOTAL REVENUES	\$	726,909 \$	622,786 \$	786,002 \$	786,002

FUND: Mass Transit
FUNCTION: Transportation
ACTIVITY: Transit Systems

DEPARTMENT: Public Works
DIVISION: Mass Transit
COST CENTER: Operations



ccount	Title		Actual FY 14-15	Adopted FY 15-16	Proposed FY 16-17	Adopted FY 16-17
51101	Executive Salaries	\$	0 \$	0 \$	0 \$	0
51201	Regular Salaries & Wages	Ψ.	0	0	0	0
51301	Other Salaries & Wages		0	0	0	0
51401	Overtime		0	0	0	0
51501	Special pay		0	0	0	0
52101	FICA Taxes		0	0	0	0
52201	Retirement Contributions		0	0	0	0
52301 52401	Life & Health Insurance Workers' Compensation		0	0 0	0 0	0
52501	Unemployment Compensation		0	0	0	0
02001	PERSONNEL COSTS		0	0	0	0
53101	Professional Services		379,077	372,166	380,500	380,500
53201	Accounting & Auditing		0	0	0	0
53301	Court Reporter Services		0	0	0	0
53401 53404	Other Contractual Services Fixed Route Bus Costs		6,413 5,843,703	7,246,851	5,727,700	5,727,700
53405	ADA Paratransit Costs		2,447,528	1,317,565	1,080,000	1,080,000
53406	Non Sponsored TDAC Contribution		(3,000)	0	0	0
53407	Preventative Maint-Fixed		1,816,913	0	1,976,000	1,976,000
53416	Non-ADA Paratransit		0	0	1,370,000	1,370,000
53501	Investigations		0	0	0	0
53601	Pension Benefits		0	0	0	0
54001	Travel & Per Diem		0	0	0	0
54101	Communications		1,979	6,000	2,000	2,000
54201	Postage & Freight		0	0 0	0	0
54301 54401	Utility Services Rentals & Leases		98 0	0	0	0
54501	Insurance		0	0	0	0
54601	Repair & Maintenance Services		0	0	0	0
54701	Printing & Binding		0	0	0	0
54801	Promotional Activities		0	0	0	0
54901	Other Current Charges & Obligations		2,523	0	0	0
54902	Non-Sponsored TDAC Cont		0	0	0	0
55101	Office Supplies		0	0	0	0
55201	Operating Supplies		716,218	1,010,467	725,000 0	725,000
55301 55401	Road Materials & Supplies Books, Publications, Subscriptions & Memberships		0	0	0	0
55501	Training & Registrations		0	0	0	0
55801	Bad Debt		0	0	0	0
55901	Depreciation	_	0	0	0	0
	OPERATING COSTS		11,211,453	9,953,049	11,261,200	11,261,200
56101	Land		0	0	0	0
56201	Buildings		0	0	0	0
56301	Improvements Other Than Buildings		0	0	0	0
56401	Machinery & Equipment		0	0	0	0
56501 56601	Construction in Progress Books, Publications & Library Materials		0	0	0 0	0
30001	CAPITAL OUTLAY		0	0	0	0
57101	Principal		0	0	0	0
57201	Interest		0	5,000	5,000	5,000
57301	Other Debt Service Costs DEBT SERVICE	_	0 0	5,000	5,000	5,000
58101	Aids to Governmental Agencies		0	0	0	0
58201	Aids to Private Organizations		0	0	0	0
58301	Other Grants and Aids		0	0	0	0
	GRANTS AND AIDS		0	0	0	0
59101	Transfers		0	0	0	0
59801	Reserves	_	0	0	402,800	402,800
	NON-OPERATING COSTS		0	0	402,800	402,800
	TOTAL BUDGET	\$	11,211,453 \$	9,958,049	11,669,000 \$	11,669,000
	RESOURCES					
	Mass Transit Fund Revenues	\$	11,211,453 \$	9,958,049 \$	11,669,000 \$	11,669,000
	TOTAL REVENUES	<u> </u>	11,211,453 \$	9,958,049 \$	11,669,000 \$	11,669,000

FUND: Mass Transit FUNCTION: Transportation ACTIVITY: Transit Systems DEPARTMENT: Public Works
DIVISION: Mass Transit

COST CENTER: Pensacola Beach Trolley



Account	Title		Actual FY 14-15	Adopted FY 15-16	Proposed FY 16-17	Adopted FY 16-17
51101	Executive Salaries	\$	0 \$	0 \$	0 \$	0
51201	Regular Salaries & Wages		0	0	0	0
51301	Other Salaries & Wages		0	0	0	0
51401 51501	Overtime Special pay		0 0	0 0	0 0	0
51501 52101	Special pay FICA Taxes		0	0	0	0
52201	Retirement Contributions		0	0	0	0
52301	Life & Health Insurance		0	0	0	0
52401	Workers' Compensation		0	0	0	0
52501	Unemployment Compensation		0	0	0	0
	PERSONNEL COSTS		0	0	0	0
53101	Professional Services		8,293	21,839	12,500	12,500
53201	Accounting & Auditing		0	0	0	0
53301	Court Reporter Services		0	0	0	0
53401	Other Contractual Services		134,936	120,293	157,400	157,400
53407	Preventative Maint-Fixed		0	0	28,100	28,100
53501	Investigations		0	0	0	0
53601 54001	Pension Benefits		0 0	0 0	0	0
54001 54101	Travel & Per Diem Communications		0	0	0	0
54201	Postage & Freight		0	0	0	0
54301	Utility Services		0	0	0	0
54401	Rentals & Leases		0	0	0	0
54501	Insurance		0	0	0	0
54601	Repair & Maintenance Services		0	0	0	0
54701	Printing & Binding		0	0	0	0
54801	Promotional Activities		0	0	0	0
54901	Other Current Charges & Obligations		0	0	0	0
55101	Office Supplies		0	0	0	0
55201	Operating Supplies		14,266	29,070	0	0
55301	Road Materials & Supplies		0	0	0	0
55401	Books, Publications, Subscriptions & Memberships		0	0	0	0
55501	Training & Registrations		0	0	0	0
55801	Bad Debt		0 0	0 0	0 0	0
55901	Depreciation OPERATING COSTS	_	157,495	171,202	198,000	198,000
50404	Land		0	0	0	0
56101	Land		0	0	0	0
56201 56301	Buildings Improvements Other Than Buildings		0 0	0 0	0 0	0
56401	Machinery & Equipment		652,855	0	0	0
56501	Construction in Progress		0	0	0	0
56601	Books, Publications & Library Materials		0	0	0	0
	CAPITAL OUTLAY		652,855	0	0	0
57101	Principal		0	0	0	0
57201	Interest		0	0	0	0
57301	Other Debt Service Costs		0	0	0	0
	DEBT SERVICE		0	0	0	0
58101	Aids to Governmental Agencies		0	0	0	0
58201	Aids to Private Organizations		0	0	0	0
58301	Other Grants and Aids		0	0	0	0
	GRANTS AND AIDS		0	0	0	0
59101	Transfers		0	0	0	0
59801	Reserves		0	0	0	0
	NON-OPERATING COSTS		0	0	0	0
	TOTAL BUDGET	\$	810,350 \$	171,202 \$	198,000 \$	198,000
	RESOURCES					
	Santa Rosa Island Authority Contribution	\$	810,350 \$	171,202 \$	198,000 \$	198,000
	TOTAL REVENUES	\$	810,350 \$	171,202 \$	198,000 \$	198,000

FUND: Mass Transit FUNCTION: Transportation ACTIVITY: Transit Systems DEPARTMENT: Public Works
DIVISION: Public Works
Mass Transit

COST CENTER: University of West Florida Trolley



Account	Title		Actual FY 14-15	Adopted FY 15-16	Proposed FY 16-17	Adopted FY 16-17
51101	Executive Salaries	\$	0 \$	0 \$	0 \$	0
51201	Regular Salaries & Wages	Ψ	0	0	0	0
51301	Other Salaries & Wages		0	0	0	0
51401	Overtime		0	0	0	0
51501	Special pay		0	0	0	0
52101	FICA Taxes		0	0	0	0
52201	Retirement Contributions		0	0	0	0
52301	Life & Health Insurance		0	0	0	0
52401	Workers' Compensation		0	0	0	0
52501	Unemployment Compensation PERSONNEL COSTS	_	0 0	0 0	0 -	0
53101	Professional Services		17,498	21,000	28,200	28,200
53201	Accounting & Auditing		0	0	0	0
53301	Court Reporter Services		0	0	0	0
53401	Other Contractual Services		373,698	375,205	539,400	539,400
53407	Preventative Maint-Fixed		0	0	35,400	35,400
53501	Investigations		0	0	0	0
53601	Pension Benefits		0	0	0	0
54001	Travel & Per Diem		0	0	0	0
54101	Communications		0	0	0	0
54201	Postage & Freight		0	0	0	0
54301	Utility Services		0	0	0	0
54401	Rentals & Leases		0	0	0	0
54501	Insurance		0	0	0	0
54601	Repair & Maintenance Services		0	0	0	0
54701	Printing & Binding		0	0	0	0
54801	Promotional Activities		0	0	0	0
54901	Other Current Charges & Obligations		0	0	0	0
55101	Office Supplies		0	0	0	0
55201	Operating Supplies		8,332	57,587	5,000	5,000
55301 55401	Road Materials & Supplies Road Materials & Supplies Road Materials & Mambarahina		0	0	0	0
55401	Books, Publications, Subscriptions & Memberships		0 0	0 0	0	0
55501 55801	Training & Registrations Bad Debt		0	0	0	0
55901	Depreciation		0	0	0	0
33301	OPERATING COSTS		399,528	453,792	608,000	608,000
50404	Lond		0	0	0	0
56101	Land		0	0	0	0
56201	Buildings		0 0	0 0	0	0
56301 56401	Improvements Other Than Buildings		0	0	0 0	0
56501	Machinery & Equipment		0	0	0	0
56601	Construction in Progress Books, Publications & Library Materials		0	0	0	0
30001	CAPITAL OUTLAY		0	0	0	0
E7101	Dringing		0	0	0	0
57101 57201	Principal		0	0	0	0
57201 57301	Interest Other Debt Service Costs		0 0	0 0	0 0	0
37301	DEBT SERVICE	_	0 -	0 -	0 -	0
	DEBT SERVICE		O	U	O	0
58101	Aids to Governmental Agencies		0	0	0	0
58201	Aids to Private Organizations		0	0	0	0
58301	Other Grants and Aids		0	0	0	0
	GRANTS AND AIDS		0	0	0	0
59101	Transfers		0	0	0	0
59801	Reserves		0	0	0	0
	NON-OPERATING COSTS		0	0	0	0
	TOTAL BUDGET	\$	399,528 \$	453,792 \$	608,000 \$	608,000
	RESOURCES					
	University of West Florida Contribution	\$	399,528 \$	453,792 \$	608,000 \$	608,000
	TOTAL REVENUES	\$	399,528 \$	453,792 \$	608,000 \$	608,000
		:				

FUND: DEPARTMENT: Public Works Mass Transit FUNCTION: Transportation ACTIVITY: Transit Systems DIVISION: Mass Transit

COST CENTER: County Fleet Maintenance



Account	Title		Actual FY 14-15	Adopted FY 15-16	Proposed FY 16-17	Adopted FY 16-17
51101	Executive Salaries	\$	0 \$	0 \$	0 \$	0
51201	Regular Salaries & Wages	Ψ	0	0	0	0
51301	Other Salaries & Wages		0	0	0	0
51401	Overtime		0	0	0	0
51501	Special pay		0	0	0	0
52101	FICA Taxes		0	0	0	0
52201	Retirement Contributions		0	0	0	0
52301	Life & Health Insurance		0	0	0	0
52401	Workers' Compensation		0	0	0	0
52501	Unemployment Compensation PERSONNEL COSTS		0 0	0 0	0 0	0
53101	Professional Services		0	0	0	0
53201	Accounting & Auditing		0	0	0	0
53301	Court Reporter Services		0	0	0	0
53401	Other Contractual Services		0	0	0	0
53407	Preventative Maint-Fixed		0	0	0	0
53501	Investigations Pension Benefits		0 0	0 0	0	0
53601 54001	Travel & Per Diem		0	0	0	0
54001 54101			0	0	0	0
54201	Communications Postage & Freight		0	0	0	0
54301	Utility Services		0	0	0	0
54401	Rentals & Leases		0	0	0	0
54501	Insurance		0	0	0	0
54601	Repair & Maintenance Services		201,454	240,000	240,000	240,000
54701	Printing & Binding		0	0	0	0
54801	Promotional Activities		0	0	0	0
54901	Other Current Charges & Obligations		0	0	0	0
55101	Office Supplies		0	0	0	0
55201	Operating Supplies		0	0	0	0
55301	Road Materials & Supplies		0	0	0	0
55401	Books, Publications, Subscriptions & Memberships		0	0	0	0
55501	Training & Registrations		0	0	0	0
55801	Bad Debt		0	0	0	0
55901	Depreciation		0	0	0	0
	OPERATING COSTS		201,454	240,000	240,000	240,000
56101	Land		0	0	0	0
56201	Buildings		0	0	0	0
56301	Improvements Other Than Buildings		0	0	0	0
56401	Machinery & Equipment		0	0	0	0
56501	Construction in Progress		0	0	0	0
56601	Books, Publications & Library Materials CAPITAL OUTLAY		0 -	0 0	0 -	0
57101	Dringing		0	0	0	0
57101	Principal Interest		0	0	0	0
57301	Other Debt Service Costs		0	0	0	0
37301	DEBT SERVICE		0 -	0 -	0 -	0
58101	Aids to Governmental Agencies		0	0	0	0
58201	Aids to Governmental Agencies Aids to Private Organizations		0	0	0	0
58301	Other Grants and Aids		0	0	0	0
00001	GRANTS AND AIDS		0	0	0	0
59101	Transfers		0	0	0	0
59801	Reserves		0	0	0	0
	NON-OPERATING COSTS		0	0	0	0
	TOTAL BUDGET	\$	201,454 \$	240,000 \$	240,000 \$	240,000
	RESOURCES					
	Mass Transit Fund Revenues	\$	201,454 \$	240,000 \$	240,000 \$	240,000
	TOTAL REVENUES	\$	201,454 \$	240,000 \$	240,000 \$	240,000



DEVELOPMENT SERVICES DEPARTMENT

-Development Review

-GIS

-Permitting

-Planning & Zoning





MISSION STATEMENT

To provide efficient, responsive services that enhance the quality of life, meet common needs and promote a safe and healthy community.

OBJECTIVES

Development Review Division

 Reviews/approves site plans/subdivisions, maintaining an initial ten (10) day or less site plan review time for projects, in accordance with the revised Escambia County Land Development Code (LDC), while educating the public/community on the revised LDC to promote economic development, and provides land use information to various governmental agencies/business entities, such as real estate association and banking/lending institutions.

Planning & Zoning Division

- Comprised of project management/comprehensive planning/administrative services, this Division provides coordination/oversight of all planning functions and timely/effective planning information for orderly growth within Escambia County, and administers and oversees budget/expenditures to ensure conformity with approved resources for long-range planning projects, while monitoring federal/state legislation impacting municipal governmental planning activities.
- Promotes implementation of Escambia County Comprehensive Plan 2030, including process evaluation and amendments; provides coordination for long-range planning projects/issues; develops/implements longrange plans as approved by the Escambia Board of County Commissioners (BCC); researches/prepares presentations/reports/recommendations for special planning initiatives directed by the BCC or State Statutes; and drafts land use ordinances for recommendation to Planning Board/final approval from BCC.
- Reviews/processes re-zonings/Planned Unit Developments (PUD)/Small and Large Map Amendments, and variance/administrative appeals/conditional use requests; processes/reviews development agreements; monitors development on barrier islands (Pensacola Beach and Perdido Key); provides planning support for long-range planning projects, such as the Perdido Key Master Plan; assists other divisions/departments with creation/processing of land development regulations for special study areas; provides full staff support to Planning Board, Board of Adjustment (BOA), and Design Standard Manual Professional Advisory Committee (DSM-PAC); and provides planning and zoning information to Escambia County citizens.

Geographic Information Systems (GIS) Division

- Ensures all data is up-to-date and functioning with all County users' programs including Public Works (LUCITY), Building Inspections, Planning & Zoning (ACCELA), and Public Safety (WebEOC).
- Manages easy-to-use damage assessment tools to assist agencies in reducing potential short- and long-term impacts of any disaster; educates users to maintain data determined in their realm of responsibility and need, evaluate those data, and certify as suitable to serve multi-agency purposes/needs; reviews products/methods/materials for use in analyses and ensures analyses results provide comprehensive reports/visible trends to improve decision-making processes; and initiates outside agency partnerships/programs toward GIS data development/management to reduce costs/expedite future viable programs to coordinate projects.



GOAL

Through proper administration and enforcement of federal, state and county adopted laws and Ordinances, the Development Services Department goals are:

- To provide quality/knowledgeable/efficient/helpful service to Escambia County citizens and the community;
- To serve the development/planning and zoning/GIS needs of residents/contractors/developers with highest priority and excellent customer service;
- To safeguard life/health/property/public welfare by administering/ensuring compliance with Escambia County's LDC and Comprehensive Plan;
- To promote/educate/simplify GIS use/standardized data for seamless operation with all recently implemented spatial data dependent systems/recruit additional personnel who will utilize these systems as standard practice; and
- To safeguard life/health/property/public welfare by producing teams compatible with federal/state/local disaster readiness programs.

PERFORMANCE MEASURES

Development Review Division

Performance Measures	FY 2013-14 Actual	FY 2014-15 Actual	FY 2015-16 (Oct – Mar)	FY 2016-17 Estimate
# Land Use approval for fences, docks, land disturbing permits, site inspections, billboards and alcohol	849	1103	1440	1870
Board of Adjustment; i.e., variances, conditional use requests and administrative appeals	20	27	24	24
Development Orders Issued	84	108	68 (Oct – Mar) 136 Estimated	150

Planning & Zoning Division

Performance Measures	FY 2013-14 Actual	FY 2014-15 Actual	FY 2015-16 (Oct – Mar)	FY 2016-17 Estimate
# of Re-zonings, Small & Large Scale				
Amendments, LDC Ordinances & Planning	44	46	40	40
Board Interpretations				

Geographic Information Systems (GIS) Division

Performance Measures	FY 2013-14 Actual	FY 2014-15 Actual	FY 2015-16 (Oct – Mar)	FY 2016-17 Estimate
# of map requests*	1500	900+	150+	900+
# of data requests**	850	800+	200+	800+
# of addresses issued***	320	1005	400+	1500+

^{*} Map requests have declined due to a more aggressive promotion of external use of the County GIS Web Map Service.

^{**} Data requests seem to be increasing due GIS's ability to export to CAD for Engineers and Surveyors to use GIS data.

^{***} Address issuance has increased due to a rise in development - many issued are within sub-divisions. Those figures are not tracked in the same way that individual addresses are tracked.



STATUTORY RESPONSIBILITES

Development Review Division

Florida Statutes: Chapter 163 "Comprehensive Planning," Chapter 163 "Development Agreements," Chapter 125.66, Chapter 380; Chapter 186 & Chapter 187; Escambia County Land Development Code and 2030 Comprehensive Plan of Escambia County.

Planning & Zoning Division

Florida Statutes: Chapter 163 "Comprehensive Planning," Chapter 163 "Development Agreements," Chapter 125.66, Chapter 380; Chapter 186 & Chapter 187; Escambia County Land Development Code and 2030 Comprehensive Plan of Escambia County.

Geographic Information Systems (GIS) Division

Florida Statutes: Chapter 163 "Comprehensive Planning," Chapter 163 "Development Agreements," Chapter 125.66, Chapter 380; Chapter 186 & Chapter 187; Escambia County Land Development Code and 2030 Comprehensive Plan of Escambia County.

ADVISORY BOARDS

Development Review and Planning & Zoning Divisions

- Planning Board
- Board of Adjustment
- Design Standard Manual Professional Advisory Committee (DSM-PAC)

Geographic Information Systems (GIS) Division

- GIS Steering Committee
- Northwest Florida GIS Users Group
- Local Surveyor, Property Appraisal and Environmental Organizations Committee
- The Florida State University System
- The Florida Division of Emergency Management

BENCHMARKING

Development Review Division

Standard Review 10 days	Initial Review Time			
	FY 2013/14 Actual	FY 2014/15 Actual	FY 2015/16 Actual	FY 2016/17 Estimated
	3	3	4	6

Benchmark Sources: Development Review Monthly Recap Reports: FY 2013-14; FY 2014-15; FY 2015-16 (YTD)

NOTE: Increase in review time for pre-application submittals from 5 days to 10 days.



BENCHMARKING

Geographic Information Systems (GIS) Division

Response Time Frames	Maps and Data		Addresses	
	Total Days	% Filled Same Day	Total Days	% Assigned Same Day
2013 - 2014 Actual	3	95%	1 – 2	98%
2014 - 2015 Actual	1 - 3	90%	1 – 2	95%
2015 - 2016 (Oct – Mar)	1 - 3	95%	1 - 2	95%

Benchmark Sources: GIS Recap Reports: FY 2013-14; FY 2014-15; FY 2015-16 (YTD)

SIGNIFICANT CHANGES FOR FY 2016-2017

Development Review Division

Increase efficiency and manage timelines as development is coming back.

Planning & Zoning Division

Fine tuning of updated zoning categories and LDC changes.

Geographic Information Systems (GIS) Division

The GIS Division is taking a more proactive role in the community by providing online access to GIS. It began during the middle of Fiscal Year 2014/2015 with new online ArcGIS software availability from the Environmental Systems Research Institute (ESRI). The concept is offering a more do-it-yourself capability to the consumer and citizenry. This evolution should free up more Staff time to focus on Administrative directives and offer more user-friendly access to GIS both internally and outside of county offices.



DEPARTMENT: DEVELOPMENT SERVICES

	STAFFING A	LLOCATION		
Position Classification	Pay <u>Grade</u>	2014-15 Authorized	2015-16 <u>Authorized</u>	2016-17 <u>Adopted</u>
Planning and Zoning				
Administrative Assistant Administrative Supervisor Customer Service Technician Department Director II Development Services Manager Directors Aide Division Manager Environmental Analyst Senior Office Support Assistant Senior Urban Planner Urban Planner I Urban Planner II	B22 B31 A13 E82 D63 B32 D63 C42 A12 C43 C41	1 1 2 1 0 1 1 1 3 2 1 3	1 1 2 1 1 1 0 1 3 2 1 3	1 1 2 1 1 1 0 1 3 2 1 3
TOTAL		17	17	17
Development Review DRC				
Engineering Project Coordinator Engineering Technician Inspections Supervisor Senior Urban Planner Urban Planner II	C41 B22 B31 C43 C42	0 2 1 1	1 2 1 1	1 3 1 1
TOTAL		5	6	7
<u>GIS</u>				
Division Manager GIS Analyst GIS Technician	D63 C41 B22	1 2 2	1 2 2	1 2 2
TOTAL		5	5	5
TOTAL DEPARTMENT		27	28	29
TOTAL DEFARTMENT		۷1	20	23

FUND: General DEPARTMENT: Development Services FUNCTION: General Government DIVISION: Planning & Zoning ACTIVITY: Comprehensive Planning COST CENTER: Planning & Zoning



Account	Title		Actual FY 14-15	Adopted FY 15-16	Proposed FY 16-17	Adopted FY 16-17
51101	Executive Salaries	\$	0 \$	0 \$	0 \$	0
51201	Regular Salaries & Wages		738,551	803,917	825,154	825,154
51301	Other Salaries & Wages		0	0	0	0
51401	Overtime		0	0	0	0
51501	Special pay		4,800	4,800	4,800	4,800
52101	FICA Taxes		53,339	61,867	63,493	63,493
52201	Retirement Contributions		55,901	60,816	78,191	78,191
52301	Life & Health Insurance		174,179	153,000	153,000	153,000
52401 52501	Workers' Compensation		3,059 0	2,952 0	3,152 0	3,152 0
52501	Unemployment Compensation PERSONNEL COSTS	-	1,029,830	1,087,352	1,127,790	1,127,790
53101	Professional Services		114,373	12,600	12,600	12,600
53201	Accounting & Auditing		0	0	0	0
53301	Court Reporter Services		4,474	5,500	5,500	5,500
53401	Other Contractual Services		659	20,000	20,000	20,000
53501	Investigations		0	0	0	0
53601	Pension Benefits		0	0	0	0
54001	Travel & Per Diem		102	6,800	6,800	6,800
54101	Communications		1,576	3,000	3,000	3,000
54201	Postage & Freight		1,888	4,000	4,000	4,000
54301	Utility Services		0	0	0	0
54401	Rentals & Leases		1,452	2,000	2,000	2,000
54501	Insurance		0	1,169	1,094	1,094
54601	Repair & Maintenance Services		8,162	12,750	12,750	12,750
54701	Printing & Binding		0	300	300	300
54801	Promotional Activities		0	0	0	0
54901	Other Current Charges & Obligations		24,011	26,000	26,000	26,000
54931	Host Ordinance Items		61	1,500	1,500	1,500
55101	Office Supplies		3,740	6,000	6,000	6,000
55201	Operating Supplies		3,672	6,500	6,500	6,500
55301	Road Materials & Supplies		0	0	0	0
55401	Books, Pubs, & Subs		2,010	3,500	3,500	3,500
55501	Training & Registrations		647	1,500	1,500	1,500
55801	Bad Debt		0	0	0	0
55901	Depreciation OPERATING COSTS		0 166,828	0 113,119	0 113,044	113,044
	or Environde de la constantina della constantina		100,020	110,110	110,011	110,011
56101	Land		0	0	0	0
56201	Buildings		0	0	0	0
56301	Improvements Other Than Buildings		0	0	0	0
56401	Machinery & Equipment		0	0	0	0
56501	Construction in Progress		0	0	0	0
56601	Books, Publications & Library Materials CAPITAL OUTLAY		0 0	0 0	0 0	0
57101	Principal		0	0	0	0
57201	Interest		0	0	0	0
57301	Other Debt Service Costs		0	0	0	0
	DEBT SERVICE		0	0	0	0
58101	Aids to Governmental Agencies		0	0	0	0
58201	Aids to Oovernmental Agencies Aids to Private Organizations		0	0	0	0
58301	Other Grants and Aids		0	0	0	0
30301	GRANTS AND AIDS		0	0	0	0
59101	Transfers		0	0	0	0
59801	Reserves		0	0	0	0
	NON-OPERATING COSTS		0	0	0	0
	TOTAL BUDGET	œ	4 400 CED ©	4 200 474 ¢	4 240 824 ft	4 240 924
	TOTAL BUDGET	\$	1,196,658 \$ 	1,200,471 \$	1,240,834 \$	1,240,834
	RESOURCES					
	General Fund Revenues	\$	1,196,658 \$	1,200,471 \$	1,240,834 \$	1,240,834
	DRC Fees	-	0	0	0	0
	Miscellaneous Fees		0	0	0	0
	TOTAL DEVENIUES		4.400.050.0	4 000 474 *	4.040.004.	4.040.001
	TOTAL REVENUES	\$	<u>1,196,658</u> \$	1,200,471 \$	1,240,834 \$	1,240,834

FUND: Development Review
FUNCTION: General Government
ACTIVITY: Comprehensive Planning

DEPARTMENT: Development Services
DIVISION: Development Review
COST CENTER: Development Review



Account	_Title		Actual FY 14-15	Adopted FY 15-16	Proposed FY 16-17	Adopted FY 16-17
51101	Executive Salaries	\$	0 \$	0\$	0 \$	0
51201	Regular Salaries & Wages		234,630	284,201	324,696	324,696
51301	Other Salaries & Wages		0	0	0	0
51401	Overtime		0 0	0 0	0	0
51501	Special pay					
52101 52201	FICA Taxes Retirement Contributions		17,436	21,742	24,839	24,839
52301	Life & Health Insurance		17,211 39,973	20,633 54,000	27,399 63,000	27,399 63,000
52401	Workers' Compensation		1,273	3,773	4,814	4,814
52501	Unemployment Compensation		0	0	0	0
02001	PERSONNEL COSTS		310,523	384,349	444,748	444,748
53101	Professional Services		0	0	0	0
53201	Accounting & Auditing		0	0	0	0
53301	Court Reporter Services		0	0	0	0
53401	Other Contractual Services		0	0	0	0
53501	Investigations		0	0	0	0
53601	Pension Benefits		0	0	0	0
54001	Travel & Per Diem		0	0	0	0
54101	Communications		2,518	2,500	2,500	2,500
54201	Postage & Freight		0	0	0	0
54301	Utility Services		0	0	0	0
54401	Rentals & Leases		0	0	0	0
54501	Insurance		0	0	0	0
54601	Repair & Maintenance Services		3,621	15,208	15,208	15,208
54701	Printing & Binding		0	0	0	0
54801	Promotional Activities		0	0	0	0
54901	Other Current Charges & Obligations		0	0	0	0
54931	Host Ordinance Items		0	0	0	0
55101	Office Supplies		0	1,000	1,000	1,000
55201	Operating Supplies		10,165	12,000	12,000	12,000
55301	Road Materials & Supplies		0	0	0	0
55401 55501	Books, Pubs, & Subs		0	575 500	575 500	575 500
55801	Training & Registrations Bad Debt		0	0	0	0
55901	Depreciation		0	2,170	0	0
33301	OPERATING COSTS		16,304	33,953	31,783	31,783
56101	Land		0	0	0	0
56201	Buildings		0	0	0	0
56301	Improvements Other Than Buildings		0	0	0	0
56401	Machinery & Equipment		0	0	0	0
56501	Construction in Progress		0	0	0	0
56601	Books, Publications & Library Materials			0	0	0
	CAPITAL OUTLAY		0	0	0	0
57101	Principal		0	0	0	0
57201	Interest		0	0	0	0
57301	Other Debt Service Costs		0	0	0	0
	DEBT SERVICE		0	0	0	0
58101	Aids to Governmental Agencies		0	0	0	0
58201	Aids to Private Organizations		0	0	0	0
58301	Other Grants and Aids		0	0	0	0
00001	GRANTS AND AIDS		0	0	0	0
59101	Transfers		0	0	0	0
59801	Reserves		0	19,253	25,069	25,069
39601	NON-OPERATING COSTS		0 -	19,253	25,069	25,069
		œ	200 000 €	, ,,,,,,,,,,,,,,,,,,,,,,,,,,,,,,,,,,,,		
	TOTAL BUDGET	\$	326,828 \$	437,555 \$	501,600 \$	501,600
	RESOURCES					
	General Fund Revenues	\$	0 \$	0 \$	0 \$	0
	DRC Fees	Ψ	233,434	147,250	190,000	190,000
	Site Inpections		168,662	142,500	152,000	152,000
	Land Use		163,650	133,000	147,250	147,250
	Depreciation		0	2,170	0	0
	Construction Permit Fees		14,150	12,635	12,350	12,350
	Fund Balance		(253,068)	0	0	0
	TOTAL REVENUES	\$	326,828 \$	437,555 \$	501,600 \$	501,600

DEPARTMENT: Development Services
DIVISION: Geographic Information Systems
COST CENTER: Geographic Information Systems FUND: General FUNCTION: General Government ACTIVITY: Finance & Administrative



Account	Title		Actual FY 14-15	Adopted FY 15-16	Proposed FY 16-17	Adopted FY 16-17
51101	Executive Salaries	\$	0 \$	0\$	0\$	0
51201	Regular Salaries & Wages		267,356	263,043	261,393	261,393
51301	Other Salaries & Wages		0	0	0	0
51401 51501	Overtime Special pov		0	0	0	0
51501 52101	Special pay FICA Taxes		19,330	20,123	19,996	19,996
52201	Retirement Contributions		19,614	19,097	19,656	19,656
52301	Life & Health Insurance		61,744	45,000	45,000	45,000
52401	Workers' Compensation		665	825	662	662
52501	Unemployment Compensation PERSONNEL COSTS	_	<u>0</u> 368,708	348,088	<u>0</u> 346,707	<u>0</u> 346,707
53101	Professional Services		0	14,000	0	0
53201	Accounting & Auditing		0	0 0	0 0	0
53301 53401	Court Reporter Services Other Contractual Services		12,000	6,000	20,900	20,900
53501	Investigations		12,000	0,000	20,900	20,900
53601	Pension Benefits		0	0	0	0
54001	Travel & Per Diem		407	2,000	2,000	2,000
54101	Communications		1,012	1,000	1,600	1,600
54201	Postage & Freight		0	100	100	100
54301	Utility Services		0	0	0	0
54401	Rentals & Leases		0	0	0	0
54501	Insurance		0	0	0	0
54601	Repair & Maintenance Services		0	5,000	5,000	5,000
54701	Printing & Binding		0	0	0	0
54801	Promotional Activities		0	0	0	0
54901	Other Current Charges & Obligations		0	0	0	0
54931	Host Ordinance		0	0	0	0
55101	Office Supplies		205	3,000	1,500	1,500
55201	Operating Supplies		9,058	1,000	1,000	1,000
55301	Road Materials & Supplies		0	0	0	0
55401	Books, Publications, Subscriptions & Memberships		0	500	500	500
55501	Training & Registrations		279	500	500	500
55801	Bad Debt		0	0	0	0
55901	Depreciation	_	0	0	0	0
	OPERATING COSTS		22,961	33,100	33,100	33,100
56101	Land		0	0	0	0
56201	Buildings		0	0	0	0
56301	Improvements Other Than Buildings		0	0	0	0
56401	Machinery & Equipment		0	0	3,000	3,000
56501	Construction in Progress		0	0	0	0
56601	Books, Publications & Library Materials	_	0	0	0	0
	CAPITAL OUTLAY		0	0	3,000	3,000
57101	Principal		0	0	0	0
57201	Interest		0	0	0	0
57301	Other Debt Service Costs	_	0	0	0	0
	DEBT SERVICE		0	0	0	0
58101	Aids to Governmental Agencies		0	0	0	0
58201	Aids to Private Organizations		0	0	0	0
58301	Other Grants and Aids		0	0	0	0
	GRANTS AND AIDS		0	0	0	0
59101	Transfers		0	0	0	0
59801	Reserves		0	0	0	0
	NON-OPERATING COSTS	_	0	0	0	0
	TOTAL BUDGET	\$	391,670 \$	381,188 \$	382,807 \$	382,807
	RESOURCES					
	General Fund Revenues	\$	391,670 \$	381,188 \$	382,807 \$	382,807
	TOTAL REVENUES	\$	391,670 \$	381,188 \$	382,807 \$	382,807
		–		σσ1,100 ψ	σσ2,σστ ψ	502,001

HUMAN RESOURCES
DEPARTMENT



DEPARTMENT: HUMAN RESOURCES



MISSION STATEMENT

To provide efficient, responsive services that enhance the quality of life, meet common needs, and promote a safe and healthy community.

OBJECTIVES

The Human Resource department provides services, innovative HR leadership and operations to BCC employees and managers in the areas of classification, compensation, training and development, recruitment and placement, employee and labor relations, and employee benefits. The Human Resource department also ensures BCC compliance with all applicable employment-related local, state and federal laws and regulations. Additionally, Human Resources administers the group medical, dental, life, retirement, deferred compensation and cafeteria plan benefits to all County employees serviced by the BCC HR staff.

GOAL

Escambia County employees are our primary customers. Our goal is to develop and administer policies, practices and systems that attract and retain the highest caliber workforce available. In doing so, we will help ensure the highest levels of ethics, morale, work quality, training, communications, teamwork, productivity and customer service skills of all County employees.

Our goal is to help assure Escambia County government becomes a leader in "world class customer service" through continuous quality improvement philosophies. As such, we will strive to become the "employer of choice" in the Escambia County commuting area.

We are fully committed to promoting and providing an employment environment that is compliant with all employment, and EEO laws, rules, and regulations. The Human Resource department encourages a management leadership style that supports a balance between a safe, healthy, fair, rewarding, and career oriented work environment and our employee's personal life.

"Escambia County Government is a great place to work"

PERFORMANCE MEASURES

	FY 2013-14	FY 2014-15	FY 2015-16	FY 2016-17
Performance Measures	Actual	Actual	Estimate	Estimate
Number of Vacancies	300	326	260	315
Number of Positions Filled	300	326	206	303
Average Turnover Rate	18.18%	10.76%	12.57%	12.5%
Number of FMLA Leaves	246	169	285	285
Number of Employee Training Session	32	77	65	90
Number of Retirements	51	72	75	85
Number of Veteran's Services Encounters	-	-	-	500
Personnel Actions Processed	942	1241	1100	1500
Medical Utilization (Premium vs. Claims)	67.73%	74.14%	83%	83%
Medical Claims	\$13,518,965	\$15,726,465	\$15,229,268	\$16,750,000
Dental Claims	\$753,267	\$819,843	\$830,000	\$850,000

^{*}Increased estimates due to additional personnel from the jail and library transitions

STATUTORY RESPONSIBILITIES

BCC Policies, Code of Ordinances; and Administrative Code. EEO/Title VII; ADA; ADEA; FLSA; FLSA-Child Labor; Equal Pay Act; FL Wage & Hour Law; Federal and FL Record Retention Statues; Veterans' Preference (Chapter 295 Florida Statutes); INS-I-9, Uniform Guidelines; Collective Bargaining Agreements, FLSA; PERC; PERA; NMB; Labor – Management Reporting and Disclosure Act; Taft-Hartley; NLRB HIPAA, COBRA, USESSA, TAMRA, IRS Code and Regulations, ERISA, Florida Statues 121 and Florida Retirement Rules (December 1996), Florida Statues 119, FMLA, Medicare, Medicaid, Affordable Care Act.

DEPARTMENT: HUMAN RESOURCES



ADVISORY BOARD

Not applicable

BENCHMARKING

Benchmark Data	Escambia County	Benchmark
# of HR Staff per 100 employees*	.83	1.1 - Median
# of HR/Benefits Staff per 100 employees*	.18	1.1 - Median
# of HR/Benefits Staff per 100 employees/retirees*	.16	1.1 - Median
Employer/Employee Health Insurance Contribution %	84% / 16%	84% / 16% State of Florida

Benchmark Sources: Bloomberg BNA's HR Department Benchmarks and Analysis 2015-2016

SIGNIFICANT CHANGES FOR FY 2016-2017

FY 2016-2017 Changes

- Use of an automated workflow for Personnel Action Forms using FormTraxx.
- On-boarding improvements to include a power form that will populate new hire paperwork and capture the employee's signature using newly acquired tablet technology.
- Negotiations with the International Association of EMTs and Paramedics/National Association of Government Employees/Service Employees International Union.
- Fair Labor Standards Act increased salary test for overtime exemption from \$23,660 to approximately \$50,000.
- Affordable Care Act (ACA) reporting of dependents on the 1095-B forms.
- Preparation of an RFP for the Employee Assistance Program (EAP).
- A Compensation study may be conducted and will require HR to evaluate and plan for any recommended changes for the next fiscal year.
- Possibility of implementing a robust applicant tracking and on-boarding system.
- Evaluate transitioning from paper employee records to digital records.

STAFFING ALLOCATION

Position Classification	Pay <u>Grade</u>	2014-15 Authorized	2015-16 <u>Authorized</u>	2016-17 Adopted
<u>Human Resources</u>				
Department Director III	E83	1	1	1
Human Resources Assistant I	B21	1	1	1
Human Resources Associate II	B31	8	7	8
Human Resources Manager	D63	0	1	1
Human Resources Supervisor	C52	3	1	1
Human Resources Supervisor Employment	C43	0	1	1
Human Resources Supervisor-HRIS	C43	1	1	1
Office Support Assistant	A11	1	1	1
Veterans Affairs Officer	B32	0	1	1
TOTAL		15	15	16

FUND: General Government ACTIVITY: Finance & Administrative

DEPARTMENT: Human Resources Department DIVISION: Human Resources Department

COST CENTER: Administration



	Account	Title	Actual FY 14-15	Adopted FY 15-16	Proposed FY 16-17	Adopted FY 16-17
ST2011 Regular Salaries & Wages 594,586 600,324 611,922 611,922 611,922 611,922 611,922 611,922 611,922 611,922 611,922 611,922 611,922 611,922 611,922 611,922 611,922 611,922 611,922 611,922 611,922 611,922 611,922 611,922 611,922 611,922 611,922 611,922 611,922 611,922 611,922 611,922 611,922 611,922 611,922 611,922 611,922 611,922 611,922 611,922 611,922 611,922 611,922 611,922 611,922 611,922 611,922 611,922 611,922 611,922 611,922 611,922 611,922 611,922 611,922 611,922 611,922 611,922 611,922 611,922 611,922 611,922 611,922 611,922 611,922 611,922 611,922 611,922 611,922 611,922 611,922 611,922 611,922 611,922 611,922 611,922 611,922 611,922 611,922 611,922 611,922 611,922 611,922 611,922 611,922 611,922 611,922 611,922 611,922 611,922 611,922 611,922 611,922 611,922 611,922 611,922 611,922 611,922 611,922 611,922 611,922 611,922 611,922 611,922 611,922 611,922 611,922 611,922 611,922 611,922 611,922 611,922 611,922 611,922 611,922 611,922 611,922 611,922 611,922 611,922 611,922 611,922 611,922 611,922 611,922 611,922 611,922 611,922 611,922 611,922 611,922 611,922 611,922 611,922 611,922 611,922 611,922 611,922 611,922 611,922 611,922 611,922 611,922 611,922 611,922 611,922 611,922 611,922 611,922 611,922 611,922 611,922 611,922 611,922 611,922 611,922 611,922 611,922 611,922 611,922 611,922 611,922 611,922 611,922 611,922 611,922 611,922 611,922 611,922 611,922 611,922 611,922 611,922 611,922 611,922 611,922 611,922 611,922 611,922 611,922 611,922 611,922 611,922 611,922 611,922 611,922 611,922 611,922 611,922 611,922 611,922 611,922 611,922 611,922 611,922 611,922 611,922 611,922 611,922 611,922 611,922						
51301 Other Salarias & Wages 0	51101	Executive Salaries	\$ 0 \$	0 \$	0 \$	0
St401 Overlime	51201	Regular Salaries & Wages	594,368	600,324	611,922	611,922
Stool Special pay		Other Salaries & Wages				
S2201 FICA Taxes						
S2201 Reitmement Contributions			,	,	,	,
E2301 Life & Health Insurance 98,347 108,000 108,000 108,000 52401 Vorkers Compensation 1,556 1,516 1,561 1,561 1,561 1,561 1,561 1,561 1,561 1,561 1,561 1,561 1,561 1,561 1,561 1,561 1,561 1,561 1,561 1,561 1,561 1,561 1,561 1,561 1,561 1,561 1,561 1,561 1,561 1,561 1,561 1,561 1,561 1,561 1,561 1,561 1,561 1,561 1,561 1,561 1,561 1,561 1,561 1,561 1,561 1,561 1,561 1,561 1,561 1,561 1,561 1,561 1,561 1,561 1,561 1,561 1,561 1,561 1,561 1,561 1,561 1,561 1,561 1,561 1,561 1,561 1,561 1,561 1,561 1,561 1,561 1,561 1,561 1,561 1,561 1,561 1,561 1,561 1,561 1,561 1,561 1,561 1,561 1,561 1,561 1,561 1,561 1,561 1,561 1,561 1,561 1,561 1,561 1,561 1,561 1,561 1,561 1,561 1,561 1,561 1,561 1,561 1,561 1,561 1,561 1,561 1,561 1,561 1,561 1,561 1,561 1,561 1,561 1,561 1,561 1,561 1,561 1,561 1,561 1,561 1,561 1,561 1,561 1,561 1,561 1,561 1,561 1,561 1,561 1,561 1,561 1,561 1,561 1,561 1,561 1,561 1,561 1,561 1,561 1,561 1,561 1,561 1,561 1,561 1,561 1,561 1,561 1,561 1,561 1,561 1,561 1,561 1,561 1,561 1,561 1,561 1,561 1,561 1,561 1,561 1,561 1,561 1,561 1,561 1,561 1,561 1,561 1,561 1,561 1,561 1,561 1,561 1,561 1,561 1,561 1,561 1,561 1,561 1,561 1,561 1,561 1,561 1,561 1,561 1,561 1,561 1,561 1,561 1,561 1,561 1,561 1,561 1,561 1,561 1,561 1,561 1,561 1,561 1,561 1,561 1,561 1,561 1,561 1,561 1,561 1,561 1,561 1,561 1,561 1,561 1,561 1,561 1,561 1,561 1,561 1,561 1,561 1,561 1,561 1,561 1,561 1,561 1,561 1,561 1,561 1,561 1,561 1,561 1,561 1,561 1,561 1,561 1,561 1,561 1,561 1,561 1,561 1,561 1,561 1,561 1,561 1,561 1,56						,
E2401 Workers' Compensation						
EPESONNEL COSTS						
PERSONNEL COSTS		·				
S2201 Accounting & Auditing 0	02001		 			
S2201 Accounting & Auditing 0	53101	Professional Services	25,258	27,000	32,000	35,000
53401 Other Contractual Services 0	53201	Accounting & Auditing				
53501 Investigations 0	53301	Court Reporter Services	0	0	0	0
53601 Pension Benefits 0	53401	Other Contractual Services	0	0	0	0
54001 Travel & Per Diem						
54101 Communications						
54201 Postage & Freight 195 3,000 3,000 3,000 5,4301 Utility Services 0 0 0 0 0 0 0 0 0						
S4301 Utility Services						
Set Continue					,	
S4501 Insurance 0						
Select Repair & Maintenance Services 3,464 2,000 2,000 2,000 54701 Printing & Binding 0 0 100 100 100 54801 Promotional Activities 7.44 5,000 0 0 0 0 54901 Most Current Charges & Obligations 7,658 4,000 4,000 9,000 54931 Most Ordinance 0 0 0 0 0 0 0 0 0						
54701 Printing & Binding 0 100 100 100 54801 Other Current Charges & Obligations 7,658 4,000 4,000 9,000 54931 Host Ordinance 0 0 0 0 0 55101 Office Supplies 20,114 1,000 10,000 15,000 55201 Operating Supplies 6,716 3,000 3,000 3,000 55201 Road Materials & Supplies 0 0 0 0 0 55401 Books, Pubs, & Subs 9,215 3,500 3,500 3,500 55801 Bad Debt 0 0 0 0 0 0 55901 Depreciation 0 0 0 0 0 0 56101 Land 0 0 0 0 0 0 56201 Digreciation 0 0 0 0 0 0 56201 Improvements Other Than Buildings 0						
Section Promotional Activities 744 5,000 0 0 0 0 0 0 0 0 0		•	,			
S4901 Other Current Charges & Obligations 7,658 4,000 4,000 9,000 54931 Host Ordinance 0 0 0 0 0 0 0 0 0						
Host Ordinance						
55101 Office Supplies 20.114 10.000 10.000 10.000 55201 Operating Supplies 6,716 3.000 3.000 3.000 3.000 55301 Road Materials & Supplies 0 0 0 0 0 0 0 0 0			,	,	,	,
S5201 Operating Supplies 6,716 3,000 3,000 3,000 55301 Road Materials & Supplies 0 0 0 0 0 0 0 0 0						
S5301 Road Materials & Supplies 0 0 0 0 0 0 0 0 0					,	
S5401 Books, Pubs, & Subs 9,215 3,500 3,500 3,500 55501 Training & Registrations 2,190 7,700 7,700 7,700 7,700 55801 Bad Debt 0 0 0 0 0 0 0 0 0 0 0 0 0 0 0 0 0 0						
S5501 Training & Registrations 2,190 7,700 7,700 7,700 55801 Bad Debt 0 0 0 0 0 0 0 0 0 0 0 0 0 0 0 0 0 0						
55801 Bad Debt Depreciation OPERATING COSTS 0 0 0 0 0 0 0 0 0 0 0 0 0 0 0 0 0 0 0 0 0 0 0 0 0 0 0 0 0 0 0 0 0 0 0 0 0 0 0 0 0 0 0 0 0 0 0 0 0 0 0 0 0 0 0 0 0 0 0 0 0 0 0 0 0 0 0 0 0 0 0 0 0 0 0 0 0 0 0 0 0 0 0 0 0 0 0 0 0 0 0 0 0 0 0 0 0 0 0 0 0 0 0					7,700	
OPERATING COSTS 76,001 67,000 67,000 75,000						
56101 Land 0 0 0 0 0 0 0 0 0 0 0 0 0 0 0 0 0 0 0 0 0 0 0 0 0 0 0 0 0 0 0 0 0 0 0 0 0 0 0 0 0 0 0 0 0 0 0 0 0 0 0 0 0 0 0 0 0 0 0 0 0 0 0 0 0 0 0 0 0 0 0 0 0 0 0 0 0 0 0 0 0 0 0 0 0 0 0 0 0 0 0 0 0 0 0 0 0 0 0 0 0 0 0 0 0<	55901	Depreciation	0	0		0
56201 Buildings 0 0 0 0 56301 Improvements Other Than Buildings 0 0 0 0 56401 Machinery & Equipment 1,580 0 0 0 0 56501 Construction in Progress 0 0 0 0 0 56601 Books, Publications & Library Materials 0 0 0 0 0 567101 Principal 0 0 0 0 0 57101 Principal 0 0 0 0 0 0 57201 Interest 0 0 0 0 0 0 57301 Other Debt Service Costs 0 0 0 0 0 58101 Aids to Governmental Agencies 0 0 0 0 0 58201 Aids to Private Organizations 0 0 0 0 0 58301 Other Grants and Aids 0 0 0 0 0 59801		OPERATING COSTS	76,001	67,000	67,000	75,000
56201 Buildings 0 0 0 0 56301 Improvements Other Than Buildings 0 0 0 0 56401 Machinery & Equipment 1,580 0 0 0 0 56501 Construction in Progress 0 0 0 0 0 56601 Books, Publications & Library Materials 0 0 0 0 0 567101 Principal 0 0 0 0 0 57101 Principal 0 0 0 0 0 0 57201 Interest 0 0 0 0 0 0 57301 Other Debt Service Costs 0 0 0 0 0 58101 Aids to Governmental Agencies 0 0 0 0 0 58201 Aids to Private Organizations 0 0 0 0 0 58301 Other Grants and Aids 0 0 0 0 0 59801	56101	Land	0	0	0	0
Improvements Other Than Buildings						
56401 Machinery & Equipment 1,580 0 0 0 56501 Construction in Progress 0 0 0 0 0 56601 Books, Publications & Library Materials 0 0 0 0 0 57101 Principal 0 0 0 0 0 57201 Interest 0 0 0 0 0 57301 Other Debt Service Costs 0 0 0 0 0 58101 Aids to Governmental Agencies 0 0 0 0 0 58201 Aids to Governmental Agencies 0 0 0 0 0 58201 Aids to Governmental Agencies 0 0 0 0 0 58201 Aids to Governmental Agencies 0 0 0 0 0 58201 Aids to Private Organizations 0 0 0 0 0 6RANTS AND AIDS 0 0		<u> </u>				
56501 Construction in Progress 0 0 0 0 0 0 0 0 0 0 0 0 0 0 0 0 0 0 0 0 0 0 0 0 0 0 0 0 0 0 0 0 0 0 0 0 0 0 0 0 0 0 0 0 0 0 0 0 0 0 0 0 0 0 0 0 0 0 0 0 0 0 0 0 0 0 0 0 0 0 0 0 0 0 0 0 0 0 0 0 0 0 0 0 0 0 0 0 0 0 0 0 0 0 0 0 0 0 0 0 0 0 0 0	56401		1,580			
CAPITAL OUTLAY	56501		0	0	0	0
57101 Principal 0 0 0 0 57201 Interest 0 0 0 0 0 57301 Other Debt Service Costs 0 0 0 0 0 0 0 0 0 0 0 0 0 0 0 0 0 0 0 0 0 0 0 0 0 0 0 0 0 0 0 0 0 0 0 0 0 0 0 0 0 0 0 0 0 0 0 0 0 0 0 0 0 0 0 0 0 0 0 0 0 0 0 0 0 0 0 0 0 0 0 0 0 0 0 0 0 0 0 0 0 0 0 0 0 0 0 <	56601	Books, Publications & Library Materials				0
57201 Interest 0 0 0 0 57301 Other Debt Service Costs DEBT SERVICE 0 0 0 0 0 58101 Aids to Governmental Agencies 0 0 0 0 0 58201 Aids to Private Organizations 0 0 10,000 10,000 10,000 58301 Other Grants and Aids GRANTS AND AIDS 0 0 0 0 0 0 0 0 0 0 0 0 0 0 0 0 0 0 0 0 0 0 0 0 0 0 0 0 0 0 0 0 0 0 0 0 0 0 0 0 0 0 0 0 0 0 0 0 0 0 0 0 0 0 0 0 0 0 0 0 0 0 0 0 0		CAPITAL OUTLAY	1,580	0	0	0
57201 Interest 0 0 0 0 57301 Other Debt Service Costs DEBT SERVICE 0 0 0 0 0 0 0 0 0 0 0 0 0 0 0 0 0 0 0 0 0 0 0 0 0 0 0 0 0 0 0 0 0 0 0 0 0 0 0 0 0 0 0 0 0 0 0 0 0 0 0 0 0 0 0 0 0 0 0 0 0 0 0 0 0 0 0 0 0 0 0 0 0 0 0 0 0 0 0 0 0 0 0 0 0 0 0 0 0 0 0 0 0 0 0	57101	Principal	0	0	0	0
DEBT SERVICE 0 0 0 0 58101 Aids to Governmental Agencies 0 0 0 0 58201 Aids to Private Organizations 0 0 0 10,000 58301 Other Grants and Aids GRANTS AND AIDS 0 0 0 0 0 59101 Transfers Transfers 0 0 0 0 0 0 59801 Reserves NON-OPERATING COSTS 0 0 0 0 0 0 0 0 0 0 0 0 0 0 0 0 0 0 0 0 0 0 0 0 0 0 0 0 0 0 0 0 0 0 0 0 0 0 0 0 0 0 0 0 0 0 0 0 0 0 0 0 0 0 0 0 0 0 0		·	0		0	0
58101 Aids to Governmental Agencies 0 0 0 0 58201 Aids to Private Organizations 0 0 10,000 10,000 58301 Other Grants and Aids 0 0 0 0 GRANTS AND AIDS 0 0 0 10,000 59101 Transfers 0 0 0 0 59801 Reserves 0 0 0 0 NON-OPERATING COSTS 0 0 0 0 0 TOTAL BUDGET \$ 877,708 \$ 890,856 \$ 917,891 \$ 925,891 RESOURCES \$ 877,708 \$ 890,856 \$ 917,891 \$ 925,891	57301	Other Debt Service Costs	0	0	0	0
58201 Aids to Private Organizations 0 0 10,000 10,000 10,000 10,000 10,000 10,000 10,000 10,000 10,000 10,000 10,000 10,000 10,000 10,000 10,000 10,000 10,000 10,000 10,000 10,000 10,000 10,000 10,000 10,000 10,000 10,000 10,000 10,000 10,000 10,000 10,000 10,000 10,000 10,000 10,000 10,000 10,000 10,000 10,000 10,000 10,000 10,000 10,000 0 0 0 0 0 0 0 0 0 0 0 0 0 0 0 0 0 0 0 0 0 0 0 0 0 0 0 0 0 10,000 0 0 0 0 0 0 0 0 0 0 0 0 0 0 0 0 0 <td></td> <td>DEBT SERVICE</td> <td>0</td> <td>0</td> <td>0</td> <td>0</td>		DEBT SERVICE	0	0	0	0
58201 Aids to Private Organizations 0 0 10,000 10,000 10,000 10,000 10,000 10,000 10,000 10,000 10,000 10,000 10,000 10,000 10,000 10,000 10,000 10,000 10,000 10,000 10,000 10,000 10,000 10,000 10,000 10,000 10,000 10,000 10,000 10,000 10,000 10,000 10,000 10,000 10,000 10,000 10,000 10,000 10,000 10,000 10,000 10,000 10,000 10,000 10,000 0 0 0 0 0 0 0 0 0 0 0 0 0 0 0 0 0 0 0 0 0 0 0 0 0 0 0 0 0 10,000 0 0 0 0 0 0 0 0 0 0 0 0 0 0 0 0 0 <td>59101</td> <td>Aids to Governmental Agencies</td> <td>0</td> <td>^</td> <td>0</td> <td>0</td>	59101	Aids to Governmental Agencies	0	^	0	0
58301 Other Grants and Aids GRANTS AND AIDS 0 0 0 0 0 0 0 0 0 10,000 10,000 10,000 10,000 10,000 10,000 10,000 10,000 10,000 0 0 0 0 0 0 0 0 0 0 0 0 0 0 0 0 0 0 0 0 0 0 0 0 0 0 0 0 0 0 0 0 0 0 0 0 0 0 0 0 0 0 0 0 0 0 0 0 0 0 0 0 0 0 0 0 0 0 0 0 0 0 0 0 0 0 0 0 0 0 0 0 0 0 0 0 0 0 0 0 0 0						
GRANTS AND AIDS 0 0 10,000 10,000 59101 Transfers 0 0 0 0 0 59801 Reserves 0 0 0 0 0 0 0 0 0 0 0 0 0 0 0 0 0 0 0 0 0 0 0 0 0 0 0 0 0 0 0 0 0 0 0 0 0 0 0 0 0 0 0 0 0 0 0 0 0 0 0 0 0 0 0 0 0 0 0 0 0 0 0 0 0 0 0 0 0 0 0 0 0 0 0 0 0 0 0 0 0 0 0 0 0 0 0 0						10,000
59801 Reserves NON-OPERATING COSTS 0 0 0 0 0 0 0 0 0 0 0 0 0 0 0 0 0 0 0 0 0 0 0 0 0 0 0 0 0 0 0 0 0 0 0 0 0 0 0 0 0 0 0 0 0 0 0 0 0 0 0 0 0 0 0 0 0 0 0 0 0 0 0 0 0 0 0 0 0 0 0 0 0 0 0 0 0 0 0 0 0 0 0 0 0 0 0 0 0 0 0 0 0 0 0 0 0 0 0 0 0 0 0 <	00001		 			10,000
59801 Reserves NON-OPERATING COSTS 0 0 0 0 0 0 0 0 0 0 0 0 0 0 0 0 0 0 0 0 0 0 0 0 0 0 0 0 0 0 0 0 0 0 0 0 0 0 0 0 0 0 0 0 0 0 0 0 0 0 0 0 0 0 0 0 0 0 0 0 0 0 0 0 0 0 0 0 0 0 0 0 0 0 0 0 0 0 0 0 0 0 0 0 0 0 0 0 0 0 0 0 0 0 0 0 0 0 0 0 0 0 0 <	59101	Transfers	0	0	0	0
NON-OPERATING COSTS 0 0 0 0 TOTAL BUDGET \$ 877,708 \$ 890,856 \$ 917,891 \$ 925,891 RESOURCES General Fund Revenues \$ 877,708 \$ 890,856 \$ 917,891 \$ 925,891		Reserves				
RESOURCES General Fund Revenues \$ 877,708 \$ 890,856 \$ 917,891 \$ 925,891						
RESOURCES General Fund Revenues \$ 877,708 \$ 890,856 \$ 917,891 \$ 925,891						
General Fund Revenues \$ 877,708 \$ 890,856 \$ 917,891 \$ 925,891		TOTAL BUDGET	\$ 877,708 \$	890,856 \$	917,891 \$	925,891
		RESOURCES				
TOTAL REVENUES \$ 877,708 \$ 990,856 \$ 917,891 \$ 925,891		General Fund Revenues	\$ 877,708 \$	890,856 \$	917,891 \$	925,891
TOTAL REVENUES \$ 877,708 \$ 890,856 \$ 917,891 \$ 925,891			 			
		TOTAL REVENUES	\$ 877,708 \$	890,856 \$	917,891 \$	925,891

FUND: General Government ACTIVITY: Finance & Administrative

DEPARTMENT: Human Resources Department DIVISION: Human Resources Department COST CENTER: Tuition Reimbursement



Account	Title		Actual FY 14-15	Adopted FY 15-16	Proposed FY 16-17	Adopted FY 16-17
51101	Executive Salaries	\$	0\$	0 \$	0\$	0
51201	Regular Salaries & Wages		0	0	0	0
51301	Other Salaries & Wages		0	0	0	0
51401	Overtime		0	0	0	0
51501	Special pay		0	0	0	0
52101	FICA Taxes		0	0	0	0
52201	Retirement Contributions		0	0	0	0
52301	Life & Health Insurance		0	0	0	0
52401	Workers' Compensation		0	0	0	0
52501	Unemployment Compensation PERSONNEL COSTS	_	0 0	0 -	0 0	0
53101	Professional Services		0	0	0	0
53201	Accounting & Auditing		0	0	0	0
53301	Court Reporter Services		0	0	0	0
53401	Other Contractual Services		0	0	0	0
53501	Investigations		0	0	0	0
53601	Pension Benefits		0	0	0	0
54001	Travel & Per Diem		0	0	0	0
54101	Communications		0	0	0	0
54201	Postage & Freight		0	0	0	0
54301	Utility Services		0	0	0	0
54401	Rentals & Leases		0	0	0	0
54501	Insurance		0	0	0	0
54601	Repair & Maintenance Services		0	0	0	0
54701	Printing & Binding		0	0	0	0
54801	Promotional Activities		0	0	0	0
54901	Other Current Charges & Obligations		0	0	0	0
54931	Host Ordinance		0	0	0	0
55101	Office Supplies		0	0	0	0
55201	Operating Supplies		0	0	0	0
55301	Road Materials & Supplies		0	0	0	0
55401	Books, Pubs, & Subs		0	1,000	1,000	1,000
55501	Training & Registrations		6,373	24,000	24,000	24,000
55801	Bad Debt		0	0	0	0
55901	Depreciation		0	0	0	0
	OPERATING COSTS		6,373	25,000	25,000	25,000
56101	Land		0	0	0	0
56201	Buildings		0	0	0	0
56301	Improvements Other Than Buildings		0	0	0	0
56401	Machinery & Equipment		0	0	0	0
56501	Construction in Progress		0	0	0	0
56601	Books, Publications & Library Materials		0	0	0	0
30001	CAPITAL OUTLAY	_	0	0	0	0
57101	Principal		0	0	0	0
57201	Interest		0	0	0	0
57301	Other Debt Service Costs		0	0	0	0
0,001	DEBT SERVICE	_				0
58101	Aids to Governmental Agencies		0	0	0	0
58201	Aids to Private Organizations		0	0	0	0
58301	Other Grants and Aids	_	0	0	0	0
	GRANTS AND AIDS		0	0	0	0
59101	Transfers		0	0	0	0
59801	Reserves		0	0	0	0
	NON-OPERATING COSTS		0	0	0	0
	TOTAL BUDGET	æ	C 070 f	05 000 f	05 000 f	05.000
	TOTAL BUDGET	\$_	6,373 \$	25,000 \$	25,000 \$	25,000
	RESOURCES					
	General Fund Revenues	\$	6,373 \$	25,000 \$	25,000 \$	25,000
	TOTAL DEVENUES	<u>_</u>	6 070 A	0F 000 ft	05 000 ft	05.000
	TOTAL REVENUES	\$_	6,373 \$	25,000 \$	25,000 \$	25,000

FUND: Escambia County Restricted Fund FUNCTION: General Government ACTIVITY: Finance & Administrative

DEPARTMENT: Human Resources Department Human Resources Department COST CENTER: Employee Morale and Welfare



Account	Title		Actual FY 14-15	Adopted FY 15-16	Proposed FY 16-17	Adopted FY 16-17
51101	Executive Salaries	\$	0 \$	0\$	0 \$	0
51201	Regular Salaries & Wages	Ψ	0	0	0	0
51301	Other Salaries & Wages		5,197	6,600	7,200	7,200
51401	Overtime		0	0,000	7,200	7,200
			0	0	0	0
51501	Special pay			0	0	
52101	FICA Taxes		397		-	0
52201	Retirement Contributions		0	0	0	0
52301	Life & Health Insurance		0	0	0	0
52401	Workers' Compensation		0	0	0	0
52501	Unemployment Compensation PERSONNEL COSTS		0 5,594	6,600	7,200	7,200
53101	Professional Services		0	0	0	0
53201	Accounting & Auditing		0	0	0	0
53301	Court Reporter Services		0	0	0	0
53401	Other Contractual Services		0	0	0	0
53501	Investigations		0	0	0	0
53601	Pension Benefits		0	0	0	0
54001	Travel & Per Diem		0	0	0	0
54101	Communications		655	0	700	700
54201	Postage & Freight		0	0	0	0
54301	Utility Services		0	0	0	0
54401	Rentals & Leases		0	0	0	0
54501	Insurance		0	0	0	0
54501 54601			0	0	0	0
54701	Repair & Maintenance Services		0	0	0	0
	Printing & Binding					
54801	Promotional Activities		0	0	0	0
54901	Other Current Charges & Obligations		0	0	0	0
54931	Host Ordinance Items		17,174	10,000	12,350	12,350
55101	Office Supplies		0	0	0	0
55201	Operating Supplies		628	500	650	650
55301	Road Materials & Supplies		0	0	0	0
55401	Books, Pubs, & Subs		0	0	0	0
55501	Training & Registrations		0	0	0	0
55801	Bad Debt		0	0	0	0
55901	Depreciation		0	0	0	0
	OPERATING COSTS		18,457	10,500	13,700	13,700
56101	Land		0	0	0	0
56201	Buildings		0	0	0	0
56301	Improvements Other Than Buildings		0	0	0	0
56401	Machinery & Equipment		0	0	0	0
56501	Construction in Progress		0	0	0	0
56601	Books, Publications & Library Materials		0	0	0	0
	CAPITAL OUTLAY	_	0	0	0	0
57101	Principal		0	0	0	0
57201	Interest		0	0	0	0
57301	Other Debt Service Costs		0	0	0	0
07001	DEBT SERVICE	_	0	0	0	0
_						
58101	Aids to Governmental Agencies		0	0	0	0
58201	Aids to Private Organizations		0	0	0	0
58301	Other Grants and Aids		0	0	0	0
	GRANTS AND AIDS		0	0	0	0
59101	Transfers		0	0	0	0
59801	Reserves		0	0	0	0
00001	NON-OPERATING COSTS				0	0
	NON OF ENVIRON GOOTS		O	O	O	0
	TOTAL BUDGET	\$	24,051 \$	17,100 \$	20,900 \$	20,900
	RESOURCES					
	Concessions Revenues	\$	24,051 \$	18,000\$	22,000 \$	22,000
	Less: 5% Anticipated Revenues		0	(900)	(1,100)	(1,100)
	TOTAL REVENUES	\$	24,051 \$	17,100 \$	20,900 \$	20,900

FUND: Internal Service Fund
FUNCTION: General Government
ACTIVITY: Finance & Administrative

DEPARTMENT: Human Resources Department DIVISION: Human Resources Department COST CENTER: Employee Assistance Program



Account	Title		Actual FY 14-15	Adopted FY 15-16	Proposed FY 16-17	Adopted FY 16-17
					_	_
51101	Executive Salaries	\$	0 \$	0 \$	0 \$	0
51201	Regular Salaries & Wages	*	0	0	0	0
51301	Other Salaries & Wages		0	0	0	0
51401	Overtime		0	0	0	0
51501	Special pay		0	0	0	0
52101	FICA Taxes		0	0	0	0
52201	Retirement Contributions		0	0	0	0
52301	Life & Health Insurance		0	0	0	0
52401 52501	Workers' Compensation Unemployment Compensation		0 0	0 0	0	0
32301	PERSONNEL COSTS	=	0	0	0	0
53101	Professional Services		32,381	30,000	36,000	40,000
53201	Accounting & Auditing		0	0	0	0
53301	Court Reporter Services		0	0	0	0
53401	Other Contractual Services		0	0	0	0
53501	Investigations		0	0	0	0
53601	Pension Benefits		0	0	0	0
54001	Travel & Per Diem		0	0	0	0
54101	Communications		0	0	0	0
54201	Postage & Freight		0	0	0	0
54301	Utility Services		0	0	0	0
54401	Rentals & Leases		0	0	0	0
54501	Insurance		0	0	0	0
54601 54701	Repair & Maintenance Services		0	0	0	0
54701 54801	Printing & Binding		0 0	0 0	0	0
54901	Promotional Activities Other Current Charges & Obligations		0	0	0	0
55101	Office Supplies		0	0	0	0
55201	Operating Supplies		0	0	0	0
55301	Road Materials & Supplies		0	0	0	0
55401	Books, Pubs, & Subs		0	0	0	0
55501	Training & Registrations		0	0	0	0
55801	Bad Debt		0	0	0	0
55901	Depreciation		0	0	0	0
	OPERATING COSTS	_	32,381	30,000	36,000	40,000
56101	Land		0	0	0	0
56201	Buildings		0	0	0	0
56301	Improvements Other Than Buildings		0	0	0	0
56401	Machinery & Equipment		0	0	0	0
56501	Construction in Progress		0	0	0	0
56601	Books, Publications & Library Materials CAPITAL OUTLAY	_	0	0	0 0	0
57101	Principal		0	0	0	0
57201	Interest		0	0	0	0
57301	Other Debt Service Costs		0	0	0	0
07001	DEBT SERVICE	_	0	0	0	0
58101	Aids to Governmental Agencies		0	0	0	0
58201	Aids to Private Organizations		0	0	0	0
58301	Other Grants and Aids		0	0	0	0
	GRANTS AND AIDS	_	0	0	0	0
59101	Transfers		0	0	0	0
59801	Reserves		0	0	0	0
	NON-OPERATING COSTS		0	0	0	0
	TOTAL BUDGET	\$_	32,381 \$	30,000 \$	36,000 \$	40,000
	RESOURCES					
	Internal Service Fund Revenues	\$	32,381 \$	30,000 \$	36,000 \$	40,000
	TOTAL REVENUES	\$ <u></u>	32,381 \$	30,000 \$	36,000 \$	40,000
		_				

FUND: Internal Service Fund FUNCTION: General Government ACTIVITY: Finance & Administrative DEPARTMENT: Human Resources Department DIVISION: Human Resources Department

COST CENTER: Benefits



Account	Title	 Actual FY 14-15	Adopted FY 15-16	Proposed FY 16-17	Adopted FY 16-17
51101	Executive Salaries	\$ 0 \$	0 \$	0 \$	0
51201	Regular Salaries & Wages	164,348	182,669	219,809	219,809
51301	Other Salaries & Wages	0	0	0	0
51401	Overtime	0	0	0	0
51501	Special pay	0	0	0	0
52101	FICA Taxes	12,011	13,974	16,816	16,816
52201	Retirement Contributions	12,057	18,172	20,499	20,499
52301	Life & Health Insurance	14,085	27,000	36,000	36,000
52401	Workers' Compensation	409	457	556	556
52501	Unemployment Compensation PERSONNEL COSTS	 0 000 040	0 0 0 0 0 0 0	0	0
	PERSONNEL COSTS	202,910	242,272	293,680	293,680
53101	Professional Services	12,649	15,000	15,000	15,000
53201	Accounting & Auditing	0	0	0	0
53301	Court Reporter Services	0	0	0	0
53401	Other Contractual Services	0	0	0	0
53501	Investigations	0	0	0	0
53601	Pension Benefits		0		0
54001 54101	Travel & Per Diem	0	0 0	0	0
54101 54201	Communications	0	4,000	3,000	3,000
54301	Postage & Freight Utility Services	0	4,000	3,000	3,000
54401	Rentals & Leases	0	0	0	0
54501	Insurance	0	0	0	0
54601	Repair & Maintenance Services	0	0	0	0
54701	Printing & Binding	0	0	0	0
54801	Promotional Activities	0	0	0	0
54901	Other Current Charges & Obligations	0	0	0	0
55101	Office Supplies	0	0	0	0
55201	Operating Supplies	6,997	3,000	7,000	7,000
55301	Road Materials & Supplies	0,557	0,000	0	0
55401	Books, Pubs, & Subs	0	0	0	0
55501	Training & Registrations	0	0	0	0
55801	Bad Debt	0	0	0	0
55901	Depreciation	0	0	0	0
	OPERATING COSTS	 19,646	22,000	25,000	25,000
56101	Land	0	0	0	0
56201	Buildings	0	0	0	0
56301	Improvements Other Than Buildings	0	0	0	0
56401	Machinery & Equipment	0	0	0	0
56501	Construction in Progress	0	0	0	0
56601	Books, Publications & Library Materials	0	0	0	0
	CAPITAL OUTLAY	 0	0	0	0
57101	Principal	0	0	0	0
57201	Interest	0	0	0	0
57301	Other Debt Service Costs	0	Ö	0	0
0.00.	DEBT SERVICE	 0 -	0	0	0
58101	Aids to Governmental Agencies	0	0	0	0
58201	Aids to Private Organizations	0	0	0	0
58301	Other Grants & Aids	 0	0	0	0
	GRANTS AND AIDS	0	0	0	0
59101	Transfers	0	0	0	0
59801	Reserves	 0	0	0	0
	NON-OPERATING COSTS	0	0	0	0
	TOTAL BUDGET	\$ 222,556 \$	264,272 \$	318,680 \$	318,680
	RESOURCES				
	Internal Service Fund Revenues	\$ 222,556 \$	264,272 \$	318,680 \$	318,680
	TOTAL REVENUES	\$ 222,556 \$	264,272 \$	318,680 \$	318,680

FUND: Internal Service Fund FUNCTION: General Government ACTIVITY: Finance & Administrative DEPARTMENT: Human Resources Department DIVISION: Human Resources Department

COST CENTER: Health



Account	Title		Actual FY 14-15	Adopted FY 15-16	Proposed FY 16-17	Adopted FY 16-17
				_		
51101	Executive Salaries	\$	0 \$	0 \$	0 \$	0
51201	Regular Salaries & Wages	•	0	0	0	0
51301	Other Salaries & Wages		0	0	0	0
51401	Overtime		0	0	0	0
51501	Special pay		0	0	0	0
52101	FICA Taxes		0	0	0	0
52201	Retirement Contributions		0	0	0	0
52301	Life & Health Insurance		0	0	0	0
52401	Workers' Compensation		0	0	0	0
52501	Unemployment Compensation		0	0	0	0
	PERSONNEL COSTS		0	0	0	0
53101	Professional Services		703,174	650,000	0	0
53201	Accounting & Auditing		0	0	0	0
53301	Court Reporter Services		0	0	0	0
53401	Other Contractual Services		9,689	12,000	19,489,000	19,489,000
53501	Investigations		0	0	0	0
53601	Pension Benefits		0	0	0	0
54001	Travel & Per Diem		0	0	0	0
54101	Communications		2,794	2,800	2,800	2,800
54201	Postage & Freight		0	0	0	0
54301	Utility Services		11,675	11,000	0	0
54401	Rentals & Leases		0	0	0	0
54501	Insurance		20,904,785	21,954,006	2,080,000	2,080,000
54601	Repair & Maintenance Services		0	0	0	0
54701	Printing & Binding		0	0	0	0
54801	Promotional Activities		0	0	0	0
54901	Other Current Charges & Obligations		0	0	0	0
55101	Office Supplies		0	0	0	0
55201	Operating Supplies		3,763	0	6,000	6,000
55301	Road Materials & Supplies		0	0	0	0
55401	Books, Pubs, & Subs		0	0	0	0
55501	Training & Registrations		0	0	0	0
55801	Bad Debt		0	0	0	0
55901	Depreciation		0	0	0	0
	OPERATING COSTS		21,635,880	22,629,806	21,577,800	21,577,800
56101	Land		0	0	0	0
56201	Buildings		0	0	0	0
56301	Improvements Other Than Buildings		0	0	0	0
56401	Machinery & Equipment		0	0	0	0
56501	Construction in Progress		0	0	0	0
56601	Books, Publications & Library Materials		0	0	0	0
	CAPITAL OUTLAY		0	0	0	0
57101	Principal		0	0	0	0
57201	Interest		0	0	0	0
57301	Other Debt Service Costs		0	0	0	0
	DEBT SERVICE		0	0	0	0
58101	Aids to Governmental Agencies		0	0	0	0
58201	Aids to Private Organizations		0	0	0	0
58301	Other Grants and Aids		0	0	0	0
	GRANTS AND AIDS		0	0	0	0
59101	Transfers		0	0	0	0
59801	Reserves		0	0	0	0
0000.	NON-OPERATING COSTS	_	0	0		0
	NON-OI ENATING COOTS		O	O	O	O O
	TOTAL BUDGET	\$	21,635,880 \$	22,629,806 \$	21,577,800 \$	21,577,800
	RESOURCES					
		¢.	24 625 000 ft	22 620 000 4	04 E77 000 A	04 577 000
	Internal Service Fund Revenues	\$	21,635,880 \$	22,629,806 \$	21,577,800 \$	21,577,800
	TOTAL REVENUES	\$	21,635,880 \$	22,629,806 \$	21,577,800 \$	21,577,800
		_				

FUND: Internal Service Fund FUNCTION: General Government ACTIVITY: Finance & Administrative DEPARTMENT: Human Resources Department Human Resources Department COST CENTER: Employee Health Clinic



Account	Title		ctual 14-15	Adopted FY 15-16	Proposed FY 16-17	Adopted FY 16-17
51101	Executive Salaries	\$	0\$	0 \$	0 \$	0
	Regular Salaries & Wages	Ψ	0	0	0	0
	Other Salaries & Wages		0	0	0	0
	Overtime		0	0	0	0
51501	Special pay		0	0	0	0
	FICA Taxes		0	0	0	0
52201	Retirement Contributions		0	0	0	0
52301	Life & Health Insurance		0	0	0	0
52401	Workers' Compensation		0	0	0	0
52501	Unemployment Compensation		0	0	0	0
	PERSONNEL COSTS		0	0	0	0
	Professional Services		0	0	850,000	850,000
	Accounting & Auditing		0	0	0	0
	Court Reporter Services		0	0	0	0
	Other Contractual Services		0	0	12,000	12,000
	Investigations		0	0	0	0
	Pension Benefits		0	0	0	0
	Travel & Per Diem		0	0	0	0
	Communications		0	0	0	0
	Postage & Freight		0	0	0	0
	Utility Services Rentals & Leases		0	0	11,000	11,000
			0 0		0 0	0
	Insurance Repair & Maintenance Services		0	0	0	0
	Printing & Binding		0	0	0	0
	Promotional Activities		0	0	0	0
	Other Current Charges & Obligations		0	0	0	0
	Office Supplies		Ö	0	0	0
	Operating Supplies		0	0	0	0
	Road Materials & Supplies		0	0	0	0
	Books, Pubs, & Subs		0	0	0	0
	Training & Registrations		0	0	0	0
	Bad Debt		0	0	0	0
55901	Depreciation		0	0	0	0
	OPERATING COSTS		0	0	873,000	873,000
	Land		0	0	0	0
	Buildings		0	0	0	0
	Improvements Other Than Buildings		0	0	0	0
	Machinery & Equipment		0	0	0	0
	Construction in Progress		0	0	0	0
56601	Books, Publications & Library Materials CAPITAL OUTLAY		0 —	0 -	0 -	0
57101			0	0	0	0
	Principal		0	0	0	0
	Interest Other Debt Service Costs		0 0	0 0	0	0
37301	DEBT SERVICE		0 -	0 -	0	0
58101	Aids to Governmental Agencies		0	0	0	0
	Aids to Private Organizations		Ö	0	0	0
	Other Grants and Aids		Ö	0	0	0
	GRANTS AND AIDS		0	0	0	0
59101	Transfers		0	0	0	0
	Reserves		0	0	0	0
	NON-OPERATING COSTS	-	0	0	0	0
	TOTAL BUDGET	\$	0 \$	0 \$	873,000 \$	873,000
		¥ <u></u>	<u>~</u>	<u> </u>	<u> </u>	3.3,000
	RESOURCES					
	Internal Service Fund Revenues	\$	0\$	0\$	873,000 \$	873,000
	TOTAL REVENUES	\$	0 \$	0 \$	873,000 \$	873,000
			U C	0.8	873 000 \$	8 13 000

FUND: Internal Service Fund FUNCTION: General Government ACTIVITY: Finance & Administrative DEPARTMENT: Human Resources Department Human Resources Department

COST CENTER: Dental



Account	Title		Actual FY 14-15	Adopted FY 15-16	Proposed FY 16-17	Adopted FY 16-17
51101	Executive Salaries	\$	0 \$	0 \$	0 \$	0
	Regular Salaries & Wages	φ	·			0
51201	o o		0	0	0	
51301	Other Salaries & Wages		0	0	0	0
51401	Overtime		0	0	0	0
51501	Special pay		0	0	0	0
52101	FICA Taxes		0	0	0	0
52201	Retirement Contributions		0	0	0	0
52301	Life & Health Insurance		0	0	0	0
52401	Workers' Compensation		0	0	0	0
52501	Unemployment Compensation		0	0	0	0
	PERSONNEL COSTS		0	0	0	0
53101	Professional Services		75,798	80,000	80,000	80,000
53201	Accounting & Auditing		0	0	0	0
53301	Court Reporter Services		0	0	0	0
53401	Other Contractual Services		819,843	830,000	840,000	840,000
53501	Investigations		0	0	0	0
53601	Pension Benefits		0	0	0	0
54001	Travel & Per Diem		0	0	0	0
54101	Communications		0	0	0	0
54201	Postage & Freight		0	0	0	0
54301	Utility Services		0	0	0	0
54401	Rentals & Leases		0	0	0	0
54501	Insurance		0	0	0	0
54601	Repair & Maintenance Services		0	0	0	0
54701	Printing & Binding		0	0	0	0
54801	Promotional Activities		0	0	0	0
54901			0	0	0	0
	Other Current Charges & Obligations		0	0	0	
55101	Office Supplies					0
55201	Operating Supplies		0	0	0	0
55301	Road Materials & Supplies		0	0	0	0
55401	Books, Pubs, & Subs		0	0	0	0
55501	Training & Registrations		0	0	0	0
55801	Bad Debt		0	0	0	0
55901	Depreciation	_	0	0	0	0
	OPERATING COSTS		895,641	910,000	920,000	920,000
56101	Land		0	0	0	0
56201	Buildings		0	0	0	0
56301	Improvements Other Than Buildings		0	0	0	0
56401	Machinery & Equipment		0	0	0	0
56501	Construction in Progress		0	0	0	0
56601	Books, Publications & Library Materials	_	0	0	0	0
	CAPITAL OUTLAY		0	0	0	0
57101	Principal		0	0	0	0
57201	Interest		0	0	0	0
57301	Other Debt Service Costs	_	0	0	0	0
	DEBT SERVICE		0	0	0	0
58101	Aids to Governmental Agencies		0	0	0	0
58201	Aids to Private Organizations		0	0	0	0
58301	Other Grants and Aids GRANTS AND AIDS	_	0 -	0 0	0 -	0
	GIVANTO AND AIDO		Ü	O	Ü	U
59101	Transfers		0	0	0	0
59801	Reserves		0	0	0	0
	NON-OPERATING COSTS	_	0	0	0	0
	TOTAL BUDGET	\$ <u>_</u>	895,641 \$	910,000 \$	920,000 \$	920,000
	RESOURCES					
	Internal Service Fund Revenues	\$	895,641 \$	910,000 \$	920,000 \$	920,000
	TOTAL REVENUES	\$	895,641 \$	910,000 \$	920,000 \$	920,000
		_				

FUND: Internal Service Fund FUNCTION: General Government ACTIVITY: Finance & Administrative DEPARTMENT: Human Resources Department Human Resources Department

COST CENTER: Life



Account	Title		Actual FY 14-15	Adopted FY 15-16	Proposed FY 16-17	Adopted FY 16-17
51101	Executive Salaries	\$	0 \$	0 \$	0 \$	0
51201	Regular Salaries & Wages	Ψ	0	0	0	0
51301	Other Salaries & Wages		0	0	0	0
51401	Overtime		0	0	0	0
51501	Special pay		0	0	0	0
52101	FICA Taxes		0	0	0	0
52201	Retirement Contributions		0	0	0	0
52301	Life & Health Insurance		0	0	0	0
52401	Workers' Compensation		0	0	0	0
52501	Unemployment Compensation		0	0	0	0
	PERSONNEL COSTS		0	0	0	0
53101	Professional Services		0	0	0	0
53201	Accounting & Auditing		0	0	0	0
53301	Court Reporter Services		0	0	0	0
53401	Other Contractual Services		0	0	0	0
53501	Investigations		0	0	0	0
53601	Pension Benefits		0	0	0	0
54001	Travel & Per Diem		0	0	0	0
54101	Communications		0	0	0	0
54201	Postage & Freight		0	0	0	0
54301	Utility Services		0	0	0	0
54401	Rentals & Leases		0	0	0	0
54501 54601	Insurance		414,570	430,000	430,000 0	430,000
54701	Repair & Maintenance Services Printing & Binding		0	0	0	0 0
54801	Promotional Activities		0	0	0	0
54901	Other Current Charges & Obligations		0	0	0	0
55101	Office Supplies		0	0	0	0
55201	Operating Supplies		0	0	0	0
55301	Road Materials & Supplies		0	0	0	0
55401	Books, Pubs, & Subs		0	0	0	0
55501	Training & Registrations		0	0	0	0
55801	Bad Debt		0	0	0	0
55901	Depreciation		0	0	0	0
	OPERATING COSTS		414,570	430,000	430,000	430,000
56101	Land		0	0	0	0
56201	Buildings		0	0	0	0
56301	Improvements Other Than Buildings		0	0	0	0
56401	Machinery & Equipment		0	0	0	0
56501	Construction in Progress		0	0	0	0
56601	Books, Publications & Library Materials CAPITAL OUTLAY		0 -	0 -	0 -	0
57101	Principal		0	0	0	0
57201	Interest		0	0	0	0
57301	Other Debt Service Costs		0	0	0	0
07001	DEBT SERVICE		0	0	0	0
58101	Aids to Governmental Agencies		0	0	0	0
58201	Aids to Private Organizations		0	0	0	0
58301	Other Grants and Aids	_	0	0	0	0
	GRANTS AND AIDS		0	0	0	0
59101	Transfers		0	0	0	0
59801	Reserves		0	0	0	0
	NON-OPERATING COSTS		0	0	0	0
	TOTAL BUDGET	\$	414,570 \$	430,000 \$	430,000 \$	430,000
	RESOURCES					
		•	444 E 7 0 Ф	400 000 ft	420 000 ft	420.000
	Internal Service Fund Revenues	\$	414,570 \$	430,000 \$	430,000 \$	430,000
	TOTAL REVENUES	\$	414,570 \$	430,000 \$	430,000 \$	430,000

FUND: Internal Service Fund
FUNCTION: General Government
ACTIVITY: Finance & Administrative DEPARTMENT: Human Resources Department
DIVISION: Human Resources Department
COST CENTER: BCBS Health Grant



Account	Title		Actual FY 14-15	Adopted FY 15-16	Proposed FY 16-17	Adopted FY 16-17
51101 51201 51301	Executive Salaries Regular Salaries & Wages Other Salaries & Wages	\$	0 \$ 0 0	0 \$ 0 0	0 \$ 0 0	0 0 0
51401	Overtime		0	0	0	0
51501 52101	Special pay		0	0	0	0
52101	FICA Taxes Retirement Contributions		0	0	0	0
52301	Life & Health Insurance		0	0	0	0
52401	Workers' Compensation		0	0	0	0
52501	Unemployment Compensation PERSONNEL COSTS		0 -	0 0	0 0	0
53101	Professional Services		0	0	0	0
53201	Accounting & Auditing		0	0	0	0
53301	Court Reporter Services		0	0	0	0
53401	Other Contractual Services		0	0	0	0
53501	Investigations		0	0	0	0
53601 54001	Pension Benefits Travel & Per Diem		0	0	0	0
54101	Communications		300	0	0	0
54201	Postage & Freight		0	0	0	0
54301	Utility Services		0	0	0	0
54401	Rentals & Leases		0	0	0	0
54501	Insurance		0	0	0	0
54601	Repair & Maintenance Services		75	0	0	0
54701	Printing & Binding		0	0	0	0
54801	Promotional Activities		0	0	0	0
54901 55101	Other Current Charges & Obligations Office Supplies		0	0	0	0
55201	Operating Supplies		1,090	25,000	300,000	300,000
55301	Road Materials & Supplies		0	0	0	0
55401	Books, Pubs, & Subs		0	0	0	0
55501	Training & Registrations		0	0	0	0
55801	Bad Debt		0	0	0	0
55901	Depreciation OPERATING COSTS		1,465	25,000	300,000	300,000
56101	Land		0	0	0	0
56201 56301	Buildings		0	0	0	0
56401	Improvements Other Than Buildings Machinery & Equipment		0	0	0	0
56499	Equip YR End Reclass		0	0	0	0
56501	Construction in Progress		0	0	0	0
56601	Books, Publications & Library Materials		0	0	0	0
	CAPITAL OUTLAY		0	0	0	0
57101	Principal		0	0	0	0
57201	Interest		0	0	0	0
57301	Other Debt Service Costs DEBT SERVICE	-	0 0	0	0 0	0
E0101	Aide to Covernmental Agencies		0	0	0	0
58101 58201	Aids to Governmental Agencies Aids to Private Organizations		0	0	0	0
58301	Other Grants and Aids		0	0	0	0
-	GRANTS AND AIDS		0	0	0	0
59101	Transfers		0	0	0	0
59801	Reserves		0	0	0	0
	NON-OPERATING COSTS		0	0	0	0
	TOTAL BUDGET	\$	<u>1,465</u> \$	25,000 \$	300,000 \$	300,000
	RESOURCES					
	Internal Service Fund Revenues	\$	1,465 \$	25,000 \$	300,000 \$	300,000
	TOTAL REVENUES	\$	1,465	25,000 \$	300,000 \$	300,000

PARKS & RECREATION DEPARTMENT

-Community Centers

-Equestrian Center

-Park Maintenance

-Park Construction

-Recreational Services







MISSION STATEMENT

To provide efficient, responsive services that enhance the quality of life, meet common needs and promote a safe and healthy community.

OBJECTIVES

- 1. Responsible for the development, management, maintenance, and safety aspects of regional and neighborhood parks, undeveloped parks, boat ramps, and county operated athletic complexes.
- 2. Responsible for the management and maintenance of the Escambia County Equestrian Center, Lake Stone Campground, and the Pensacola Bay Fishing Bridge.
- 3. Provide youth athletic and recreation opportunities through partnerships with non-profit athletic organizations which conduct activities at county owned properties.
- 4. Facilitate county managed or partnered adult athletic leagues and tournaments at county owned facilities which are beneficial to county residents and create local economic impact.

GOAL

The Escambia County Parks and Recreation goal is to provide safe, family oriented, accessible, and aesthetically pleasing recreational facilities. The department will strive to provide, in a balanced manner, quality parks and recreational opportunities to meet the diverse needs of a growing community.

PERFORMANCE MEASURES

Performance Measures	FY 2013/2014 Actual	FY 2014/2015 Actual	FY 2015/16 Estimate	FY 2016/17 Estimate
# of Park Properties Maintained	108	108	111	111
Lake Stone Campground Revenue	\$45,279	\$40,115	\$41,000	\$41,000
Equestrian Center Revenue	\$204,842	\$247,815	\$220,000	\$220,000

- 1. Total number of park properties maintained includes developed and undeveloped parks, athletic parks, boat ramps, and other active and passive recreational areas. The top priority is safety at these properties while offering aesthetically pleasing parks to the citizens of Escambia County and to visitors.
- 2. The Lake Stone Campground continues to serve Escambia County citizens and visitor to our area a low cost family style vacation opportunity, and provides an option rather than travel to other regional destinations.
- 3. The Equestrian Center conducts 30-40 events per year and has demonstrated revenue growth over the past two years. In addition, events held at the Center generate significant economic impact for the County which generated over 15 Million dollars in FY 14-15 and this trend should continue.

STATUTORY RESPONSIBILITIES

The Parks and Recreation Department refers to the Escambia County Code of Ordinances, Chapter 74, for park rules and procedures. In addition, the department strives to meet goals set in the comprehensive master plan.

ADVISORY BOARD

Currently, the Parks and Recreation Department does not work with any advisory boards or committees.

BENCHMARKING

Benchmark Data	Escambia County	Benchmark
Field staff to acres maintained	1:90	1:32

Benchmark Sources: Based on survey of comparable Counties; range is from 1:8 to1:100.



SIGNIFICANT CHANGES FOR FY 2016-2017

No significant changes are anticipated for FY 2016-2017.

STAFFING ALLOCATION									
Position Classification	Pay <u>Grade</u>	2014-15 <u>Authorized</u>	2015-16 Authorized	2016-17 Adopted	_				
Adult Sports									
Recreation Coordinator Recreation Manager*	B22 C42	1 0	0 1	0 1					
TOTAL		1	1	1					
Equestrian Center									
Administrative Assistant Maintenance Technician Maintenance Technician Maintenance Worker Maintenance Worker Marketing & Promotions Coordinator	B22 A13 B22 A12 B21 C42	1 2 0 2 0 1	1 0 2 0 2 1	1 0 2 0 2 1					
TOTAL		6	6	6					
Recreation									
Department Director I	E81	1	1	1					
TOTAL		1	1	1					
Parks Capital Projects - LOST									
Lead Maintenance Technician Maintenance Technician Maintenance Technician Maintenance Worker Maintenance Worker	B23 A13 B22 A12 B21	0 3 0 1 0	1 0 2 0 1	1 0 2 0 1					
TOTAL		4	4	4					
Parks and Marine Maintenance									
Director's Aide Lead Maintenance Technician Maintenance Technician** Maintenance Technician** Program Manager Senior Office Support Assistant***	B22 B23 A13 B22 C43 A12	1 0 11 0 2 0	1 3 0 8 2 0	1 3 0 8 2 1					
TOTAL		14	14	15					
TOTAL DEPARTMENT		26	26	27					

^{*}Salary split 55% Adult Sports & 45% Parks Capital Projects

**One position being funded 40% Parks Maintenance & 60% Parks Capital Projects – LOST

***Salary split 85% Parks Maintenance & 15% Fishing Bridge Fees

FUND: General Fund DEPARTMENT: Parks and Recreation FUNCTION: Culture/Recreation DIVISION: Parks and Recreation COST CENTER: Parks and Recreation



Account	Title		Actual FY 14-15	Adopted FY 15-16	Proposed FY 16-17	Adopted FY 16-17
51101	Executive Salaries	\$	0 \$	0 \$	0 \$	0
51201	Regular Salaries & Wages		106,782	88,545	91,202	91,202
51301 51401	Other Salaries & Wages Overtime		0 0	0	0	0
51501	Special pay		0	0	0	0
52101	FICA Taxes		8,092	6,774	6,977	6,977
52201	Retirement Contributions		7,731	6,428	19,855	19,855
52301	Life & Health Insurance		7,008	9,000	9,000	9,000
52401	Workers' Compensation		4,006	4,074	4,514	4,514
52501	Unemployment Compensation PERSONNEL COSTS	_	0 133,620	0 114,821	131,548	0 131,548
	PERSONNEL COSTS		133,620	114,021	131,346	131,340
53101	Professional Services		0	0	0	0
53201	Accounting & Auditing		0	0	0	0
53301	Court Reporter Services		0	0	0	0
53401	Other Contractual Services		0	0	0	0
53501	Investigations		0	0	0	0
53601 54001	Pension Benefits Travel & Per Diem		0	1,000	1,000	1,000
54101	Communications		3,083	2,880	2,880	2,880
54201	Postage & Freight		18	2,000 150	150	150
54301	Utility Services		0	0	0	0
54401	Rentals & Leases		0	0	0	0
54501	Insurance		0	0	0	0
54601	Repair & Maintenance Services		1,567	1,000	1,000	1,000
54701	Printing & Binding		0	0	0	0
54801	Promotional Activities		75	0	0	0
54901	Other Current Charges & Obligations		0	180	180	180
54931	Host Ordinance Items		76	0	0	0
55101	Office Supplies		703	700	700	700
55201	Operating Supplies		1,428	1,235	1,235	1,235
55301	Road Materials & Supplies		0	0	0	0
55401	Books, Publications, Subscriptions & Memberships		0	15	15	15
55501	Training & Registrations		0	400	400	400
55801	Bad Debt		0	0	0	0
55901	Depreciation	_	0	0	0	0
	OPERATING COSTS		6,951	7,560	7,560	7,560
56101	Land		0	0	0	0
56201	Buildings		0	0	0	0
56301 56401	Improvements Other Than Buildings		0 0	0	0	0
56501	Machinery & Equipment Construction in Progress		0	0	0	0
56601	Books, Publications & Library Materials		0	0	0	0
30001	CAPITAL OUTLAY	_	0	0	0	0
57101	Principal		0	0	0	0
57201	Interest		0	0	0	0
57301	Other Debt Service Costs		0	0	0	0
	DEBT SERVICE	_	0	0	0	0
58101	Aids to Governmental Agencies		0	0	0	0
58201	Aids to Private Organizations		0	0	0	0
58301	Other Grants and Aids		0	0	0	0
	GRANTS AND AIDS	-	0	0	0	0
59101	Transfers		0	0	0	0
59801	Reserves		0	0	0	0
	NON-OPERATING COSTS		0	0	0	0
	TOTAL BUDGET	\$_	140,571 \$	122,381 \$	139,108 \$	139,108
	RESOURCES					
	ABRC-Facilities Fees	\$	12,215 \$	9,500 \$	14,250 \$	14,250
	Park User Fees	•	3,142	3,990	2,850	2,850
	Youth Athletic Association Fees		0	0	0	0
	General Fund Revenues		125,213	108,891	122,008	122,008
	TOTAL REVENUES	\$_	140,571 \$	122,381 \$	139,108 \$	139,108

FUND: General Fund FUNCTION: Culture/Recreation ACTIVITY: Parks and Recreation DEPARTMENT: Parks and Recreation
DIVISION: Parks and Recreation

COST CENTER: Adult Sports



51101 Executive Salaries \$ 0 \$ 0 51201 Regular Salaries & Wages 35,963 26,170 26,9 51301 Other Salaries & Wages 0 0 0 51401 Overtime 0 0 0 51501 Special pay 0 0 0 52101 FICA Taxes 2,747 2,002 2,0 52201 Retirement Contributions 2,638 1,900 2,0 52301 Life & Health Insurance 6,704 4,950 4,9 52401 Workers' Compensation 1,496 1,204 1,3 52501 Unemployment Compensation 0 0 0 0 PERSONNEL COSTS 49,548 36,226 37,3 53101 Professional Services 0 0 0 53201 Accounting & Auditing 0 0 0 53301 Court Reporter Services 0 0 0 53401 Investigations 0 0	FY 16-17
51201 Regular Salaries & Wages 35,963 26,170 26,9 51301 Other Salaries & Wages 0 0 0 51401 Overtime 0 0 0 51501 Special pay 0 0 0 52201 FICA Taxes 2,747 2,002 2,0 52201 Retirement Contributions 2,638 1,900 2,0 52301 Life & Health Insurance 6,704 4,950 4,9 52401 Workers Compensation 0 0 0 0 52501 Unemployment Compensation 0 0 0 0 52501 Unemployment Compensation 0 0 0 0 52501 Unemployment Compensation 0 0 0 0 53201 Count Reporter Services 0 0 0 0 53201 Accounting & Auditing 0 0 0 0 53401 Other Contractual Services 32,051	0\$ 0
51301 Other Salaries & Wages 0 0 51401 Overtime 0 0 51501 Special pay 0 0 52101 FICA Taxes 2,747 2,002 2,0 52201 Retirement Contributions 2,638 1,900 2,0 52301 Life & Health Insurance 6,704 4,950 4,9 52401 Workers' Compensation 1,496 1,204 1,3 52501 Unemployment Compensation 0 0 0 PERSONNEL COSTS 49,548 36,226 37,3 53101 Professional Services 0 0 0 53201 Accounting & Auditing 0 0 0 53301 Court Reporter Services 0 0 0 0 53401 Other Contractual Services 32,051 32,100 32,1 0 32,1 0 0 0 0 0 0 0 0 0 0 0 0 <	·
51401 Overtime 0 0 0 0 51501 Special pay 0 0 0 52501 FICA Taxes 2,747 2,002 2,0 52201 Retirement Contributions 2,638 1,900 2,0 52201 Life & Health Insurance 6,704 4,950 4,9 52401 Volver's Compensation 1,496 1,204 1,3 52501 Unemployment Compensation 0 0 0 0 0 0 0 0 0 0 0 0 0 0 0 0 0 0 0 0 0 0 0 0 0 0 0 0 0 0 0 0 0 0 0 0 0 0 0 0 0 0 0 0 0 0 0 0 0 0 0 0 0 0 0 0 0 0 0 0 0 0 0 0 <	0 20,300
51501 Special pay 0 0 0 52101 FICA Taxes 2,747 2,002 2,0 52201 Retirement Contributions 2,638 1,900 2,0 52301 Life & Health Insurance 6,704 4,950 4,9 52401 Workers' Compensation 1,496 1,204 1,3 52501 Unemployment Compensation 0 0 0 PERSONNEL COSTS 49,548 36,226 37,3 53101 Professional Services 0 0 0 53201 Accounting & Auditing 0 0 0 53301 Court Reporter Services 0 0 0 53401 Other Contractual Services 32,051 32,100 32,1 53501 Investigations 0 0 0 54001 Travel & Per Diem 0 0 0 54101 Communications 1,795 1,440 1,4 54201 Postage & Freight 0	0 0
52101 FICA Taxes 2,747 2,002 2,0 52201 Retirement Contributions 2,638 1,900 2,0 52301 Life & Health Insurance 6,704 4,950 4,9 52401 Workers' Compensation 1,496 1,204 1,3 52501 Unemployment Compensation 0 0 0 PERSONNEL COSTS 49,548 36,226 37,3 53101 Professional Services 0 0 0 53201 Accounting & Auditing 0 0 0 53301 Court Reporter Services 32,051 32,100 32,1 53501 Investigations 0 0 0 53601 Pension Benefits 0 0 0 54001 Travel & Per Diem 0 0 0 54101 Communications 1,795 1,440 1,4 54201 Postage & Freight 0 0 0 54301 Insurance 0 0<	0 0
52201 Retirement Contributions 2,638 1,900 2,0 52301 Life & Health Insurance 6,704 4,950 4,9 52401 Workers' Compensation 0 0 0 52501 Unemployment Compensation 0 0 0 53201 Accounting & Auditing 0 0 0 53301 Court Reporter Services 0 0 0 53401 Other Contractual Services 32,051 32,100 32,1 53501 Investigations 0 0 0 54001 Travel & Per Diem 0 0 0 54001 Travel & Per Diem 0 0 0 54101 Communications 1,795 1,440 1,4 54201 Postage & Freight </td <td></td>	
52301 Life & Health Insurance 6,704 4,950 4,9 52401 Workers' Compensation 1,496 1,204 1,3 52501 Unemployment Compensation 0 0 0 PERSONNEL COSTS 49,548 36,226 37,3 53101 Professional Services 0 0 0 53201 Accounting & Auditing 0 0 0 53301 Court Reporter Services 0 0 0 53401 Other Contractual Services 32,051 32,100 32,1 53501 Investigations 0 0 0 54301 Other Contractual Services 32,051 32,100 32,1 54001 Travel & Per Diem 0 0 0 54401 Travel & Per Diem 0 0 0 54301 Utility Services 0 0 0 54401 Rentals & Leases 0 0 0 54501 Insurance 0 <td< td=""><td>,</td></td<>	,
52401 Workers' Compensation 1,496 1,204 1,3 52501 Unemployment Compensation 0 0 0 PERSONNEL COSTS 49,548 36,226 37,3 53101 Professional Services 0 0 0 53201 Accounting & Auditing 0 0 0 53301 Court Reporter Services 0 0 0 53401 Other Contractual Services 32,051 32,100 32,1 53501 Investigations 0 0 0 54001 Pension Benefits 0 0 0 54001 Travel & Per Diem 0 0 0 54101 Communications 1,795 1,440 1,4 54201 Postage & Freight 0 0 0 54301 Utility Services 0 0 0 54401 Rentals & Leases 0 0 0 54501 Insurance 0 0 0 <	,
52501 Unemployment Compensation PERSONNEL COSTS 0 0 PERSONNEL COSTS 49,548 36,226 37,3 53101 Professional Services 0 0 0 53201 Accounting & Auditing 0 0 0 53301 Court Reporter Services 0 0 0 53401 Other Contractual Services 32,051 32,100 32,1 53501 Investigations 0 0 0 54001 Travel & Per Diem 0 0 0 54101 Communications 1,795 1,440 1,4 54201 Postage & Freight 0 0 0 54301 Utility Services 0 0 0 54401 Insurance 0 0 0	
Personnel Costs 49,548 36,226 37,3	0 0
53201 Accounting & Auditing 0 0 53301 Court Reporter Services 0 0 53401 Other Contractual Services 32,051 32,100 32,1 53501 Investigations 0 0 0 53601 Pension Benefits 0 0 0 54001 Travel & Per Diem 0 0 0 54101 Communications 1,795 1,440 1,4 54201 Postage & Freight 0 0 0 54301 Utility Services 0 0 0 54401 Rentals & Leases 0 0 0 54501 Insurance 0 0 0 54601 Repair & Maintenance Services 0 0 0 54701 Printing & Binding 0 0 0 54801 Promotional Activities 0 0 0 55101 Office Supplies 0 0 0 55201 Operating Supplies 698 2,000 2,0 55301	
53301 Court Reporter Services 0 0 53401 Other Contractual Services 32,051 32,100 32,1 53501 Investigations 0 0 0 53601 Pension Benefits 0 0 0 54001 Travel & Per Diem 0 0 0 54001 Communications 1,795 1,440 1,4 54201 Postage & Freight 0 0 0 54301 Utility Services 0 0 0 54401 Rentals & Leases 0 0 0 54501 Insurance 0 0 0 54501 Insurance 0 0 0 54701 Printing & Binding 0 0 0 54801 Promotional Activities 0 0 0 54901 Other Current Charges & Obligations 0 0 0 55101 Office Supplies 698 2,000 2,0	0 0
53401 Other Contractual Services 32,051 32,100 32,1 53501 Investigations 0 0 0 53601 Pension Benefits 0 0 0 54001 Travel & Per Diem 0 0 0 54101 Communications 1,795 1,440 1,4 54201 Postage & Freight 0 0 0 54301 Utility Services 0 0 0 54401 Rentals & Leases 0 0 0 54501 Insurance 0 0 0 54601 Repair & Maintenance Services 0 0 0 54701 Printing & Binding 0 0 0 54801 Promotional Activities 0 0 0 54901 Other Current Charges & Obligations 0 0 0 55101 Office Supplies 0 0 0 55201 Road Materials & Supplies 0 0	0 0
53501 Investigations 0 0 53601 Pension Benefits 0 0 54001 Travel & Per Diem 0 0 54101 Communications 1,795 1,440 1,4 54201 Postage & Freight 0 0 0 54301 Utility Services 0 0 0 54401 Rentals & Leases 0 0 0 54501 Insurance 0 0 0 54501 Repair & Maintenance Services 0 0 0 54701 Printing & Binding 0 0 0 54701 Printing & Binding 0 0 0 54801 Promotional Activities 0 0 0 54901 Other Current Charges & Obligations 0 0 0 55101 Office Supplies 0 0 0 55201 Operating Supplies 698 2,000 2,0 55401 Books, Pub	0 0
53601 Pension Benefits 0 0 54001 Travel & Per Diem 0 0 54101 Communications 1,795 1,440 1,4 54201 Postage & Freight 0 0 0 54301 Utility Services 0 0 0 54401 Rentals & Leases 0 0 0 54501 Insurance 0 0 0 54601 Repair & Maintenance Services 0 0 0 54701 Printing & Binding 0 0 0 54801 Promotional Activities 0 0 0 54901 Promotional Activities 0 0 0 54901 Other Current Charges & Obligations 0 0 0 55101 Office Supplies 0 0 0 55201 Operating Supplies 698 2,000 2,0 55401 Books, Publications, Subscriptions & Memberships 0 0 0 <td>,</td>	,
54001 Travel & Per Diem 0 0 54101 Communications 1,795 1,440 1,4 54201 Postage & Freight 0 0 0 54301 Utility Services 0 0 0 54401 Rentals & Leases 0 0 0 54501 Insurance 0 0 0 54601 Repair & Maintenance Services 0 0 0 54701 Printing & Binding 0 0 0 54801 Promotional Activities 0 0 0 54901 Other Current Charges & Obligations 0 0 0 55101 Office Supplies 0 0 0 55201 Operating Supplies 698 2,000 2,0 55301 Road Materials & Supplies 0 0 0 55501 Training & Registrations 0 0 0 55801 Bad Debt 0 0 0 <tr< td=""><td>0 0</td></tr<>	0 0
54101 Communications 1,795 1,440 1,4 54201 Postage & Freight 0 0 0 54301 Utility Services 0 0 0 54401 Rentals & Leases 0 0 0 54501 Insurance 0 0 0 54601 Repair & Maintenance Services 0 0 0 54701 Printing & Binding 0 0 0 54801 Promotional Activities 0 0 0 54901 Other Current Charges & Obligations 0 0 0 55101 Office Supplies 0 0 0 55201 Operating Supplies 698 2,000 2,0 55301 Road Materials & Supplies 0 0 0 55401 Books, Publications, Subscriptions & Memberships 0 0 0 55801 Bad Debt 0 0 0 55901 Depreciation 0 0 0 OPERATING COSTS 34,545 35,540 35,54	0 0
54201 Postage & Freight 0 0 54301 Utility Services 0 0 54401 Rentals & Leases 0 0 54501 Insurance 0 0 54601 Repair & Maintenance Services 0 0 54701 Printing & Binding 0 0 54801 Promotional Activities 0 0 54901 Other Current Charges & Obligations 0 0 55101 Office Supplies 0 0 55201 Operating Supplies 698 2,000 2,0 55301 Road Materials & Supplies 0 0 0 55401 Books, Publications, Subscriptions & Memberships 0 0 0 55801 Bad Debt 0 0 0 55901 Depreciation 0 0 0 OPERATING COSTS 34,545 35,540 35,5	
54301 Utility Services 0 0 54401 Rentals & Leases 0 0 54501 Insurance 0 0 54601 Repair & Maintenance Services 0 0 54701 Printing & Binding 0 0 54801 Promotional Activities 0 0 54901 Other Current Charges & Obligations 0 0 55101 Office Supplies 0 0 55201 Operating Supplies 698 2,000 2,0 55301 Road Materials & Supplies 0 0 0 55401 Books, Publications, Subscriptions & Memberships 0 0 0 55801 Bad Debt 0 0 0 55901 Depreciation 0 0 0 OPERATING COSTS 34,545 35,540 35,5	0 0
54401 Rentals & Leases 0 0 54501 Insurance 0 0 54601 Repair & Maintenance Services 0 0 54701 Printing & Binding 0 0 54701 Promotional Activities 0 0 54901 Other Current Charges & Obligations 0 0 55101 Office Supplies 0 0 55201 Operating Supplies 698 2,000 2,0 55301 Road Materials & Supplies 0 0 0 55401 Books, Publications, Subscriptions & Memberships 0 0 0 55501 Training & Registrations 0 0 0 55801 Bad Debt 0 0 0 0 Depreciation 0 0 0 0 OPERATING COSTS 34,545 35,540 35,5	0 0
54501 Insurance 0 0 54601 Repair & Maintenance Services 0 0 54701 Printing & Binding 0 0 54701 Printing & Binding 0 0 54801 Promotional Activities 0 0 54901 Other Current Charges & Obligations 0 0 55101 Office Supplies 0 0 55201 Operating Supplies 698 2,000 2,0 55301 Road Materials & Supplies 0 0 0 55401 Books, Publications, Subscriptions & Memberships 0 0 0 55501 Training & Registrations 0 0 0 55801 Bad Debt 0 0 0 55901 Depreciation 0 0 0 OPERATING COSTS 34,545 35,540 35,5	0 0
54601 Repair & Maintenance Services 0 0 54701 Printing & Binding 0 0 54801 Promotional Activities 0 0 54901 Other Current Charges & Obligations 0 0 55101 Office Supplies 0 0 55201 Operating Supplies 698 2,000 2,0 55301 Road Materials & Supplies 0 0 0 55401 Books, Publications, Subscriptions & Memberships 0 0 0 55501 Training & Registrations 0 0 0 55801 Bad Debt 0 0 0 55901 Depreciation 0 0 0 OPERATING COSTS 34,545 35,540 35,5	0 0
54701 Printing & Binding 0 0 54801 Promotional Activities 0 0 54901 Other Current Charges & Obligations 0 0 55101 Office Supplies 0 0 55201 Operating Supplies 698 2,000 2,0 55301 Road Materials & Supplies 0 0 55401 Books, Publications, Subscriptions & Memberships 0 0 55501 Training & Registrations 0 0 55801 Bad Debt 0 0 55901 Depreciation 0 0 OPERATING COSTS 34,545 35,540 35,5	0 0
54801 Promotional Activities 0 0 54901 Other Current Charges & Obligations 0 0 55101 Office Supplies 0 0 55201 Operating Supplies 698 2,000 2,0 55301 Road Materials & Supplies 0 0 0 55401 Books, Publications, Subscriptions & Memberships 0 0 0 55501 Training & Registrations 0 0 0 55801 Bad Debt 0 0 0 55901 Depreciation 0 0 0 OPERATING COSTS 34,545 35,540 35,5	0 0
54901 Other Current Charges & Obligations 0 0 55101 Office Supplies 0 0 55201 Operating Supplies 698 2,000 2,0 55301 Road Materials & Supplies 0 0 0 55401 Books, Publications, Subscriptions & Memberships 0 0 0 55501 Training & Registrations 0 0 0 55801 Bad Debt 0 0 0 55901 Depreciation 0 0 0 OPERATING COSTS 34,545 35,540 35,5	0 0
55101 Office Supplies 0 0 55201 Operating Supplies 698 2,000 2,0 55301 Road Materials & Supplies 0 0 0 55401 Books, Publications, Subscriptions & Memberships 0 0 0 55501 Training & Registrations 0 0 0 55801 Bad Debt 0 0 0 55901 Depreciation 0 0 0 OPERATING COSTS 34,545 35,540 35,5	0 0
55201 Operating Supplies 698 2,000 2,0 55301 Road Materials & Supplies 0 0 0 55401 Books, Publications, Subscriptions & Memberships 0 0 0 55501 Training & Registrations 0 0 0 55801 Bad Debt 0 0 0 55901 Depreciation 0 0 0 OPERATING COSTS 34,545 35,540 35,5	0 0
55301 Road Materials & Supplies 0 0 55401 Books, Publications, Subscriptions & Memberships 0 0 55501 Training & Registrations 0 0 55801 Bad Debt 0 0 55901 Depreciation 0 0 OPERATING COSTS 34,545 35,540 35,5	
55401 Books, Publications, Subscriptions & Memberships 0 0 55501 Training & Registrations 0 0 55801 Bad Debt 0 0 55901 Depreciation 0 0 OPERATING COSTS 34,545 35,540 35,5	0 0
55501 Training & Registrations 0 0 55801 Bad Debt 0 0 55901 Depreciation 0 0 OPERATING COSTS 34,545 35,540 35,5	0 0
55801 Bad Debt 0 0 55901 Depreciation 0 0 OPERATING COSTS 34,545 35,540 35,5	0 0
55901 Depreciation 0 0 OPERATING COSTS 34,545 35,540 35,5	0 0
OPERATING COSTS 34,545 35,540 35,5	0 0
56101 Land 0 0	
50004 D 111	0 0
56201 Buildings 0 0	0 0
56301 Improvements Other Than Buildings 0 0	0 0
56401 Machinery & Equipment 0 0	0 0
56501 Construction in Progress 0 0 56601 Books, Publications & Library Materials 0 0	
56601 Books, Publications & Library Materials 0 0 CAPITAL OUTLAY 0 0	0 0
57101 Principal 0 0	0 0
57201 Interest 0 0	0 0
57301 Other Debt Service Costs 0 0	0 0
DEBT SERVICE 0 0	0 0
58101 Aids to Governmental Agencies 0 0	0 0
58201 Aids to Private Organizations 0 0	0 0
58301 Other Grants and Aids 0 0	0 0
GRANTS AND AIDS 0 0	0 0
59101 Transfers 0 0	0 0
59801 Reserves0	0 0
NON-OPERATING COSTS 0 0	0 0
TOTAL BUDGET \$ <u>84,092</u> \$ <u>71,766</u> \$ <u>72,8</u>	74 \$ 72,874
RESOURCES	
Adult Softball Revenues \$ 59,998 \$ 61,750 \$ 58,9	
General Fund Revenues 24,094 10,016 13,9	74 13,974
TOTAL REVENUES \$ 84,092 \$ 71,766 \$ 72,8	74 \$ 72,874

FUND: General Fund FUNCTION: Culture/Recreation ACTIVITY: Parks and Recreation DEPARTMENT: Parks and Recreation DIVISION: Parks and Recreation

COST CENTER: Lake Stone



Account	Title		Actual FY 14-15	Adopted FY 15-16	Proposed FY 16-17	Adopted FY 16-17
51101	Executive Salaries	\$	0 \$	0 \$	0 \$	0
51201	Regular Salaries & Wages		0	0	0	0
51301	Other Salaries & Wages		0	0	0	0
51401 51501	Overtime Special pour		0 0	0 0	0	0
52101	Special pay FICA Taxes		0	0	0	0
52201	Retirement Contributions		0	0	0	0
52301	Life & Health Insurance		0	0	0	0
52401	Workers' Compensation		0	0	0	0
52501	Unemployment Compensation		0	0	0	0
	PERSONNEL COSTS	_	0	0	0	0
53101	Professional Services		0	0	0	0
53201	Accounting & Auditing		0	0	0	0
53301	Court Reporter Services		0	0	0	0
53401	Other Contractual Services		10,840	11,900	11,900	11,900
53501	Investigations		0	0	0	0
53601	Pension Benefits		0	0	0	0
54001	Travel & Per Diem		0	0	0	0
54101	Communications		3,193	2,340	2,340	2,340
54201 54201	Postage & Freight		0	0	0	20.000
54301 54401	Utility Services Rentals & Leases		37,022 0	38,000 0	38,000 0	38,000 0
54401 54501	Insurance		0	0	0	0
54501 54601			2,021	2,500	2,500	2,500
54701	Repair & Maintenance Services Printing & Binding		330	2,500 150	2,500 150	2,300 150
54801	Promotional Activities		0	150	150	150
54901	Other Current Charges & Obligations		308	310	310	310
55101	Office Supplies		0	200	200	200
55201	Operating Supplies		598	900	900	900
55301	Road Materials & Supplies		0	0	0	0
55401	Books, Publications, Subscriptions & Memberships		0	0	0	0
55501	Training & Registrations		0	0	0	0
55801	Bad Debts		0	0	0	0
55901	Depreciation		0	0	0	0
	OPERATING COSTS	_	54,312	56,450	56,450	56,450
56101	Land		0	0	0	0
56201	Buildings		0	0	0	0
56301	Improvements Other Than Buildings		0	0	0	0
56401	Machinery & Equipment		0	0	0	0
56501	Construction in Progress		0	0	0	0
56601	Books, Publications & Library Materials CAPITAL OUTLAY	-	0 0	0 0	0	0
57101	Principal		0	0	0	0
57201	Interest		0	0	0	0
57301	Other Debt Service Costs		0	0	0	0
	DEBT SERVICE	_	0	0	0	0
58101	Aids to Governmental Agencies		0	0	0	0
58201	Aids to Private Organizations		0	0	0	0
58301	Other Grants and Aids GRANTS AND AIDS	_	0	0 -	0 -	0
59101	Transfers		0	0	0	0
59801	Reserves		0	0	0	0
00001	NON-OPERATING COSTS	_	0	0 -		0
	NON OF ENVINO COOLS		-	•	O	· ·
	TOTAL BUDGET	\$_	54,312 \$	56,450 \$	56,450 \$	56,450
	RESOURCES					
	Lake Stone Camping Fees	\$	40,115 \$	40,375	38,000 \$	38,000
	General Fund Revenues		14,197	16,075	18,450	18,450
	TOTAL REVENUES	\$	54,312 \$	56,450 \$	56,450 \$	56,450

FUND: Local Option Sales Tax III DEPARTMENT: Parks and Recreation FUNCTION: Culture/Recreation DIVISION: Parks and Recreation ACTIVITY: Parks and Recreation COST CENTER: Equestrian Center



STATE Forestrive Salaries S	Account	Title		Actual FY 14-15	Adopted FY 15-16	Proposed FY 16-17	Adopted FY 16-17
STORY Regular Salaries & Wages							
51310 Chier Salaries & Wages 0			\$		•	·	
State							
55101 Special pay							
S2201 FicA Taxose							
S2201 Retirement Contributions					-	•	
S2301 Life & Health Insurance				,	,		
S2401 Workers Compensation 0						,	,
PersonNetLOSTS							
PERSONNEL COSTS		•					
S2021 Accounting & Auditing 0 0 0 0 0 0 0 0 0	02001		-				
S3301 Court Reporter Services 0 0 0 0 0 0 0 0 0	53101	Professional Services		0	0	0	0
SAMO Other Contractual Services 551 500 500 500 53501 Investigations 0 0 0 0 0 0 0 0 0	53201	Accounting & Auditing		0	0	0	0
1 1 1 1 1 2 2 2 2 2	53301	Court Reporter Services		0	0	0	0
Sa801 Pension Benefits 0	53401	Other Contractual Services		551	500	500	500
54001 Travel & Per Diem	53501	Investigations		0	0	0	0
54101 Communications							0
54201 Postage & Freight 0	54001	Travel & Per Diem					0
54301 Utility Services							1,800
Septiment Sept							
Insurance		•					
Repair & Maintenance Services 23,983 32,761 32,561 32,561 54701 Printing & Binding 0 0 0 0 0 0 0 0 0							
54701							
54801 Promotional Activities 0		·					
Section Other Current Charges & Obligations 464 300 500 500 501							
55101 Office Supplies 0							
SEZ01 Operating Supplies 25,222 28,000 28,000 28,000 53301 Road Materials & Supplies 0 0 0 0 0 0 0 0 0							
S5301 Road Materials & Supplies 0 0 0 0 0 0 0 0 0							
Books, Publications, Subscriptions & Memberships 0							
Training & Registrations 0		• • • • • • • • • • • • • • • • • • • •					
Section Sect							
Depreciation							
OPERATING COSTS							
Secondary Seco	33301	•	-				
Transfers	56101	Land		0	0	0	0
56401 Machinery & Equipment 0 0 0 0 56501 Construction in Progress 0 0 0 0 56601 Books, Publications & Library Materials 0 0 0 0 CAPITAL OUTLAY 0 0 0 0 0 57101 Principal 0 0 0 0 0 57201 Interest 0 0 0 0 0 0 0 0 0 0 0 0 0 0 0 0 0 0 0 0 0 0 0 0 0 0 0 0 0 0 0 0 0 0 0 0 0 0 0 0 0 0 0 0 0 0 0 0 0 0 0 0 0 0 0 0 0 0 0 0 0 0	56201	Buildings		0	0	0	0
Section Progress 0	56301	Improvements Other Than Buildings		0	0	0	0
56601 Books, Publications & Library Materials 0 0 0 0 57101 Principal 0 0 0 0 57201 Interest 0 0 0 0 57301 Other Debt Service Costs 0 0 0 0 57301 Other Debt Service Costs 0 0 0 0 DEBT SERVICE 0 0 0 0 0 58101 Aids to Governmental Agencies 0 0 0 0 0 58201 Aids to Orivate Organizations 0 0 0 0 0 0 58301 Other Grants and Aids 0 0 0 0 0 0 0 0 0 0 0 0 0 0 0 0 0 0 0 0 0 0 0 0 0 0 0 0 0 0 0 0 0 0	56401	Machinery & Equipment		0	0	0	0
CAPITAL OUTLAY 0 0 0 0 57101 Principal 0 0 0 0 57201 Interest 0 0 0 0 57301 Other Debt Service Costs 0 0 0 0 58101 Aids to Governmental Agencies 0 0 0 0 58201 Aids to Private Organizations 0 0 0 0 58201 Aids to Private Organizations 0 0 0 0 58301 Other Grants and Aids 0 0 0 0 GRANTS AND AIDS 0 0 0 0 59101 Transfers 0 0 0 0 59801 Reserves 0 0 0 0 NON-OPERATING COSTS 0 0 0 0 TOTAL BUDGET \$ 378,085 \$ 420,830 \$ 428,129 \$ 428,129 \$ 428,129 RESOURCES Equestrian Center Fees/Sponsorships 248,315 \$ 190,000 \$ 190,000 \$ 190	56501	Construction in Progress		0	0	0	0
57101 Principal 0 0 0 0 57201 Interest 0 0 0 0 57301 Other Debt Service Costs 0 0 0 0 0 58101 Aids to Governmental Agencies 0 0 0 0 0 58101 Aids to Private Organizations 0 0 0 0 0 58301 Other Grants and Aids 0 0 0 0 0 58301 Other Grants and Aids 0 0 0 0 0 GRANTS AND AIDS 0 0 0 0 0 0 59101 Transfers 0 0 0 0 0 59801 Reserves 0 0 0 0 0 NON-OPERATING COSTS 0 0 0 0 0 0 TOTAL BUDGET \$378,085 \$ 420,830 \$ 420,830 \$ 428,129 \$ 428,129 \$ 428,129 428,129 428,129 0 <td>56601</td> <td>Books, Publications & Library Materials</td> <td></td> <td>0</td> <td>0</td> <td>0</td> <td>0</td>	56601	Books, Publications & Library Materials		0	0	0	0
57201 Interest 0 0 0 0 57301 Other Debt Service Costs DEBT SERVICE 0 0 0 0 58101 Aids to Governmental Agencies 0 0 0 0 58201 Aids to Private Organizations 0 0 0 0 58301 Other Grants and Aids Other Grants and Other Grants and Other Grants Othe		CAPITAL OUTLAY		0	0	0	0
57301 Other Debt Service Costs DEBT SERVICE 0 0 0 0 58101 Aids to Governmental Agencies 0 0 0 0 58201 Aids to Private Organizations 0 0 0 0 58301 Other Grants and Aids GRANTS AND AIDS 0 0 0 0 59101 Transfers 0 0 0 0 59801 Reserves OD	57101	Principal		0	0	0	0
DEBT SERVICE 0 0 0 0 58101 Aids to Governmental Agencies 0 0 0 0 58201 Aids to Private Organizations 0 0 0 0 0 58301 Other Grants and Aids 0 0 0 0 0 0 0 0 0 0 0 0 0 0 0 0 0 0 0 0 0 0 0 0 0 0 0 0 0 0 0 0 0 0 0 0 0 0 0 0 0 0 0 0 0 0 0 0 0 0 0 0 0 0 0 0 0 0 0 0 0 0 0 0 0 0 0 0 0 0 0 0 0 0 0 0 0 0 0 <td>57201</td> <td>Interest</td> <td></td> <td></td> <td>0</td> <td>0</td> <td>0</td>	57201	Interest			0	0	0
58101 Aids to Governmental Agencies 0 0 0 0 58201 Aids to Private Organizations 0 0 0 0 58301 Other Grants and Aids 0 0 0 0 0 GRANTS AND AIDS 0 0 0 0 0 0 59101 Transfers 0 0 0 0 0 0 59801 Reserves 0 0 0 0 0 0 0 0 0 0 0 0 0 0 0 0 0 0 0 0 0 0 0 0 0 0 0 0 0 0 0 0 0 0 0 0 0 0 0 0 0 0 0 0 0 0 0 0 0 0 0 0 0 0 0 0 0 0 0 <t< td=""><td>57301</td><td>Other Debt Service Costs</td><td>_</td><td>0</td><td>0</td><td>0</td><td></td></t<>	57301	Other Debt Service Costs	_	0	0	0	
58201 Aids to Private Organizations 0 0 0 0 58301 Other Grants and Aids GRANTS AND AIDS 0 0 0 0 59101 Transfers 0 0 0 0 59801 Reserves NON-OPERATING COSTS 0 0 0 0 TOTAL BUDGET \$ 378,085 \$ 420,830 \$ 428,129 \$ 428,129 \$ 428,129 \$ 428,129 RESOURCES Equestrian Center Fees/Sponsorships General Fund Revenues O O O O O O O O O O O O O O O O O O O		DEBT SERVICE		0	0	0	0
58201 Aids to Private Organizations 0 0 0 0 58301 Other Grants and Aids GRANTS AND AIDS 0 0 0 0 59101 Transfers 0 0 0 0 59801 Reserves NON-OPERATING COSTS 0 0 0 0 TOTAL BUDGET \$ 378,085 \$ 420,830 \$ 428,129 \$ 428,129 \$ 428,129 \$ 428,129 RESOURCES Equestrian Center Fees/Sponsorships General Fund Revenues O O O O O O O O O O O O O O O O O O O	58101	Aids to Governmental Agencies		0	0	0	0
58301 Other Grants and Aids GRANTS AND AIDS 0 0 0 0 59101 Transfers 0 0 0 0 59801 Reserves NON-OPERATING COSTS 0 0 0 0 TOTAL BUDGET \$ 378,085 \$ 420,830 \$ 428,129 \$ 428,129 \$ 428,129 \$ 428,129 RESOURCES Equestrian Center Fees/Sponsorships General Fund Revenues \$ 248,315 \$ 190,000 \$ 190,000 \$ 190,000 \$ 190,000 Local Option Sales Tax III 129,770 230,830 238,129 238,129	58201			0	0	0	
59101 Transfers 0 0 0 0 0 0 0 0 0 0 0 0 0 0 0 0 0 0 0 0 0 0 0 0 0 0 0 0 0 0 0 0 0 0 0 0 0 0 0 0 0 0 0 0 0 0 0 0 0 0 0 0 0 0 0 0 0 0 0 0 0 0 0 0 0 0 0 0 0 0 0 0 0 0 0 0 0 0 0 0 0 0 0 0 0 0 0 0 0 0 0 0 0 0 0 0 0 0 0 0 0 0 0 0 <	58301			0	0	0	0
59801 Reserves NON-OPERATING COSTS 0 0 0 0 0 0 0 0 0 0 0 0 0 0 0 0 0 0 0		GRANTS AND AIDS	-	0	0	0	0
NON-OPERATING COSTS 0 0 0 0 0 TOTAL BUDGET \$ 378,085 \$ 420,830 \$ 428,129 \$ 428,129 \$ 428,129 \$ 428,129 RESOURCES Equestrian Center Fees/Sponsorships General Fund Revenues \$ 248,315 \$ 190,000 \$ 190,000 \$ 190,000 \$ 190,000 \$ 190,000 \$ 190,000 \$ 190,000 \$ 190,000 \$ 190,000 \$ 190,000 \$ 190,000 \$ 190,000 \$ 190,000 \$ 190,000 \$ 190,000 \$ 190,000 \$ 190,000 \$ 190,000 \$ 190,000 \$ 190,000 \$ 190,000 \$ 190,000 \$ 190,000 \$ 190,000 \$ 190,000 \$ 190,000 \$ 190,000 \$ 190,000 \$ 190,000 \$ 190,000 \$ 190,000 \$ 190,000 \$ 190,000 \$ 190,000 \$ 190,000 \$ 190,000 \$ 190,000 \$ 190,000 \$ 190,000 \$ 190,000 \$ 190,000 \$ 190,000 \$ 190,000 \$ 190,000 \$ 190,000 \$ 190,000 \$ 190,000 \$ 190,000 \$ 190,000 \$ 190,000 \$ 190,000 \$ 190,000 \$ 190,000 \$ 190,000 \$ 190,000 \$ 190,000 \$ 190,000 \$ 190,000 \$ 190,000 \$ 190,000 \$ 190,000 \$ 190,000 \$ 190,000 \$ 190,000 \$ 190,000 \$ 190,000 \$ 190,000 \$ 190,000 \$ 190,000 \$ 190,000 \$ 190,000 \$ 190,000 \$ 190,000 \$ 190,000 \$ 190,000 \$ 190,000 \$ 190,000 \$ 190,000 \$ 190,000 \$ 190,000 \$ 190,000 \$ 190,000 \$ 190,000 \$ 190,000 \$ 190,000 \$ 190,000 \$ 190,000 \$ 190,000 \$ 190,000 \$ 190,000 \$ 190,000 \$ 190,000 \$ 190,000 \$ 190,000 \$ 190,000 \$ 190,000 \$ 190,000 \$ 190,000 \$ 190,000 \$ 190,000 \$ 190,000 \$ 190,000 \$ 190,000 \$ 190,000 \$ 190,000 \$ 190,000 \$ 190,000 \$ 190,000 \$ 190,000 \$ 190,000 \$ 190,000 \$ 190,000 \$ 190,000 \$ 190,000 \$ 190,000 \$ 190,000 \$ 190,000 \$ 190,000 \$ 190,000 \$ 190,000 \$ 190,000 \$ 190,000 \$ 190,000 \$ 190,000 \$ 190,000 \$ 190,000 \$ 190,000 \$ 190,000 \$ 190,000 \$ 190,000 \$ 190,000 \$ 190,000 \$ 190,000 \$ 190,000 \$ 190,000 \$ 190,000 \$ 190,000 \$ 190,000 \$ 190,000 \$ 190,000 \$ 190,000 \$ 190,000 \$ 190,000 \$ 190,000 \$ 190,000 \$ 190,000 \$ 190,000 \$ 190,000 \$ 190,000 \$ 190,000 \$ 190,000 \$ 190,000 \$ 190,000 \$ 190,000 \$ 190,000 \$ 190,000 \$ 190,000 \$ 190,000 \$ 190,000 \$ 190,000 \$ 190,000 \$ 190,0							
TOTAL BUDGET \$ 378,085 \$ 420,830 \$ 428,129 \$ 428,129 \$ 428,129 \$ RESOURCES Equestrian Center Fees/Sponsorships \$ 248,315 \$ 190,000 \$ 190,000 \$ 190,000 General Fund Revenues 0 0 0 0 0 0 0 0 Local Option Sales Tax III 129,770 230,830 238,129 238,129	59801		-				0
RESOURCES Equestrian Center Fees/Sponsorships \$ 248,315 \$ 190,000 \$ 190,000 \$ 190,000 General Fund Revenues 0 0 0 0 0 0 Local Option Sales Tax III 129,770 230,830 238,129 238,129		NON-OPERATING COSTS		0	0	0	0
RESOURCES Equestrian Center Fees/Sponsorships \$ 248,315 \$ 190,000 \$ 190,000 \$ 190,000 General Fund Revenues 0 0 0 0 0 0 Local Option Sales Tax III 129,770 230,830 238,129 238,129		TOTAL BUDGET	•	378 085 \$	420 830 ¢	128 120 ¢	/28 120
Equestrian Center Fees/Sponsorships \$ 248,315 \$ 190,000 \$ 190,000 \$ 190,000 General Fund Revenues 0 0 0 0 Local Option Sales Tax III 129,770 230,830 238,129 238,129		TOTAL BODGET	Ψ.	310,000 p	42U,03U P	420,12 3 p	420,129
General Fund Revenues 0 0 0 0 Local Option Sales Tax III 129,770 230,830 238,129 238,129		RESOURCES					
General Fund Revenues 0 0 0 0 Local Option Sales Tax III 129,770 230,830 238,129 238,129		Equestrian Center Fees/Sponsorships	\$	248,315 \$	190,000 \$	190,000 \$	190,000
		General Fund Revenues					
TOTAL REVENUES \$ 378,085 \$ 420,830 \$ 428,129 \$ 428,129		Local Option Sales Tax III		129,770	230,830	238,129	238,129
		TOTAL REVENUES	\$	378,085	420,830 \$	428,129 \$	428,129

FUND: General Fund DEPARTMENT: Parks and Recreation FUNCTION: Culture/Recreation DIVISION: Parks and Recreation ACTIVITY: Parks and Recreation COST CENTER: Parks Maintenance



Account	Title		Actual FY 14-15	Adopted FY 15-16	Proposed FY 16-17	Adopted FY 16-17
				_	_	
51101	Executive Salaries	\$	0 \$	0 \$	0 \$	0
51201	Regular Salaries & Wages	*	483,497	524,600	581,264	581,264
51301	Other Salaries & Wages		0	0	0	0
51401	Overtime		0	0	0	0
51501	Special pay		0	0	0	0
52101	FICA Taxes		35,423	40,134	44,466	44,466
52201	Retirement Contributions		38,360	41,032	48,562	48,562
52301	Life & Health Insurance		112,637	125,100	131,850	131,850
52401	Workers' Compensation		27,593	27,132	34,102	34,102
52501	Unemployment Compensation PERSONNEL COSTS	_	697,509	757,998	840,244	840,244
53101	Professional Services		0	0	0	0
53201	Accounting & Auditing		0	0	0	0
53301	Court Reporter Services		0	0	0	0
53401	Other Contractual Services		0	1,000	1,000	1,000
53501	Investigations		0	0	0	0
53601	Pension Benefits		0	0	0	0
54001	Travel & Per Diem		0	1,000	1,000	1,000
54101	Communications		5,839	5,800	5,800	5,800
54201	Postage & Freight		98	300	300	300
54301	Utility Services		87,919	90,000	90,000	90,000
54401	Rentals & Leases		21,042	17,000	32,000	32,000
54501	Insurance		0	0	0	0
54601	Repair & Maintenance Services		102,198	125,000	125,000	125,000
54701	Printing & Binding		0	300	300	300
54801	Promotional Activities			0	0	2.000
54901 54931	Other Current Charges & Obligations		225 0	2,000 0	2,000 0	2,000
55101	Host Ordinance Items Office Supplies		2,753	2,000	2,000	2,000
55201	Operating Supplies		111,544	138,500	123,500	123,500
55301	Road Materials & Supplies		0	0	123,300	123,300
55401	Books, Publications, Subscriptions & Memberships		336	0	0	0
55501	Training & Registrations		160	800	800	800
55801	Bad Debt		0	0	0	0
55901	Depreciation		0	0	0	0
	OPERATING COSTS	_	332,115	383,700	383,700	383,700
56101	Land		0	0	0	0
56201	Buildings		0	0	0	0
56301	Improvements Other Than Buildings		0	0	0	0
56401	Machinery & Equipment		0	0	0	0
56501	Construction in Progress		0	0	0	0
56601	Books, Publications & Library Materials		0	0	0	0
	CAPITAL OUTLAY		0	0	0	0
57101	Principal		0	0	0	0
57201	Interest		0	0	0	0
57301	Other Debt Service Costs		0	0	0	0
	DEBT SERVICE		0	0	0	0
58101	Aids to Governmental Agencies		0	0	0	0
58201	Aids to Private Organizations		0	0	0	0
58301	Other Grants and Aids		0	0	0	0
	GRANTS AND AIDS		0	0	0	0
59101	Transfers		0	0	0	0
59801	Reserves		0	0	0	0
	NON-OPERATING COSTS		0	0	0	0
	TOTAL BUDGET	\$	1,029,624 \$	1,141,698 \$	1,223,944 \$	1,223,944
	RESOURCES					
	General Fund Revenues	\$	1,029,624 \$	1,141,698 \$	1,223,944 \$	1,223,944
	TOTAL REVENUES	\$	1,029,624 \$	1,141,698 \$	1,223,944 \$	1,223,944

FUND: Local Option Sales Tax III DEPARTMENT: Parks and Recreation FUNCTION: Culture/Recreation DIVISION: Parks and Recreation COST CENTER: Parks Capital Projects



Account	Title		Actual FY 14-15	Adopted FY 15-16	Proposed FY 16-17	Adopted FY 16-17
51101	Executive Salaries	\$	0 \$	0 \$	0 \$	0
51201	Regular Salaries & Wages		123,432	176,837	179,640	179,640
51301	Other Salaries & Wages		0	0	0	0
51401	Overtime		0	0	0	0
51501	Special pay		0	0	0	0
52101	FICA Taxes		9,351	13,528	13,742	13,742
52201 52301	Retirement Contributions Life & Health Insurance		9,057	12,838 44,550	13,508	13,508 45,450
52401	Workers' Compensation		11,893 6,419	8,136	45,450 8,893	8,893
52501	Unemployment Compensation		0,419	0,130	0,093	0,093
02001	PERSONNEL COSTS	_	160,152	255,889	261,233	261,233
53101	Professional Services		0	0	0	0
53201	Accounting & Auditing		0	0	0	0
53301	Court Reporter Services		0	0	0	0
53401	Other Contractual Services		460,267	500,000	500,000	500,000
53501 53601	Investigations Pension Benefits		0 0	0	0	0
54001	Travel & Per Diem		0	0	0	0
54101	Communications		0	0	0	0
54201	Postage & Freight		0	0	0	0
54301	Utility Services		122,941	107,000	107,000	107,000
54401	Rentals & Leases		6,351	0	2,000	2,000
54501	Insurance		0	0	0	0
54601	Repair & Maintenance Services		86,770	90,909	90,909	90,909
54701	Printing & Binding		0	0	0	0
54801	Promotional Activities		0	0	0	0
54901	Other Current Charges & Obligations		0	0	0	0
55101	Office Supplies		0	0	0	0
55201	Operating Supplies		4,419	5,200	5,200	5,200
55301	Road Materials & Supplies		0	0	0	0
55401 55901	Books, Publications, Subscriptions & Memberships Bad Debt		0 0	0	0	0
55801 55901	Depreciation		0	0	0	0
33301	OPERATING COSTS	_	680,748	703,109	705,109	705,109
56101	Land		1,200	200,000	100,000	100,000
56201	Buildings		0	0	0	0
56301	Improvements Other Than Buildings		487,586	294,322	68,117	68,117
56401	Machinery & Equipment		0	68,182	68,182	68,182
56501 56601	Construction in Progress		0 0	0	0	0
20001	Books, Publications & Library Materials CAPITAL OUTLAY	-	488,786	562,504	236,299	236,299
57101	Principal		0	0	0	0
57201	Interest		0	0	0	0
57301	Other Debt Service Costs DEBT SERVICE	_	0 -	0 -	0 -	0
			-	_	-	
58101	Aids to Governmental Agencies		0	0	0	0
58201	Aids to Private Organizations		0	0	0	0
58301	Other Grants and Aids GRANTS AND AIDS	-	0 0	0 0	0 0	0
59101	Transfers		0	0	0	0
59801	Reserves		0	0	0	0
	NON-OPERATING COSTS	_	0	0	0	0
	TOTAL BUDGET	\$ _	1,329,686 \$	1,521,502 \$	1,202,641 \$	1,202,641
	RESOURCES					
	Interest	\$	0 \$	0 \$	0 \$	0
	Local Option Sales Tax III	Ψ	1,329,686	1,521,502	1,202,641	1,202,641
	·	e –				
	TOTAL REVENUES	\$ _	1,329,686 \$	1,521,502 \$	1,202,641 \$	1,202,641

FUND: Escambia County Restricted Fund FUNCTION: Culture/Recreation ACTIVITY: Parks and Recreation

DEPARTMENT: Parks and Recreation
DIVISION: Parks and Recreation
COST CENTER: Pensacola Fishing Bridge



Account	Title		Actual FY 14-15	Adopted FY 15-16	Proposed FY 16-17	Adopted FY 16-17
51101	Executive Salaries	\$	0 \$	0 \$	0 \$	0
51201	Regular Salaries & Wages	•	0	0	3,442	3,442
51301	Other Salaries & Wages		0	0	0	0
51401	Overtime		0	0	0	0
51501	Special pay		0	0	0	0
52101	FICA Taxes		0	0	263	263
52201	Retirement Contributions		0	0	259	259
52301	Life & Health Insurance		0	0	1,350	1,350
52401	Workers' Compensation		0	0	9	9
52501	Unemployment Compensation		0	0	0	0
02001	PERSONNEL COSTS	•	0	0	5,323	5,323
53101	Professional Services		0	0	0	0
53201	Accounting & Auditing		0	0	0	0
53301	Court Reporter Services		0	0	0	0
53401	Other Contractual Services		30,063	32,650	24,037	24,037
53501	Investigations		0	0	0	0
53601	Pension Benefits		0	0	0	0
54001	Travel & Per Diem		0	0	0	0
54101	Communications		0	0	0	0
54201	Postage & Freight		0	0	0	0
54301	Utility Services		0	0	0	0
54401	Rentals & Leases		6,046	4,950	4,950	4,950
54501	Insurance		0	0	0	0
54601	Repair & Maintenance Services		303	1,530	1,530	1,530
54701	Printing & Binding		0	500	0	0
54801	Promotional Activities		0	0	0	0
54901	Other Current Charges & Obligations		502	520	510	510
54931	Host Ordinance Items		0	0	0	0
55101	Office Supplies		0	0	0	0
55201	Operating Supplies		2,118	2,600	2,600	2,600
55301	Road Materials & Supplies		0	0	0	0
55401	Books, Publications, Subscriptions & Memberships		0	0	0	0
55501	Training & Registrations		0	0	0	0
55801	Bad Debts		0	0	0	0
55901	Depreciation		0	0	0	0
	OPERATING COSTS	•	39,032	42,750	33,627	33,627
56101	Land		0	0	0	0
56201	Buildings		0	0	0	0
56301	Improvements Other Than Buildings		0	0	0	0
56401	Machinery & Equipment		0	0	0	0
56501	Construction in Progress		0	0	0	0
56601	Books, Publications & Library Materials		0	0	0	0
00001	CAPITAL OUTLAY	•	0	0	0	0
57101	Principal		0	0	0	0
57201	Interest		0	0	0	0
57301	Other Debt Service Costs		0	0	0	0
	DEBT SERVICE	-	0	0	0	0
58101	Aids to Governmental Agencies		0	0	0	0
58201	Aids to Private Organizations		0	0	0	0
58301	Other Grants and Aids		0	0	0	0
	GRANTS AND AIDS	•	0	0	0	0
59101	Transfers		0	0	0	0
59801	Reserves		0	0	0	0
33001	NON-OPERATING COSTS		0	0	0	0
	NON-OI ENATING COSTS		O	O	O	U
	TOTAL BUDGET	\$	39,032 \$	42,750 \$	38,950 \$	38,950
	RESOURCES					
		٠	44.070.6	40.750 A	20.050.0	20.050
	Fishing Bridge Fees	\$	41,872 \$	42,750 \$	38,950 \$	38,950
	Fund Balance		(2,840)	0	0	0
	TOTAL BEVENILES	φ.	30,030 6	40 7FO 6	30.050 6	20.050
	TOTAL REVENUES	\$	39,032 \$	42,750 \$	38,950 \$	38,950



NEIGHBORHOOD & HUMAN SERVICES DEPARTMENT

-Community Centers

-Community Redevelopment Agency

-Community Resource Centers

Direct Assistance

-Indigent Burial

—Job Skills Training

-Neighborhood Enterprise

-Safe Neighborhoods



DEPARTMENT: NEIGHBORHOOD & HUMAN SERVICES



MISSION STATEMENT

To provide efficient, responsive services that enhance the quality of life, meet common needs, and promote a safe and healthy community.

OBJECTIVES

The Neighborhood & Human Services Department is comprised of four main areas/divisions: 1) Community Redevelopment Agency (CRA); 2) Human Assistance; 3) Neighborhood Enterprise Division (NED); and 4) Safe Neighborhood Program.

Community Redevelopment Agency (CRA)

- 1. Revitalize the urban core commercial districts and neighborhoods by encouraging private sector reinvestment, promoting economic development and providing public sector enhancements within the designated Community Redevelopment Areas (CRA).
- 2. Provide incentives, infrastructure improvements and environmental remediation to promote revitalization, redevelopment, and sustainability.
- 3. Enhance and promote reinvestment in our urban core commercial districts and neighborhoods known as Community Redevelopment Areas (CRA).

Human Assistance

- 1. Provide oversight for Community Centers in the County, by serving as liaison to the non-profit community associations that manage the day-to-day operations of the centers.
- 2. Provide a variety of public social service programs to improve the quality of life for the citizens of Escambia County by working to reduce dependency on the public welfare system.
- 3. Provide decent and professional cremations/burial through the Indigent Burial/Cremation Program for income eligible individuals.

Neighborhood Enterprise Division

- 1. Encourage neighborhood stability and housing sustainability through the preservation and rehabilitation of existing housing stock.
- 2. Provide decent and affordable housing by providing rental and homeownership programs for the community's low and moderate income residents.

Safe Neighborhoods

1. Provide safe neighborhood initiatives for residents of Escambia County through the Safe Neighborhood Program by assisting residents with Neighborhood Cleanups and Neighborhood Watch Programs.

GOAL

The goal of the Neighborhood & Human Services Department is to provide the citizens of Escambia County with quality, efficient, and dignified services in a manner consistent with County policy, while promoting a healthy and wholesome environment.

DEPARTMENT: NEIGHBORHOOD & HUMAN SERVICES



PERFORMANCE MEASURES

Performance Measures	FY 2013-14 Actual	FY 2014-15 Actual	FY 2015-16 Actual	FY 2016-17 Estimate
Approved Indigent Burials/Cremations	191	166	110	175
Community Centers under License and Management Agreements	13	14	7	7
Acquire Properties or Demo/Lot Abatements within designated CRA areas	Acquired 4 Properties in Brownsville	Acquired 5 Properties in Brownsville	Acquired 4 properties and Provided 74 Demos/Lot Abatements	Increase Demos and Lot Abatements by 10%
Increase Ad Valorem growth in CRA to exceed the County average	4.3%	3%	3.5%	>4.5%
Complete review and revision of HUD CDBG Policies and Procedures, including Citizen Participation Process	N/A	50%	75%	100%
Creation and adoption HUD HOME Policies and Procedures Manual	30%	50%	100%	N/A

STATUTORY RESPONSIBILITIES

Community Redevelopment Agency (CRA):

• Florida Statue Chapter 163 Part III-County designated CRA Redevelopment Plans

Human Assistance:

- Disposition of Dead Bodies (Indigent Burial/Cremation) Florida Statute 406.50-406.61
- Community Substance Abuse and Mental Health Services (Baker Act) Florida Statute 394.76

Neighborhood Enterprise Division (NED):

•Federal-1) CDBG Regulations at 24 CFR Part 570 and all related acts, including 24 CFR Part 58 Responsibilities and Citizen Participation Plan at 92 CFR 91.105; 2) HOME Regulations at 24 CFR Part 92 and all related acts; 3) ESG Statue-Homeless Emergency Assistance and Rapid Transition to Housing Act of 2009 (HEARTH Act) and Regulations at 24 CFR Part 91; and 4) Other Cross-Cutting Federal Regulations as may apply, including but not limited to, Fair Housing and Equal Opportunity, Conflict of Interest Provisions of 92.356, Uniform Relocation Assistance Act Regulations at 49 CFR Part 24, Labor Revisions, Lead Based Paint Regulations at 40 CFR Part 745, and Drug Free Workplace Act of 1988 at 24 CFR Part 24

•State-1) State Housing Initiatives Partnership (SHIP) Statue at Chapter 420.9075 F. S.; and 2) SHIP Rule 67-37 (Florida Administrative Code)

Safe Neighborhood Program:

•Neighborhood Improvement Districts (4) It is the intent of the Legislature to assist local governments in implementing plans that employ crime prevention through community policing innovations, environmental design, environmental security, and defensible space techniques to establish safe neighborhoods. PART IV (ss. 163.501-163.526)

ADVISORY BOARD

Area Agency on Aging /Region 1- Disability Resource Center

BCC United Way Human Services Funding Allocations Committee (HSAC)

Career Source Escarosa, Inc. (formerly Workforce Escarosa, Inc.)

Circuit 1- Department of Juvenile Justice Circuit Advisory Board (CAB)

Circuit 1- Community Alliance Council

Community Redevelopment Agency

Escambia-Pensacola Local Affordable Housing Advisory Committee (AHAC)



BENCHMARKING

Benchmark Data	Escambia County	Benchmark
	FY 2016	
Total Requests Reviewed for Indigent Burial/Cremation Program Services	155	198
Total Requests Approved for Indigent Burial/Cremation Program Services (Cremation/Veterans)	110/18	140 / 11
Total Review of Housing Assistance Programs	75%	Pasco County

Benchmark Sources:

SIGNIFICANT CHANGES FOR FY 2016-2017

No significant changes are anticipated for FY 2016-2017.

STAFFING ALLOCATION								
Position Classification	Pay <u>Grade</u>	2014-15 <u>Authorized</u>	2015-16 <u>Authorized</u>	2016-17 <u>Adopted</u>				
Neighborhood and Human Services								
Community Center Coordinator Department Director II Director's Aide Division Manager Job Development Counselor*	B22 E82 B32 D63 GF1	0 0 0 0 0	1 1 1 2 1	1 1 1 2 0				
Community Centers LOST								
Community Center Coordinator	B22	1	1	1				
TOTAL		1	1	1				
Safe Neighborhoods**								
Safe Neighborhood Coordinator	C41	0	1	1				
TOTAL		0	1	1				
Community Redevelopment Agency***								
Administrative Assistant Development Program Manager Division Manager Environmental Program Manager Redeveloper I	B22 C51 D63 C51 B21	0 0 0 0	1 2 1 1	1 2 1 1				
TOTAL		0	6	6				

^{*}Grant Funded

^{**} Benchmark data used is from FY2011 Escambia County's Indigent Burial/Cremation authorization log and program files; determining our own baseline as efforts continue to locate a suitable benchmark county, one that has both the program operating parameters and indigent population percentage as Escambia County, at minimum.

^{**}Safe Neighborhoods was under Corrections during FY 14/15
***Community Redevelopment Agency was under Community & Environment during FY 14/15





STAFFING ALLOCATION							
Position Classification	Pay <u>Grade</u>	2014-15 Authorized	2015-16 <u>Authorized</u>	2016-17 <u>Adopted</u>			
Neighborhood Restoration ¹							
Development Program Manager	C51	0	1	1			
TOTAL		0	1	1			
Neighborhood Enterprise**							
Accounting Technician Compliance Coordinator Division Manager Housing Rehab Specialist Redeveloper I Senior Office Support Assistant	B21 B31 D63 B32 B21 A12	0 0 0 0 0	1 1 1 1 1	1 1 1 1 1			
TOTAL		0	6	6			
Animal Services ³							
Administrative Supervisor Animal Control Supervisor Animal Services Manager Kennel Technician Office Support Assistant Senior Kennel Technician Vet Technician Veterinarian (full-time)	B31 C43 A13 A11 B22 B22 D61	1 1 1 7 2 1 1	0 0 0 0 0 0	0 0 0 0 0 0			
TOTAL		15	0	0			
Community Services/Human Assistance	<u>ce</u>						
Community Center Coordinator Department Director II Director's Aide Division Manager Job Development Counselor ⁴ TOTAL	B22 E82 B32 D63 GF1	1 1 1 2 1	0 0 0 0 0	0 0 0 0 0			
TOTAL DEPARTMENT		22	21	20			

¹Division includes approximately 14 Temporary Seasonal CRA Workers ²Neighborhood Enterprise was under Community & Environment during FY 14/15 ³Animal Services moved to Building Services in FY 15/16 ⁴Grant Funded

FUND: General Fund DEPARTMENT: Neighborhood and Human Services FUNCTION: Human Services DIVISION: Neighborhood and Human Services ACTIVITY: Other Human Services COST CENTER: Neighborhood and Human Services



Account	Title		Actual FY 14-15	Adopted FY 15-16	Proposed FY 16-17	Adopted FY 16-17
51101	Executive Salaries	\$	0 \$	0 \$	0 \$	0
51201	Regular Salaries & Wages		416,319	317,097	325,367	325,367
51301	Other Salaries & Wages		0	0	0	0
51401	Overtime		0	0	0	0
51501	Special pay		800	0	4,800	4,800
52101	FICA Taxes		28,922	24,257	25,259	25,259
52201	Retirement Contributions		45,654	23,021	42,728	42,728
52301	Life & Health Insurance		31,269	45,000	45,000	45,000
52401	Workers' Compensation		858	2,400	2,621	2,621
52501	Unemployment Compensation PERSONNEL COSTS	-	<u>0</u> 523,822	411,775	445,775	0 445,775
53101	Professional Services		0	0	0	0
53201	Accounting & Auditing		0	0	0	0
53301	Court Reporter Services		0	0	0	0
53401	Other Contractual Services		3,501	0	0	0
53501	Investigations		0	0	0	0
53601	Pension Benefits		0	0	0	0
54001	Travel & Per Diem		0	2,000	2,000	2,000
54101	Communications		3,330	2,000	2,000	2,000
54201	Postage & Freight		251	300	300	300
54301	Utility Services		0	0	0	0
54401	Rentals & Leases		0	500	500	500
54501	Insurance		0	0	0	0
54601	Repair & Maintenance Services		2,458	2,500	2,500	2,500
54701	Printing & Binding		194	500	500	500
54801	Promotional Activities		0	1,000	1,000	1,000
54901	Other Current Charges & Obligations		134	0	0	0
54931	Host Ordinance Items		0	0	0	0
55101	Office Supplies		3,772	2,500	2,500	2,500
55201	Operating Supplies		665	7,400	7,400	7,400
55301	Road Materials & Supplies		0	0	0	0
55401	Books, Publications, Subscriptions & Memberships		142	1,200	1,200	1,200
55501	Training & Registrations		0	500	500	500
55801	Bad Debt		0	0	0	0
55901	Depreciation	_	0	0	0	0
	OPERATING COSTS		14,447	20,400	20,400	20,400
56101	Land		0	0	0	0
56201	Buildings		0	0	0	0
56301	Improvements Other Than Buildings		0	0	0	0
56401	Machinery & Equipment		24,216	0	0	0
56501	Construction in Progress		0	0	0	0
56601	Books, Publications & Library Materials		0	0	0	0
	CAPITAL OUTLAY	_	24,216	0	0	0
57101	Principal		0	0	0	0
57201	Interest		0	0	0	0
57301	Other Debt Service Costs		0	0	0	0
	DEBT SERVICE	_	0	0	0	0
58101	Aids to Governmental Agencies		0	0	0	0
58201	Aids to Governmental Agencies Aids to Private Organizations		0	0	0	0
58301	Other Grants and Aids		0	0	0	0
30301	GRANTS AND AIDS	-	0	0	0	0
59101	Transfers		0	0	0	0
59801	Reserves		0	0	0	0
	NON-OPERATING COSTS	_	0	0	0	0
	TOTAL BUDGET	\$_	562,485 \$	432,175 \$	466,175 \$	466,175
	RESOURCES					
	General Fund Revenues	\$	562,485 \$	432,175 \$	466,175 \$	466,175
	TOTAL REVENUES	\$	562,485 \$	432,175 \$	466,175 \$	466,175

FUND: General Fund FUNCTION: Human Services ACTIVITY: Other Human Services DEPARTMENT: Neighborhood and Human Services
DIVISION: Neighborhood and Human Services
COST CENTER: Public Social Services



Actual Adopted Proposed Adopted FY 14-15 FY 15-16 FY 16-17 FY 16-17 Title Account **Executive Salaries** \$ 0 \$ 0 \$ 0 \$ Regular Salaries & Wages Other Salaries & Wages Overtime Special pay **FICA Taxes** Retirement Contributions Life & Health Insurance Workers' Compensation **Unemployment Compensation** PERSONNEL COSTS **Professional Services** Accounting & Auditing Court Reporter Services Other Contractual Services 110,230 110,000 110,500 110,500 Investigations Pension Benefits Travel & Per Diem Communications Postage & Freight **Utility Services** 55,000 Rentals & Leases Insurance Repair & Maintenance Services Printing & Binding **Promotional Activities** Other Current Charges & Obligations 300,000 600,000 600,000 Office Supplies Operating Supplies Road Materials & Supplies Books, Publications, Subscriptions & Memberships Training & Registrations **Bad Debt** Depreciation 465,000 **OPERATING COSTS** 110,230 710,500 710,500 Land Buildings Improvements Other Than Buildings Machinery & Equipment Construction in Progress Books, Publications & Library Materials **CAPITAL OUTLAY** Principal Interest Other Debt Service Costs DEBT SERVICE 58101 Aids to Governmental Agencies Aids to Private Organizations 90.616 90,725 145,725 145,725 Other Grants and Aids 15,000 **GRANTS AND AIDS** 105,616 90,725 145,725 145,725 Transfers Reserves NON-OPERATING COSTS TOTAL BUDGET 555,725 \$ 856,225 \$ 215,846 \$ 856,225 **RESOURCES** General Fund Revenues \$ 215,846 \$ 555,725 \$ 856,225 \$ 856,225 **TOTAL REVENUES** 215,846 \$ 555,725 \$ 856,225 856,225 \$

FUND: Escambia County Restricted Fund

FUNCTION: Culture/Recreation ACTIVITY: Cultural Services

DEPARTMENT: DIVISION: COST CENTER: Neighborhood and Human Services Neighborhood and Human Services Community Center Rentals



Account	Title		Actual FY 14-15	Adopted FY 15-16	Proposed FY 16-17	Adopted FY 16-17
51101	Executive Salaries	\$	0 \$	0 \$	0 \$	0
51201	Regular Salaries & Wages		0	0	0	0
51301	Other Salaries & Wages		0	0	0	0
51401	Overtime		0	0	0	0
51501	Special pay		0	0	0	0
52101	FICA Taxes		0	0	0	0
52201	Retirement Contributions		0	0	0	0
52301	Life & Health Insurance		0	0	0	0
52401	Workers' Compensation		0	0	0	0
52501	Unemployment Compensation PERSONNEL COSTS	-	0 0	0 0	0 0	0
53101	Professional Services		0	0	0	0
53201	Accounting & Auditing		0	0	0	0
53301	Court Reporter Services		0	0	0	0
53401	Other Contractual Services		0	0	0	0
53501	Investigations		0	0	0	0
53601	Pension Benefits		0	0	0	0
54001	Travel & Per Diem		0	0	0	0
54101	Communications		0	0	0	0
54201	Postage & Freight		0	0	0	0
54301	Utility Services		0	0	0	0
54401	Rentals & Leases		0	0	0	0
54501	Insurance		0	0	0	0
54601	Repair & Maintenance Services		0	0	0	0
54701	Printing & Binding		0	0	0	0
54801	Promotional Activities		0	0	0	0
54901	Other Current Charges & Obligations		0	0	0	0
54931	Host Ordinance Items		584	0	0	0
55101	Office Supplies		0	0	0	0
55201	Operating Supplies		1,960	3,420	10,213	10,213
55301	Road Materials & Supplies		0	0	0	0
55401	Books, Publications, Subscriptions & Memberships		0	0	0	0
55501	Training & Registrations		0	0	0	0
55801	Bad Debts		0	0	0	0
55901	Depreciation	_	0	0	0	0
	OPERATING COSTS		2,544	3,420	10,213	10,213
56101	Land		0	0	0	0
56201	Buildings		0	0	0	0
56301	Improvements Other Than Buildings		0	0	0	0
56401	Machinery & Equipment		0	0	0	0
56501	Construction in Progress		0	0	0	0
56601	Books, Publications & Library Materials	_	0	0	0	0
	CAPITAL OUTLAY		0	0	0	0
57101	Principal		0	0	0	0
57201	Interest		0	0	0	0
57301	Other Debt Service Costs	_	0	0	0	0
	DEBT SERVICE		0	0	0	0
58101	Aids to Governmental Agencies		0	0	0	0
58201	Aids to Private Organizations		0	0	0	0
58301	Other Grants and Aids		0	0	0	0
	GRANTS AND AIDS	_	0	0	0	0
59101	Transfers		0	0	0	0
59801	Reserves		0	0	0	0
	NON-OPERATING COSTS	-	0	0	0	0
	TOTAL BUDGET	\$_	2,544 \$	3,420 \$	10,213 \$	10,213
	RESOURCES					
	Community Center Rentals	\$	2,544 \$	3,420 \$	10,213 \$	10,213
	TOTAL REVENUES	\$	2,544 \$	3,420 \$	10,213 \$	10,213
		-				

FUND: Local Option Sales Tax III
FUNCTION: General Government
ACTIVITY: Other General Govt Sources

DEPARTMENT: Neighborhood & Human Services
DIVISION: Neighborhood & Human Services
COST CENTER: Community Centers



Account	Title		Actual FY 14-15	Adopted FY 15-16	Proposed FY 16-17	Adopted FY 16-17
51101	Executive Salaries	\$	0 \$	0 \$	0 \$	0
51201	Regular Salaries & Wages	Ψ	36,652	36,892	38,006	38,006
51301	Other Salaries & Wages		0	0	0	00,000
51401	Overtime		0	0	0	0
51501	Special pay		0	0	0	0
52101	FICA Taxes		2,615	2,822	2,907	2,907
52201	Retirement Contributions		2,689	2,678	2,858	2,858
52301	Life & Health Insurance		13,437	9,000	9,000	9,000
52401	Workers' Compensation		93	1,698	1,881	1,881
52501	Unemployment Compensation		0	0	0	0
	PERSONNEL COSTS		55,486	53,090	54,652	54,652
53101	Professional Services		0	0	0	0
53201	Accounting & Auditing		0	0	0	0
53301	Court Reporter Services		0	0	0	0
53401	Other Contractual Services		38,547	65,280	65,280	65,280
53501	Investigations		0	0	0	0
53601	Pension Benefits		0	0	0	0
54001	Travel & Per Diem		0	0	0	0
54101	Communications		0	0	0	0
54201	Postage & Freight		0	0	0	0
54301	Utility Services		0	0	0	0
54401	Rentals & Leases		0	0	0	0
54501	Insurance		0	0	0	0
54601	Repair & Maintenance Services		0	0 0	0	0
54701 54801	Printing & Binding		0	0	0	0
54901	Promotional Activities Other Current Charges & Obligations		0	0	0	0
55101	Office Supplies		86	0	0	0
55201	Operating Supplies		8,237	0	0	0
55301	Road Materials & Supplies		0,237	0	0	0
55401	Books, Publications, Subscriptions & Memberships		0	0	0	0
55801	Bad Debt		0	0	0	0
55901	Depreciation		0	0	0	0
	OPERATING COSTS		46,870	65,280	65,280	65,280
56101	Land		0	0	0	0
56201	Buildings		0	0	0	0
56301	Improvements Other Than Buildings		0	0	0	0
56401	Machinery & Equipment		0	0	0	0
56501	Construction in Progress		0	0	0	0
56601	Books, Publications & Library Materials CAPITAL OUTLAY	_	0 -	0 0	0 -	0
57101	Principal		0	0	0	0
	Principal		0	0	0	
57201 57301	Interest Other Debt Service Costs		0	0	0	0
37301	DEBT SERVICE	_	0 -			0
				-	-	
58101	Aids to Governmental Agencies		0	0	0	0
58201	Aids to Private Organizations		0	0	0	0
58301	Other Grants and Aids		0	0	0	0
	GRANTS AND AIDS		0	0	0	0
59101	Transfers		0	0	0	0
59801	Reserves		0	0	0	0
	NON-OPERATING COSTS		0	0	0	0
	TOTAL BUDGET	\$	102,356 \$	118,370 \$	119,932 \$	119,932
	RESOURCES					
	Interest	\$	0 \$	0 \$	0 \$	0
	Local Option Sales Tax III		102,356	118,370	119,932	119,932
	TOTAL REVENUES	\$	102,356 \$	118,370 \$	119,932 \$	119,932

FUND: Escambia County Restricted Fund FUNCTION: General Government ACTIVITY: Other General Government Services

DEPARTMENT: Neighborhood and Human Services
DIVISION: Neighborhood and Human Services
COST CENTER: Safe Neighborhoods Program



Account	Title		Actual FY 14-15	Adopted FY 15-16	Proposed FY 16-17	Adopted FY 16-17
·					_	_
51101	Executive Salaries	\$	0 \$	0 \$	0 \$	0
51201	Regular Salaries & Wages	•	31,591	44,455	45,783	45,783
51301	Other Salaries & Wages		0	0	0	0
51401	Overtime		0	0	0	0
51501	Special pay		0	0	0	0
52101	FICA Taxes		2,281	3,401	3,502	3,502
52201 52301	Retirement Contributions Life & Health Insurance		1,913 5,940	3,227 9,000	3,443 9,000	3,443 9,000
52401	Workers' Compensation		116	9,000	9,000	9,000
52501	Unemployment Compensation		0	0	0	0
	PERSONNEL COSTS		41,841	60,194	61,844	61,844
53101	Professional Services		60	0	0	0
53201	Accounting & Auditing		0	0	0	0
53301	Court Reporter Services		0	0	0	0
53401	Other Contractual Services		70	2,000	46,194	46,194
53501	Investigations		0 0	0	0	0
53601 54001	Pension Benefits Travel & Per Diem		0	0	2,000	2,000
54101	Communications		66	982	1,500	1,500
54201	Postage & Freight		4,617	5,000	10,000	10,000
54301	Utility Services		9,330	60,000	40,000	40,000
54401	Rentals & Leases		1,424	0	1,000	1,000
54501	Insurance		0	0	1,000	1,000
54601	Repair & Maintenance Services		0	0	1,000	1,000
54701	Printing & Binding		0	5,000	10,000	10,000
54801	Promotional Activities		0	1,000	2,500	2,500
54901 54931	Other Current Charges & Obligations Host Ordinance Items		0 0	0	0 0	0
55101	Office Supplies		0	2,500	1,000	1,000
55201	Operating Supplies		2,672	5,000	3,000	3,000
55301	Road Materials & Supplies		0	0,000	0,000	0,000
55401	Books, Pubs, & Subs		0	0	0	0
55501	Training & Registrations		0	0	500	500
55801	Bad Debt		0	0	0	0
55901	Depreciation	_	0	0	0	0
	OPERATING COSTS		18,238	81,482	119,694	119,694
56101	Land		0	0	0	0
56201	Buildings		0	0	0	0
56301	Improvements Other Than Buildings		0	0	0	0
56401	Machinery & Equipment		0	0	0	0
56501	Construction in Progress		0	0	0	0
56601	Books, Publications & Library Materials CAPITAL OUTLAY	_	0 0	0 0	0 0	0
57101	Principal		0	0	0	0
57201	Interest		0	0	0	0
57301	Other Debt Service Costs		0	0	0	0
	DEBT SERVICE		0	0	0	0
58101	Aids to Governmental Agencies		0	0	0	0
58201	Aids to Private Organizations		0	0	0	0
58301	Other Grants and Aids		0	0	5,000	5,000
	GRANTS AND AIDS	_	0	0	5,000	5,000
59101	Transfers		0	0	0	0
59801	Reserves		0	0	0	0
	NON-OPERATING COSTS	· <u> </u>	0	0	0	0
	TOTAL BUDGET	\$	60,079 \$	141,676 \$	186,538 \$	186,538
	RESOURCES					
	RESOURCES					
	Safe Neighborhood/Article V Revenues Fund Balance	\$	144,521 \$ (84,442)	123,500 \$ 18,176	128,250 \$ 58,288	128,250 58,288
	TOTAL REVENUES	\$	60,079 \$	141,676 \$	186,538 \$	186,538
		_				

FUND: S.H.I.P.
FUNCTION: Economic Environment
ACTIVITY: Finance and Administration

DEPARTMENT: Neighborhood and Human Services
DIVISION: Neighborhood Enterprise
COST CENTER: SHIP Grant Administration



Account	Title		Actual FY 14-15	Adopted FY 15-16	Proposed FY 16-17	Adopted FY 16-17
51101	Executive Salaries	\$	0 \$	0 \$	0 \$	0
51201	Regular Salaries & Wages		13,608	35,995	36,876	36,876
51301	Other Salaries & Wages		0	0	0	0
51401	Overtime		0	0	0	0
51501	Special pay		0	0	0	0
52101	FICA Taxes		959	2,754	2,821	2,821
52201	Retirement Contributions		861	2,613	2,773	2,773
52301	Life & Health Insurance		2,306	7,650	7,650	7,650
52401	Workers' Compensation		57	91	406	406
52501	Unemployment Compensation		0	0	0	0
32301	PERSONNEL COSTS	_	17,791	49,103	50,526	50,526
53101	Professional Services		0	0	30,000	30,000
53201	Accounting & Auditing		0	0	0	0
53301	Court Reporter Services		0	0	0	0
53401	Other Contractual Services		21,097	51,886	135,213	135,213
53501	Investigations		0	0	0	0
53601	Pension Benefits		0	0	0	0
54001	Travel & Per Diem		0	2,400	4,360	4,360
54101	Communications		0	0	0	0
54201	Postage & Freight		6	396	489	489
54301	Utility Services		0	0	409	409
54401					0	
	Rentals & Leases		0	0		0
54501	Insurance		0	0	0	0
54601	Repair & Maintenance Services		0	0	0	0
54701	Printing & Binding		0	350	450	450
54801	Promotional Activities		133	994	1,838	1,838
54901	Other Current Charges & Obligations		36,397	34,500	77,500	77,500
55101	Office Supplies		149	673	688	688
55201	Operating Supplies		0	0	2,500	2,500
55301	Road Materials & Supplies		0	0	0	0
55401	Books, Publications, Subscriptions & Memberships		200	750	1,050	1,050
55501	Training & Registrations		0	895	1,895	1,895
55801	Bad Debts		0	0	0	0
55901	Depreciation		0	0	0	0
	OPERATING COSTS	_	57,983	92,844	255,983	255,983
56101	Land		0	0	0	0
56201	Buildings		0	0	0	0
56301	Improvements Other Than Buildings		0	0	0	0
56401	Machinery & Equipment		0	0	0	0
56501	Construction in Progress		0	0	0	0
56601	Books, Publications & Library Materials		0	0	0	0
	CAPITAL OUTLAY	_	0	0	0	0
57101	Principal		0	0	0	0
57201	Interest		0	0	0	0
57301	Other Debt Service Costs	_	0	0	0	0
	DEBT SERVICE		0	0	0	0
58101	Aids to Governmental Agencies		0	0	0	0
58201	Aids to Private Organizations		0	0	0	0
58301	Other Grants and Aids		878,346	2,516,329	5,181,377 	5,181,377
30301	GRANTS AND AIDS	_	878,346	2,516,329	5,181,377	5,181,377
59101	Transfers		0	0	0	0
59801	Reserves		0	17,000	18,461	18,461
	NON-OPERATING COSTS	_	0	17,000	18,461	18,461
		•	054.400.0	,		
	TOTAL BUDGET	\$ <u>_</u>	954,120 \$	2,675,276 \$	5,506,347 \$	5,506,347
	RESOURCES					
	S.H.I.P. Revenues	\$	954,120 \$	2,675,276 \$	5,506,347 \$	5,506,347
	TOTAL DEVENUES	_	054 400 ft	0 67E 070 A	F FOC 047 A	E 500 047
	TOTAL REVENUES	\$	954,120 \$	2,675,276 \$	5,506,347 \$	5,506,347

FUND: CDBG Entitlement Fund FUNCTION: Economic Environment ACTIVITY: Finance and Administration DEPARTMENT: Neighborhood and Human Services
DIVISION: Neighborhood Enterprise
COST CENTER: CDBG 2016 Admininstration/Planning



Account	Title		Actual FY 14-15	Adopted FY 15-16	Proposed FY 16-17	Adopted FY 16-17
51101	Executive Salaries	\$	0 \$	0 \$	0 \$	0
51201	Regular Salaries & Wages	Ψ	111.366	178,979	183,528	183.528
51301	Other Salaries & Wages		0	0	0	0
51401	Overtime		0	0	0	0
51501	Special pay		0	0	0	0
52101	FICA Taxes		8,304	13,692	14,039	14,039
52201	Retirement Contributions		7,256	12,994	13,801	13,801
52301	Life & Health Insurance		18,823	40,500	40,500	40,500
52401	Workers' Compensation		498	449	1,753	1,753
52501	Unemployment Compensation	_	0	0	0	0
	PERSONNEL COSTS		146,248	246,614	253,621	253,621
53101	Professional Services		75,945	422,939	292,064	292,064
53201	Accounting & Auditing		0	0	0	0
53301	Court Reporter Services		0	0	0	0
53401 53501	Other Contractual Services		32,398 0	107,434 0	134,563 0	134,563 0
53601	Investigations Pension Benefits		0	0	0	0
54001	Travel & Per Diem		2,728	10,307	9,049	9,049
54101	Communications		536	5,864	4,850	4,850
54201	Postage & Freight		238	4.492	4,600	4,600
54301	Utility Services		0	0	0	0
54401	Rentals & Leases		0	0	0	0
54501	Insurance		0	0	0	0
54601	Repair & Maintenance Services		742	5,037	5,260	5,260
54701	Printing & Binding		55	1,245	2,190	2,190
54801	Promotional Activities		0	0	0	0
54901	Other Current Charges & Obligations		69,012	59,000	54,625	54,625
55101	Office Supplies		1,128	4,514	3,742	3,742
55201	Operating Supplies		0	2,400	4,782	4,782
55301	Road Materials & Supplies		0	0	0	0
55401	Books, Pubs, & Subs		0	1,250	1,525	1,525
55501	Training & Registrations		400 0	2,250 0	3,350 0	3,350
55801 55901	Bad Debt Depreciation		0	0	0	0
33301	OPERATING COSTS	_	183,183	626,732	520,600	520,600
56101	Land		0	0	0	0
56201	Buildings		0	0	0	0
56301	Improvements Other Than Buildings		45.000	1,181,010	1,066,720	1,066,720
56401	Machinery & Equipment		0	16,459	0	0
56501	Construction in Progress		0	0	0	0
56601	Books, Publications & Library Materials		0	0	0	0
	CAPITAL OUTLAY		45,000	1,197,469	1,066,720	1,066,720
57101	Principal		0	0	0	0
57201	Interest		0	0	0	0
57301	Other Debt Service Costs	_	0	0	0	0
	DEBT SERVICE		0	0	0	0
58101	Aids to Governmental Agencies		0	0	0	0
58201	Aids to Private Organizations		48,362	112,363	120,000	120,000
58301	Other Grants and Aids	_	104,058	2,373,050	2,958,005	2,958,005
	GRANTS AND AIDS		152,420	2,485,413	3,078,005	3,078,005
59101	Transfers		192,000	17,000	17,500	17,500
59801	Reserves	_	0	2,178	39,677	39,677
	NON-OPERATING COSTS		192,000	19,178	57,177	57,177
	TOTAL BUDGET	\$_	718,850 \$	4,575,406 \$	4,976,123 \$	4,976,123
	RESOURCES					
	CDBG Entitlement Fund	\$	718,850 \$	4,575,406 \$	4,976,123 \$	4,976,123
	TOTAL REVENUES	_	710 0E0 ¢	1 575 100 °	4,976,123 \$	/ 076 400
	TOTAL REVENUES	\$ <u>_</u>	718,850 \$	4,575,406 \$	4,310,123 	4,976,123

FUND: HUD - CDBG Housing Rehab
FUNCTION: Economic Environment
ACTIVITY: Housing and Urban Development DEPARTMENT: Neighborhood and Human Services
DIVISION: Neighborhood Enterprise
COST CENTER: CDBG Housing Rehab Loan Repayment



Account	Title		Actual FY 14-15	Adopted FY 15-16	Proposed FY 16-17	Adopted FY 16-17
51101	Executive Salaries	\$	0 \$	0 \$	0 \$	0
51201	Regular Salaries & Wages		0	0	0	0
51301	Other Salaries & Wages		0	0	0	0
51401	Overtime		0	0	0	0
51501	Special pay		0	0	0	0
52101 52201	FICA Taxes Retirement Contributions		0 0	0	0 0	0
52301	Life & Health Insurance		0	0	0	0
52401	Workers' Compensation		0	0	0	0
52501	Unemployment Compensation		0	0	0	0
	PERSONNEL COSTS	_	0	0	0	0
53101	Professional Services		0	0	0	0
53201	Accounting & Auditing		0	0	0	0
53301	Court Reporter Services		0	0	0	0
53401	Other Contractual Services		0	0	0	0
53501	Investigations		0	0	0	0
53601	Pension Benefits		0	0	0	0
54001 54101	Travel & Per Diem Communications		0 0	0 0	0 0	0
54201	Postage & Freight		0	0	0	0
54301	Utility Services		0	0	0	0
54401	Rentals & Leases		0	0	0	0
54501	Insurance		0	0	0	0
54601	Repair & Maintenance Services		0	0	0	0
54701	Printing & Binding		0	0	0	0
54801	Promotional Activities		0	0	0	0
54901	Other Current Charges & Obligations		0	0	0	0
55101	Office Supplies		0	0	0	0
55201	Operating Supplies		0	0	0	0
55301	Road Materials & Supplies		0	0	0	0
55401	Books, Publications, Subscriptions & Memberships		0	0	0	0
55501	Training & Registrations		0	0	0	0
55801	Bad Debt		0	0	0	0
55901	Depreciation OPERATING COSTS	-	0 0	0 0	0 0	0
56101	Land		0	0	0	0
56201	Buildings		0	0	0	0
56301	Improvements Other Than Buildings		0	0	0	0
56401	Machinery & Equipment		0	0	0	0
56501	Construction in Progress		0	0	0	0
56601	Books, Publications & Library Materials	_	0	0	0	0
	CAPITAL OUTLAY		0	0	0	0
57101 57201	Principal Interest		0	0	0	0
57301	Other Debt Service Costs		0	-	0	
37301	DEBT SERVICE	-	0	0 0	0	0
58101	Aids to Governmental Agencies		0	0	0	0
58201	Aids to Private Organizations		0	0	0	0
58301	Other Grants and Aids	_	6,232	50,000	50,000	50,000
	GRANTS AND AIDS		6,232	50,000	50,000	50,000
59101	Transfers		0	0	0	0
59801	Reserves		0	0	0	0
	NON-OPERATING COSTS	_	0	0	0	0
	TOTAL BUDGET	\$	6,232 \$	50,000 \$	50,000 \$	50,000
	TOTAL BODGET	Ψ=	0,232 \$	30,000 \$	<u> </u>	30,000
	RESOURCES					
	Grant Revenues	\$	6,232 \$	50,000 \$	50,000 \$	50,000
	TOTAL REVENUES	\$	6,232 \$	50,000 \$	50,000 \$	50,000
	TOTAL NEVEROLS	Φ_	0,232 \$	50,000 δ	50,000 \$	30,000

FUND: HUD - Home Fund FUNCTION: Economic Environment ACTIVITY: Finance & Administration DEPARTMENT: Neighborhood and Human Services
DIVISION: Neighborhood Enterprise
COST CENTER: Hud Home Consortium



Account	Title		Actual FY 14-15	Adopted FY 15-16	Proposed FY 16-17	Adopted FY 16-17
51101	Executive Salaries	\$	0 \$	0 \$	0 \$	0
51201	Regular Salaries & Wages		24,847	27,525	28,199	28,199
51301	Other Salaries & Wages		0	0	0	0
51401	Overtime		0	0	0	0
51501	Special pay		0	0	0	0
52101	FICA Taxes		1,840	2,106	2,158	2,158
52201	Retirement Contributions		1,582	1,997	2,121	2,121
52301	Life & Health Insurance		3,723	5,850	5,850	5,850
52401	Workers' Compensation		86	70	311	311
52501	Unemployment Compensation PERSONNEL COSTS	-	32,078	37,548	38,639	38,639
53101	Professional Services		0	0	0	0
53201	Accounting & Auditing		0	0	0	0
53301	Court Reporter Services		0	0	0	0
53401	Other Contractual Services		40,511	54,628	38,427	38,427
53501	Investigations		0	0	0	0
53601	Pension Benefits		0	0	0	0
54001	Travel & Per Diem		0	0	0	0
54101	Communications		0	0	0	0
54201	Postage & Freight		0	0	0	0
54301	Utility Services		0	0	0	0
54401	Rentals & Leases		0	0	0	0
54501	Insurance		0	0	0	0
54601 54701	Repair & Maintenance Services		0	0	0	0
54701 54801	Printing & Binding Promotional Activities		0	0	0	0
54901	Other Current Charges & Obligations		13,786	13,558	15,000	15,000
55101	Office Supplies		0	13,336	0	0
55201	Operating Supplies		0	0	0	0
55301	Road Materials & Supplies		0	0	0	0
55401	Books, Pubs, & Subs		0	0	0	0
55501	Training & Registrations		0	0	0	0
55801	Bad Debt		0	0	0	0
55901	Depreciation		0	0	0	0
	OPERATING COSTS		54,297	68,186	53,427	53,427
56101	Land		0	0	0	0
56201	Buildings		0	0	0	0
56301	Improvements Other Than Buildings		0	0	0	0
56401	Machinery & Equipment		0	0	0	0
56501	Construction in Progress		0	0	0	0
56601	Books, Publications & Library Materials CAPITAL OUTLAY	-	0 0	0 0	0 0	0
57101	Principal		0	0	0	0
57201	Interest		0	0	0	0
57301	Other Debt Service Costs		0	0	0	0
	DEBT SERVICE	_	0	0	0	0
58101	Aids to Governmental Agencies		0	0	0	0
58201	Aids to Governmental Agencies Aids to Private Organizations		0	0	0	0
58301	Other Grants and Aids		852,812	3,722,326	3,115,025	3,115,025
	GRANTS AND AIDS	_	852,812	3,722,326	3,115,025	3,115,025
59101	Transfers		0	0	0	0
59801	Reserves		0	577	7,534	7,534
0000.	NON-OPERATING COSTS	_	0 -	577	7,534	7,534
	TOTAL BUDGET	\$	939,186 \$	3,828,637 \$	3,214,625 \$	3,214,625
		-			, , , , , , , , , , , , , , , , , , ,	, , , , , , , , , , , , , , , , , , , ,
	RESOURCES					
	HUD HOME Fund Revenues	\$	939,186 \$	3,828,637 \$	3,214,625 \$	3,214,625
	TOTAL REVENUES	<u> </u>	939,186 \$	3,828,637 \$	3,214,625 \$	3,214,625
		· -	<u> </u>			, ,-

Neighborhood and Human Services Neighborhood Enterprise HUD Emergency Shelter BUREAU: DIVISION:

FUND: Grants and Projects
FUNCTION: General Government
ACTIVITY: Finance and Administration COST CENTER:



	Account	Title		Actual FY 14-15	Adopted FY 15-16	Proposed FY 16-17	Adopted FY 16-17
ST201 Regular Salaries & Wages							
51301 Other Salariae & Wages 0	51101	Executive Salaries	\$	0 \$	0 \$	0 \$	0
State	51201				0	0	
51501 Spocial pay							
S2101 FICA Taxes 0							
S2201 Retirement Contributions 0							
S2301 Life & Health Insurance 0							
S2401 Workers' Compensation 0							
September Personnet Control Co							
PERSONNEL COSTS							
S2201 Accounting & Auditing 0	52501		_				
53301 Court Reporter Services 0	53101	Professional Services		0	0	0	0
53301 Court Reporter Services 0	53201	Accounting & Auditing		0	0	0	0
S3501 Investigations	53301	Court Reporter Services		0	0	0	0
Sa801	53401	Other Contractual Services		0	3,408	0	0
S4001 Travel & Per Diem	53501	Investigations		0	0	0	0
54101 Communications	53601	Pension Benefits		0	0	0	0
Description	54001	Travel & Per Diem		0	0	0	0
54301 Utility Services	54101	Communications		0	0	0	0
Section Sect	54201	Postage & Freight		0	0	0	0
S4501 Insurance	54301	Utility Services		0	0	0	
Repair & Maintenance Services 0	54401	Rentals & Leases		0	0	0	
Printing & Binding O					0		
Promotional Activities							
S4901 Other Current Charges & Obligations 12,421 0 0 0 0 0 0 0 0 0							
S5101 Office Supplies				~			
S5201 Operating Supplies							
S5301 Road Materials & Supplies 0							
S5401 Books, Publications, Subscriptions & Memberships 0							
S5501 Training & Registrations 0 0 0 0 0 0 0 0 0							
S5801 Bad Debt 0		· · · · · · · · · · · · · · · · · · ·					
Depreciation							
OPERATING COSTS 12,421 3,408 0 0 56101 Land 0 0 0 0 56201 Buildings 0 0 0 0 56301 Improvements Other Than Buildings 0 0 0 0 56401 Machinery & Equipment 0 0 0 0 0 56501 Construction in Progress 0 0 0 0 0 0 0 0 0 0 0 0 0 0 0 0 0 0 0 0 0 0 0 0 0 0 0 0 0 0 0 0 0 0 0 0 0 0 0 0 0 0 0 0 0 0 0 0 0 0 0 0 0 0 0 0 0 0 0 0 0 0 0							
Second	55901	·	_				
Second	56101	Land		0	0	0	0
56301 Improvements Other Than Buildings 0 0 0 0 0 0 0 0 0 0 0 0 0 0 0 0 0 0 0 0 0 0 0 0 0 0 0 0 0 0 0 0 0 0 0 0 0 0 0 0 0 0 0 0 0 0 0 0 0 0 0 0 0 0 0 0 0 0 0 0 0 0 0 0 0 0 0 0 0 0 0 0 0 0 0 0 0 0 0 0 0 0 0 0 0 0 0 0 0 0 0 0 0 0 0 0 0 0 0 0 0 0 0							
56401 Machinery & Equipment 0 0 0 0 0 0 0 0 0 0 0 0 0 0 0 0 0 0 0 0 0 0 0 0 0 0 0 0 0 0 0 0 0 0 0 0 0 0 0 0 0 0 0 0 0 0 0 0 0 0 0 0 0 0 0 0 0 0 0 0 0 0 0 0 0 0 0 0 0 0 0 0 0 0 0 0 0 0 0 0 0 0 0 0 0 0 0 0 0 0 0 0 0 0 0 0 0 0 0 0 0 0 0 0 <td></td> <td></td> <td></td> <td></td> <td></td> <td></td> <td></td>							
56601 Books, Publications & Library Materials CAPITAL OUTLAY 0 0 0 0 0 0 0 0 0 0 0 0 0 0 0 0 0 0 0 0 0 0 0 0 0 0 0 0 0 0 0 0 0 0 0 0 0 0 0 0 0 0 0 0 0 0 0 0 0 0 0 0 0 0 0 0 0 0 0 0 0 0 0 0 0 0 0 0 0 0 0 0 0 0 0 0 0 0 0 0 0 0 0 0 0 0 0 0 0 0 0 0 0 0 0 0 0 0 0 0 0 0				0	0	0	0
CAPITAL OUTLAY 0 0 0 0 57101 Principal 0 0 0 0 57201 Interest 0 0 0 0 0 57301 Other Debt Service Costs DEBT SERVICE 0 0 0 0 0 0 0 0 0 0 0 0 0 0 0 0 0 0 0 0 0 0 0 0 0 0 0 0 0 0 0 0 0 0 0 0 0 0 0 0 0 0 0 0 0 0 0 0 0 0 0 0 0 0 0 0 0 0 0 0 0 0 0 0 0 0 0 0 0 0 0 0 0 0 0 0 0 0 0 0	56501	Construction in Progress		0	0	0	0
57101 Principal 0 0 0 0 57201 Interest 0 0 0 0 57301 Other Debt Service Costs 0 0 0 0 DEBT SERVICE 0 0 0 0 58101 Aids to Governmental Agencies 0 0 0 0 58201 Aids to Private Organizations 91,097 38,444 34,168 34,168 58301 Other Grants and Aids 0 0 0 0 0 GRANTS AND AIDS 91,097 38,444 34,168 34,168 59101 Transfers 0 0 0 0 59801 Reserves 0 0 0 0 NON-OPERATING COSTS 0 0 0 0 TOTAL BUDGET \$ 103,518 \$ 41,852 \$ 34,168 \$ 34,168 34,168	56601	Books, Publications & Library Materials		0	0	0	0
57201 Interest 0 0 0 0 57301 Other Debt Service Costs DEBT SERVICE 0 0 0 0 0 58101 Aids to Governmental Agencies 0 0 0 0 0 58201 Aids to Private Organizations 91,097 38,444 34,168 34,168 58301 Other Grants and Aids GRANTS AND AIDS 0 0 0 0 0 0 59101 Transfers 0 0 0 0 0 0 0 0 0 0 0 0 0 0 0 0 0 0 0 0 0 0 0 0 0 0 0 0 0 0 0 0 0 0 0 0 0 0 0 0 0 0 0 0 0 0 0 0 0 0 0 0 0 0 0 0		CAPITAL OUTLAY		0	0	0	0
57301 Other Debt Service Costs DEBT SERVICE 0 0 0 0 0 0 0 0 0 0 0 0 0 0 0 0 0 0 0 0 0 0 0 0 0 0 0 0 0 0 0 0 0 0 0 0 0 0 0 0 0 0 0 0 0 0 0 0 0 0 0 0 0 0 0 0 0 0 0 0 0 0 0 0 0 0 0 0 0 0 0 0 0 0 0 0 0 0 0 0 0 0 0 0 0 0 0 0 0 0 0 0 0 0 0 0 0 0 0 0 0 0 0		·					
DEBT SERVICE 0 0 0 0 58101 Aids to Governmental Agencies 0 0 0 0 58201 Aids to Private Organizations 91,097 38,444 34,168 34,168 58301 Other Grants and Aids 0 0 0 0 0 0 0 0 0 0 0 0 0 0 0 0 0 0 0 0 0 0 0 0 0 0 0 0 0 0 0 0 0 0 0 0 0 0 0 0 0 0 0 0 0 0 0 0 0 0 0 0 0 0 0 0 0 0 0 0 0 0 0 0 0 0 0 0 0 0 0 0 0 0 0 0 0 0 0 <td></td> <td></td> <td></td> <td>~</td> <td>-</td> <td>-</td> <td>-</td>				~	-	-	-
58101 Aids to Governmental Agencies 0 0 0 0 58201 Aids to Private Organizations 91,097 38,444 34,168 34,168 58301 Other Grants and Aids GRANTS AND AIDS 0 0 0 0 0 0 59101 Transfers 0 0 0 0 0 0 59801 Reserves 0 0 0 0 0 NON-OPERATING COSTS 0 0 0 0 0 TOTAL BUDGET \$ 103,518 \$ 41,852 \$ 34,168 \$ 34,168 34,168	57301		_		0		0
58201 Aids to Private Organizations 91,097 38,444 34,168 34,168 34,168 58301 Other Grants and Aids GRANTS AND AIDS 0 0 0 0 0 0 0 59101 Transfers 0 0 0 0 0 0 59801 Reserves NON-OPERATING COSTS 0 0 0 0 0 TOTAL BUDGET \$ 103,518 \$ 41,852 \$ 34,168 \$ 34,168 RESOURCES \$ 103,518 \$ 41,852 \$ 34,168 \$ 34,168		DEBT SERVICE		0	0	0	0
58301 Other Grants and Aids GRANTS AND AIDS 0 0 0 0 0 0 0 0 0 0 0 0 0 0 0 0 0 0 0 0 0 0 0 0 0 0 0 0 0 0 0 0 0 0 0 0 0 0 0 0 0 0 0 0 0 0 0 0 0 0 0 0 0 0 0 0 0 0 0 0 0 0 0 0 0 0 0 0 0 0 0 0 0 0 0 0 0 0 0 0 0 0 0 0 0 0 0 0 0 0 0 0 0 0 0 0 0 0 0 0 0 0 0							
GRANTS AND AIDS 91,097 38,444 34,168 34,168 59101 Transfers 0 0 0 0 0 0 59801 Reserves NON-OPERATING COSTS TOTAL BUDGET RESOURCES Grant Revenues 91,097 38,444 34,168 34,168 34,168 34,168 34,168 34,168 34,168 34,168 34,168	58201	Aids to Private Organizations		91,097	38,444	34,168	34,168
59101 Transfers 0 0 0 0 0 0 0 0 0 0 0 0 0 0 0 0 0 0 0 0 0 0 0 0 0 0 0 0 0 0 0 0 0 0 0 0 0 0 0 0 0 0 0 0 0 0 0 0 0 0 0 0 0 0 0 0 0 0 0 0 0 0 0 0 0 0 0 0 0 0 0 0 0 0 0 0 0 0 0 0 0 0 0 0 0 0 0 0 0 0 0 0 0 0 0 0 0 0 0 0 0 0 0 0 <	58301	Other Grants and Aids	_				
59801 Reserves NON-OPERATING COSTS 0 0 0 0 0 0 0 0 0 0 0 0 0 0 0 0 0 0 0 0 0 0 0 0 0 0 0 0 0 0 0 0 0 0 0 0 0 0 0 0 0 0 0 0 0 0 0 0 0 0 0 0 0 0 0 0 0 0 0 0 0 0 0 0 0 0 0 0 0 0 0 0 0 0 0 0 0 0 0 0 0 0 0 0 0 0 0 0 0 0 0 0 0 0 0 0 0 0 0 0 0 0 0 <		GRANTS AND AIDS		91,097	38,444	34,168	34,168
NON-OPERATING COSTS 0 0 0 0 0 TOTAL BUDGET \$ 103,518 \$ 41,852 \$ 34,168 \$ 34,168 \$ 34,168 \$ 34,168 RESOURCES \$ 103,518 \$ 41,852 \$ 34,168 \$ 34,168 \$ 34,168	59101	Transfers		0		0	0
TOTAL BUDGET \$ 103,518 \$ 41,852 \$ 34,168 \$ 34,168 RESOURCES Grant Revenues \$ 103,518 \$ 41,852 \$ 34,168 \$ 34,168	59801	Reserves					
RESOURCES Grant Revenues \$ 103,518 \$ 41,852 \$ 34,168 \$ 34,168		NON-OPERATING COSTS		0	0	0	0
Grant Revenues \$ 103,518 \$ 41,852 \$ 34,168 \$ 34,168		TOTAL BUDGET	\$	103,518 \$	41,852 \$	34,168 \$	34,168
Grant Revenues \$ 103,518 \$ 41,852 \$ 34,168 \$ 34,168			_		<u></u>		
		RESOURCES					
TOTAL REVENUES \$ 103,518 \$ 41,852 \$ 34,168 \$ 34,168		Grant Revenues	\$	103,518 \$	41,852 \$	34,168 \$	34,168
		TOTAL REVENUES	\$	103,518 \$	41,852 \$	34,168 \$	34,168
			_				

FUND: Grants and Projects FUNCTION: Economic Environment
ACTIVITY: Finance and Administration

DEPARTMENT: Neighborhood and Human Services
DIVISION: Neighborhood Enterprise
COST CENTER: HUD Emergency Solutions Grant



STORE	Account	Title		Actual FY 14-15	Adopted FY 15-16	Proposed FY 16-17	Adopted FY 16-17
ST201 Regular Salaries & Wages 0	51101	Executive Salaries	\$	0 \$	0.\$	0.\$	0
51301 Other Salarise & Wages 0			Ψ		•	·	
Station Special part Special p							
Secial pay		<u> </u>					
S2201 FicA Taxes				0	0	0	
S2201 Retirement Contributions 0				0	0	0	
S2401 Workers Compensation 0				0	0	0	
S2501 Unemployment Compensation 0	52301	Life & Health Insurance		0	0	0	0
PERSONNEL COSTS	52401	Workers' Compensation		0	0	0	0
S3010	52501	Unemployment Compensation		0	0	0	0
S2201 Accounting & Auditing 0		PERSONNEL COSTS		0	0	0	0
Say Court Reporter Services 0							
53401 Other Contractual Services 0 3,648 3,663 3,663 3,53501 Pension Benefits 0 0 0 0 0 0 0 0 0		<u> </u>					
53501 Investigations 0 0 0 0 0 0 0 0 0 0 0 0 0 0 0 0 0 0		·					
Sa801						,	,
Fad01 Travel & Per Diem		•					
54101 Communications							
54201							
Section Continue							
Seption Sept		5 5					
S4501 Insurance		· ·					
Section Repair & Maintenance Services 0							
54701 Printing & Binding 0 0 0 0 54801 Promotional Activities 0 0 0 0 54901 Other Current Charges & Obligations 0 7,405 7,437 7,437 55101 Office Supplies 0 0 0 0 0 55201 Supplies 0 0 0 0 0 0 55301 Bad Supplies 0 0 0 0 0 0 0 0 0 0 0 0 0 0 0 0 0 0 0 0 0 0 0 0 0 0 0 0 0 0 0 0 0 0 0 0 0 0 0 0 0 0 0 0 0 0 0 0 0 0 0 0 0 0 0 0 0 0 0 0 0 0 0 0 0							
S4801 Promotional Activities 0		·					
S4901 Other Current Charges & Obligations 0 7,405 7,437 7,437							
55101 Office Supplies 0							
S5201 Operating Supplies 0		ŭ ŭ					
S5301 Road Materials & Supplies 0							
S5401 Books, Publications, Subscriptions & Memberships 0							
55501 Training & Registrations 0							
Section Bad Debt Depreciation O							
Depreciation							
OPERATING COSTS 0 11,053 11,100 11,100 56101 Land 0 0 0 0 56201 Buildings 0 0 0 0 56301 Improvements Other Than Buildings 0 0 0 0 56401 Machinery & Equipment 0 0 0 0 0 56501 Construction in Progress 0 0 0 0 0 56601 Books, Publications & Library Materials 0 0 0 0 0 5671 Principal 0 0 0 0 0 0 57201 Interest 0 0 0 0 0 0 57301 Other Debt Service Costs 0 0 0 0 0 0 0 0 0 0 0 0 0 0 0 0 0 0 0 0 0 0 0 0							
Second	33301		•				
Second	56101	Land		0	0	0	0
56301 Improvements Other Than Buildings 0 0 0 0 0 0 0 0 0 0 0 0 0 0 0 0 0 0 0 0 0 0 0 0 0 0 0 0 0 0 0 0 0 0 0 0 0 0 0 0 0 0 0 0 0 0 0 0 0 0 0 0 0 0 0 0 0 0 0 0 0 0 0 0 0 0 0 0 0 0 0 0 0 0 0 0 0 0 0 0 0 0 0 0 0 0 0 0 0 0 0 0 0 0 0 0 0 0 0 0 0 0 0							
56401 Machinery & Equipment 0 0 0 0 0 0 0 0 0 0 0 0 0 0 0 0 0 0 0 0 0 0 0 0 0 0 0 0 0 0 0 0 0 0 0 0 0 0 0 0 0 0 0 0 0 0 0 0 0 0 0 0 0 0 0 0 0 0 0 0 0 0 0 0 0 0 0 0 0 0 0 0 0 0 0 0 0 0 0 0 0 0 0 0 0 0 0 0 0 0 0 0 0 0 0 0 0 0 0 0 0 0 0 0 <td></td> <td></td> <td></td> <td>0</td> <td></td> <td></td> <td></td>				0			
56501 Construction in Progress 0 0 0 0 0 0 0 0 0 0 0 0 0 0 0 0 0 0 0 0 0 0 0 0 0 0 0 0 0 0 0 0 0 0 0 0 0 0 0 0 0 0 0 0 0 0 0 0 0 0 0 0 0 0 0 0 0 0 0 0 0 0 0 0 0 0 0 0 0 0 0 0 0 0 0 0 0 0 0 0 0 0 0 0 0 0 0 0 0 0 0 0 0 0 0 0 0 0 0 0 0 0 0 0	56401			0	0	0	0
CAPITAL OUTLAY 0 0 0 0 57101 Principal 0 0 0 0 57201 Interest 0 0 0 0 57301 Other Debt Service Costs DEBT SERVICE 0 0 0 0 0 58101 Aids to Governmental Agencies 0 0 0 0 0 0 58201 Aids to Private Organizations 0 136,325 184,800 184,800 184,800 184,800 0 0 0 0 0 0 0 0 0 0 0 0 0 0 0 0 0 0 0 0 0 0 0 0 0 0 0 0 0 0 0 0 0 0 0 0 0 0 0 0 0 0 0 0 0 0 0 0 0 0 0 0 0	56501			0	0	0	0
CAPITAL OUTLAY 0 0 0 0 57101 Principal 0 0 0 0 57201 Interest 0 0 0 0 57301 Other Debt Service Costs DEBT SERVICE 0 0 0 0 0 58101 Aids to Governmental Agencies 0 0 0 0 0 0 58201 Aids to Private Organizations 0 136,325 184,800 184,800 184,800 184,800 0 0 0 0 0 0 0 0 0 0 0 0 0 0 0 0 0 0 0 0 0 0 0 0 0 0 0 0 0 0 0 0 0 0 0 0 0 0 0 0 0 0 0 0 0 0 0 0 0 0 0 0 0	56601	Books, Publications & Library Materials		0	0	0	0
57201 Interest 0 0 0 0 0 0 0 0 0 0 0 0 0 0 0 0 0 0 0 0 0 0 0 0 0 0 0 0 0 0 0 0 0 0 0 0 0 0 0 0 0 0 0 0 0 0 0 0 0 0 0 0 0 0 0 0 0 0 0 0 0 0 0 0 0 0 0 0 0 0 0 0 0 0 0 0 0 0 0 0 0 0 0 0 0 0 0 0 0 0 0 0 0 0 0 0 0 0 0 0 0 0 0 0 0		CAPITAL OUTLAY	•	0	0	0	0
57301 Other Debt Service Costs DEBT SERVICE 0 0 0 0 0 0 0 0 0 0 0 0 0 0 0 0 0 0 0 0 0 0 0 0 0 0 0 0 0 0 0 0 0 0 0 0 0 0 0 0 0 0 0 0 0 0 0 0 0 0 0 0 0 0 0 0 0 0 0 0 0 0 0 0 0 0 0 0 0 0 0 0 0 0 0 0 0 0 0 0 0 0 0 0 0 0 0 0 0 0 0 0 0 0 0 0 0 0 0 0 0 0 0	57101	Principal		0	0	0	0
DEBT SERVICE 0 0 0 0 58101 Aids to Governmental Agencies 0 0 0 0 58201 Aids to Private Organizations 0 136,325 184,800 184,800 58301 Other Grants and Aids 0 0 0 0 0 0 0 0 0 0 0 0 0 0 0 0 0 0 0 0 0 0 0 0 0 0 0 0 0 0 0 0 0 0 0 0 0 0 0 0 0 0 0 0 0 0 0 0 0 0 0 0 0 0 0 0 0 0 0 0 0 0 0 0 0 0 0 0 0 0 0 0 0 0 0 195,900 195,900 195,900	57201	Interest		0	0	0	0
58101 Aids to Governmental Agencies 0 0 0 0 0 0 0 0 0 0 0 0 0 0 184,800 184,800 184,800 184,800 0 0 0 0 0 0 0 0 0 0 0 0 0 0 0 0 0 0 0 0 0 0 0 0 0 0 0 0 0 0 0 0 0 0 0 0 0 0 0 0 0 0 0 0 0 0 0 0 0 0 0 0 0 0 0 0 0 0 0 0 0 0 0 0 0 0 0 0 0 0 0 0 0 0 0 0 0 0 0 0 0 0 0 0 0 0 0 0 0 0 0 0 0 0 0 0	57301	Other Debt Service Costs					0
58201 Aids to Private Organizations 0 136,325 184,800 184,800 58301 Other Grants and Aids GRANTS AND AIDS 0 0 0 0 0 0 0 0 0 184,800 184,800 184,800 184,800 184,800 184,800 184,800 184,800 184,800 184,800 184,800 184,800 184,800 184,800 184,800 184,800 184,800 184,800 184,800 184,800 184,800 184,800 184,800 184,800 184,800 184,800 184,800 184,800 184,800 184,800 184,800 184,800 184,800 184,800 184,800 184,800 184,800 184,800 184,800 184,800 184,800 184,800 184,800 184,800 184,800 184,800 184,800 184,800 184,800 184,800 184,800 184,800 184,800 184,800 184,800 184,800 184,800 184,800 184,800 184,800 184,800 184,800 184,800 184,800		DEBT SERVICE		0	0	0	0
58201 Aids to Private Organizations 0 136,325 184,800 184,800 58301 Other Grants and Aids GRANTS AND AIDS 0 0 0 0 0 0 0 0 0 184,800 184,800 184,800 184,800 184,800 184,800 184,800 184,800 184,800 184,800 184,800 184,800 184,800 184,800 184,800 184,800 184,800 184,800 184,800 184,800 184,800 184,800 184,800 184,800 184,800 184,800 184,800 184,800 184,800 184,800 184,800 184,800 184,800 184,800 184,800 184,800 184,800 184,800 184,800 184,800 184,800 184,800 184,800 184,800 184,800 184,800 184,800 184,800 184,800 184,800 184,800 184,800 184,800 184,800 184,800 184,800 184,800 184,800 184,800 184,800 184,800 184,800 184,800 184,800	58101	Aids to Governmental Agencies		0	0	0	0
58301 Other Grants and Aids GRANTS AND AIDS 0 0 0 0 0 0 0 0 0 0 0 0 184,800 184,800 184,800 184,800 184,800 184,800 184,800 184,800 0 0 0 0 0 0 0 0 0 0 0 0 0 0 0 0 0 0 0 0 0 0 0 0 0 0 0 0 0 0 0 0 0 0 0 0 0 0 0 0 0 0 0 0 0 0 0 0 0 0 0 0 0 0 0 0 0 0 0 0 0 0 0 0 0 0 0 0 0 0 0 0 0 0 0 0 0 0 0 0 <					136,325	184,800	
59101 Transfers 0 0 0 0 0 0 0 0 0 0 0 0 0 0 0 0 0 0 0 0 0 0 0 0 0 0 0 0 0 0 0 0 0 0 0 0 0 0 0 0 0 0 0 0 0 0 0 0 0 0 0 0 0 0 0 0 0 0 0 0 0 0 0 0 0 0 0 0 0 0 0 0 0 0 0 0 0 0 0 0 0 0 0 0 0 0 0 0 0 0 0 0 0 0 0 0 0 0 0 0 0 0 0 0 <	58301			0	0	0	0
59801 Reserves NON-OPERATING COSTS 0 0 0 0 0 0 0 0 0 0 0 0 0 0 0 0 0 0 0 0 0 0 0 0 0 0 0 0 0 0 0 0 0 0 0 0 0 0 0 0 0 0 0 0 0 0 0 0 0 0 0 0 0 0 0 0 0 0 0 0 0 0 0 0 0 0 0 0 0 0 0 0 0 0 0 0 0 0 0 0 0 0 0 0 0 0 0 0 0 0 0 0 0 0 0 0 0 0 0 0 0 0 0 0 0 0 0 0 0 0 0 0 0 0 0 0 0 0 0 0 0 0 0 0 0 0 0 0 0 0 0 0 0 0 0 0 0 0 0 0 0 0 0 0 0 0 0 0 0 0 0 0 0 0 0 0 0 0 0 0 0 0 0 0 0 0 0 0 0 0 0 0 0 0 0 0 0 0 0 0 0 0 0 0 0 0 0 0 0 0 0 0 0 0 0 0 0 0 0 0 0 0 0 0 0 0 0 0 0 0 0 0 0 0 0 0 0 0 0 0 0 0 0 0 0 0 0 0 0 0 0 0 0 0 0 0 0 0 0 0 0 0 0 0 0 0 0 0 0 0 0 0 0 0 0 0 0 0 0 0 0 0 0 0 0 0 0 0 0 0 0 0 0 0 0 0 0 0 0 0 0 0 0 0 0 0 0 0 0 0 0 0 0 0 0 0 0 0 0 0 0 0 0 0 0 0 0 0 0 0 0 0 0 0 0 0 0 0 0 0 0 0 0 0 0 0 0 0 0 0 0 0 0 0 0 0 0 0 0 0 0 0 0 0 0 0 0 0 0 0 0 0 0 0 0 0 0 0 0 0 0 0 0 0 0 0 0 0 0 0 0 0 0 0 0 0 0 0 0 0 0 0 0 0 0 0 0 0 0 0 0 0 0 0 0 0 0 0 0 0 0 0 0 0 0 0 0 0		GRANTS AND AIDS		0	136,325	184,800	184,800
NON-OPERATING COSTS 0 0 0 0 TOTAL BUDGET \$ 0 \$ 147,378 \$ 195,900 \$ 195,900 RESOURCES Grant Revenues \$ 0 \$ 147,378 \$ 195,900 \$ 195,900	59101	Transfers		0	0	0	0
TOTAL BUDGET \$ 0 \$ 147,378 \$ 195,900 \$ 195,900 RESOURCES Grant Revenues \$ 0 \$ 147,378 \$ 195,900 \$ 195,900	59801	Reserves		0			0
RESOURCES Grant Revenues \$ 0 \$ 147,378 \$ 195,900 \$ 195,900		NON-OPERATING COSTS	•	0	0	0	0
Grant Revenues \$ 0 \$ 147,378 \$ 195,900 \$ 195,900		TOTAL BUDGET	\$	0 \$	147,378 \$	195,900 \$	195,900
		RESOURCES					
TOTAL REVENUES \$ 0 \$ 147,378 \$ 195,900 \$ 195,900		Grant Revenues	\$	0 \$	147,378 \$	195,900 \$	195,900
		TOTAL REVENUES	\$	0 \$	147,378 \$	195,900 \$	195,900

FUND: Affordable Housing
FUNCTION: Economic Environment
ACTIVITY: Housing and Urban Development DEPARTMENT: Neighborhood and Human Services
DIVISION: Neighborhood Enterprise COST CENTER: Escambia Affordable Housing



Account	Title		Actual FY 14-15	Adopted FY 15-16	Proposed FY 16-17	Adopted FY 16-17
51101	Executive Salaries	\$	0 \$	0 \$	0 \$	0
51201	Regular Salaries & Wages	Ψ	0	0	0	0
51301	Other Salaries & Wages		0	0	0	0
51401	Overtime		0	0	0	0
51501	Special pay		0	0	0	0
52101	FICA Taxes		0	0	0	0
52201	Retirement Contributions		0	0	0	0
52301	Life & Health Insurance		0	0	0	0
52401	Workers' Compensation		0	0	0	0
52501	Unemployment Compensation		0	0	0	0
	PERSONNEL COSTS	-	0	0	0	0
53101	Professional Services		0	0	0	0
53201	Accounting & Auditing		0	0	0	0
53301	Court Reporter Services		0	0	0	0
53401	Other Contractual Services		0	0	0	0
53501	Investigations		0	0	0	0
53601	Pension Benefits		0	0	0	0
54001	Travel & Per Diem		0	0	0	0
54101	Communications		0	0	0	0
54201	Postage & Freight		0	0	0	0
54301 54401	Utility Services		0	0	0	0
	Rentals & Leases		0	0	0	0
54501 54601	Insurance		0 0	0	0	0
54601 54701	Repair & Maintenance Services Printing & Binding		0	0	0	0
54701 54801	Promotional Activities		0	0	0	0
54901	Other Current Charges & Obligations		0	0	0	0
55101	Office Supplies		0	0	0	0
55201	Operating Supplies		0	0	0	0
55301	Road Materials & Supplies		0	0	0	0
55401	Books, Publications, Subscriptions & Memberships		0	0	0	0
55501	Training & Registrations		0	0	0	0
55801	Bad Debts		0	0	0	0
55901	Depreciation		0	0	0	0
-	OPERATING COSTS	-	0	0	0	0
56101	Land		0	0	0	0
56201	Buildings		0	0	0	0
56301	Improvements Other Than Buildings		0	0	0	0
56401	Machinery & Equipment		0	0	0	0
56501	Construction in Progress		0	0	0	0
56601	Books, Publications & Library Materials CAPITAL OUTLAY	-	0 -	0 0	0 -	0
E7404	Dringing		0	0	0	0
57101 57201	Principal Interest		0	0	0	0
57301	Interest Other Debt Service Costs		0	0	0	0
37301	DEBT SERVICE	-	0 -			0
=0.00					-	
58101	Aids to Governmental Agencies		0	0	0	0
58201	Aids to Private Organizations		0	0	0	0
58301	Other Grants and Aids GRANTS AND AIDS	-	3,770 3,770	1,302,232 1,302,232	1,300,000 1,300,000	1,300,000 1,300,000
59101	Transfers		0	0	0	0
59801	Reserves		0	222,531	200,000	200,000
00001	NON-OPERATING COSTS	-		222,531	200,000	200,000
			ŭ	222,00	200,000	200,000
	TOTAL BUDGET	\$_	3,770 \$	1,524,763 \$	1,500,000 \$	1,500,000
	RESOURCES					
	Affordable Housing Revenues	\$	3,770 \$	1,524,763 \$	1,500,000 \$	1,500,000
	adding horonado	Ψ	5,770 ψ	.,σ2.,,του ψ	.,οσσ,σσσ ψ	.,000,000
	TOTAL REVENUES	\$	3,770 \$	1,524,763 \$	1,500,000 \$	1,500,000
		=				

FUND: CRA - Expendable Trust
FUNCTION: General Government
ACTIVITY: Other General Government Services

DEPARTMENT: Neighorhood and Human Services
DIVISION: Community Redevelopment
COST CENTER: Administration



Account	Title		Actual FY 14-15	Adopted FY 15-16	Proposed FY 16-17	Adopted FY 16-17
51101	Executive Salaries	\$	0 \$	0 \$	0 \$	0
51201	Regular Salaries & Wages		186,805	305,164	314,333	314,333
51301	Other Salaries & Wages		0	0	0	0
51401 51501	Overtime Special pay		0 0	0 0	0 0	0
52101	FICA Taxes		13,932	23,345	24,047	24,047
52201	Retirement Contributions		13,666	22,155	23,639	23,639
52301	Life & Health Insurance		34,438	54,000	54,000	54,000
52401	Workers' Compensation		1,587	1,825	2,001	2,001
52501	Unemployment Compensation	_	0	0	0	0
	PERSONNEL COSTS		250,429	406,489	418,020	418,020
53101	Professional Services		0	0	0	0
53201	Accounting & Auditing		0	0	0	0
53301	Court Reporter Services		0	0	0	0
53401	Other Contractual Services		0 0	0	0	0
53501 53601	Investigations Pension Benefits		0	0 0	0 0	0
54001	Travel & Per Diem		819	8,500	8,500	8,500
54101	Communications		2,040	2,200	5,200	5,200
54201	Postage & Freight		739	600	2,000	2,000
54301	Utility Services		0	0	0	0
54401	Rentals & Leases		0	560	500	500
54501	Insurance		0	842	1,000	1,000
54601	Repair & Maintenance Services		797	3,000	3,000	3,000
54701	Printing & Binding		1,014	800	2,000	2,000
54801	Promotional Activities		0	0	0	0
54901	Other Current Charges & Obligations		272	2,100	1,500	1,500
54931 55101	Host Ordinance Items Office Supplies		269 2,213	0 2,500	0 3,000	3,000
55201	Onice Supplies Operating Supplies		2,213 855	1,300	1,300	1,300
55301	Road Materials & Supplies		0	0	0	1,300
55401	Books, Pubs, & Subs		2,440	2,000	3,200	3,200
55501	Training & Registrations		79	1,000	2,000	2,000
55801	Bad Debt		0	0	0	0
55901	Depreciation		0	0	0	0
	OPERATING COSTS	_	11,537	25,402	33,200	33,200
56101	Land		0	0	0	0
56201	Buildings		0	0	0	0
56301	Improvements Other Than Buildings		0 0	0	0	0
56401 56501	Machinery & Equipment Construction in Progress		0	0 0	0 0	0
56601	Books, Publications & Library Materials		0	0	0	0
00001	CAPITAL OUTLAY	_	0	0	0	0
57101	Principal		0	0	0	0
57201	Interest		0	0	0	0
57301	Other Debt Service Costs		0	0	0	0
	DEBT SERVICE	_	0	0	0	0
58101	Aids to Governmental Agencies		0	0	0	0
58201	Aids to Private Organizations		0	0	0	0
58301	Other Grants and Aids	_	0	0	0	0
	GRANTS AND AIDS		0	0	0	0
59101	Transfers		0	0	0	0
59801	Reserves	_	0	0	0	0
	NON-OPERATING COSTS		0	0	0	0
	TOTAL BUDGET	\$_	261,966 \$	431,891 \$	451,220 \$	451,220
	RESOURCES					
	General Fund Revenues	\$	0 \$	0 \$	0 \$	0
	CRA - Expendable Trust		244,966	414,891	433,720	433,720
	CDBG Funds		17,000	17,000	17,500	17,500
	TOTAL DEVENIUS	φ-	004.000 @	404 004 ft	4E4 000 A	454 000
	TOTAL REVENUES	\$_	261,966 \$	431,891 \$	451,220 \$	451,220

FUND: CRA - Expendable Trust FUNCTION: CRA - Expendable Trust ACTIVITY: CRA - Expendable Trust DEPARTMENT: Neighborhood and Human Services
DIVISION: COMmunity Redevelopment
CRA Brownsville



Account	Title	_	Actual FY 14-15	Adopted FY 15-16	Proposed FY 16-17	Adopted FY 16-17
51101	Executive Salaries	\$	0 \$	0 \$	0 \$	0
51201	Regular Salaries & Wages		24,924	0	0	0
51301	Other Salaries & Wages		0	0	0	0
51401	Overtime		826	0	0	0
51501	Special pay		0	0	0	0
52101	FICA Taxes		1,967	0	0	0
52201 52301	Retirement Contributions Life & Health Insurance		0	0	0	0
52401	Workers' Compensation		0	0	0	0
52501	Unemployment Compensation		0	0	0	0
32301	PERSONNEL COSTS	_	27,717	0	0	0
53101	Professional Services		3,990	129,000	0	0
53201	Accounting & Auditing		0	0	0	0
53301	Court Reporter Services		0	0	0	0
53401	Other Contractual Services		48,011	32,500	80,000	80,000
53501	Investigations		0	0	0	0
53601	Pension Benefits		0	0	0	0
54001	Travel & Per Diem		0	0	0	0
54101	Communications		0	0	0	0
54201	Postage & Freight		2,205	1,500	2,500	2,500
54301	Utility Services		83,614	73,000	104,000	104,000
54401	Rentals & Leases		106	0	0	0
54501	Insurance		0	0	0	0
54601 54701	Repair & Maintenance Services		10,499 1,559	13,000 3,000	10,500	10,500
54701 54801	Printing & Binding Promotional Activities		15,406	5,367	500 5,000	500 5.000
54901	Other Current Charges & Obligations		7,879	15,000	20,000	20,000
54931	Host Ordinance Items		65	0	20,000	20,000
55101	Office Supplies		0	0	0	0
55201	Operating Supplies		1,029	0	100	100
55301	Road Materials & Supplies		0	0	0	0
55501	Training & Registrations		0	0	0	0
55401	Books, Pubs, & Subs		0	0	0	0
55801	Bad Debt		0	0	0	0
55901	Depreciation		0	0	0	0
	OPERATING COSTS		174,363	272,367	222,600	222,600
56101	Land		20,119	0	0	0
56201	Buildings		0	0	0	0
56301	Improvements Other Than Buildings		0	0	37,000	37,000
56401	Machinery & Equipment		0	0	0	0
56501	Construction in Progress		0	0	0	0
56601	Books, Publications & Library Materials	;	0	0	0	0
	CAPITAL OUTLAY		20,119	0	37,000	37,000
57101	Principal		0	0	0	0
57201	Interest		0	0	0	0
57301	Other Debt Service Costs		0	0	0	0
	DEBT SERVICE	_	0	0	0	0
58101	Aids to Governmental Agencies		0	0	0	0
58201	Aids to Private Organizations		0	0	0	0
58301	Other Grants and Aids		9,476	10,000	64,034	64,034
	GRANTS AND AIDS	_	9,476	10,000	64,034	64,034
59101	Transfers		0	0	0	0
59801	Reserves	_	0	0	0	0
	NON-OPERATING COSTS		0	0	0	0
	TOTAL BUDGET	\$_	231,675 \$	282,367 \$	323,634 \$	323,634
	RESOURCES					
	CRA - Evnendable Truct	\$	231 675 ¢	282 267 ¢	323,634 \$	323 634
	CRA - Expendable Trust	φ	231,675 \$	282,367 \$	323,034 \$	323,634
	TOTAL REVENUES	\$	231,675 \$	282,367 \$	323,634 \$	323,634
			· -	· · · · · · · · · · · · · · · · · · ·		· · · · · · · · · · · · · · · · · · ·

FUND: CRA - Expendable Trust FUNCTION: CRA - Expendable Trust ACTIVITY: CRA - Expendable Trust DEPARTMENT: Neighborhood and Human Services
DIVISION: Community Redevelopment
CRA Warrington



Account	Title		Actual FY 14-15	Adopted FY 15-16	Proposed FY 16-17	Adopted FY 16-17
51101	Executive Salaries	\$	0 \$	0 \$	0 \$	0
51201	Regular Salaries & Wages		27,809	0	0	0
51301 51401	Other Salaries & Wages Overtime		0 805	0 0	0	0
51501	Special pay		0	0	0	0
52101	FICA Taxes		2,186	0	0	0
52201	Retirement Contributions		2,100	0	0	0
52301	Life & Health Insurance		0	0	0	0
52401	Workers' Compensation		0	0	0	0
52501	Unemployment Compensation		0	0	0	0
02001	PERSONNEL COSTS	_	30,800	0	0	0
53101	Professional Services		6,089	9,000	0	0
53201	Accounting & Auditing		0	0	0	0
53301	Court Reporter Services		0	0	0	0
53401	Other Contractual Services		17,600	40,000	42,000	42,000
53501	Investigations		0	0	0	0
53601	Pension Benefits		0	0	0	0
54001	Travel & Per Diem		0	0	0	0
54101	Communications		0	0	0	0
54201	Postage & Freight		2,128	300	0	0
54301	Utility Services		108,207	115,000	113,000	113,000
54401	Rentals & Leases		2,475	2,100	4,000	4,000
54501	Insurance		0	0	0	0
54601	Repair & Maintenance Services		15,410	11,000	13,200	13,200
54701	Printing & Binding		0	0	0	0
54801	Promotional Activities		0	0	0	0
54901	Other Current Charges & Obligations		19,416	35,000	40,000	40,000
54931	Host Ordinance Items		0 0	0 0	0	0
55101 55201	Office Supplies		229	0	0 100	0 100
55301	Operating Supplies Road Materials & Supplies		0	0	0	0
55401	Books, Pubs, & Subs		0	0	0	0
55501	Training & Registrations		0	0	0	0
55801	Bad Debt		0	0	0	0
55901	Depreciation		0	0	0	0
00001	OPERATING COSTS	_	171,552	212,400	212,300	212,300
56101	Land		0	0	0	0
56201	Buildings		0	0	0	0
56301	Improvements Other Than Buildings		48,084	195,000	401,738	401,738
56401	Machinery & Equipment		0	0	0	0
56501	Construction in Progress		0	0	0	0
56601	Books, Publications & Library Materials	3	0	0	0	0
	CAPITAL OUTLAY	_	48,084	195,000	401,738	401,738
57101	Principal		0	0	0	0
57201	Interest		0	0	0	0
57301	Other Debt Service Costs		0	0	0	0
	DEBT SERVICE		0	0	0	0
58101	Aids to Governmental Agencies		0	0	0	0
58201	Aids to Oovernmental Agencies Aids to Private Organizations		0	0	0	0
58301	Other Grants and Aids		49,155	30,000	115,611	115,611
00001	GRANTS AND AIDS	_	49,155	30,000	115,611	115,611
59101	Transfers		0	0	0	0
59801	Reserves		0	0	0	0
	NON-OPERATING COSTS		0	0	0	0
	TOTAL BUDGET	\$_	299,591 \$	437,400 \$	729,649 \$	729,649
	RESOURCES					
		_				
	CRA - Expendable Trust	\$	299,591 \$	437,400 \$	729,649 \$	729,649
	TOTAL REVENUES	\$_	299,591 \$	437,400 \$	729,649 \$	729,649
		=				

FUND: CRA - Expendable Trust
FUNCTION: General Government
ACTIVITY: Other General Government Services DEPARTMENT: Neighborhood and Human Services
DIVISION: COMmunity Redevelopment
CRA Palafox



Account	Title	_	Actual FY 14-15	Adopted FY 15-16	Proposed FY 16-17	Adopted FY 16-17
51101	Executive Salaries	\$	0 \$	0 \$	0 \$	0
51201	Regular Salaries & Wages		20,968	0	0	0
51301 51401	Other Salaries & Wages Overtime		0 1,193	0 0	0 0	0
51501	Special pay		1,193	0	0	0
52101	FICA Taxes		1,694	0	0	0
52201	Retirement Contributions		0	0	0	0
52301	Life & Health Insurance		0	0	0	0
52401	Workers' Compensation		0	0	0	0
52501	Unemployment Compensation		0	0	0	0
	PERSONNEL COSTS		23,855	0	0	0
53101	Professional Services		0	9,000	0	0
53201	Accounting & Auditing		0	0	0	0
53301	Court Reporter Services		0	0	0	0
53401	Other Contractual Services		30,388	35,000	44,094	44,094
53501 53601	Investigations Pension Benefits		0	0	0	0
54001	Travel & Per Diem		0	0	0	0
54101	Communications		0	0	0	0
54201	Postage & Freight		361	0	1,000	1,000
54301	Utility Services		69,062	74,000	85,500	85,500
54401	Rentals & Leases		0	0	0	0
54501	Insurance		0	0	0	0
54601	Repair & Maintenance Services		4,148	0	5,000	5,000
54701	Printing & Binding		0	0	0	0
54801	Promotional Activities		0	1,000	300	300
54901	Other Current Charges & Obligations		9,188	18,000	20,000	20,000
54931	Host Ordinance Items		0	0	0	0
55101	Office Supplies		0	0	0	0
55201	Operating Supplies		643	0	100	100
55301	Road Materials & Supplies		0 0	0 0	0 0	0
55401 55501	Books, Pubs, & Subs Training & Registrations		0	0	0	0
55801	Bad Debt		0	0	0	0
55901	Depreciation		0	0	0	0
00001	OPERATING COSTS	_	113,790	137,000	155,994	155,994
56101	Land		0	0	0	0
56201	Buildings		0	0	0	0
56301	Improvements Other Than Buildings		4,476	400,000	30,000	30,000
56401	Machinery & Equipment		0	0	0	0
56501	Construction in Progress		0	0	0	0
56601	Books, Publications & Library Materials	;	0	0	0	0
	CAPITAL OUTLAY		4,476	400,000	30,000	30,000
57101	Principal		0	0	0	0
57201	Interest		0	0	0	0
57301	Other Debt Service Costs	_	0	0	0	0
	DEBT SERVICE		0	0	0	0
58101	Aids to Governmental Agencies		0	0	0	0
58201	Aids to Private Organizations		0	0	0	0
58301	Other Grants and Aids		8,254	10,000	55,000	55,000
	GRANTS AND AIDS		8,254	10,000	55,000	55,000
59101	Transfers		0	0	0	0
59801	Reserves	_	0	0	0	0
	NON-OPERATING COSTS		0	0	0	0
	TOTAL BUDGET	\$_	150,374 \$	547,000 \$	240,994 \$	240,994
	RESOURCES					
	CRA - Expendable Trust	\$	150,374 \$	547,000 \$	240,994 \$	240,994
	,	•	,	- / +	-,== - +	2,1
	TOTAL REVENUES	\$	150,374 \$	547,000 \$	240,994 \$	240,994

FUND: CRA - Expendable Trust FUNCTION: CRA - Expendable Trust ACTIVITY: CRA - Expendable Trust DEPARTMENT: Neighborhood and Human Services
DIVISION: Community Redevelopment
CRA Barrancas



Account	Title	_	Actual FY 14-15	Adopted FY 15-16	Proposed FY 16-17	Adopted FY 16-17
51101		\$	0 \$	0 \$	0 \$	0
51201	Regular Salaries & Wages		17,694	0	0	0
51301	Other Salaries & Wages		0	0	0	0
51401 51501	Overtime		428 0	0 0	0 0	0
52101	Special pay FICA Taxes		1,385	0	0	0
52201	Retirement Contributions		0	0	0	0
52301	Life & Health Insurance		0	0	0	0
52401	Workers' Compensation		0	0	0	0
52501	Unemployment Compensation		0	0	0	0
	PERSONNEL COSTS		19,507	0	0	0
53101	Professional Services		0	59,000	0	0
53201	Accounting & Auditing		0	0	0	0
53301	Court Reporter Services		0	0	0	0
53401	Other Contractual Services		17,717	30,000	25,632	25,632
53501	Investigations		0	0	0	0
53601 54001	Pension Benefits Travel & Per Diem		0 0	0 0	0 0	0
54101	Communications		0	0	0	0
54201	Postage & Freight		0	500	500	500
54301	Utility Services		28,905	38,000	30,000	30,000
54401	Rentals & Leases		0	0	0	0
54501	Insurance		0	0	0	0
54601	Repair & Maintenance Services		22,714	10,000	28,000	28,000
54701	Printing & Binding		0	800	300	300
54801	Promotional Activities		0	0	0	0
54901	Other Current Charges & Obligations		5,863	13,000	15,000	15,000
54931	Host Ordinance Items		0	0	0	0
55101	Office Supplies		0	0	0	0
55201	Operating Supplies		335	0	100	100
55301	Road Materials & Supplies		0	0	0	0
55401	Books, Pubs, & Subs		0	0	0	0
55501 55801	Training & Registrations Bad Debt		0	0 0	0 0	0
55901	Depreciation		0	0	0	0
33301	OPERATING COSTS	-	75,534	151,300	99,532	99,532
50404	Land		0	0	0	0
56101	Land		0	0 0	0 0	0
56201 56301	Buildings Improvements Other Than Buildings		30,439	100,000	121,143	121,143
56401	Machinery & Equipment		0	0	0	0
56501	Construction in Progress		0	0	0	0
56601	Books, Publications & Library Materials	s	0	0	0	0
	CAPITAL OUTLAY	_	30,439	100,000	121,143	121,143
57101	Principal		0	0	0	0
57201	Interest		0	0	0	0
57301	Other Debt Service Costs	_	0	0	0	0
	DEBT SERVICE		0	0	0	0
58101	Aids to Governmental Agencies		0	0	0	0
58201	Aids to Private Organizations		0	0	0	0
58301	Other Grants and Aids		35,440	30,000	35,000	35,000
	GRANTS AND AIDS	_	35,440	30,000	35,000	35,000
59101	Transfers		0	0	0	0
59801	Reserves	_	0	0	0	0
	NON-OPERATING COSTS		0	0	0	0
	TOTAL BUDGET	\$_	160,921 \$	281,300 \$	255,675 \$	255,675
	RESOURCES					
	CRA - Expendable Trust	\$	160,921 \$	281,300 \$	255,675 \$	255,675
	TOTAL REVENUES	\$	160,921 \$	281,300 \$	255,675 \$	255,675
				·_·	` <u></u>	

FUND: CRA - Expendable Trust
FUNCTION: General Government
ACTIVITY: Other General Government Services DEPARTMENT: Neighborhood and Human Services
DIVISION: COMmunity Redevelopment
COST CENTER: CRA Englewood



51101 Executive Salaries \$ 0 \$ 0 \$ 0 \$ 51201 Regular Salaries & Wages 21,163 0 0 51301 Other Salaries & Wages 0 0 0 51401 Overtime 1,285 0 0 51501 Special pay 0 0 0 52101 FICA Taxes 1,715 0 0 52201 Retirement Contributions 0 0 0 52301 Life & Health Insurance 0 0 0 52401 Workers' Compensation 0 0 0 52501 Unemployment Compensation 0 0 0 52501 Unemployment Compensation 0 0 0 53101 Professional Services 0 9,000 0 53201 Accounting & Auditing 0 0 0 53201 Court Reporter Services 0 0 0	0 0 0 0 0 0 0 0
51201 Regular Salaries & Wages 21,163 0 0 51301 Other Salaries & Wages 0 0 0 51401 Overtime 1,285 0 0 51501 Special pay 0 0 0 52101 FICA Taxes 1,715 0 0 52201 Retirement Contributions 0 0 0 52301 Life & Health Insurance 0 0 0 52401 Workers' Compensation 0 0 0 52501 Unemployment Compensation 0 0 0 PERSONNEL COSTS 24,163 0 0 53101 Professional Services 0 9,000 0 53201 Accounting & Auditing 0 0 0	0 0 0 0 0 0 0
51301 Other Salaries & Wages 0 0 0 51401 Overtime 1,285 0 0 51501 Special pay 0 0 0 52101 FICA Taxes 1,715 0 0 52201 Retirement Contributions 0 0 0 52301 Life & Health Insurance 0 0 0 52401 Workers' Compensation 0 0 0 52501 Unemployment Compensation 0 0 0 PERSONNEL COSTS 24,163 0 0 53101 Professional Services 0 9,000 0 53201 Accounting & Auditing 0 0 0	0 0 0 0 0 0
51401 Overtime 1,285 0 0 51501 Special pay 0 0 0 52101 FICA Taxes 1,715 0 0 52201 Retirement Contributions 0 0 0 52301 Life & Health Insurance 0 0 0 52401 Workers' Compensation 0 0 0 52501 Unemployment Compensation 0 0 0 PERSONNEL COSTS 24,163 0 0 53101 Professional Services 0 9,000 0 53201 Accounting & Auditing 0 0 0	0 0 0 0 0 0
51501 Special pay 0 0 0 52101 FICA Taxes 1,715 0 0 52201 Retirement Contributions 0 0 0 52301 Life & Health Insurance 0 0 0 52401 Workers' Compensation 0 0 0 52501 Unemployment Compensation 0 0 0 PERSONNEL COSTS 24,163 0 0 53101 Professional Services 0 9,000 0 53201 Accounting & Auditing 0 0 0	0 0 0 0 0
52101 FICA Taxes 1,715 0 0 52201 Retirement Contributions 0 0 0 52301 Life & Health Insurance 0 0 0 52401 Workers' Compensation 0 0 0 52501 Unemployment Compensation 0 0 0 PERSONNEL COSTS 24,163 0 0 53101 Professional Services 0 9,000 0 53201 Accounting & Auditing 0 0 0	0 0 0 0
52201 Retirement Contributions 0 0 0 52301 Life & Health Insurance 0 0 0 52401 Workers' Compensation 0 0 0 52501 Unemployment Compensation 0 0 0 PERSONNEL COSTS 24,163 0 0 53101 Professional Services 0 9,000 0 53201 Accounting & Auditing 0 0 0	0 0 0
52301 Life & Health Insurance 0 0 0 52401 Workers' Compensation 0 0 0 52501 Unemployment Compensation PERSONNEL COSTS 0 0 0 53101 Professional Services 0 9,000 0 53201 Accounting & Auditing 0 0 0	0 0 0
52401 Workers' Compensation 0 0 0 52501 Unemployment Compensation PERSONNEL COSTS 0 0 0 0 53101 Professional Services Professional Services Accounting & Auditing 0 9,000 0	0 0
PERSONNEL COSTS 24,163 0 0 53101 Professional Services 0 9,000 0 53201 Accounting & Auditing 0 0 0	
53101 Professional Services 0 9,000 0 53201 Accounting & Auditing 0 0 0	Ω
53201 Accounting & Auditing 0 0	· ·
	0
F2201 Court Paparter Convince	0
53301 Court Reporter Services 0 0 0	0
53401 Other Contractual Services 49,211 10,000 35,630	35,630
53501 Investigations 0 0	0
53601 Pension Benefits 0 0 0	0
54001 Travel & Per Diem 0 0 0	0
54101 Communications 0 0 0 54201 Postage & Freight 771 0 1,000	0 1,000
54201 Postage & Freight 771 0 1,000 54301 Utility Services 75,159 75,000 77,000	77,000
54401 Rentals & Leases 0 0 0	0
54501 Insurance 0 0 0	0
54601 Repair & Maintenance Services 10,162 16,000 11,000	11,000
54701 Printing & Binding 0 0 300	300
54801 Promotional Activities 0 0 0	0
54901 Other Current Charges & Obligations 5,366 12,000 15,000	15,000
54931 Host Ordinance Items 0 0 0	0
55101 Office Supplies 0 0	0
55201 Operating Supplies 118 0 100	100
55301 Road Materials & Supplies 0 0 0	0
55401 Books, Pubs, & Subs 0 0 0	0
55501 Training & Registrations 0 0 0	0
55801 Bad Debt 0 0 0 0 55901 Depreciation 0 0 0	0
55901 Depreciation 0 0 0 0 OPERATING COSTS 140,787 122,000 140,030	140,030
56101 Land 0 0 0	0
56201 Buildings 0 0	0
56301 Improvements Other Than Buildings 0 0 0	0
56401 Machinery & Equipment 0 0 0	0
56501 Construction in Progress 0 0 0 0 0 56601 Books, Publications & Library Materials 0 0 0	0
CAPITAL OUTLAY 0 0 0	0
57101 Principal 0 0 0	0
57201 Interest 0 0 0	0
57301 Other Debt Service Costs 0 0 0	0
DEBT SERVICE 0 0 0	0
58101 Aids to Governmental Agencies 0 0 0	0
58201 Aids to Private Organizations 0 0 0	0
58301 Other Grants and Aids 13,592 10,000 42,727	42,727
GRANTS AND AIDS 13,592 10,000 42,727	42,727
59101 Transfers 0 0 0	0
59801 Reserves 0 0 0	0
NON-OPERATING COSTS 0 0 0	0
TOTAL DUDGET	400.757
TOTAL BUDGET \$ 178,542 \$ 132,000 \$ 182,757 \$	182,757
RESOURCES	
CRA - Expendable Trust \$ 178,542 \$ 132,000 \$ 182,757 \$	182,757
TOTAL REVENUES \$ 178,542 \$ 132,000 \$ 182,757 \$	182,757
101AL NEVERIOLS 4 170,342 \$ 132,000 \$ 102,737 \$	102,131

FUND: CRA - Expendable Trust
FUNCTION: General Government
ACTIVITY: Other General Government Services

DEPARTMENT: Neighborhood and Human Services
DIVISION: Community Redevelopment
CRA Cantonment



Account	Title		Actual FY 14-15	Adopted FY 15-16	Proposed FY 16-17	Adopted FY 16-17
51101	Executive Salaries	\$	0 \$	0 \$	0 \$	0
51201	Regular Salaries & Wages		0	0	0	0
51301	Other Salaries & Wages		0	0	0	0
51401 51501	Overtime		0 0	0 0	0 0	0
52101	Special pay FICA Taxes		0	0	0	0
52201	Retirement Contributions		0	0	0	0
52301	Life & Health Insurance		0	0	0	0
52401	Workers' Compensation		0	0	0	0
52501	Unemployment Compensation		0	0	0	0
	PERSONNEL COSTS		0	0	0	0
53101	Professional Services		0	3,000	0	0
53201	Accounting & Auditing		0 0	0	0	0
53301 53401	Court Reporter Services Other Contractual Services		213	0 7,500	0 15,091	15,091
53501	Investigations		0	0,500	0	0
53601	Pension Benefits		0	0	0	0
54001	Travel & Per Diem		0	0	0	0
54101	Communications		0	0	0	0
54201	Postage & Freight		0	0	300	300
54301	Utility Services		2,000	0	3,500	3,500
54401	Rentals & Leases		0	0	0	0
54501 54601	Insurance Repair & Maintenance Services		0 0	0 0	0	0
54701	Printing & Binding		0	0	200	200
54801	Promotional Activities		0	0	0	0
54901	Other Current Charges & Obligations		666	2,000	4,000	4,000
54931	Host Ordinance Items		0	0	0	0
55101	Office Supplies		0	0	0	0
55201	Operating Supplies		0	0	0	0
55301	Road Materials & Supplies		0	0	0	0
55401	Books, Pubs, & Subs		0 0	0	0	0
55501 55801	Training & Registrations Bad Debt		0	0	0	0
55901	Depreciation		0	0	0	0
00001	OPERATING COSTS	_	2,879	12,500	23,091	23,091
56101	Land		0	0	0	0
56201	Buildings		0	0	0	0
56301	Improvements Other Than Buildings		0	0	0	0
56401	Machinery & Equipment		0	0	0	0
56501	Construction in Progress		0	0	0	0
56601	Books, Publications & Library Materials	_	0	0	0	0
	CAPITAL OUTLAY		0	0	0	0
57101	Principal		0	0	0	0
57201	Interest		0	0	0	0
57301	Other Debt Service Costs DEBT SERVICE	_	0 -	0 -	0	0
	DEDI SERVICE		U	U	U	U
58101	Aids to Governmental Agencies		0	0	0	0
58201	Aids to Private Organizations		0	0	0	0
58301	Other Grants and Aids	_	0	7,500	9,000	9,000
	GRANTS AND AIDS		0	7,500	9,000	9,000
59101	Transfers		0	0	0	0
59801	Reserves	_	0	0	0	0
	NON-OPERATING COSTS		0	0	0	0
	TOTAL BUDGET	\$_	2,879 \$	20,000 \$	32,091 \$	32,091
	RESOURCES					
	CRA - Expendable Trust	\$	2,879 \$	20,000 \$	32,091 \$	32,091
	TOTAL REVENUES	\$ _	2,879 \$	20,000 \$	32,091 \$	32,091

FUND: CRA - Expendable Trust DEPARTMENT: Neighborhood and Human Services FUNCTION: General Government DIVISION: Community Redevelopment ACTIVITY: Other General Government Services COST CENTER: Neighborhood Restoration



Account	Title		Actual FY 14-15	Adopted FY 15-16	Proposed FY 16-17	Adopted FY 16-17
		•				
51101	Executive Salaries	\$	0 \$	0 \$	0 \$	0
51201 51301	Regular Salaries & Wages Other Salaries & Wages		122,306 0	54,460 0	56,088 0	56,088 0
51401	Overtime		(22)	0	0	0
51501	Special pay		0	0	0	0
52101	FICA Taxes		8,856	4,166	4,291	4,291
52201	Retirement Contributions		9,162	3,954	4,218	4,218
52301	Life & Health Insurance		28,100	9,000	9,000	9,000
52401	Workers' Compensation		318	136	142	142
52501	Unemployment Compensation PERSONNEL COSTS	_	0 168,721	71,716	73,739	73,739
53101	Professional Services		0	0	2,000	2,000
53201	Accounting & Auditing		0	0	0	0
53301	Court Reporter Services		0	0	0	0
53401	Other Contractual Services		5,400	5,000	600	600
53501	Investigations Pension Benefits		0	0	0 0	0
53601 54001	Travel & Per Diem		2,892	0	1,000	1,000
54101	Communications		2,032	0	500	500
54201	Postage & Freight		1.122	0	600	600
54301	Utility Services		0	0	0	0
54401	Rentals & Leases		828	0	600	600
54501	Insurance		0	0	0	0
54601	Repair & Maintenance Services		2,466	0	6,000	6,000
54701	Printing & Binding		184	0	500	500
54801	Promotional Activities		0	0	0	0
54901 54931	Other Current Charges & Obligations Host Ordinance Items		3,609 65	2,000 0	750 0	750 0
55101	Office Supplies		919	0	1,200	1,200
55201	Operating Supplies		8,853	6,000	500	500
55301	Road Materials & Supplies		813	0	0	0
55401	Books, Pubs, & Subs		0	0	500	500
55501	Training & Registrations		0	0	250	250
55801	Bad Debt		0	0	0	0
55901	Depreciation	_	0	0 _	0 _	0
	OPERATING COSTS		27,150	13,000	15,000	15,000
56101	Land		0	0	0	0
56201	Buildings		0	0	0	0
56301	Improvements Other Than Buildings		0	0	0	0
56401	Machinery & Equipment		0	0	0	0
56501	Construction in Progress		0	0	0	0
56601	Books, Publications & Library Materials CAPITAL OUTLAY	· _	0 -	0 0	0 0	0
57101	Principal		0	0	0	0
57201	Interest		0	0	0	0
57301	Other Debt Service Costs		0	0	0	0
	DEBT SERVICE	_	0	0	0	0
58101	Aids to Governmental Agencies		0	0	0	0
58201	Aids to Private Organizations		0	0	0	0
58301	Other Grants and Aids		0	0	0	0
	GRANTS AND AIDS	_	0	0	0	0
59101	Transfers		0	0	0	0
59801	Reserves	_	0	0 0	0	0
	NON-OPERATING COSTS		0	U	U	0
	TOTAL BUDGET	\$_	195,871 \$	84,716 \$	88,739 \$	88,739
	RESOURCES					
	CDBG - Grant Funds	\$	195,871 \$	84,716 \$	0 \$	0
	Fund Balance	Ψ	195,671 \$	04,716 \$	88,739	88,739
		. —			·	
	TOTAL REVENUES	\$_	195,871 \$	84,716 \$	88,739 \$	88,739

ASSISTANT COUNTY ADMINISTRATOR

-Bay Center

-Budget

-Contract Management

-Property Sales

-Purchasing Office

-Risk Management Office



FUND: General Government ACTIVITY: Executive

DEPARTMENT: County Administration
DIVISION: Assistant County Administrator
COST CENTER: Administration



STIDIT Executive Salaries Strages 291,249 172,511 180,004 180,004 180,004 180,004 180,004 180,004 180,004 180,004 180,004 180,004 180,004 180,004 180,004 180,004 180,004 180,004 180,004 180,004 180,004 180,004 180,004 180,004 180,004 180,004 180,004 180,004 180,004 180,004 180,004 180,004 180,004 180,004 180,004 180,004 180,004 180,004 180,004 180,004 180,004 180,004 180,004 180,004 180,004 180,004 180,004 180,004 180,004 180,004 180,004 180,004 180,004 180,004 180,004 180,004 180,004 180,004 180,004 180,004 180,004 180,004 180,004 180,004 180,004 180,004 180,004 180,004 180,004 180,004 180,004 180,004 180,004 180,004 180,004 180,004 180,004 180,004 180,004 180,004 180,004 180,004 180,004 180,004 180,004 180,004 180,004 180,004 180,004 180,004 180,004 180,004 180,004 180,004 180,004 180,004 180,004 180,004 180,004 180,004 180,004 180,004 180,004 180,004 180,004 180,004 180,004 180,004 180,004 180,004 180,004 180,004 180,004 180,004 180,004 180,004 180,004 180,004 180,004 180,004 180,004 180,004 180,004 180,004 180,004 180,004 180,004 180,004 180,004 180,004 180,004 180,004 180,004 180,004 180,004 180,004 180,004 180,004 180,004 180,004 180,004 180,004 180,004 180,004 180,004 180,004 180,004 180,004 180,004 180,004 180,004 180,004 180,004 180,004 180,004 180,004 180,004 180,004 180,004 180,004 180,004 180,004 180,004 180,004 180,004 180,004 180,004 180,004 180,004 180,004 180,004 180,004 180,004 180,004 180,004 180,004 180,004 180,004 180,004 180,004 180,004 180,004 180,004 180,004 180,004 180,004 180,004 180,004 180,004 180,004 180,004 180,004 180,004 180,004 180,004 180,004 180,004 180,004 180,004 180,004 180,	Account	Title		Actual FY 14-15	Adopted FY 15-16	Proposed FY 16-17	Adopted FY 16-17
ST201 Regular Salaries & Wages 291,249 172,511 180,004 180,004 180,004 181,004 181,004 181,004 181,004 181,004 181,004 181,004 181,004 181,004 181,004 181,004 181,004 181,004 181,004 181,004 181,004 181,004 181,004 181,004 181,004 181,004 181,004 181,004 181,004 181,004 181,004 181,004 181,004 181,004 181,004 181,004 181,004 181,004 181,004 181,004 181,004 181,004 181,004 181,004 181,004 181,004 181,004 181,004 181,004 181,004 181,004 181,004 181,004 181,004 181,004 181,004 181,004 181,004 181,004 181,004 181,004 181,004 181,004 181,004 181,004 181,004 181,004 181,004 181,004 181,004 181,004 181,004 181,004 181,004 181,004 181,004 181,004 181,004 181,004 181,004 181,004 181,004 181,004 181,004 181,004 181,004 181,004 181,004 181,004 181,004 181,004 181,004 181,004 181,004 181,004 181,004 181,004 181,004 181,004 181,004 181,004 181,004 181,004 181,004 181,004 181,004 181,004 181,004 181,004 181,004 181,004 181,004 181,004 181,004 181,004 181,004 181,004 181,004 181,004 181,004 181,004 181,004 181,004 181,004 181,004 181,004 181,004 181,004 181,004 181,004 181,004 181,004 181,004 181,004 181,004 181,004 181,004 181,004 181,004 181,004 181,004 181,004 181,004 181,004 181,004 181,004 181,004 181,004 181,004 181,004 181,004 181,004 181,004 181,004 181,004 181,004 181,004 181,004 181,004 181,004 181,004 181,004 181,004 181,004 181,004 181,004 181,004 181,004 181,004 181,004 181,004 181,004 181,004 181,004 181,004 181,004 181,004 181,004 181,004 181,004 181,004 181,004 181,004 181,004 181,004 181,004 181,004 181,004 181,004 181,004 181,004 181,004 181,004 181,004 181,004 181,004 181,004 181,004 181,004 181,004 181,004							
51301 Other Salaries & Wages 0			\$			•	
ST401 Overtime							
Special pay							
S2010 FICA Taxes 20,760 13,564 14,138 14,138 14,138 5201 Retirement Contributions 43,716 31,288 32,950 52,950 52301 Life & Health Insurance 17,117 18,000 18,000 18,000 52401 Workers' Compensation 0 0 0 0 0 0 0 0 0							
Sez201 Retirement Contributions						,	,
52901 Life & Health Insurance 17,117							
Sye401 Workers' Compensation							
Demployment Compensation							
PERSONNEL COSTS 379,820 240,808 250,359 250,359		·					
53201	52501		_				
53301 Court Reporter Services 0 0 0 0 0 0 0 0 0		Professional Services		0	0		0
Sadu Other Contractual Services 0		Accounting & Auditing		0	0	0	0
Investigations	53301	Court Reporter Services		0	0	0	0
Sabot Pension Benefits		Other Contractual Services		0	0	0	0
S4001 Travel & Per Diem		Investigations		0			0
S4101 Communications							
Freight & Postage Services 0							
S4301 Utility Services							1,500
Set401 Remials & Leases 0							
S4501 Insurance 0		,					
Repair & Maintenance Services 0							
54701							
S4801 Promotional Activities 0 0 0 0 0 0 0 0 0		•					
S4901 Other Current Charges & Obligations 0 0 0 0 0 0 0 0 0							
S4931							
55101 Office Supplies 54 500 500 500 55201 Operating Supplies 131 500 300 300 55301 Road Materialis & Supplies 0 0 0 0 0 55401 Books, Pubs, & Subs 30 1,500 1,250 1,250 55501 Training & Registrations 0 1,000 1,000 1,000 55801 Bad Debt 0 0 0 0 0 55901 Depreciation 0 0 0 0 0 0 PERATING COSTS 2,336 9,500 7,800 7,800 56101 Land 0 0 0 0 0 56201 Buildings 0 0 0 0 0 0 56301 Improvements Other Than Buildings 0 0 0 0 0 0 0 0 0 0 0 0 0 0 0 0		o o					
S5201 Operating Supplies 131 500 300 300 300 55301 Road Materials & Supplies 0 0 0 0 0 0 0 0 0							
S5301 Road Materials & Supplies 0 0 0 0 0 55401 Books, Pubs, & Subs 30 1,500 1,250 1,250 1,250 1,250 1,250 1,250 1,250 1,250 1,250 1,250 1,250 1,250 1,250 1,250 1,250 1,250 1,250 1,250 1,250 1,250 1,250 1,250 1,250 1,250 1,250 1,250 1,250 1,250 1,250 1,250 1,250 1,250 1,250 1,250 1,250 1,250 1,250 1,250 1,250 1,250 1,250 1,250 1,250 1,250 1,250 1,250 1,250 1,250 1,250 1,250 1,250 1,250 1,250 1,250 1,250 1,250 1,250 1,250 1,250 1,250 1,250 1,250 1,250 1,250 1,250 1,250 1,250 1,250 1,250 1,250 1,250 1,250 1,250 1,250 1,250 1,250 1,250 1,250 1,250 1,250 1,250 1,250 1,250 1,250 1,250 1,250 1,250 1,250 1,250 1,250 1,250 1,250 1,250 1,250 1,250 1,250 1,250 1,250 1,250 1,250 1,250 1,250 1,250 1,250 1,250 1,250 1,250 1,250 1,250 1,250 1,250 1,250 1,250 1,250 1,250 1,250 1,250 1,250 1,250 1,250 1,250 1,250 1,250 1,250 1,250 1,250 1,250 1,250 1,250 1,250 1,250 1,250 1,250 1,250 1,250 1,250 1,250 1,250 1,250 1,250 1,250 1,250 1,250 1,250 1,250 1,250 1,250 1,250 1,250 1,250 1,250 1,250 1,250 1,250 1,250 1,250 1,250 1,250 1,250 1,250 1,250 1,250 1,250 1,250 1,250 1,250 1,250 1,250 1,250 1,250 1,250 1,250 1,250 1,250 1,250 1,250 1,250 1,250 1,250 1,250 1,250 1,250 1,250 1,250 1,250 1,250 1,250 1,250 1,250 1,250 1,250 1,250 1,250 1,250 1,250 1,250 1,250 1,250 1,250 1,250 1,250 1,250 1,250 1,250 1,250 1,250 1,250 1,250 1,250 1,250 1,250 1,250 1,250 1,250 1,250 1,250 1,250 1,250 1,250 1,250 1,250 1,250 1,250 1,250 1,250 1,250 1,250 1,250 1,250 1,250 1,250 1,250 1,250 1,250 1,250 1,250 1,250 1,250 1,250 1,250 1,250 1,250 1,250 1		• •					
Section Books, Pubs, & Subs 30							
55501 Training & Registrations 0 1,000 1,000 1,000 55801 Bad Debt 0 0 0 0 0 0 0 0 0							
Section Bad Debt 0							
Depreciation							
OPERATING COSTS 2,336 9,500 7,800 7,800							
56201 Buildings 0 0 0 0 56301 Improvements Other Than Buildings 0 0 0 0 56401 Machinery & Equipment 0 0 0 0 56501 Construction in Progress 0 0 0 0 56601 Books, Publications & Library Materials 0 0 0 0 CAPITAL OUTLAY 0 0 0 0 0 57101 Principal 0 0 0 0 57201 Interest 0 0 0 0 57301 Other Debt Service Costs 0 0 0 0 57301 Interest 0 0 0 0 58101 Aids to Governmental Agencies 0 0 0 0 58201 Aids to Private Organizations 0 0 0 0 58301 Other Grants and Aids 0 0 0 0	55901	•	_				
56201 Buildings 0 0 0 0 56301 Improvements Other Than Buildings 0 0 0 0 56401 Machinery & Equipment 0 0 0 0 56501 Construction in Progress 0 0 0 0 56601 Books, Publications & Library Materials 0 0 0 0 CAPITAL OUTLAY 0 0 0 0 0 57101 Principal 0 0 0 0 57201 Interest 0 0 0 0 57301 Other Debt Service Costs 0 0 0 0 57301 Interest 0 0 0 0 58101 Aids to Governmental Agencies 0 0 0 0 58201 Aids to Private Organizations 0 0 0 0 58301 Other Grants and Aids 0 0 0 0	56101	Land		0	0	0	0
56301 Improvements Other Than Buildings 0 0 0 0 56401 Machinery & Equipment 0 0 0 0 0 56501 Construction in Progress 0 0 0 0 0 0 56601 Books, Publications & Library Materials 0 0 0 0 0 0 0 0 0 0 0 0 0 0 0 0 0 0 0 0 0 0 0 0 0 0 0 0 0 0 0 0 0 0 0 0 0 0 0 0 0 0 0 0 0 0 0 0 0 0 0 0 0 0 0 0 0 0 0 0 0 0 0 0 0 0 0 0 0 0 0 0 0 0							
56401 Machinery & Equipment 0 0 0 0 56501 Construction in Progress 0 0 0 0 56601 Books, Publications & Library Materials 0 0 0 0 56601 Books, Publications & Library Materials 0 0 0 0 57101 Principal 0 0 0 0 0 57201 Interest 0 0 0 0 0 57301 Other Debt Service Costs 0 0 0 0 0 57301 Other Debt Service Costs 0 0 0 0 0 58101 Aids to Governmental Agencies 0 0 0 0 0 58201 Aids to Private Organizations 0 0 0 0 0 58301 Other Grants and Aids 0 0 0 0 0 GRANTS AND AIDS 0 0 0 0 0 <td< td=""><td></td><td>•</td><td></td><td></td><td></td><td></td><td></td></td<>		•					
56501 Construction in Progress 0 0 0 0 56601 Books, Publications & Library Materials 0 0 0 0 CAPITAL OUTLAY 0 0 0 0 0 57101 Principal 0 0 0 0 57201 Interest 0 0 0 0 57301 Other Debt Service Costs 0 0 0 0 DEBT SERVICE 0 0 0 0 0 58101 Aids to Governmental Agencies 0 0 0 0 58201 Aids to Private Organizations 0 0 0 0 58301 Other Grants and Aids 0 0 0 0 GRANTS AND AIDS 0 0 0 0 59801 Reserves 0 0 0 0 NON-OPERATING COSTS 0 0 0 0 0 TOTAL BUDGET \$382,156<		· · · · · · · · · · · · · · · · · · ·					
56601 Books, Publications & Library Materials 0 0 0 0 57101 Principal 0 0 0 0 0 57201 Interest 0 0 0 0 0 57301 Other Debt Service Costs 0 0 0 0 0 57301 Other Debt Service Costs 0 0 0 0 0 0 58101 Aids to Governmental Agencies 0 0 0 0 0 0 0 0 0 0 0 0 0 0 0 0 0 0 0 0 0 0 0 0 0 0 0 0 0 0 0 0 0 0 0 0 0 0 0 0 0 0 0 0 0 0 0 0 0 0 0 0 0 0 0 0 0							
CAPITAL OUTLAY 0 0 0 0 57101 Principal 0 0 0 0 57201 Interest 0 0 0 0 0 57301 Other Debt Service Costs 0 0 0 0 0 0 0 0 0 0 0 0 0 0 0 0 0 0 0 0 0 0 0 0 0 0 0 0 0 0 0 0 0 0 0 0 0 0 0 0 0 0 0 0 0 0 0 0 0 0 0 0 0 0 0 0 0 0 0 0 0 0 0 0 0 0 0 0 0 0 0 0 0 0 0 0 0 0 0 0 0 </td <td></td> <td>· ·</td> <td></td> <td></td> <td></td> <td></td> <td></td>		· ·					
57201 Interest 0 0 0 0 57301 Other Debt Service Costs DEBT SERVICE 0 0 0 0 0 0 0 0 0 0 0 0 0 0 0 0 0 0 0 0 0 0 0 0 0 0 0 0 0 0 0 0 0 0 0 0 0 0 0 0 0 0 0 0 0 0 0 0 0 0 0 0 0 0 0 0 0 0 0 0 0 0 0 0 0 0 0 0 0 0 0 0 0 0 0 0 0 0 0 0 0 0 0 0 0 0 0 0 0 0 0 0 0 0 0		· · · · · · · · · · · · · · · · · · ·	_				
57301 Other Debt Service Costs DEBT SERVICE 0 0 0 0 0 0 0 0 0 0 0 0 0 0 0 0 0 0 0 0 0 0 0 0 0 0 0 0 0 0 0 0 0 0 0 0 0 0 0 0 0 0 0 0 0 0 0 0 0 0 0 0 0 0 0 0 0 0 0 0 0 0 0 0 0 0 0 0 0 0 0 0 0 0 0 0 0 0 0 0 0 0 0 0 0 0 0 0 0 0 0 0 0 0 0 0 0 0 0 0 0 0 0	57101	Principal		0	0	0	0
DEBT SERVICE 0 0 0 0 58101 Aids to Governmental Agencies 0 0 0 0 58201 Aids to Private Organizations 0 0 0 0 0 58301 Other Grants and Aids 0 0 0 0 0 0 GRANTS AND AIDS 0 0 0 0 0 0 0 0 0 0 0 0 0 0 0 0 0 0 0 0 0 0 0 0 0 0 0 0 0 0 0 0 0 0 0 0 0 0 0 0 0 0 0 0 0 0 0 0 0 0 0 0 0 0 0 0 0 0 0 0 0 0 0 0 0 0 0 0 0 0	57201	Interest		0	0	0	0
58101 Aids to Governmental Agencies 0 0 0 0 58201 Aids to Private Organizations 0 0 0 0 58301 Other Grants and Aids 0 0 0 0 0 58301 Transfers 0 0 0 0 0 0 59101 Transfers 0 0 0 0 0 0 0 0 0 0 0 0 0 0 0 0 0 0 0 0 0 0 0 0 0 0 0 0 0 0 0 0 0 0 0 0 0 0 0 0 0 0 0 0 0 0 0 0 0 0 0 0 0 0 0 0 0 0 0 0 0 0 0 0 0 0 0 0	57301	Other Debt Service Costs	_	0	0	0	0
58201 Aids to Private Organizations 0 0 0 0 0 0 0 0 0 0 0 0 0 0 0 0 0 0 0 0 0 0 0 0 0 0 0 0 0 0 0 0 0 0 0 0 0 0 0 0 0 0 0 0 0 0 0 0 0 0 0 0 0 0 0 0 0 0 0 0 0 0 0 0 0 0 0 0 0 0 0 0 0 0 0 0 0 0 0 0 0 0 0 0 0 0 0 0 0 0 0 0 0 0 0 0 0 0 0 0 0 0 0 0		DEBT SERVICE		0	0	0	0
58201 Aids to Private Organizations 0 0 0 0 0 0 0 0 0 0 0 0 0 0 0 0 0 0 0 0 0 0 0 0 0 0 0 0 0 0 0 0 0 0 0 0 0 0 0 0 0 0 0 0 0 0 0 0 0 0 0 0 0 0 0 0 0 0 0 0 0 0 0 0 0 0 0 0 0 0 0 0 0 0 0 0 0 0 0 0 0 0 0 0 0 0 0 0 0 0 0 0 0 0 0 0 0 0 0 0 0 0 0 0	58101	Aids to Governmental Agencies		0	0	0	0
58301 Other Grants and Aids GRANTS AND AIDS 0 0 0 0 59101 Transfers 0 0 0 0 0 59801 Reserves NON-OPERATING COSTS 0 0 0 0 0 0 TOTAL BUDGET \$ 382,156 \$ 250,108 \$ 258,159 \$ 258,159 \$ 258,159 \$ 258,159 \$ 258,159 \$ 258,159 \$ 258,159 \$ 258,159 \$ 258,159 \$ 258,159 \$ 258,159 \$ 258,159 \$ 258,159 \$ 258,159 \$ 258,159 \$ 258,159 \$ 258,159 \$ 258,159 \$ 258,159 \$ 258,159 \$ 258,159 \$ 258,159 \$ 258,159 \$ 258,159 \$ 258,159 \$ 258,159 \$ 258,159 \$ 258,159 \$ 258,159 \$ 258,159 \$ 258,159 \$ 258,159 \$ 258,159 \$ 258,159 \$ 258,159 \$ 258,159 \$ 258,159 \$ 258,159 \$ 258,159 \$ 258,159 \$ 258,159 \$ 258,159 \$ 258,159 \$ 258,159 \$ 258,159 \$ 258,159 \$ 258,159 \$ 258,159 \$ 258,159 \$ 258,159 \$ 258,159 \$ 258,159 \$ 258,159 \$ 258,159	58201			0	0	0	0
59101 Transfers 0 0 0 0 59801 Reserves 0 0 0 0 NON-OPERATING COSTS 0 0 0 0 TOTAL BUDGET \$ 382,156 \$ 250,108 \$ 258,159 \$ 258,159 \$ 258,159 RESOURCES General Fund Revenues \$ 382,156 \$ 250,108 \$ 258,159 \$ 258,159	58301			0	0	0	0
59801 Reserves NON-OPERATING COSTS 0 0 0 0 0 0 0 0 0 0 0 0 0 0 0 0 0 0 0 0 0 0 0 0 0 0 0 0 0 0 0 0 0 0 0 0 0 0 0 0 0 0 0 0 0 0 0 0 0 0 0 0 0 0 0 0 0 0 0 0 0 0 0 0 0 0 0 0 0 0 0 0 0 0 0 0 0 0 0 0 0 0 0 0 0 0 0 0 0 0 0 0 0 0 0 0 0 0 0 0 0 0 0 <		GRANTS AND AIDS	_	0	0	0	0
NON-OPERATING COSTS 0 0 0 0 TOTAL BUDGET \$ 382,156 \$ 250,108 \$ 258,159 \$ 258,159 \$ 258,159 RESOURCES General Fund Revenues \$ 382,156 \$ 250,108 \$ 258,159 \$ 258,159	59101	Transfers		0	0	0	0
TOTAL BUDGET \$ 382,156 \$ 250,108 \$ 258,159 \$ 258,159 RESOURCES General Fund Revenues \$ 382,156 \$ 250,108 \$ 258,159 \$ 258,159	59801	Reserves	_	0	0	0	0
RESOURCES General Fund Revenues \$ 382,156 \$ 250,108 \$ 258,159 \$ 258,159		NON-OPERATING COSTS	_	0	0	0	0
General Fund Revenues \$ 382,156 \$ 250,108 \$ 258,159 \$ 258,159		TOTAL BUDGET	\$_	382,156 \$	250,108 \$	258,159 \$	258,159
		RESOURCES					
TOTAL REVENUES \$ 382,156 \$ 250,108 \$ 258,159 \$ 258,159		General Fund Revenues	\$	382,156 \$	250,108 \$	258,159 \$	258,159
10 TAL NEVEROLS 9 302,130 9 230,139 9 230,139		TOTAL REVENUES	<u>-</u>	382 156 ¢	250 108 [©]	250 150 ¢	259 150
		TOTAL REVENUES	Φ=	302,130 \$	250,100 \$	<u> </u>	200,109

FUND: General FUNCTION: Human Services ACTIVITY: Other Human Services DEPARTMENT: County Administration

DIVISION: Assistant County Administrator COST CENTER: Social Programs



STIDI	Account	Title		Actual FY 14-15	Adopted FY 15-16	Proposed FY 16-17	Adopted FY 16-17
51201 Regular Salarines & Wages 0							
51201 Regular Salarines & Wages 0	51101	Executive Salaries	\$	0\$	0 \$	0 \$	0
St401 Overtime	51201			0	0	0	0
Special pay	51301	Other Salaries & Wages		0	0	0	0
Section FicA Taxes 0		Overtime		0			
S2201 Relitement Contributions 0							
52301 Life & Health Insurance							
S2401 Workers' Compensation 0 0 0 0 0 0 0 0 0							
Demployment Compensation							
PERSONNEL COSTS							
53201	52501		_				
S3301 Court Reporter Services 0	53101	Professional Services		0	0	0	0
SA01 Other Contractual Services 0							
53801 Investigations 0		•					
58001 Pension Benefits							
Travel & Per Diem							
S4101 Communications 0							
Feight & Postage Services 0							
S4301 Utility Services							
S4401 Rentals & Leases 0							
S4501 Insurance							
Sefect Repair & Maintenance Services 0							
S4701							
S4801 Promotional Activities 0							
S4901 Other Current Charges & Obligations 0							
S4931							
55101 Office Supplies 0 0 0 0 0 0 0 0 0							
S5201 Operating Supplies 0							
S5301 Road Materials & Supplies 0 0 0 0 0 0 0 0 0							
South							
55501 Training & Registrations 0				0	0	0	
Sample				0	0	0	
OPERATING COSTS 0 0 0 0 56101 Land 0 0 0 0 56201 Buildings 0 0 0 0 56301 Improvements Other Than Buildings 0 0 0 0 56301 Machinery & Equipment 0 0 0 0 0 56501 Construction in Progress 0 0 0 0 0 56601 Books, Publications & Library Materials 0 0 0 0 0 56601 Books, Publications & Library Materials 0 0 0 0 0 57101 Principal 0 0 0 0 0 0 57101 Principal 0 0 0 0 0 0 0 0 0 0 0 0 0 0 0 0 0 0 0 0 0 0 0 0 0	55801			0	0	0	0
56101 Land 0 0 0 0 0 56201 Buildings 0 0 0 0 0 56301 Improvements Other Than Buildings 0 0 0 0 0 56401 Machinery & Equipment 0 0 0 0 0 0 0 0 0 0 0 0 0 0 0 0 0 0 0 0 0 0 0 0 0 0 0 0 0 0 0 0 0 0 0 0 0 0 0 0 0 0 0 0 0 0 0 0 0 0 0 0 0 0 0 0 0 0 0 0 0 0 0 0 0 0 0 0 0 0 0 0 0 0 0 0 0	55901	Depreciation		0	0	0	0
56201 Buildings 0 0 0 0 56301 Improvements Other Than Buildings 0 0 0 0 56401 Machinery & Equipment 0 0 0 0 56501 Construction in Progress 0 0 0 0 56601 Books, Publications & Library Materials 0 0 0 0 56601 Principal 0 0 0 0 0 57101 Principal 0 0 0 0 0 57301 Interest 0 0 0 0 0 57301 Other Debt Service Costs 0 0 0 0 0 58101 Aids to Governmental Agencies 0 0 0 0 0 58201 Aids to Private Organizations 0 200,000 200,000 200,000 58301 Other Grants and Aids 0 0 0 0 GRANTS AND AIDS		OPERATING COSTS		0	0	0	0
56301 Improvements Other Than Buildings 0 0 0 0 56401 Machinery & Equipment 0 0 0 0 0 56501 Construction in Progress 0 0 0 0 0 56601 Books, Publications & Library Materials 0 0 0 0 0 57101 Principal 0 0 0 0 0 0 57201 Interest 0 0 0 0 0 0 0 0 0 0 0 0 0 0 0 0 0 0 0 0 0 0 0 0 0 0 0 0 0 0 0 0 0 0 0 0 0 0 0 0 0 0 0 0 0 0 0 0 0 0 0 0 0 0 0 0 0	56101	Land		0	0	0	0
56401 Machinery & Equipment 0 0 0 0 56501 Construction in Progress 0 0 0 0 0 56601 Books, Publications & Library Materials 0 0 0 0 0 57101 Principal 0 0 0 0 0 57201 Interest 0 0 0 0 0 57301 Other Debt Service Costs 0 0 0 0 0 DEBT SERVICE 0 0 0 0 0 0 0 58101 Aids to Governmental Agencies 0 0 0 0 0 0 58201 Aids to Private Organizations 0 200,000 200,000 200,000 200,000 200,000 200,000 200,000 200,000 200,000 200,000 200,000 200,000 200,000 200,000 200,000 200,000 200,000 200,000 200,000 200,000 0	56201	Buildings		0	0	0	0
56501 Construction in Progress 0 0 0 0 0 0 0 0 0 0 0 0 0 0 0 0 0 0 0 0 0 0 0 0 0 0 0 0 0 0 0 0 0 0 0 0 0 0 0 0 0 0 0 0 0 0 0 0 0 0 0 0 0 0 0 0 0 0 0 0 0 0 0 0 0 0 0 0 0 0 0 0 0 0 0 0 0 0 0 0 0 0 0 0 0 0 0 0 0 0 0 0 0 0 0 0 0 0 0 0 0 0 0 0	56301	Improvements Other Than Buildings		0	0	0	0
56601 Books, Publications & Library Materials 0 0 0 0 0 57101 Principal 0 0 0 0 0 0 57201 Interest 0 0 0 0 0 0 0 0 0 0 0 0 0 0 0 0 0 0 0 0 0 0 0 0 0 0 0 0 0 0 0 0 0 0 0 0 0 0 0 0 0 0 0 0 0 0 0 0 0 0 0 0 0 0 0 0 0 0 0 0 0 0 0 0 0 0 0 0 0 0 0 0 0 0 0 0 0 0 0 0 0 0 0 0 0	56401	Machinery & Equipment		0	0	0	0
CAPITAL OUTLAY 0 0 0 0 57101 Principal 0 0 0 0 57201 Interest 0 0 0 0 57301 Other Debt Service Costs DEBT SERVICE 0 0 0 0 58101 Aids to Governmental Agencies Aids to Private Organizations 0 0 0 0 58201 Aids to Private Organizations 0 200,000 200,000 200,000 58301 Other Grants and Aids GRANTS AND AIDS 0 0 0 0 59101 Transfers 0 0 0 0 0 59801 Reserves NON-OPERATING COSTS 0 0 0 0 0 TOTAL BUDGET \$ 0 \$ 200,000 \$ 200,000 \$ RESOURCES \$ 0 \$ 200,000 \$ 200,000 \$ General Fund Revenues \$ 0 \$ 200,000 \$ 200,000 \$	56501			0	0	0	0
57101 Principal Interest 0 0 0 0 0 0 0 0 0 0 0 0 0 0 0 0 0 0 0 0 0 0 0 0 0 0 0 0 0 0 0 0 0 0 0 0 0 0 0 0 0 0 0 0 0 0 0 0 0 0 0 0 0 0 0 0 0 0 0 0 0 0 0 0 0 0 0 0 0 0 0 0 0 0 0 0 0 0 0 0 0 0 0 0 0 0 0 0 0 0 0 0 0 0 0 0 0 0 0 0 0 0 0 0	56601		_				
57201 Interest 0 0 0 0 57301 Other Debt Service Costs DEBT SERVICE 0 0 0 0 0 0 0 0 0 0 0 0 0 0 0 0 0 0 0 0 0 0 0 0 0 0 0 0 0 0 0 0 0 0 0 0 0 0 0 0 0 0 0 0 0 0 0 0 0 0 0 0 0 0 0 0 0 0 0 0 0 0 0 0 0 0 0 0 0 0 0 0 0 0 0 0 0 0 0 0 0 0 0 0 0 0 0 0 0 0 0 0 0 0 0		CAPITAL OUTLAY		0	0	0	0
57301 Other Debt Service Costs DEBT SERVICE 0 0 0 0 0 58101 Aids to Governmental Agencies 0 0 0 0 0 0 0 0 0 0 0 0 0 0 0 0 0 0 0 0 0 0 0 0 0 0 0 0 0 0 0 0 0 0 0 0 0 0 0 0 0 0 0 0 0 0 0 0 0 0 0 0 0 0 0 0 0 0 0 0 0 0 0 0 0 0 0 0 0 0 0 0 0 0 0 0 0 0 0 0 0 0 0 0 0 0 0 0 0 0 0 0 0		Principal		0	0	0	0
DEBT SERVICE 0 0 0 0 58101 Aids to Governmental Agencies 0 0 0 0 0 58201 Aids to Private Organizations 0 200,000 200,000 200,000 200,000 200,000 58301 Other Grants and Aids 0 0 0 0 0 0 0 0 0 0 0 0 0 0 0 0 0 0 0 0 0 0 0 0 0 0 0 0 0 0 0 0 0 0 0 0 0 0 0 0 0 0 0 0 0 0 0 0 0 0 0 0 0 0 0 0 0 0 0 0 0 0 0 0 0 0 0 0 0 0 0 0 0 0 0	57201	Interest		0	0	0	
58101 Aids to Governmental Agencies 0 0 0 0 0 0 0 0 0 0 0 0 0 0 0 0 0 0 0 0 0 0 0 0 0 0 0 0 0 0 0 0 0 0 0 0 0 0 0 0 0 0 0 0 0 0 0 0 0 0 0 0 0 0 0 0 0 0 0 0 0 0 0 0 0 0 0 0 0 0 0 0 0 0 0 0 0 0 0 0 0 0 0 0 0 0 0 0 0 0 0 0 0 0 0 0 0 0 0 0 0 0 0	57301		_				
58201 Aids to Private Organizations 0 200,000 200,000 200,000 200,000 200,000 200,000 200,000 200,000 200,000 200,000 200,000 200,000 200,000 200,000 200,000 200,000 200,000 200,000 200,000 200,000 200,000 200,000 200,000 200,000 200,000 200,000 200,000 200,000 200,000 200,000 200,000 200,000 200,000 200,000 200,000 200,000 200,000 200,000 200,000 200,000 200,000 200,000 200,000 200,000 200,000 200,000 200,000 200,000 200,000 200,000 200,000 200,000 200,000 200,000 200,000 200,000 200,000 200,000 200,000 200,000 200,000 200,000 200,000 200,000 200,000 200,000 200,000 200,000 200,000 200,000 200,000 200,000 200,000 200,000 200,000 200,000 200,000 200,000 </td <td></td> <td></td> <td></td> <td>0</td> <td>0</td> <td>0</td> <td>0</td>				0	0	0	0
58301 Other Grants and Aids GRANTS AND AIDS 0 0 0 0 0 0 0 0 0 0 0 0 0 0 0 0 0 0 0 0 0 0 0 0 0 0 0 0 0 0 0 0 0 0 0 0 0 0 0 0 0 0 0 0 0 0 0 0 0 0 0 0 0 0 0 0 0 0 0 0 0 0 0 0 0 0 0 0 0 0 0 0 0 0 0 0 0 0 0 0 0 0 0 0 0 0 0 0 0 0 0 0 0 0 0 0 0 0 0 0 0 0 0							
GRANTS AND AIDS 0 200,000 200,000 200,000 59101 Transfers 0 0 0 0 59801 Reserves 0 0 0 0 0 NON-OPERATING COSTS 0 0 0 0 0 0 0 0 0 0 0 0 0 0 0 0 0 0 0 0 0 0 0 0 0 0 0 0 0 0 0 0 0 0 0 0 0 0 0 0 0 0 0 0 0 0 0 0 0 0 0 0 0 0 0 0 0 0 0 0 0 0 0 0 0 0 0 0 0 0 0 0 0 0 0 0 0 0 0 0 0					200,000	200,000	200,000
59101 Transfers 0 0 0 0 0 0 0 0 0 0 0 0 0 0 0 0 0 0 0 0 0 0 0 0 0 0 0 0 0 0 0 0 0 0 0 0 0 0 0 0 0 0 0 0 0 0 0 0 0 0 0 0 0 0 0 0 0 0 0 0 0 0 0 0 0 0 0 0 0 0 0 0 0 0 0 0 0 0 0 0 0 0 0 0 0 0 0 0 0 0 0 0 0 0 0 0 0 0 0 0 0 0 0 0 <	58301		_				
59801 Reserves NON-OPERATING COSTS 0 0 0 0 0 0 0 0 0 0 0 0 0 0 0 0 0 0 0 0 0 0 0 0 0 0 0 0 0 0 0 0 0 0 0 0 0 0 0 0 0 0 0 0 0 0 0 0 0 0 0 0 0 0 0 0 0 0 0 0 0 0 0 0 0 0 0 0 0 0 0 0 0 0 0 0 0 0 0 0 0 0 0 0 0 0 0 0 0 0 0 0 0 0 0 0 0 0 0 0 0 0 0 <		GRANTS AND AIDS		0	200,000	200,000	200,000
59801 Reserves NON-OPERATING COSTS 0 0 0 0 0 0 0 0 0 0 0 0 0 0 0 0 0 0 0 0 0 0 0 0 0 0 0 0 0 0 0 0 0 0 0 0 0 0 0 0 0 0 0 0 0 0 0 0 0 0 0 0 0 0 0 0 0 0 0 0 0 0 0 0 0 0 0 0 0 0 0 0 0 0 0 0 0 0 0 0 0 0 0 0 0 0 0 0 0 0 0 0 0 0 0 0 0 0 0 0 0 0 0 <	59101	Transfers		0	0	0	0
TOTAL BUDGET \$ 0 \$ 200,000 \$ 200,000 \$ 200,000 RESOURCES General Fund Revenues \$ 0 \$ 200,000 \$ 200,000 \$ 200,000	59801	Reserves		0	0	0	
RESOURCES General Fund Revenues \$ 0 \$ 200,000 \$ 200,000 \$ 200,000		NON-OPERATING COSTS	_	0	0	0	0
General Fund Revenues \$ 0 \$ 200,000 \$ 200,000 \$ 200,000		TOTAL BUDGET	\$_	<u> </u>	200,000 \$	200,000 \$	200,000
		RESOURCES					
TOTAL REVENUES \$ 0 \$ 200,000 \$ 200,000 \$ 200,000		General Fund Revenues	\$	0 \$	200,000 \$	200,000 \$	200,000
		TOTAL REVENUES	\$_	0 \$	200,000 \$	200,000 \$	200,000

MANAGEMENT & BUDGET SERVICES



MISSION STATEMENT

To provide efficient, responsive services that enhance the quality of life, meet common needs and promote a safe and healthy community.

OBJECTIVES

Management & Budget Services reports to the Assistant County Administrator and includes the following divisions:

The Office of Management and Budget is responsible for all aspects of the budgetary accounting system, including budget preparation, expenditure and revenue forecasting, monitoring, and reporting.

Purchasing Division is responsible for providing centralized procurement of all materials, equipment, supplies and services to the client departments, vendors, and taxpayers of Escambia County.

Risk Management Division is responsible for protecting the County's assets and preserving operational continuity from risks and safety hazards that may arise from activities/events that may affect the County.

GOAL

The goal of Management & Budget Services is to support the policy and program initiatives of the Board of County Commissioners and County Administrator by providing professional municipal finance and budget analysis assistance to functions under the Board; to protect the County's assets by minimizing compensable exposure through risk identification, analysis, and avoidance; to minimize potential risk to property, interruption of governmental services, the safety of employees and the general public; to perform the centralized procurement function for all Board of County Commissioners' Departments and Divisions.

PERFORMANCE MEASURES

Management and Budget Division

	FY 2013-2014	FY 2014-2015	FY 2015-2016	FY 2016-2017
Performance Measures	Actual	Actual	Estimate	Estimate
Compliance with State Regs. (TRIM)	100%	100%	100%	100%
Revenue/Expenditure Estimates	95-101%	95-101%	95-101%	95-101%
GFOA Budget Award Recipient	100%	100%	100%	100%
Site Visits by Analysts to Departments	N/A	N/A	N/A	100%
MSBU Petitions returned within 7 days of receipt of estimates	100%	100%	100%	100%
Pay all invoices within 5 working days	100%	100%	100%	100%

Purchasing Division

	FY 2013-2014	FY 2014-2015	FY 2015-2016	FY 2016-2017
Performance Measures	Actual	Actual	Estimate	Estimate
Cost-Control - 0% increase in Operating costs YOY	-12%	-20%	-20%	-10%
Meet "as promised" deadlines on solicitations NLT 90%	95%	99%	100%	100%
Develop self monitoring work tool for meeting timelines	N/A	98 %	100%	100%
Develop personal growth goals	N/A	N/A	50%	100%
Enhance Team Development –Internal			2 Purchasing	3 Purchasing
Training Plans	N/A	N/A	Specialist Positions	Specialist Positions

MANAGEMENT & BUDGET SERVICES



PERFORMANCE MEASURES

Risk Management Division

Performance Measures	FY 2013/14 Actual	FY 2014/15 Actual	FY 2015/16 Estimate	FY 2016/17 Estimate
Place eligible employees in temporary duty positions	61	59	75	75
Establish a two-day turn around on all contracts and insurance certificates	259	228	236	250
Safety inspections on all County owned buildings & parks	209	149	175	175
Process general liability claims & close within 4 weeks	289	116	125	130
Conduct annual emergency evacuation drills in designated County buildings	2	3	6	6
Conduct training courses in defensive driving, heat stress, work zone traffic, workers' compensation and accident reporting procedures, and ergonomics	63	60	60	60
Investigate accidents within 1 hour of notification.	84	123	130	140

STATUTORY RESPONSIBILITIES

Management and Budget Division: Florida Statute, Chapter 125 "County Government"; Florida Statute, Chapter 129 "County Annual Budget"; Florida Statute, Chapter 200 "Determination of Millage.

<u>Purchasing Division</u>: Code of Ordinances Escambia County, Florida, 1999, Chapter 46, Finance, Article II, Purchases and Contracts and Florida Statutes including FS287.055, Competitive Consultants Negotiation Act.

ADVISORY BOARD

Management and Budget Division: Investment Advisory Committee, Tourist Development Council.

BENCHMARKING

Management and Budget Division

Benchmark Data		Escambia County	Benchmark	
Employees per 1,000 resid	ents	1:61	1:48	

Benchmark Sources: FY 2015 County population survey of comparable counties (Alachua, Lake, St. Lucie, Osceola, Manatee, and Leon), 2015 Bureau of Economic and Business Research (BEBR), Escambia OMB staff size is 4.0 with a population estimate of 306,944, population ranges are from 254,893 to 349,334.

SIGNIFICANT CHANGES FOR FY 2016-2017

For FY 2016-2017, Management and Budget Services will be adding a new Budget Analyst position.

There are no significant changes anticipated in FY 2016-2017 for Risk Management or Purchasing Department.





	STAFFING A	LLOCATION			
Position Classification	Pay <u>Grade</u>	2014-15 Authorized	2015-16 <u>Authorized</u>	2016-17 Adopted	
Budget					
Budget Analyst Budget Manager Department Director III Director's Aide Property Lien Program Coordinator Senior Budget Analyst TOTAL	C42 D62 E83 B32 C41 C51	0 1 1 1 1 2	0 1 0 1 1 2 	1 1 0 1 1 2	
Risk Management					
Administrative Supervisor Risk Analyst Risk Manager Workers' Compensation Specialist	B31 C42 D62 B22	1 2 1 1	1 2 1 1	1 2 1 1	
TOTAL		5	5	5	
Purchasing					
Administrative Assistant Division Manager Purchasing Associate Purchasing Coordinator Purchasing Specialist Records Management Liaison Officer Senior Office Support Assistant Senior Purchasing Coordinator TOTAL	B22 D63 B22 C42 B23 B23 A12 C43	1 1 2 1 1 1 0	0 1 1 1 2 1 1 1	0 1 1 1 2 0 1 1	
TOTAL DEPARTMENT		19	18	18	



FUND: General FUNCTION: General Government ACTIVITY: Finance & Administrative DEPARTMENT: Management & Budget Services
DIVISION: Office of Management and Budget
COST CENTER: Administration



Account	Title		Actual FY 14-15	Adopted FY 15-16	Proposed FY 16-17	Adopted FY 16-17
51101	Executive Salaries	\$	0 \$	0 \$	0 \$	0
51201	Regular Salaries & Wages	Ψ	261,249	249,847	297,366	297,366
51301	Other Salaries & Wages		0	0	0	0
51401	Overtime		0	0	0	0
51501	Special pay		600	0	0	0
52101	FICA Taxes		19,249	19,113	22,749	22,749
52201	Retirement Contributions		20,635	18,139	22,362	22,362
52301	Life & Health Insurance		46,263	36,000	45,000	45,000
52401 52501	Workers' Compensation		899 0	626 0	752 0	752 0
52501	Unemployment Compensation PERSONNEL COSTS		348,895	323,725	388,229	388,229
53101	Professional Services		196,839	218,000	219,925	219,925
53201	Accounting & Auditing		0	0	0	0
53301	Court Reporter Services		0	0	0	0
53401	Other Contractual Services		10,569	0	1,000	1,000
53501	Investigations		0	0	0	0
53601	Pension Benefits		0	0	0	0
54001	Travel & Per Diem		562	6,000	1,500	1,500
54101	Communications		220	0	0	0
54201	Postage & Freight Services		168	500	350	350
54301	Utility Services		239	0	0	0
54401	Rentals & Leases		0	0	0	0
54501	Insurance		0	0	0	0
54601	Repair & Maintenance Services		0	0	0	0
54701	Printing & Binding		734	0 0	0	0
54801	Promotional Activities		0		-	-
54901 54031	Other Current Charges & Obligations		6,177	7,500 100	7,500 0	7,500 0
54931 55101	Host Ordinance Office Supplies		(<mark>24)</mark> 3,057	450	3,200	3,200
55201			3,037 668	350 350	3,200 2,519	2,519
55301	Operating Supplies Road Materials & Supplies		0	0	2,519	2,319
55401	Books, Pubs, & Subs		775	1,000	1,000	1,000
55501	Training & Registrations		0	300	520	520
55801	Bad Debt		0	0	0	0
55901	Depreciation		0	0	0	0
00001	OPERATING COSTS		219,984	234,200	237,514	237,514
56101	Land		0	0	0	0
56201	Buildings		0	0	0	0
56301	Improvements Other Than Buildings		0	0	0	0
56401	Machinery & Equipment		0	0	0	0
56501	Construction in Progress		0	0	0	0
56601	Books, Publications & Library Materials CAPITAL OUTLAY		0 -	0 -	0 -	0
	CAPITAL OUTLAY		U	U	U	U
57101	Principal		0	0	0	0
57201	Interest		0	0	0	0
57301	Other Debt Service Costs		0	0	0	0
	DEBT SERVICE		0	0	0	0
58101	Aids to Governmental Agencies		0	0	0	0
58201	Aids to Private Organizations		0	0	0	0
58301	Other Grants and Aids		0	0	0	0
	GRANTS AND AIDS		0	0	0	0
59101	Transfers		0	0	0	0
59801	Reserves		0	0	0	0
33001	NON-OPERATING COSTS			0	0	0
	Non of Environ Cools		· ·	Ü	Ü	Ü
	TOTAL BUDGET	\$	568,879 \$	557,925 \$	625,743 \$	625,743
	RESOURCES					
	General Fund Revenues	\$	568,879 \$	557,925 \$	625,743 \$	625,743
	TOTAL REVENUES	\$	568,879 \$	557,925 \$	625,743 \$	625,743

FUND: MSBU Assessment Program Fund FUNCTION: Physical Environment ACTIVITY: Electric Utility Services

DEPARTMENT: Management & Budget Services
DIVISION: Office of Management & Budget
COST CENTER: Road Assessment Program



AlySheba Street Lighting MSBU \$ 1,172 S 1,280 S 3,506 3,506 3,506 Anewise Places Street Lighting MSBU 3,845 3,506 3,506 3,506 3,506 Anewise Places Street Lighting MSBU 4,985 6,089 6,089 6,089 Audrey Plantation Lighting MSBU 4,985 6,089 3,719 3,719 3,719 3,719 3,719 3,719 3,719 3,719 3,719 3,719 3,719 3,719 3,719 3,719 3,719 3,719 3,719 3,719 3,719 3,719 3,719 3,719 3,719 3,719 3,719 3,719 3,719 3,719 3,719 3,719 3,719 3,719 3,719 3,719 3,719 3,719 3,719 3,719 3,719 3,719 3,719 3,719 3,719 3,719 3,719 3,719 3,719 3,719 3,719 3,719 3,719 3,719 3,719 3,719 3,719 3,719 3,719 3,719 3,719 3,719 3,719 3,719 3,719 3,719 3,719 3,719 3,719 3,719 3,719 3,719 3,719 3,719 3,719 3,719 3,719 3,719 3,719 3,719 3,719 3,719 3,719 3,719 3,719 3,719 3,719 3,719 3,719 3,719 3,719 3,719 3,719 3,719 3,719 3,719 3,719 3,719 3,719 3,719 3,719 3,719 3,719 3,719 3,719 3,719 3,719 3,719 3,719 3,719 3,719 3,719 3,719 3,719 3,719 3,719 3,719 3,719 3,719 3,719 3,719 3,719 3,719 3,719 3,719 3,719 3,719 3,719 3,719 3,719 3,719 3,719 3,719 3,719 3,719 3,719 3,719 3,719 3,719 3,719 3,719 3,719 3,719 3,719 3,719 3,719 3,719 3,719 3,719 3,719 3,719 3,719 3,719 3,719 3,719 3,719 3,719 3,719 3,719 3,719 3,719 3,719 3,719 3,719 3,719 3,719 3,719 3,719 3,719 3,719 3,719 3,719 3,719 3,719 3,719 3,719 3,719 3,719 3,719 3,719 3,719 3,719 3,719 3,719 3,719 3,719 3,719 3,719 3,719 3,719 3,719 3,719 3,719 3,719 3,719 3,719 3,719 3,719 3,719 3,719 3,719 3,719 3,719 3,719 3,719 3,719 3,719 3,719 3,719 3,719 3,719 3,719 3,719 3,719 3,719 3,719 3,719 3,719 3,719 3,719 3,719 3,719 3,719 3,719 3,719 3,719 3,719 3,719 3,719 3,719 3,719 3,719 3,719 3,719 3,719 3,719 3,719 3,719 3,719 3,719 3,719 3,719 3,719 3,719 3,719 3,719 3,719 3,719 3,719 3,719 3,719 3,719 3,719 3,719 3,719 3,719 3,719 3,719 3,719 3,719 3,719 3,719 3,719 3,719 3,719 3,719 3,719 3,719 3,719 3,719 3,	Title	Actual FY 14-15	Adopted FY 15-16	Proposed FY 16-17	Adopted FY 16-17
Airway Oaks Street Lighting MSBU 3,845 3,906 3,906 3,906 3,908 Armeila Pincis Fixed Lighting MSBU 4,955 5,069 5,069 5,069 5,069 5,069 3,760 Arbor Ridge Street Lighting MSBU 4,955 5,069 5,069 5,069 5,069 5,069 4,069 Arbor Ridge Street Lighting MSBU 4,242 4,316 4,345 4,345 4,345 4,345 4,345 4,345 4,345 4,345 4,345 4,345 4,345 4,345 4,345 4,345 4,345 4,345 4,345 4,345 4,345 4,345 4,345 4,345 4,345 4,345 4,345 4,345 4,345 4,345 4,345 4,345 4,345 4,345 4,345 4,345 4,345 4,345 4,345 4,345 4,345 4,345 4,345 4,345 4,345 4,345 4,345 4,345 4,345 4,345 4,345 4,345 4,345 4,345 4,345 4,345 4,345 4,345 4,345 4,345 4,345 4,345 4,345 4,345 4,345 4,345 4,345 4,345 4,345 4,345 4,345 4,345 4,345 4,345 4,345 4,345 4,345 4,345 4,345 4,345 4,345 4,345 4,345 4,345 4,345 4,345 4,345 4,345 4,345 4,345 4,345 4,345 4,345 4,345 4,345 4,345 4,345 4,345 4,345 4,345 4,345 4,345 4,345 4,345 4,345 4,345 4,345 4,345 4,345 4,345 4,345 4,345 4,345 4,345 4,345 4,345 4,345 4,345 4,345 4,345 4,345 4,345 4,345 4,345 4,345 4,345 4,345 4,345 4,345 4,345 4,345 4,345 4,345 4,345 4,345 4,345 4,345 4,345 4,345 4,345 4,345 4,345 4,345 4,345 4,345 4,345 4,345 4,345 4,345 4,345 4,345 4,345 4,345 4,345 4,345 4,345 4,345 4,345 4,345 4,345 4,345 4,345 4,345 4,345 4,345 4,345 4,345 4,345 4,345 4,345 4,345 4,345 4,345 4,345 4,345 4,345 4,345 4,345 4,345 4,345 4,345 4,345 4,345 4,345 4,345 4,345 4,345 4,345 4,345 4,345 4,345 4,345 4,345 4,345 4,345 4,345 4,345 4,345 4,345 4,345 4,345 4,345 4,345 4,345 4,345 4,345 4,345 4,345 4,345 4,345 4,345 4,345 4,345 4,345 4,345 4,345 4,345 4,345 4,345 4,345 4,345 4,345 4,345 4,345 4,345 4,345 4,345 4,345 4,345 4,345 4,345 4,345 4,345 4,345 4,345 4,345 4,345 4,345 4,345 4,345 4,345 4,345 4,345 4,345 4,345 4,345 4,345 4,345 4,345 4,345 4,345 4,345 4,345 4,345 4,345 4,345 4,345 4,345 4,345 4,345 4,345 4,345 4,345 4,345 4,345 4,345 4,345 4,345 4,345 4,345 4,345 4,345 4,345 4,345 4,345 4,345 4,345 4,345 4,345 4,345 4,345 4,345 4,345 4,345 4,345 4,345 4,345 4,345 4,345 4,345 4,345 4,345 4,345 4,345 4,345 4,345 4,345 4,345 4,345 4,34					
Amelia Place Street Lighting MSBU 3,701 3,760 3,760 3,760 3,760 Audrey Plantation Lighting MSBU 4,985 5,089 5,069 5,069 4,04rey Plantation Lighting MSBU 2,610 2,666 2,884 2,884 Autum Macdows Street Lighting MSBU 3,683 3,719 3,719 3,719 3,719 Bauer Street Lighting MSBU 4,424 4,316 4,345 4,345 4,345 4,345 4,345 4,345 4,345 4,345 4,345 4,345 4,345 4,345 4,345 4,345 4,345 4,345 4,345 4,345 4,345 4,345 4,345 4,345 4,345 4,345 4,345 4,345 4,345 4,345 4,345 4,345 4,345 4,345 4,345 4,345 4,345 4,345 4,345 4,345 4,345 4,345 4,345 4,345 4,345 4,345 4,345 4,345 4,345 4,345 4,345 4,345 4,345 4,345 4,345 4,345 4,345 4,345 4,345 4,345 4,345 4,345 4,345 4,345 4,345 4,345 4,345 4,345 4,345 4,345 4,345 4,345 4,345 4,345 4,345 4,345 4,345 4,345 4,345 4,345 4,345 4,345 4,345 4,345 4,345 4,345 4,345 4,345 4,345 4,345 4,345 4,345 4,345 4,345 4,345 4,345 4,345 4,345 4,345 4,345 4,345 4,345 4,345 4,345 4,345 4,345 4,345 4,345 4,345 4,345 4,345 4,345 4,345 4,345 4,345 4,345 4,345 4,345 4,345 4,345 4,345 4,345 4,345 4,345 4,345 4,345 4,345 4,345 4,345 4,345 4,345 4,345 4,345 4,345 4,345 4,345 4,345 4,345 4,345 4,345 4,345 4,345 4,345 4,345 4,345 4,345 4,345 4,345 4,345 4,345 4,345 4,345 4,345 4,345 4,345 4,345 4,345 4,345 4,345 4,345 4,345 4,345 4,345 4,345 4,345 4,345 4,345 4,345 4,345 4,345 4,345 4,345 4,345 4,345 4,345 4,345 4,345 4,345 4,345 4,345 4,345 4,345 4,345 4,345 4,345 4,345 4,345 4,345 4,345 4,345 4,345 4,345 4,345 4,345 4,345 4,345 4,345 4,345 4,345 4,345 4,345 4,345 4,345 4,345 4,345 4,345 4,345 4,345 4,345 4,345 4,345 4,345 4,345 4,345 4,345 4,345 4,345 4,345 4,345 4,345 4,345 4,345 4,345 4,345 4,345 4,345 4,345 4,345 4,345 4,345 4,345 4,345 4,345 4,345 4,345 4,345 4,345 4,345 4,345 4,345 4,345 4,345 4,345 4,345 4,345 4,345 4,345 4,345 4,345 4,345 4,345 4,345 4,345 4,345 4,345 4,345 4,345 4,345 4,345 4,345 4,345 4,345 4,345 4,345 4,345 4,345 4,345 4,345 4,345 4,345 4,345 4,345 4,345 4,345 4,345 4,345 4,345 4,345 4,345 4,345 4,345 4,345 4,345 4,345 4,345 4,345 4,345 4,345 4,345 4,345 4,345 4,345 4,345 4,345 4,345 4,345 4	AlySheba Street Lighting MSBU \$				
Arbor Ridge Street Lighting MSBU					
Audrey Pintation Lighting MSBU	5 5				
Autumn Meadows Sireet Lighting MSBU					
Bauer Street Lighting MSBU	, , , , , , , , , , , , , , , , , , , ,				
Baybrook Street Lighting MSBU					
Bay Macdows 7,466 7,700 7,700 7,700 8 Baywalk Circle Street Lighting MSBU 406 435 435 435 835 8345 8345 8345 8345 834	0 0				
Baywalk Circle Street Lighting MSBU					
Baywoods Street Lighting MSBU	•				
Belle Meadow Street Lighting MSBU		1,928			
Betmark Place Street Lighting MSBU					
Biek Manor Street Lighting MSBU					
Boulder Creek Street Lighting MSBU 1,211 1,240 1,243 1,243 1,243 1,243 1,243 1,243 1,243 1,243 1,243 1,249 2,000 2,000 2,000 2,000 2,000 2,000 2,000 2,000 2,000 2,000 2,000 2,000 2,000 2,000 2,000 2,000 2,000 2,000 2,000 2,000 2,000 2,000 2,000 2,000 2,000 2,000 2,000 2,000 2,000 2,000 2,000 2,000 2,000 2,000 2,000 2,000 2,000 2,000 2,000 2,000 2,000 2,000 2,000 2,000 2,000 2,000 2,000 2,000 2,000 2,000 2,000 2,000 2,000 2,000 2,000 2,000 2,000 2,000 2,000 2,000 2,000 2,000 2,000 2,000 2,000 2,000 2,000 2,000 2,000 2,000 2,000 2,000 2,000 2,000 2,000 2,000 2,000 2,000 2,000 2,000 2,000 2,000 2,000 2,000 2,000 2,000 2,000 2,000 2,000 2,000 2,000 2,000 2,000 2,000 2,000 2,000 2,000 2,000 2,000 2,000 2,000 2,000 2,000 2,000 2,000 2,000 2,000 2,000 2,000 2,000 2,000 2,000 2,000 2,000 2,000 2,000 2,000 2,000 2,000 2,000 2,000 2,000 2,000 2,000 2,000 2,000 2,000 2,000 2,000 2,000 2,000 2,000 2,000 2,000 2,000 2,000 2,000 2,000 2,000 2,000 2,000 2,000 2,000 2,000 2,000 2,000 2,000 2,000 2,000 2,000 2,000 2,000 2,000 2,000 2,000 2,000 2,000 2,000 2,000 2,000 2,000 2,000 2,000 2,000 2,000 2,000 2,000 2,000 2,000 2,000 2,000 2,000 2,000 2,000 2,000 2,000 2,000 2,000 2,000 2,000 2,000 2,000 2,000 2,000 2,000 2,000 2,000 2,000 2,000 2,000 2,000 2,000 2,000 2,000 2,000 2,000 2,000 2,000 2,000 2,000 2,000 2,000 2,000 2,000 2,000 2,000 2,000 2,000 2,000 2,000 2,000 2,000 2,000 2,000 2,000 2,000 2,000 2,000 2,000 2,000 2,000 2,000 2,000 2,000 2,000 2,000 2,000 2,000 2,000 2,000 2,000 2,000 2,000 2,000 2,000 2,000 2,000 2,000 2,000					
Bridgewood Street Lighting MSBU					
Bristol Creek, Phase II Street Lighting MSBU 1,961 2,000 2,000 Bristol Creek, Phase II Street Lighting MSBU 1,525 1,547 1,547 1,547 Brookhollow Street Lighting MSBU 1,885 1,485 1,540 1,540 Brookhold Fills Street Lighting MSBU 3,294 1,097 1,078 3,410 Carlerwood Courl Street Lighting MSBU 2,899 2,999 3,025 3,025 Carlerbury Woods Street Lighting MSBU 2,899 2,999 3,025 3,025 Cardinal Creek Lighting MSBU 1,718 1,760 1,760 1,760 Cardinal Creek Lighting MSBU 1,718 1,760 1,760 1,760 Carriage Hills Street Lighting MSBU 8,399 8,741 8,741 8,741 Chase Creek Lighting MSBU 3,246 3,520 3,520 3,520 Creekwood Lighting MSBU 3,246 3,520 3,520 3,520 Creek Creek Lighting MSBU 1,381 1,430 1,430 1,430 Creek Creek Lighting MSBU 1,386 1,430 1,430			3,399	3,443	3,443
Bristol Creek, Phase III Street Lighting MSBU 1,525 1,547 1,547 1,547 Brooksloide Vistreet Lighting MSBU 1,365 1,485 1,540 1,540 Brookside Hills Street Lighting MSBU 10,801 10,932 10,932 10,932 Busbee Plantation Street Lighting MSBU 3,294 3,346 3,410 2,410 Cardradowod Court Street Lighting MSBU 2,859 2,959 3,025 3,025 Carnatire Macows Street Lighting MSBU 2,807 2,772 2,772 2,772 2,772 2,772 2,772 2,772 2,772 2,772 2,772 2,772 2,772 2,772 2,772 2,772 2,772 2,772 2,772 2,772 2,772 2,772 2,772 2,772 2,772 2,772 2,772 2,772 2,772 2,772 2,772 2,772 2,772 2,772 2,772 2,772 2,772 2,772 2,772 2,772 2,772 2,772 2,772 2,772 2,773 2,585 2,660 2,156 2,148 3					
Brookhollow Street Lighting MSBU					
Brookside Hills Street Lighting MSBU 10,801 10,932 10,932 10,932 Busbee Plantation Street Lighting MSBU 1,405 1,067 1,078 1,078 Camshire Meadows Street Lighting MSBU 2,859 2,959 3,025 3,025 Camerbury Woods Street Lighting MSBU 2,807 2,772 2,772 2,772 2,772 2,772 2,772 2,772 2,772 2,772 2,772 2,772 2,772 2,772 2,772 2,772 2,772 2,772 2,772 2,772 2,772 2,772 2,772 2,772 2,772 2,772 2,772 2,772 2,772 2,772 2,772 2,772 2,772 2,772 2,772 2,772 2,772 2,772 2,772 2,772 2,772 2,772 2,772 2,772 2,772 2,772 2,772 2,772 2,772 2,772 2,772 2,772 2,772 2,773 2,585 2,585 2,585 2,585 2,585 2,585 2,585 2,585 2,585 2,585					
Busbee Plantation Street Lighting MSBU 3,294 3,346 3,410 3,410 Calderwood Court Street Lighting MSBU 2,859 2,959 3,025 3,025 Canterbury Woods Street Lighting MSBU 2,807 2,772 2,772 2,772 Cardinal Creek Lighting MSBU 1,718 1,760 1,760 1,760 Cardinal Creek Lighting MSBU 8,399 8,741 8,741 8,741 Chardeleid Street Lighting MSBU 2,040 2,420 2,585 2,585 Clear Creek Lighting MSBU 3,246 3,520 3,520 2,585 2,585 Clear Creek Lighting MSBU 3,246 3,520 3,520 2,585 2,585 Creekwood Lighting MSBU 1,386 1,430 1,430 1,430 1,430 Corvality Estates 1,2569 1,455 5,473 5,473 5,473 Coral Creek Street Lighting MSBU 1,386 1,430 1,430 1,430 Creek Wase II Street Lighting MSBU 2,580 2,566 2,156 2,178 2,178 Corv					
Camshire Meadows Street Lighting MSBU 2,859 3,025 3,025 Canterbury Woods Street Lighting 3,058 3,190 3,190 Cardinal Creek Lighting MSBU 1,718 1,760 1,760 Carniage Hills Street Lighting MSBU 8,399 8,741 8,741 Charloge Hills Street Lighting MSBU 3,246 3,520 3,520 Clear Creek Lighting MSBU 3,446 3,520 3,520 Creekwood Lighting MSBU 5,459 5,445 5,473 5,473 Croral Creek Street Lighting MSBU 1,386 1,430 1,430 1,430 Crowentry Estates 2,056 2,156 2,158 2,156 Coventry Estates 2,056 2,156 2,178 2,178 Crescent Lake Street Lighting MSBU 13,86 1,430 1,430 1,430 Crowner Point Street Lighting MSBU 1,807 15,045 15,045 15,045 Cypress Creek Street Lighting MSBU 14,807 15,045 15,045 15,045 Cypress Creek Street Lighting MSBU 3,00 3,300 <					
Cantenbury Woods Street Lighting MSBU 2,807 2,772 2,772 2,772 Cardinal Creek Lighting MSBU 1,718 1,760 1,760 1,760 1,760 1,760 1,760 1,760 1,760 1,760 1,760 1,760 1,760 1,760 1,760 1,760 1,760 1,760 1,760 1,760 1,760 1,760 1,760 1,760 1,760 1,760 1,760 1,760 1,760 1,760 1,760 1,760 1,760 1,760 1,760 1,760 1,760 1,760 1,760 1,760 1,760 1,760 1,760 1,760 1,760 1,760 1,760 1,760 1,760 1,760 1,760 1,760 1,760 1,760 1,760 1,760 1,760 1,760 1,760 1,760 1,760 1,760 1,760 1,760 1,760 1,760 1,760 1,760 1,760 1,760 1,760 1,760 1,760 1,760 1,760 1,760 1,760 1,760 1,760 1,760 1,760 1,760 1,760 1,760 1,760 1,760 1,760 1,760 1,760 1,760 1,760 1,760 1,760 1,760 1,760 1,760 1,760 1,760 1,760 1,760 1,760 1,760 1,760 1,760 1,760 1,760 1,760 1,760 1,760 1,760 1,760 1,760 1,760 1,760 1,760 1,760 1,760 1,760 1,760 1,760 1,760 1,760 1,760 1,760 1,760 1,760 1,760 1,760 1,760 1,760 1,760 1,760 1,760 1,760 1,760 1,760 1,760 1,760 1,760 1,760 1,760 1,760 1,760 1,760 1,760 1,760 1,760 1,760 1,760 1,760 1,760 1,760 1,760 1,760 1,760 1,760 1,760 1,760 1,760 1,760 1,760 1,760 1,760 1,760 1,760 1,760 1,760 1,760 1,760 1,760 1,760 1,760 1,760 1,760 1,760 1,760 1,760 1,760 1,760 1,760 1,760 1,760 1,760 1,760 1,760 1,760 1,760 1,760 1,760 1,760 1,760 1,760 1,760 1,760 1,760 1,760 1,760 1,760 1,760 1,760 1,760 1,760 1,760 1,760 1,760 1,760 1,760 1,760 1,760 1,760 1,760 1,760 1,760 1,760 1,760 1,760 1,760 1,760 1,760 1,760 1,760 1,760 1,760 1,760 1,760 1,760 1,760 1,760 1,760 1,760 1,760 1,760 1,760 1,760 1,760 1,760 1,760 1,760 1,760 1,760 1,760 1,760 1,760 1,760 1,760 1,760 1,760 1,760 1,760 1,760 1,760 1,760 1,760 1,760 1,760 1,760 1,760 1,760 1,760 1,760 1,760 1,760 1,760 1,760 1,760 1,760 1,760 1,760 1,760 1,760 1,760 1,760 1,760 1,760 1,760 1,760 1,760 1,760 1,760 1,760 1,760 1,760 1,760 1,760 1,760 1,760 1,760 1,760 1,760 1,760 1,760 1,760 1,760 1,760 1,760 1,760 1,760 1,760 1,760 1,760 1,760 1,760 1,760 1,760 1,760 1,760 1,760 1,760 1,760 1,760 1,760 1,760 1,760 1,760 1,760 1,760 1,760 1,760 1,760 1,760 1,760 1,760 1,760 1,760 1,760 1,760					
Cardinal Creek Lighting MSBU 2,807 2,772 2,772 2,772 Carondelay Street Lighting MSBU 8,399 8,741 8,741 8,741 Carriage Hills Street Lighting MSBU 2,040 2,420 2,585 2,585 Clear Creek Lighting MSBU 3,520 3,520 3,520 Creekwood Lighting MSBU 12,311 12,559 5,473 5,473 Coral Creek Street Lighting MSBU 1,386 1,430 1,430 1,430 Coventry Estates 2,066 2,156 2,178 2,178 Crescent Lake Street Lighting MSBU 25,807 26,400 26,730 26,730 Crowner Point Street Lighting MSBU 25,807 26,400 26,730 26,730 Crowner Point Street Lighting MSBU 1,309 1,333 1,333 1,333 Deerfield Estates Street Lighting MSBU 3,205 3,300 3,300 3,300 Deerfield Estates Street Lighting MSBU 36,22 29,563 29,123 29,123 Emerald Shores Recreation & Amenities MSBU 30,922 29,563 29,123 <td></td> <td></td> <td></td> <td></td> <td></td>					
Carondelay Street Lighting MSBU					
Carriage Hills Street Lighting MSBU 8,399 8,741 8,741 8,741 Chasefield Street Lighting MSBU 2,040 2,420 2,585 2,585 Clear Creek Lighting MSBU 5,459 5,445 5,473 5,473 Croal Creek Street Lighting MSBU 12,311 12,559 12,559 Coral Creek Street Lighting MSBU 1,386 1,430 1,430 1,430 Coventry Estates 2,056 2,156 2,178 2,786 Coventry Estates 2,056 2,156 2,178 2,786 Crowne Point Street Lighting MSBU 14,807 15,045 15,045 15,045 Crowne Point Street Lighting MSBU 14,807 15,045 15,045 15,045 Crowne Point Street Lighting MSBU 1,057 3,333 1,333 1,333 Deerfield Estates Street Lighting MSBU 3,205 3,300 3,300 3,300 Deerfield Estates Street Lighting MSBU 3,627 3,355 3,355 3,355 Emerald Shores Street Lighting MSBU 3,429 38,957 39,380 3					
Clear Creek Lighting MSBU					
Creekwood Lighting MSBU 5,459 5,445 5,473 5,473 Coral Creek, Phase II Street Lighting MSBU 1,316 1,430 1,430 1,430 Coventry Estates 2,056 2,156 2,178 2,178 Crescent Lake Street Lighting MSBU 25,807 26,400 26,730 26,730 Crowne Point Street Lighting MSBU 14,807 15,045 15,045 15,045 Cypress Creek Street Lighting MSBU 1,309 1,333 1,333 1,333 Deerfield Estates Sewage Improvement 878 35,014 35,536 35,536 Deerfield Estates Street Lighting MSBU 3,205 3,300 3,300 3,300 Dunleibt Lighting MSBU 4,057 3,267 3,355 3,355 Emerald Shores Recreation & Amentiles MSBU 30,922 29,563 29,123 29,123 Emerald Shores Street Lighting MSBU 5,520 5,088 5,170 5,170 Floridian, Phase I Street Lighting MSBU 2,899 2,200 2,233 2,233 Forest Creek Street Lighting MSBU 3,718					
Coral Creek Street Lighting MSBU 12,311 12,559 12,559 Coral Creek, Phase II Street Lighting MSBU 1,386 1,430 1,430 1,430 Coventry Estates 2,056 2,156 2,178 2,178 Crescent Lake Street Lighting MSBU 25,807 26,400 26,730 26,730 Crowner Point Street Lighting MSBU 14,807 15,045 15,045 15,045 Cypress Creek Street Lighting MSBU 1,309 1,333 1,333 1,333 Deerfield Estates Stewage Improvement 878 35,014 35,536 35,536 Deerfield Estates Stewage Lighting MSBU 3,000 3,300 3,300 3,300 Dunleith Lighting MSBU 4,057 3,267 3,355 3,355 Emerald Shores Recreation & Amentities MSBU 30,922 29,563 29,123 29,123 Emerald Shores Street Lighting MSBU 36,29 3,200 2,930 2,9123 Emerald Shores Street Lighting MSBU 5,520 5,088 5,170 5,170 Floridian, Phase II Street Lighting MSBU 7,320 <					
Coral Creek, Phase II Street Lighting MSBU 1,386 1,430 1,430 Coventry Estates 2,056 2,156 2,178 2,178 Crescent Lake Street Lighting MSBU 25,807 26,400 26,730 26,730 Crowne Point Street Lighting MSBU 14,807 15,045 15,045 15,045 Cypress Creek Street Lighting MSBU 1,309 1,333 1,333 1,333 Deerfield Estates Sewage Improvement 878 35,014 35,536 35,536 Deerfield Estates Street Lighting MSBU 4,057 3,267 3,355 3,355 Dunleith Lighting MSBU 4,057 3,267 3,355 3,355 Emerald Shores Recreation & Amenities MSBU 30,922 29,563 29,123 29,123 Emerald Shores Street Lighting MSBU 5,520 5,088 5,170 5,176 Floridian, Phase II Street Lighting MSBU 2,899 2,200 2,233 2,233 Forest Creek Street Lighting MSBU 3,718 3,960 4,070 4,070 Glen Moor Street Lighting MSBU 3,829 3,260 <td></td> <td></td> <td></td> <td></td> <td></td>					
Coventry Estates 2,056 2,156 2,178 2,178 Crescent Lake Street Lighting MSBU 25,807 26,400 26,730 26,730 Crowne Point Street Lighting 13,09 1,333 1,333 1,333 Deerfield Estates Sewage Improvement 878 35,014 35,536 35,536 Deerfield Estates Street Lighting MSBU 4,057 3,267 3,355 3,355 Emerald Shores Recreation & Amenities MSBU 30,922 29,563 29,123 29,123 Emerald Shores Recreation & Amenities MSBU 30,922 29,563 29,123 29,123 Emerald Shores Street Lighting MSBU 38,429 38,957 39,380 39,380 Floridian, Phase I Street Lighting MSBU 5,520 5,088 5,170 5,170 Floridian, Phase II Street Lighting MSBU 7,320 7,426 7,480 7,480 Glen Moor Street Lighting MSBU 3,718 3,960 4,070 4,60 Glen Moor Street Lighting MSBU 3,802 3,260 1,754 1,980 Glenwood Street Lighting MSBU 1,					
Crowne Point Street Lighting MSBU 14,807 15,045 15,045 Cypress Creek Street Lighting 1,309 1,333 1,333 1,333 Deerfield Estates Sewage Improvement 878 35,014 35,536 35,536 Deerfield Estates Street Lighting MSBU 4,067 3,267 3,300 3,300 3,300 Dunleith Lighting MSBU 4,067 3,267 3,355 3,355 3,355 Emerald Shores Recreation & Amenities MSBU 30,922 29,563 29,123 29,123 Emerald Shores Street Lighting MSBU 38,429 38,957 39,380 39,380 Floridian, Phase I Street Lighting MSBU 5,520 5,088 5,170 5,170 Floridian, Phase II Street Lighting MSBU 7,320 7,426 7,480 7,480 Glen Moor Street Lighting MSBU 3,718 3,960 4,070 4,070 Glenview Street Lighting MSBU 3,502 3,560 10,754 10,754 Glenview Street Lighting MSBU 1,418 1,555 1,555 1,555 Glenview Street Lighting MSBU					
Cypress Creek Street Lighting 1,309 1,333 1,333 1,333 Deerfield Estates Swage Improvement 878 35,014 35,536 35,536 Deerfield Estates Street Lighting MSBU 3,205 3,300 3,300 3,300 Dunleith Lighting MSBU 4,057 3,267 3,355 3,355 Emerald Shores Recreation & Amenities MSBU 30,922 29,563 29,123 29,123 Emerald Shores Street Lighting MSBU 36,429 38,957 39,380 39,380 Floridian, Phase I Street Lighting MSBU 5,520 5,088 5,170 5,170 Floridian, Phase II Street Lighting MSBU 2,899 2,200 2,233 2,233 Forest Creek Street Lighting MSBU 3,718 3,960 4,070 4,070 Glen Moor Street Lighting MSBU 1,827 1,854 1,980 1,980 Glenwood Street Lighting MSBU 3,502 3,560 10,754 10,754 Glenwood Street Lighting MSBU 1,418 1,555 1,555 Grand Cayman, Phase II Street Lighting MSBU 3,445 3,					
Deerfield Estates Sewage Improvement 878 35,014 35,536 35,536 Deerfield Estates Street Lighting MSBU 3,205 3,300 3,300 3,305 3,355 Dunleith Lighting MSBU 4,057 3,267 3,355 3,355 Emerald Shores Recreation & Amenities MSBU 30,922 29,563 29,123 29,123 Emerald Shores Street Lighting MSBU 36,29 38,957 39,380 39,380 Floridian, Phase I Street Lighting MSBU 5,520 5,088 5,170 5,170 Floridian, Phase II Street Lighting MSBU 2,899 2,200 2,233 2,233 Forest Creek Street Lighting MSBU 3,718 3,960 4,070 4,070 Glen Moor Street Lighting MSBU 3,502 3,560 10,754 10,754 Glenwoor Street Lighting MSBU 2,803 2,860 2,860 2,860 Genview Street Lighting MSBU 3,445 3,598 3,850 3,850 Grand Cayman, Phase II Street Lighting MSBU 1,418 1,555 1,555 1,555 Grand Cedars Reserve Street					
Deerfield Estates Street Lighting MSBU 3,205 3,300 3,300 3,300 Dunleith Lighting MSBU 4,057 3,267 3,355 3,355 Emerald Shores Recreation & Amenities MSBU 30,922 29,563 29,123 29,123 Emerald Shores Street Lighting MSBU 38,429 38,957 39,380 39,380 Floridian, Phase Il Street Lighting MSBU 2,899 2,200 2,233 2,233 Forest Creek Street Lighting MSBU 7,320 7,426 7,480 7,480 Glen Moor Street Lighting MSBU 3,718 3,960 4,070 4,070 Glen Moor Street Lighting MSBU 1,827 1,854 1,980 1,980 Glenwood Street Lighting MSBU 3,502 3,560 10,754 10,754 Glenwood Street Lighting MSBU 2,803 2,860 2,860 2,860 Grand Cadyman, Phase Il Street Lighting MSBU 3,445 3,598 3,850 3,850 Grand Cedars Reserve Street Lighting MSBU 1,418 1,555 1,555 1,555 Grand Cadyman, Phase Il Street Lighting MSBU					
Dunleith Lighting MSBU 4,057 3,267 3,355 3,355 Emerald Shores Rocreation & Amenities MSBU 30,922 29,563 29,123 29,123 Emerald Shores Street Lighting MSBU 38,429 38,957 39,380 39,380 Floridian, Phase I Street Lighting MSBU 5,520 5,088 5,170 5,170 Floridian, Phase I Street Lighting MSBU 7,320 7,426 7,480 7,480 Glen Moor Street Lighting MSBU 3,718 3,960 4,070 4,070 Glen Moor Trail, Phase III Street Lighting MSBU 1,827 1,854 1,980 1,980 Glenview Street Lighting MSBU 3,502 3,560 10,754 10,754 Glenwood Street Lighting MSBU 2,803 2,860 2,860 2,860 Grand Cayman, Phase II Street Lighting MSBU 3,445 3,598 3,850 3,850 Grand Caders Reserve Street Lighting MSBU 3,445 3,598 3,850 3,850 Grande Lagoon Street Lighting MSBU 24,117 24,531 24,531 24,531 Grande Cays, Addition I Street					
Emerald Shores Street Lighting MSBU 38,429 38,957 39,380 39,380 Floridian, Phase II Street Lighting MSBU 5,520 5,088 5,170 5,170 Floridian, Phase II Street Lighting MSBU 2,899 2,200 2,233 2,233 Forest Creek Street Lighting MSBU 3,718 3,960 4,070 4,070 Glen Moor Street Lighting MSBU 1,827 1,854 1,980 1,980 Glen Moor Trail, Phase III Street Lighting MSBU 3,502 3,560 10,754 10,754 Glenwood Street Lighting MSBU 2,803 2,860 2,860 2,860 Grand Cayman, Phase II Street Lighting MSBU 1,418 1,555 1,555 1,555 Grand Cedars Reserve Street Lighting MSBU 3,445 3,598 3,850 3,850 Grande Lagoon Street Lighting MSBU 24,117 24,531 24,531 24,531 Grande Cays Addition I Street Lighting MSBU 3,964 4,026 4,070 4,070 Hanley Downs Street Lighting MSBU 1,315 1,346 1,364 1,364 Herringae Oaks Li	Dunleith Lighting MSBU	4,057	3,267	3,355	3,355
Floridian, Phase Street Lighting MSBU 5,520 5,088 5,170 5,170					
Floridian, Phase II Street Lighting MSBU 2,899 2,200 2,233 2,233 2,233 Forest Creek Street Lighting MSBU 7,320 7,426 7,480 7,480 (7,480 6,4070 4,070 4,070 4,070 4,070 4,070 4,070 4,070 4,070 4,070 4,070 4,070 4,070 4,070 4,070 4,070 4,070 4,070 4,070 4,070 4,070 4,070 4,070 4,070 4,070 4,070 4,070 4,070 4,070 4,070 4,070 4,070 4,070 4,070 4,070 4,070 4,070 4,070 4,070 4,070 4,070 4,070 4,070 4,070 4,070 4,070 4,070 4,070 4,070 4,070 4,070 4,070 4,070 4,070 4,070 4,070 4,070 4,070 4,070 4,070 4,070 4,070 4,070 4,070 4,070 4,070 4,070 4,070 4,070 4,070 4,070 4,070 4,070 4,070 4,070 4,070 4,070 4,070 4,070 4,070 4,070 4,070 4,070 4,070 4,070 4,070 4,070 4,070 4,070 4,070 4,070 4,070 4,070 4,070 4,070 4,070 4,070 4,070 4,070 4,070 4,070 4,070 4,070 4,070 4,070 4,070 4,070 4,070 4,070 4,070 4,070 4,070 4,070 4,070 4,070 4,070 4,070 4,070 4,070 4,070 4,070 4,070 4,070 4,070 4,070 4,070 4,070 4,070 4,070 4,070 4,070 4,070 4,070 4,070 4,070 4,070 4,070 4,070 4,070 4,070 4,070 4,070 4,070 4,070 4,070 4,070 4,070 4,070 4,070 4,070 4,070 4,070 4,070 4,070 4,070 4,070 4,070 4,070 4,070 4,070 4,070 4,070 4,070 4,070 4,070 4,070 4,070 4,070 4,070 4,070 4,070 4,070 4,070 4,070 4,070 4,070 4,070 4,070 4,070 4,070 4,070 4,070 4,070 4,070 4,070 4,070 4,070 4,070 4,070 4,070 4,070 4,070 4,070 4,070 4,070 4,070 4,070 4,070 4,070 4,070 4,070 4,070 4,070 4,070 4,070 4,070 4,070 4,070 4,070 4,070 4,070 4,070 4,070 4,070 4,070 4,070 4,070 4,070 4,070 4,070 4,070 4,070 4,070 4,070 4,070 4,070 4,070 4,070 4,070 4,070 4,070 4,070 4,070 4,070 4,070 4,0		,			
Forest Creek Street Lighting MSBU 7,320 7,426 7,480 7,480 Glen Moor Street Lighting MSBU 3,718 3,960 4,070 4,070 6,070 6,070 6,070 6,070 6,070 6,070 6,070 6,070 6,070 6,070 6,070 6,070 6,070 6,070 6,070 6,070 6,070 6,070 6,070 6,070 6,070 6,070 6,070 6,070 6,070 6,070 6,070 6,070 6,070 6,070 6,070 6,070 6,070 6,070 6,070 6,070 6,070 6,070 6,070 6,070 6,070 6,070 6,070 6,070 6,070 6,070 6,070 6,070 6,070 6,070 6,070 6,070 6,070 6,070 6,070 6,070 6,070 6,070 6,070 6,070 6,070 6,070 6,070 6,070 6,070 6,070 6,070 6,070 6,070 6,070 6,070 6,070 6,070 6,070 6,070 6,070 6,070 6,070 6,070 6,070 6,070 6,070 6,070 6,070 6,070 6,070 6,070 6,070 6,070 6,070 6,070 6,070 6,070 6,070 6,070 6,070 6,070 6,070 6,070 6,070 6,070 6,070 6,070 6,070 6,070 6,070 6,070 6,070 6,070 6,070 6,070 6,070 6,070 6,070 6,070 6,070 6,070 6,070 6,070 6,070 6,070 6,070 6,070 6,070 6,070 6,070 6,070 6,070 6,070 6,070 6,070 6,070 6,070 6,070 6,070 6,070 6,070 6,070 6,070 6,070 6,070 6,070 6,070 6,070 6,070 6,070 6,070 6,070 6,070 6,070 6,070 6,070 6,070 6,070 6,070 6,070 6,070 6,070 6,070 6,070 6,070 6,070 6,070 6,070 6,070 6,070 6,070 6,070 6,070 6,070 6,070 6,070 6,070 6,070 6,070 6,070 6,070 6,070 6,070 6,070 6,070 6,070 6,070 6,070 6,070 6,070 6,070 6,070 6,070 6,070 6,070 6,070 6,070 6,070 6,070 6,070 6,070 6,070 6,070 6,070 6,070 6,070 6,070 6,070 6,070 6,070 6,070 6,070 6,070 6,070 6,070 6,070 6,070 6,070 6,070 6,070 6,070 6,070 6,070 6,070 6,070 6,070 6,070 6,070 6,070 6,070 6,070 6,070 6,070 6,070 6,070 6,070 6,070 6,070 6,070 6,070 6,070 6,070 6,070					
Glen Moor Trail, Phase III Street Lighting MSBU 1,827 1,854 1,980 1,980 Glenview Street Lighting MSBU 3,502 3,560 10,754 10,754 Glenwood Street Lighting MSBU 2,803 2,860 2,860 2,860 Grand Cayman, Phase II Street Lighting MSBU 1,418 1,555 1,555 1,555 Grand Cedars Reserve Street Lighting MSBU 3,445 3,598 3,850 3,850 Grande Lagoon Street Lighting MSBU 24,117 24,531 24,531 24,531 Grande Oaks, Addition I Street Lighting MSBU 11,905 12,079 11,990 11,990 Hanley Downs Street Lighting MSBU 13,964 4,026 4,070 4,070 Heritage Woods 4,192 4,345 4,389 4,389 Heron Bayou Street Lighting MSBU 5,976 6,067 6,067 6,067 Herrington Place Street Lighting MSBU 5,481 5,559 5,559 5,559 Hickory Hills Street Lighting MSBU 1,176 1,232 1,232 1,232 Hidden Lakes Estates MSBU 978<					
Glenview Street Lighting MSBU 3,502 3,560 10,754 10,754 Glenwood Street Lighting MSBU 2,803 2,860 2,860 2,860 Grand Cayman, Phase II Street Lighting MSBU 1,418 1,555 1,555 1,555 Grand Cedars Reserve Street Lighting MSBU 3,445 3,598 3,850 3,850 Grande Lagoon Street Lighting MSBU 24,117 24,531 24,531 24,531 Grande Oaks, Addition I Street Lighting MSBU 11,905 12,079 11,990 11,990 Hanley Downs Street Lighting MSBU 3,964 4,026 4,070 4,070 Heritage Woods 4,192 4,345 4,389 4,389 Heritage Woods 4,192 4,345 4,389 4,389 Heron Bayou Street Lighting MSBU 5,976 6,067 6,067 6,067 Herrington Place Street Lighting MSBU 5,481 5,559 5,559 5,559 Hickory Hills Street Lighting MSBU 5,992 5,280 5,280 Highlands Street Lighting MSBU 9,78 1,100 1,100	5 5			,	
Glenwood Street Lighting MSBU 2,803 2,860 2,860 2,860 Grand Cayman, Phase II Street Lighting MSBU 1,418 1,555 1,555 1,555 Grand Cedars Reserve Street Lighting MSBU 3,445 3,598 3,850 3,850 Grande Lagoon Street Lighting MSBU 24,117 24,531 24,531 24,531 Grande Oaks, Addition I Street Lighting MSBU 11,905 12,079 11,990 11,990 Hanley Downs Street Lighting MSBU 3,964 4,026 4,070 4,070 Heritage Woods 4,192 4,345 4,389 4,389 Heron Bayou Street Lighting MSBU 5,976 6,067 6,067 6,067 Herrington Place Street Lighting MSBU 5,481 5,559 5,559 5,559 Hickory Hills Street Lighting MSBU 1,176 1,232 1,232 1,232 Hidden Lakes Estates MSBU 5,092 5,280 5,280 5,280 High Springs Street Lighting MSBU 4,366 2,787 2,915 1,00 Indian Lake Street Lighting MSBU 4,537					
Grand Cayman, Phase II Street Lighting MSBU 1,418 1,555 1,555 Grand Cedars Reserve Street Lighting MSBU 3,445 3,598 3,850 3,850 Grande Lagoon Street Lighting MSBU 24,117 24,531 24,531 24,531 Grande Oaks, Addition I Street Lighting MSBU 11,905 12,079 11,990 11,990 Hanley Downs Street Lighting MSBU 3,964 4,026 4,070 4,070 Heritage Oaks Lighting MSBU 1,315 1,346 1,364 1,364 Heritage Woods 4,192 4,345 4,389 4,389 Heron Bayou Street Lighting MSBU 5,976 6,067 6,067 6,067 Herrington Place Street Lighting MSBU 5,481 5,559 5,559 5,559 Hickory Hills Street Lighting MSBU 1,176 1,232 1,232 1,232 Hidden Lakes Estates MSBU 5,092 5,280 5,280 5,280 High Springs Street Lighting MSBU 978 1,100 1,100 1,100 Huntington Lighting MSBU 4,566 2,787 2,915 </td <td></td> <td></td> <td></td> <td></td> <td></td>					
Grand Cedars Reserve Street Lighting MSBU 3,445 3,598 3,850 3,850 Grande Lagoon Street Lighting MSBU 24,117 24,531 24,531 24,531 Grande Oaks, Addition I Street Lighting MSBU 11,905 12,079 11,990 11,990 Hanley Downs Street Lighting MSBU 3,964 4,026 4,070 4,070 Heritage Oaks Lighting MSBU 1,315 1,346 1,364 1,364 Heritage Woods 4,192 4,345 4,389 4,389 Heron Bayou Street Lighting MSBU 5,976 6,067 6,067 6,067 Herington Place Street Lighting MSBU 5,976 6,067 6,067 6,067 Herington Place Street Lighting MSBU 5,481 5,559 5,559 5,559 Hickory Hills Street Lighting MSBU 1,176 1,232 1,232 1,232 Hidden Lakes Estates MSBU 5,092 5,280 5,280 5,280 High Paring MSBU 978 1,100 1,100 1,100 Huntington Lighting MSBU 4,537 4,543 4,620 <td></td> <td></td> <td></td> <td></td> <td></td>					
Grande Oaks, Addition I Street Lighting MSBU 11,905 12,079 11,990 11,990 Hanley Downs Street Lighting MSBU 3,964 4,026 4,070 4,070 Heritage Oaks Lighting MSBU 1,315 1,346 1,364 1,364 Heritage Woods 4,192 4,345 4,389 4,389 Heron Bayou Street Lighting MSBU 5,976 6,067 6,067 6,067 Herrington Place Street Lighting MSBU 5,481 5,559 5,559 5,559 Hickory Hills Street Lighting MSBU 1,176 1,232 1,232 1,232 Hidden Lakes Estates MSBU 5,092 5,280 5,280 5,280 Highlands Street Lighting MSBU 978 1,100 1,100 1,100 Huntington Lighting MSBU 4,366 2,787 2,915 2,915 Indian Lake Street Lighting MSBU 4,537 4,543 4,620 4,620 Innerarity Island Road Paving 377 64,345 65,122 65,122 Ironhorse Street Lighting MSBU 793 835 835	Grand Cedars Reserve Street Lighting MSBU				
Hanley Downs Street Lighting MSBU 3,964 4,026 4,070 4,070 Heritage Oaks Lighting MSBU 1,315 1,346 1,364 1,364 Heritage Woods 4,192 4,345 4,389 4,389 Heron Bayou Street Lighting MSBU 5,976 6,067 6,067 6,067 Herrington Place Street Lighting MSBU 5,481 5,559 5,559 5,559 Hickory Hills Street Lighting MSBU 1,176 1,232 1,232 1,232 Hidden Lakes Estates MSBU 5,092 5,280 5,280 5,280 High Springs Street Lighting MSBU 978 1,100 1,100 1,100 Huntington Lighting MSBU 4,366 2,787 2,915 2,915 Indian Lake Street Lighting MSBU 4,537 4,543 4,620 4,620 Innerarity Island Road Paving 377 64,345 65,122 65,122 Ironhorse Street Lighting MSBU 793 835 835 835 Kings Ridge Street Lighting MSBU 2,050 2,000 2,167 2,167 Lake Estelle Street Lighting MSBU 6,676 6,820 6,82					
Heritage Oaks Lighting MSBU 1,315 1,346 1,364 1,364 Heritage Woods 4,192 4,345 4,389 4,389 Heron Bayou Street Lighting MSBU 5,976 6,067 6,067 6,067 Herrington Place Street Lighting MSBU 5,481 5,559 5,559 5,559 Hickory Hills Street Lighting MSBU 1,176 1,232 1,232 1,232 Hidden Lakes Estates MSBU 5,092 5,280 5,280 5,280 Highlands Street Lighting MSBU 978 1,100 1,100 1,100 Huntington Lighting MSBU 4,366 2,787 2,915 2,915 Indian Lake Street Lighting MSBU 4,537 4,543 4,620 4,620 Innerarity Island Road Paving 377 64,345 65,122 65,122 Ironhorse Street Lighting MSBU 1,777 1,980 1,980 1,980 Johnstone Street Lighting MSBU 793 835 835 835 Kings Ridge Street Lighting MSBU 2,050 2,000 2,167 2,167					
Heritage Woods 4,192 4,345 4,389 4,389 Heron Bayou Street Lighting MSBU 5,976 6,067 6,067 6,067 Herrington Place Street Lighting MSBU 5,481 5,559 5,559 5,559 Hickory Hills Street Lighting MSBU 1,176 1,232 1,232 1,232 Hidden Lakes Estates MSBU 5,092 5,280 5,280 5,280 Highlands Street Lighting 2,242 2,464 2,464 2,464 High Springs Street Lighting MSBU 978 1,100 1,100 1,100 Huntington Lighting MSBU 4,366 2,787 2,915 2,915 Indian Lake Street Lighting MSBU 4,537 4,543 4,620 4,620 Innerarity Island Road Paving 377 64,345 65,122 65,122 Ironhorse Street Lighting MSBU 1,777 1,980 1,980 1,980 Johnstone Street Lighting MSBU 2,050 2,000 2,167 2,167 Lake Estelle Street Lighting MSBU 6,676 6,820 6,820 6,820					
Herrington Place Street Lighting MSBU 5,481 5,559 5,559 Hickory Hills Street Lighting MSBU 1,176 1,232 1,232 1,232 Hidden Lakes Estates MSBU 5,092 5,280 5,280 5,280 Highlands Street Lighting 2,242 2,464 2,464 2,464 High Springs Street Lighting MSBU 978 1,100 1,100 1,100 Huntington Lighting MSBU 4,366 2,787 2,915 2,915 Indian Lake Street Lighting MSBU 4,537 4,543 4,620 4,620 Inenerarity Island Road Paving 377 64,345 65,122 65,122 Ironhorse Street Lighting MSBU 1,777 1,980 1,980 1,980 Johnstone Street Lighting MSBU 793 835 835 835 Kings Ridge Street Lighting MSBU 2,050 2,000 2,167 2,167 Lake Estelle Street Lighting MSBU 6,676 6,820 6,820 6,820 Lake Street Lighting MSBU 7,812 4,868 5,275 5,275					
Hickory Hills Street Lighting MSBU 1,176 1,232 1,232 1,232 Hidden Lakes Estates MSBU 5,092 5,280 5,280 5,280 High Indiands Street Lighting 2,242 2,464 2,464 2,464 High Springs Street Lighting MSBU 978 1,100 1,100 1,100 Huntington Lighting MSBU 4,366 2,787 2,915 2,915 Indian Lake Street Lighting MSBU 4,537 4,543 4,620 4,620 Innerarity Island Road Paving 377 64,345 65,122 65,122 Ironhorse Street Lighting MSBU 1,777 1,980 1,980 1,980 Johnstone Street Lighting MSBU 793 835 835 835 Kings Ridge Street Lighting MSBU 2,050 2,000 2,167 2,167 Lake Estelle Street Lighting MSBU 6,676 6,820 6,820 6,820 Lake Street Lighting MSBU 7,812 4,868 5,275 5,275 Las Brisas Street Lighting MSBU 7,812 4,868 5,275 5,275		5,976			
Hidden Lakes Estates MSBU 5,092 5,280 5,280 5,280 Highlands Street Lighting 2,242 2,464 2,464 2,464 High Springs Street Lighting MSBU 978 1,100 1,100 1,100 Huntington Lighting MSBU 4,366 2,787 2,915 2,915 Indian Lake Street Lighting MSBU 4,537 4,543 4,620 4,620 Innerarity Island Road Paving 377 64,345 65,122 65,122 Ironhorse Street Lighting MSBU 1,777 1,980 1,980 1,980 Johnstone Street Lighting MSBU 793 835 835 835 Kings Ridge Street Lighting MSBU 2,050 2,000 2,167 2,167 Lake Estelle Street Lighting MSBU 6,676 6,820 6,820 6,820 Lake Sireset Lighting MSBU 7,812 4,868 5,275 5,275 Las Brisas Street Lighting MSBU 12,999 13,992 13,992 13,992 Lagacy Oaks Street Lighting MSBU 5,632 11,660 6,116 6,116					
Highlands Street Lighting 2,242 2,464 2,464 2,464 High Springs Street Lighting MSBU 978 1,100 1,100 1,100 Huntington Lighting MSBU 4,366 2,787 2,915 2,915 Indian Lake Street Lighting MSBU 4,537 4,543 4,620 4,620 Innerarity Island Road Paving 377 64,345 65,122 65,122 Ironhorse Street Lighting MSBU 1,777 1,980 1,980 1,980 Johnstone Street Lighting MSBU 793 835 835 835 Kings Ridge Street Lighting MSBU 2,050 2,000 2,167 2,167 Lake Estelle Street Lighting MSBU 6,676 6,820 6,820 6,820 Lakes of Carrington Street Lighting MSBU 7,812 4,868 5,275 5,275 Las Brisas Street Lighting MSBU 12,999 13,992 13,992 13,992 Legacy Oaks Street Lighting MSBU 5,632 11,660 6,116 6,116 Li Fair Street Lighting 6,751 5,651 5,987 <t< td=""><td>, , ,</td><td></td><td></td><td></td><td></td></t<>	, , ,				
High Springs Street Lighting MSBU 978 1,100 1,100 1,100 Huntington Lighting MSBU 4,366 2,787 2,915 2,915 Indian Lake Street Lighting MSBU 4,537 4,543 4,620 4,620 Innerarity Island Road Paving 377 64,345 65,122 65,122 Ironhorse Street Lighting MSBU 1,777 1,980 1,980 1,980 Johnstone Street Lighting MSBU 793 835 835 835 Kings Ridge Street Lighting MSBU 2,050 2,000 2,167 2,167 Lake Estelle Street Lighting MSBU 6,676 6,820 6,820 6,820 Lake Street Lighting MSBU 7,812 4,868 5,275 5,275 Las Brisas Street Lighting MSBU 12,999 13,992 13,992 13,992 Legacy Oaks Street Lighting MSBU 5,632 11,660 6,116 6,116 Li Fair Street Lighting 6,751 5,651 5,987 5,987					
Indian Lake Street Lighting MSBU 4,537 4,543 4,620 4,620 Innerarity Island Road Paving 377 64,345 65,122 65,122 Ironhorse Street Lighting MSBU 1,777 1,980 1,980 1,980 Johnstone Street Lighting MSBU 793 835 835 835 Kings Ridge Street Lighting MSBU 2,050 2,000 2,167 2,167 Lake Estelle Street Lighting MSBU 6,676 6,820 6,820 6,820 Lake Graington Street Lighting MSBU 7,812 4,868 5,275 5,275 Las Brisas Street Lighting MSBU 12,999 13,992 13,992 13,992 Legacy Oaks Street Lighting MSBU 5,632 11,660 6,116 6,116 Li Fair Street Lighting 6,751 5,651 5,987 5,987					
Innerarity Island Road Paving 377 64,345 65,122 65,122 Ironhorse Street Lighting MSBU 1,777 1,980 1,980 1,980 Johnstone Street Lighting MSBU 793 835 835 835 Kings Ridge Street Lighting MSBU 2,050 2,000 2,167 2,167 Lake Estelle Street Lighting MSBU 6,676 6,820 6,820 6,820 Lake G Carrington Street Lighting MSBU 7,812 4,868 5,275 5,275 Las Brisas Street Lighting MSBU 12,999 13,992 13,992 13,992 Legacy Oaks Street Lighting MSBU 5,632 11,660 6,116 6,116 Li Fair Street Lighting 6,751 5,651 5,987 5,987			2,787	2,915	2,915
Ironhorse Street Lighting MSBU 1,777 1,980 1,980 1,980 Johnstone Street Lighting MSBU 793 835 835 835 Kings Ridge Street Lighting MSBU 2,050 2,000 2,167 2,167 Lake Estelle Street Lighting MSBU 6,676 6,820 6,820 6,820 Lakes of Carrington Street Lighting MSBU 7,812 4,868 5,275 5,275 Las Brisas Street Lighting MSBU 12,999 13,992 13,992 13,992 Legacy Oaks Street Lighting MSBU 5,632 11,660 6,116 6,116 Li Fair Street Lighting 6,751 5,651 5,987 5,987					
Johnstone Street Lighting MSBU 793 835 835 Kings Ridge Street Lighting MSBU 2,050 2,000 2,167 2,167 Lake Estelle Street Lighting MSBU 6,676 6,820 6,820 6,820 Lakes of Carrington Street Lighting MSBU 7,812 4,868 5,275 5,275 Las Brisas Street Lighting MSBU 12,999 13,992 13,992 13,992 Legacy Oaks Street Lighting MSBU 5,632 11,660 6,116 6,116 Li Fair Street Lighting 6,751 5,651 5,987 5,987					
Kings Ridge Street Lighting MSBU 2,050 2,000 2,167 2,167 Lake Estelle Street Lighting MSBU 6,676 6,820 6,820 6,820 Lakes of Carrington Street Lighting MSBU 7,812 4,868 5,275 5,275 Las Brisas Street Lighting MSBU 12,999 13,992 13,992 13,992 Legacy Oaks Street Lighting MSBU 5,632 11,660 6,116 6,116 Li Fair Street Lighting 6,751 5,651 5,987 5,987					
Lake Estelle Street Lighting MSBU 6,676 6,820 6,820 6,820 Lakes of Carrington Street Lighting MSBU 7,812 4,868 5,275 5,275 Las Brisas Street Lighting MSBU 12,999 13,992 13,992 13,992 Legacy Oaks Street Lighting MSBU 5,632 11,660 6,116 6,116 Li Fair Street Lighting 6,751 5,651 5,987 5,987					
Las Brisas Street Lighting MSBU 12,999 13,992 13,992 13,992 Legacy Oaks Street Lighting MSBU 5,632 11,660 6,116 6,116 Li Fair Street Lighting 6,751 5,651 5,987 5,987	Lake Estelle Street Lighting MSBU	6,676	6,820	6,820	6,820
Legacy Oaks Street Lighting MSBU 5,632 11,660 6,116 6,116 Li Fair Street Lighting 6,751 5,651 5,987 5,987					
Li Fair Street Lighting 6,751 5,651 5,987 5,987					
	Lillian Woods Street Lighting MSBU	14,963	15,840	15,840	15,840

FUND: MSBU Assessment Program Fund FUNCTION: Physical Environment ACTIVITY: Electric Utility Services

DEPARTMENT: Management & Budget Services
DIVISION: Office of Management & Budget
COST CENTER: Road Assessment Program



Title	Actual FY 14-15	Adopted FY 15-16	Proposed FY 16-17	Adopted FY 16-17
Lincoln Park (LOK) Street Lighting MSBU	0	31,396	34,001	34,001
Logan Place Street Lighting MSBU	4,241	4,070	4,214	4,214
Lost Creek Lighting MSBU	2,839	2,915	3,025	3,025
Madison Place Lighting MSBU	3,858	3,919	3,919	3,919
Magnolia Lakes Estates Street Lighting MSBU	14,565	14,759	14,759	14,759
Magnolia Lakes Estates, Unit 5 Street Lighting MS Majestic Oaks Street Lighting MSBU	3,986 1,484	4,165 1,540	4,165 1,551	4,165 1,551
Manchester Street Lighting MSBU	7,935	8,052	8,052	8,052
Maple Oaks Street Lighting MSBU	3,802	3,960	3,960	3,960
Maple Oaks West Ph2 Street Lighting MSBU	3,606	3,927	3,927	3,927
Marcus Pointe Villas Street Lighting MSBU Mayfair Street Lighting MSBU	7,530 51,288	7,626	7,626	7,626
McArthur Lane Street Lighting MSBU	1,209	52,250 1,245	52,250 1,245	52,250 1,245
Millview Estates Street Lighting MSBU	3,016	3,190	3,245	3,245
Millview Estates II Street Lighting MSBU	1,504	1,547	1,595	1,595
Mirabelle Street Lighting MSBU	9,893	10,175	10,450	10,450
Oakhills Estates Street Lighting MSBU	4,431	4,621	4,621	4,621
Osceola Street Lighting MSBU Osprey Lighting MSBU	15,733 1,029	17,050 1,210	17,050 1,210	17,050 1,210
Patriot Place Street Lighting MSBU	990	792	792	792
Perdido Bay Street Lighting MSBU	12,531	13,860	13,860	13,860
Perdido Estates Lighting	2,943	3,146	3,245	3,245
Providence Manor Street Lighting MSBU	2,439	2,486	2,486	2,486
Providence Manor II Street Lighting MSBU	3,072	3,190	3,273	3,273
Ridgefield Street Lighting MSBU River Gardens Street Lighting MSBU	7,266 5,008	7,480 5,247	7,370 5,225	7,370 5,225
River Gardens III Street Lighting MSBU	5,502	5,720	5,830	5,830
River Oaks Landing	1,503	1,628	1,650	1,650
Robinson's Mill	7,597	7,150	7,425	7,425
Rosewood Estates Street Lighting MSBU	2,342	2,563	2,563	2,563
Sandy Creek Street Lighting MSBU	480	506 10,450	506	506
Scenic Hills Country Club Estates Street Lighting Scenic Hills North Lighting MSBU	9,986 2,748	2,750	10,450 2,750	10,450 2,750
Siquenza Cove dredgeno assessment	0	0	0	2,730
South Gulf Manor Street Lighting MSBU	5,356	5,623	5,731	5,731
Southwoods Street Lighting MSBU	6,967	7,066	7,066	7,066
Sugar Creek Street Lighting MSBU	1,490	1,540	1,540	1,540
Summerfield Street Lighting MSBU	3,624	3,680	3,740	3,740
Sunset Oaks Tahisco Grove Street Lighting MSBU	1,239 1,991	1,266 2,026	1,266 2,026	1,266 2,026
Tarkiin Oaks Street Lighting MSBU	2,039	2,090	2,123	2,123
Tarkiln Bayou Street Lighting MSBU	2,681	2,811	2,811	2,811
Tiffany Street Lighting MSBU	440	493	493	493
Turnberry Street Lighting MSBU	1,951	1,987	2,013	2,013
Turner's Meadow Street Lighting MSBU	2,016	2,200	2,200 7,700	2,200
Twin Oaks Street Lighting MSBU Twin Pines Street Lighting MSBU	7,157 1,443	7,537 1,507	1,540	7,700 1,540
Twin Pines II Street Lighting MSBU	1,893	1,133	1,210	1,210
Twin Spires Street Lighting MSBU	2,410	2,453	2,453	2,453
Valkyry Way Road/Drain Improvement	0	0	273,062	273,062
Vizcaya Street Lighting MSBU	2,595	2,800	2,860	2,860
Waster Stone Street Lighting MSBU	2,838	2,880	2,880	2,880
Weather Stone Street Lighting MSBU West Ridge Place Street Lighting MSBU	3,035 3,298	2,860 2,640	3,091 2,860	3,091 2,860
West Roberts Estates Street Lighting MSBU	8,086	8,635	8,635	8,635
Westernmark Street Lighting MSBU	2,806	3,099	3,099	3,099
Westfield Street Lighting MSBU	1,388	1,430	1,430	1,430
Wetherby Cove Lighting MSBU	2,615	2,530	2,596	2,596
Whisper Way Street Lighting MSBU Wilde Lakes Street Lighting MSBU	3,474 491	3,586	3,630	3,630
Willow Tree Acres Lighting MSBU	2,414	1,186 2,453	1,238 2,453	1,238 2,453
Windsong Street Lighting	6,426	5,341	5,753	5,753
Woodbridge Manor Street Lighting MSBU	4,479	4,400	4,400	4,400
Woodlands Street Lighting MSBU	3,629	3,868	3,868	3,868
Woodridge Street Lighting MSBU	2,740	3,047	3,047	3,047
Woodside Estates Transfers	11,432 0	11,598 0	11,598 0	11,598 0
Reserves	0	10,000	10,000	10,000
Ziglar Ridge Street Lighting MSBU	3,634	3,693	3,693	3,693
TOTAL BUDGET \$	724,710 \$	878,507 \$	1,170,601 \$	1,170,601
RESOURCES				
MSBU Fund Revenues \$	724,710 \$	878,507 \$	1,170,601 \$	1,170,601
TOTAL REVENUES \$	724,710 \$	878,507 \$	1,170,601 \$	1,170,601

FUND: General FUNCTION: General Government ACTIVITY: Finance and Administrative DEPARTMENT: Management & Budget Services
DIVISION: Property Sales
COST CENTER: Property Sales



Account	Title	Actual FY 14-15	Adopted FY 15-16	Proposed FY 16-17	Adopted FY 16-17
51101	Executive Salaries	\$ 0 \$	0 \$	0 \$	0
51201	Regular Salaries & Wages	53,338	45,783	47,154	47,154
51301	Other Salaries & Wages	0	0	0	0
51401	Overtime	0	0	0	0
51501	Special pay	0	0	0	0
52101	FICA Taxes	3,793	3,502	3,607	3,607
52201 52301	Retirement Contributions Life & Health Insurance	4,282 12,478	3,324 9,000	3,546 9,000	3,546 9,000
52401	Workers' Compensation	12,476	9,000	9,000	119
52501	Unemployment Compensation	0	0	0	0
02001	PERSONNEL COSTS	 74,015	61,724	63,426	63,426
53101	Professional Services	0	0	0	0
53201	Accounting & Auditing	0	0	0	0
53301	Court Reporter Services	0	0	0	0
53401	Other Contractual Services	0	250	0	0
53501	Investigations	0	0	0	0
53601	Pension Benefits	0	0	0	0
54001	Travel & Per Diem	35	0	75	75
54101	Communications	501	0	550	550
54201	Postage & Freight Services	0	50	0	0
54301	Utility Services	0	0	0	0
54401	Rentals & Leases	0	0	0	0
54501	Insurance	0	0	0	0
54601	Repair & Maintenance Services	0	0	0	0
54701 54901	Printing & Binding	188	0 0	225	225
54801 54901	Promotional Activities	0 0	0	0	0
54901	Other Current Charges & Obligations Host Ordinance	0	0	0	0
55101	Office Supplies	0	500	50	50
55201	Operating Supplies	0	200	100	100
55301	Road Materials & Supplies	0	0	0	0
55401	Books, Pubs, & Subs	0	0	0	0
55501	Training & Registrations	0	0	0	0
55801	Bad Debt	0	0	0	0
55901	Depreciation	0	0	0	0
	OPERATING COSTS	 724	1,000	1,000	1,000
=0.10.4			•	•	
56101	Land	0	0 0	0	0
56201	Buildings	0 0	0	0	0
56301 56401	Improvements Other Than Buildings	0	0	0	0
56501	Machinery & Equipment Construction in Progress	0	0	0	0
56601	Books, Publications & Library Materials	0	0	0	0
30001	CAPITAL OUTLAY	 0	0 -	0	0
				_	_
57101	Principal	0	0	0	0
57201	Interest	0	0	0	0
57301	Other Debt Service Costs	 0	0 _	0 _	0
	DEBT SERVICE	0	0	0	Ü
58101	Aids to Governmental Agencies	0	0	0	0
58201	Aids to Private Organizations	0	0	0	0
58301	Other Grants and Aids	 0	0	0	0
	GRANTS AND AIDS	0	0	0	0
59101	Transfers	0	0	0	0
59801	Reserves	0	0	0	0
	NON-OPERATING COSTS	 0	0	0	0
	TOTAL BUDGET	\$ 74,739 \$	62,724 \$	64,426 \$	64,426
	RESOURCES				
	General Fund Revenues	\$ 74,739 \$	62,724 \$	64,426 \$	64,426
	TOTAL REVENUES	\$ 74,739 \$	62,724 \$	64,426 \$	64,426

FUND: Civic Center
FUNCTION: Culture/Recreation
ACTIVITY: Special Recreation Facility DEPARTMENT: Management & Budget Services
DIVISION: Bay Center
COST CENTER: Bay Center



Account	Title		Actual FY 14-15	Adopted FY 15-16	Proposed FY 16-17	Adopted FY 16-17
51101	Executive Salaries	\$	0 \$	0 \$	0 \$	0
51201	Regular Salaries & Wages	,	0	0	0	0
51301	Other Salaries & Wages		0	0	0	0
51401	Overtime		0	0	0	0
51501	Special pay		0	0	0	0
52101	FICA Taxes		0	0	0	0
52201	Retirement Contributions		0	0	0	0
52301	Life & Health Insurance		0	0	0	0
52401	Workers' Compensation		0	0	0	0
52501	Unemployment Compensation		0	0	0	0
	PERSONNEL COSTS	_	0	0	0	0
53101	Professional Services		0	0	0	0
53201	Accounting & Auditing		0	0	0	0
53301	Court Reporter Services		0	0	0	0
53401	Other Contractual Services		5,705,746	5,430,777	6,121,930	6,121,930
53501	Investigations		0	0	0	0
53601	Pension Benefits		0	0	0	0
54001	Travel & Per Diem		0	0	0	0
54101	Communications		0	0	0	0
54201	Postage & Freight		0	0	0	0
54301	Utility Services		0	0	0	0
54401	Rentals & Leases		0	0	0	0
54501	Insurance		122,677	141,669	142,219	142,219
54601	Repair & Maintenance Services		0	0	0	0
54701	Printing & Binding		0	0	0	0
54801	Promotional Activities		43,250	0	0	0
54901			9,291	7,500	9,500	9,500
	Other Current Charges & Obligations Host Ordinance Items				9,500	
54931			0	0	0	0
55101	Office Supplies					
55201	Operating Supplies		0	0	0	0
55301	Road Materials & Supplies		0	0	0	0
55401	Books, Pubs, & Subs		0	0	0	0
55501	Training & Registrations		0	0	0	0
55801	Bad Debt		0	0	0	0
55901	Depreciation	_	0	0	0	0
	OPERATING COSTS		5,880,964	5,579,946	6,273,649	6,273,649
56101	Land		0	0	0	0
56201	Buildings		0	0	0	0
56301	Improvements Other Than Buildings		0	0	0	0
56401	Machinery & Equipment		0	0	0	0
56501	Construction in Progress		0	0	0	0
56601	Books, Publications & Library Materials	_	0	0	0	0
	CAPITAL OUTLAY		0	0	0	0
57101	Principal		0	0	0	0
57201	Interest		0	0	0	0
57301	Other Debt Service Costs	_	0	0	0	0
	DEBT SERVICE		0	0	0	0
58101	Aids to Governmental Agencies		0	0	0	0
58201	Aids to Private Organizations		0	0	0	0
58301	Other Grants and Aids		0	0	0	0
-	GRANTS AND AIDS	_	0	0	0	0
59101	Transfers		0	0	0	0
59801	Reserves		0	0	0	0
00001	NON-OPERATING COSTS	_	0 -	0	0	0
	HON OF ENVINE COOLS		v	v	· ·	Ü
	TOTAL BUDGET	\$_	5,880,964 \$	5,579,946 \$	6,273,649 \$	6,273,649
	RESOURCES					
	Civic Center Revenues	\$	4,580,964 \$	4,279,946 \$	4,973,649 \$	4,973,649
	Transfers Fund 108	•	1,300,000	1,300,000	1,300,000	1,300,000
	Fund Balance		0	0	0	0
	Depreciation		0	0	0	0
	TOTAL REVENUES	\$	5,880,964 \$	5,579,946 \$	6,273,649 \$	6,273,649
		*=	,,, <u>,,,,,,,,,,,,,,,,,,,,,,,,,,,,,,,</u>	<u>,, ,,,,,,</u> * _	, <u>, , , , , , , , , , , , , , , , , , </u>	, 2,2.3

FUND: Civic Center DEPARTMENT: Management & Budget Service

FUND: Civic Center
FUNCTION: Culture/Recreation
ACTIVITY: Special Recreation Facility

DEPARTMENT: Management & Budget Services
DIVISION: Bay Center
COST CENTER: Bay Center Capital



Account	Title		Actual FY 14-15	Adopted FY 15-16	Proposed FY 16-17	Adopted FY 16-17
51101	Executive Salaries	\$	0 \$	0 \$	0 \$	0
51201	Regular Salaries & Wages		0	0	0	0
51301	Other Salaries & Wages		0	0	0	0
51401 51501	Overtime Special pov		0 0	0 0	0 0	0
52101	Special pay FICA Taxes		0	0	0	0
52101	Retirement Contributions		0	0	0	0
52301	Life & Health Insurance		0	0	0	0
52401	Workers' Compensation		0	0	0	0
52501	Unemployment Compensation		0	0	0	0
	PERSONNEL COSTS	_	0	0	0	0
53101	Professional Services		0	0	0	0
53201	Accounting & Auditing		0	0	0	0
53301	Court Reporter Services		0	0	0	0
53401	Other Contractual Services		0	0	0	0
53501	Investigations		0	0	0	0
53601	Pension Benefits		0	0	0	0
54001	Travel & Per Diem		0	0	0	0
54101	Communications		0	0	0	0
54201	Postage & Freight		0	0	0	0
54301	Utility Services		0	0	0	0
54401	Rentals & Leases		0	0	0	0
54501	Insurance		0	0	0	0
54601	Repair & Maintenance Services		2,662	0	0	0
54701	Printing & Binding		0	0	0	0
54801	Promotional Activities		0	0	0	0
54901	Other Current Charges & Obligations		0	0	0	0
54931	Host Ordinance Items		0	0	0	0
55101	Office Supplies		0	0	0	0
55201	Operating Supplies		0	0	0	0
55301	Road Materials & Supplies		0	0	0	0
55401	Books, Pubs, & Subs		0	0	0	0
55501	Training & Registrations		0	0	0	0
55801	Bad Debt		0	0	0	0
55901	Depreciation	_	800,808	1,310,000	1,310,000	1,310,000
	OPERATING COSTS		803,470	1,310,000	1,310,000	1,310,000
56101	Land		0	0	0	0
56201	Buildings		0	0	0	0
56301	Improvements Other Than Buildings		0	0	0	0
56401	Machinery & Equipment		0 0	0 0	0 0	0
56499	Equip YR End Reclass Construction in Progress		0	0	0	0
56501 56601	Books, Publications & Library Materials		0	0	0	0
30001	CAPITAL OUTLAY	_	0	0	0	0
57101	Principal		0	0	0	0
57201	Interest		0	0	0	0
57301	Other Debt Service Costs		0	0	0	0
0.00.	DEBT SERVICE	_	0 -	0 -	0	0
58101	Aids to Governmental Agencies		0	0	0	0
58201	Aids to Private Organizations		0	0	0	0
58301	Other Grants and Aids	_	0	0	0	0
	GRANTS AND AIDS		0	0	0	0
59101	Transfers		0	0	0	0
59801	Reserves	_	0	0	0	0
	NON-OPERATING COSTS		0	0	0	0
	TOTAL BUDGET	\$	803,470 \$	1,310,000 \$	1,310,000 \$	1,310,000
		_	· · ·	<u> </u>	: I	· ·
	RESOURCES					
	Civic Center Revenues	\$	0 \$	0 \$	0 \$	0
	Transfers Fund 108		0	0	0	0
	Fund Balance		2,662	0	0	0
	Depreciation	. —	800,808	1,310,000	1,310,000	1,310,000
	TOTAL REVENUES	\$	803,470 \$	1,310,000 \$	1,310,000 \$	1,310,000

FUND: Bob Sikes Toll
FUNCTION: General Government
ACTIVITY: Finance and Administrative

DEPARTMENT: Management & Budget Services
DIVISION: Office of Management and Budget
COST CENTER: Bob Sikes Toll Op & Maintenance



Account	Title		Actual FY 14-15	Adopted FY 15-16	Proposed FY 16-17	Adopted FY 16-17
51101	Executive Salaries	\$	0 \$	0 \$	0\$	0
51201	Regular Salaries & Wages		0	0	0	0
51301 51401	Other Salaries & Wages Overtime		0 0	0 0	0 0	0
51501	Special pay		0	0	0	0
52101	FICA Taxes		0	0	0	0
52201	Retirement Contributions		0	0	0	0
52301	Life & Health Insurance		0	0	0	0
52401	Workers' Compensation		0	0	0 0	0
52501	Unemployment Compensation PERSONNEL COSTS	_	0 -	0 0	0 -	0
53101	Professional Services		0	10,000	10,000	10,000
53201	Accounting & Auditing		0	0	0	0
53301	Court Reporter Services		0	0	0	0
53401 53501	Other Contractual Services Investigations		423,265 0	250,000 0	250,000 0	250,000 0
53601	Pension Benefits		0	0	0	0
54001	Travel & Per Diem		0	0	0	0
54101	Communications		0	0	0	0
54201	Freight & Postage Services		0	0	0	0
54301	Utility Services		14,763	15,000	16,000	16,000
54401 54501	Rentals & Leases Insurance		0 46,141	0 45.000	0 48 000	18 000
54501 54601	Repair & Maintenance Services		59,867	70,000	48,000 70,000	48,000 70,000
54701	Printing & Binding		0	0	0	0
54801	Promotional Activities		0	0	0	0
54901	Other Current Charges & Obligations		160,333	164,000	173,750	173,750
54931	Host Account		0	0	0	0
55101 55201	Office Supplies Operating Supplies		0 391	0 1,250	0 500	0 500
55301	Road Materials & Supplies		0	1,250	0	0
55401	Books, Pubs, & Subs		0	0	0	0
55501	Training & Registrations		0	0	0	0
55801	Bad Debt		0	0	0	0
55901	Depreciation	_	0	0 _	0	0
	OPERATING COSTS		704,760	555,250	568,250	568,250
56101	Land		0	0	0	0
56201	Buildings		0	0	0	0
56301	Improvements Other Than Buildings		46,596	0	0	0
56401	Machinery & Equipment		0	0	0	0
56501 56601	Construction in Progress Books, Publications & Library Materials		0	0	0 0	0
30001	CAPITAL OUTLAY	_	46,596			0
	5/11 /// L 55 / L //		.0,000	· ·	· ·	ŭ
57101	Principal		0	0	212,474	212,474
57201	Interest		0	0	0	0
57301	Other Debt Service Costs	_	0	0	0	0
	DEBT SERVICE		0	0	212,474	212,474
58101	Aids to Governmental Agencies		21,766	26,000	26,000	26,000
58201	Aids to Private Organizations		0	0	0	0
58301	Other Grants and Aids		0	0	0	0
	GRANTS AND AIDS		21,766	26,000	26,000	26,000
59101	Transfers		1,318,417	1,321,906	1,321,715	1,321,715
59801	Reserves		1,310,417	590,058	386,809	386,809
00001	NON-OPERATING COSTS	_	1,318,417	1,911,964	1,708,524	1,708,524
	TOTAL BUDGET	\$ <u></u>	2,091,539 \$	2,493,214 \$	2,515,248 \$	2,515,248
	RESOURCES					
	Bob Sikes Toll	\$	2,810,233 \$	2,624,436 \$	2,647,629 \$	2,647,629
	Interest		0	0	0	0
	Miscellaneous Revenues Insurance Proceeds		0 0	0 0	0 0	0
	Fund Balance		(718,694)	0	0	0
	Less 5%		(710,034)	(131,222)	(132,381)	(132,381)
	TOTAL REVENUES	\$	2,091,539 \$	2,493,214 \$	2,515,248 \$	2,515,248

FUND: General FUNCTION: General Government ACTIVITY: Finance and Administrative

DEPARTMENT: Management & Budget Services
DIVISION: Health Department
COST CENTER: Health Department



Account	Title		Actual FY 14-15	Adopted FY 15-16	Proposed FY 16-17	Adopted FY 16-17
51101	Executive Salaries	\$	0 \$	0 \$	0 \$	0
51201	Regular Salaries & Wages	*	0	0	0	0
51301	Other Salaries & Wages		0	0	0	0
51401	Overtime		0	0	0	0
51501	Special pay		0	0	0	0
52101	FICA Taxes		0	0	0	0
52201	Retirement Contributions		0	0	0	0
52301	Life & Health Insurance		0	0	0	0
52401	Workers' Compensation		0	0	0	0
52501	Unemployment Compensation PERSONNEL COSTS	_	0 0	0 0	0 0	0
53101	Professional Services		0	0	0	0
53201	Accounting & Auditing		0	0	0	0
53301	Court Reporter Services		0	0	0	0
53401	Other Contractual Services		0	0	0	0
53501	Investigations		0	0	0	0
53601	Pension Benefits		0	0	0	0
54001	Travel & Per Diem		0	0	0	0
54101	Communications		0	0	0	0
54201	Freight & Postage Services		0	0	0	0
54301 54401	Utility Services		0 0	0 0	0 0	0
54501	Rentals & Leases Insurance		0	0	0	0
54601	Repair & Maintenance Services		0	0	0	0
54701	Printing & Binding		0	0	0	0
54801	Promotional Activities		0	0	0	0
54901	Other Current Charges & Obligations		0	0	0	0
54931	Host Account		0	0	0	0
55101	Office Supplies		0	0	0	0
55201	Operating Supplies		0	0	0	0
55301	Road Materials & Supplies		0	0	0	0
55401	Books, Pubs, & Subs		0	0	0	0
55501	Training & Registrations		0	0	0	0
55801	Bad Debt		0	0	0	0
55901	Depreciation		0	0	0	0
	OPERATING COSTS	_	0	0	0	0
56101	Land		0	0	0	0
56201	Buildings		0	0	0	0
56301	Improvements Other Than Buildings		0	0	0	0
56401	Machinery & Equipment		0	0	0	0
56501	Construction in Progress		0	0	0	0
56601	Books, Publications & Library Materials CAPITAL OUTLAY	-	0 -	0 -	0 -	0
			_		_	_
57101	Principal		0	0	0	0
57201	Interest		0	0	0	0
57301	Other Debt Service Costs	_	0 -	0 -	0 -	0
	DEBT SERVICE		Ü	U	U	U
58101	Aids to Governmental Agencies		337,649	337,649	337,649	337,649
58201	Aids to Private Organizations		0	0	0	0
58301	Other Grants and Aids GRANTS AND AIDS	_	337,649	337,649	337,649	337,649
	CITAINTO AIND AIDO		337,043	337,049	337,049	337,049
59101	Transfers		0	0	0	0
59801	Reserves	_	0	0	0	0
	NON-OPERATING COSTS		0	0	0	0
	TOTAL BUDGET	\$_	337,649 \$	337,649 \$	337,649 \$	337,649
		=		<u></u>		<u></u>
	RESOURCES					
	General Fund Revenues	\$	337,649 \$	337,649 \$	337,649 \$	337,649
	TOTAL REVENUES	\$	337,649 \$	337,649 \$	337,649 \$	337,649
	- · · · · · · · · · · · · · · · · · · ·	Ψ=	υσ.,στο ψ	υσ.,στο ψ	30.,010 y	33.,010

DEPARTMENT: Management & Budget Services
DIVISION: Office of Risk Management
COST CENTER: Risk Management Administration



Account	Title		Actual FY 14-15	Adopted FY 15-16	Proposed FY 16-17	Adopted FY 16-17
51101	Executive Salaries	\$	0 \$	0 \$	0\$	0
51201	Regular Salaries & Wages		234,721	252,633	260,222	260,222
51301	Other Salaries & Wages		0	0	0	0
51401	Overtime		0	0	0	0
51501	Special pay		0	0	0	0
52101 52201	FICA Taxes Retirement Contributions		16,208 19,503	19,327 18,341	19,906 22,794	19,906 22,794
52301	Life & Health Insurance		226,280	45,000	45,000	45,000
52401	Workers' Compensation		51,003	893	926	926
52501	Unemployment Compensation		1,071	0	0	0
52601	OPEB-Other Post Emp Benefits		15,715	0	0	0
	PERSONNEL COSTS		564,501	336,194	348,848	348,848
53101	Professional Services		0	0	0	0
53201	Accounting & Auditing		0	0	0	0
53301	Court Reporter Services		0	0	0	0
53401	Other Contractual Services		0	0	0	0
53501	Investigations		0	0	0	0
53601	Pension Benefits		0	0	0	0
54001 54101	Travel & Per Diem Communications		2,268 450	5,000 600	5,000 600	5,000 600
54201	Postage & Freight		764	1,400	1,400	1,400
54301	Utility Services		0	0	0	0
54401	Rentals & Leases		0	0	0	0
54501	Insurance		1,096	1,301	1,289	1,289
54601	Repair & Maintenance Services		532	600	600	600
54701	Printing & Binding		3,033	1,000	1,000	1,000
54801	Promotional Activities		0	0	0	0
54901	Other Current Charges & Obligations		1,695	0	0	0
55101	Office Supplies		1,966	2,000	2,000 1,000	2,000
55201 55301	Operating Supplies Road Materials & Supplies		6 0	2,000 0	1,000	1,000 0
55401	Books, Pubs, & Subs		1,784	1,500	1,800	1,800
55501	Training & Registrations		199	1,800	1,500	1,500
55801	Bad Debt		0	0	0	0
55901	Depreciation		85,721	81,542	85,721	85,721
	OPERATING COSTS		99,514	98,743	101,910	101,910
56101	Land		0	0	0	0
56201	Buildings		0	0	0	0
56301	Improvements Other Than Buildings		0	0	0	0
56401	Machinery & Equipment		0	0	0	0
56501	Construction in Progress		0	0	0	0
56601	Books, Publications & Library Materials		0 _	0	0	0
	CAPITAL OUTLAY		0	0	0	0
57101	Principal		0	0	0	0
57201	Interest		0	0	0	0
57301	Other Debt Service Costs		0	0	0	0
	DEBT SERVICE		0	0	0	0
58101	Aids to Governmental Agencies		0	0	0	0
58201	Aids to Private Organizations		0	0	0	0
58301	Other Grants and Aids		0	0	0	0
	GRANTS AND AIDS		0	0	0	0
59101	Transfers		0	0	0	0
59801	Reserves		0	0	0	0
	NON-OPERATING COSTS		0	0	0	0
	TOTAL BUDGET	e	CC4 04E ¢	42.4.027 ft	450.750 ft	450.750
	TOTAL BUDGET	\$	664,015 \$	434,937 \$	450,758 \$	450,758
	RESOURCES					
	Internal Service Fund Revenues	\$	664,015 \$	434,937 \$	450,758 \$	450,758
	TOTAL DEVENILES		664.045	424 027 ft	450 750 A	450 750
	TOTAL REVENUES	\$	664,015 \$	434,937 \$	450,758 \$	450,758

DEPARTMENT: Management & Budget Services
DIVISION: Office of Risk Management
COST CENTER: Workers' Compensation



Account	Title		Actual FY 14-15	Adopted FY 15-16	Proposed FY 16-17	Adopted FY 16-17
						_
51101	Executive Salaries	\$	0 \$	0 \$	0 \$	0
51201	Regular Salaries & Wages		0	0	0	0
51301	Other Salaries & Wages		0	0	0	0
51401	Overtime		0	0	0	0
51501	Special pay		0	0	0	0
52101	FICA Taxes		0	0	0	0
52201	Retirement Contributions		0	0	0	0
52301	Life & Health Insurance		0	0	0	0
52401	Workers' Compensation		0	0	0	0
52501	Unemployment Compensation		0	0	0	0
02001	PERSONNEL COSTS		0	0	0	0
53101	Professional Services		8,200	15,200	15,200	15,200
53201	Accounting & Auditing		0	0	0	0
53301	Court Reporter Services		0	0	0	0
53401	Other Contractual Services		(674,451)	0	0	0
53501	Investigations		0	0	0	0
53601	Pension Benefits		0	0	0	0
54001	Travel & Per Diem		0	0	0	0
54101	Communications		0	0	0	0
54201	Postage & Freight		0	0	0	0
54301	Utility Services		0	0	0	0
54401	Rentals & Leases		0	0	0	0
54501	Insurance					2,796,000
			2,097,345	2,420,680	2,796,000	
54601	Repair & Maintenance Services		0	0	0	0
54701	Printing & Binding		0	0	0	0
54801	Promotional Activities		0	0	0	0
54901	Other Current Charges & Obligations		100	0	500	500
55101	Office Supplies		0	0	0	0
55201	Operating Supplies		0	0	0	0
55301	Road Materials & Supplies		0	0	0	0
55401	Books, Pubs, & Subs		0	0	0	0
55501	Training & Registrations		0	0	0	0
55801	Bad Debt		0	0	0	0
55901	Depreciation		0	0	0	0
	OPERATING COSTS		1,431,194	2,435,880	2,811,700	2,811,700
56101	Land		0	0	0	0
56201	Buildings		0	0	0	0
56301	Improvements Other Than Buildings		0	0	0	0
56401	Machinery & Equipment		0	0	0	0
56501	Construction in Progress		0	0	0	0
56601	Books, Publications & Library Materials		0	0	0	0
	CAPITAL OUTLAY		0	0	0	0
57101	Principal		0	0	0	0
57201	Interest		0	0	0	0
57301	Other Debt Service Costs		0	0	0	0
	DEBT SERVICE		0	0	0	0
58101	Aids to Governmental Agencies		0	0	0	0
58201	Aids to Private Organizations		0	0	0	0
58301	Other Grants and Aids		0	0	0	0
	GRANTS AND AIDS		0	0	0	0
59101	Transfers		0	0	0	0
59801	Reserves		0	0	0	0
	NON-OPERATING COSTS		0		0	0
	NOW OF ENVIRONMENT		Ŭ	ŭ	· ·	· ·
	TOTAL BUDGET	\$	1,431,194 \$	2,435,880 \$	2,811,700 \$	2,811,700
	RESOURCES					
	Internal Service Fund Revenues	\$	1,431,194 \$	2,435,880 \$	2 244 7 00 f	2 044 700
	internal Service i unu Revenues	ψ	1,401,134 Þ	۷, 4 33,000 ֆ	2,811,700 \$	2,811,700
	TOTAL REVENUES	\$	1,431,194 \$	2,435,880 \$	2,811,700 \$	2,811,700

DEPARTMENT: Management & Budget Services
DIVISION: Office of Risk Management
COST CENTER: Property Casualty Admin



ST201 Regular Saltries & Wages 0	Account	Title		Actual FY 14-15	Adopted FY 15-16	Proposed FY 16-17	Adopted FY 16-17
State Segular Salaries & Wages 0	51101	Executive Salaries	\$	0.\$	0.\$	0.\$	0
51310 Other Salaries & Wages 0			Ψ	·	•		0
State Special pay 0							0
Special pay 0							0
S2201 FicA Taxes							0
S2201 Retirement Contributions							
S2301 Life A Health Insurance 0							
S2401 Workers Compensation							
September Description De							0
PERSONNEL COSTS							0
S2201 Accounting & Auditing 0	52501		_				0
S3301 Court Reporter Services 0 0 0 0 0 0 0 0 0	53101	Professional Services		7,272	37,500	35,000	35,000
S3301 Court Reporter Services 0 0 0 0 0 0 0 0 0	53201	Accounting & Auditing					0
S3401 Other Contractual Services 0	53301			0	0	0	0
S3501 Investigations 0		·					0
Sa601 Pension Benefits							0
S4001 Travel & Per Diem							0
S4101 Communications 0							0
54201							0
54301 Utility Services							0
S4401 Renfals & Leases		5 5					
Insurance		•					
Sepair & Maintenance Services 0							
54701 Printing & Binding 0 0 0 0 54801 Promotional Activities 0 0 0 0 0 54901 Other Current Charges & Obligations 0 0 0 0 0 55101 Office Supplies 0 0 0 0 0 0 0 0 0 0 0 0 0 0 0 0 0 0 0 0 0 0 0 0 0 0 0 0 0 0 0 0 0 0 0 0 0 0 0 0 0 0 0 0 0 0 0 0 0 0 0 0 0 0 0 0 0 0 0 0 0 0 0 0 0 0 0 0 0 0 0 0 0 0 0 0 0<							
54801							0
S4901 Other Current Charges & Obligations							0
55101 Office Supplies 0							0
Se201 Operating Supplies 0							0
Social Road Materials & Supplies 0							0
South Sout							0
S5501 Training & Registrations 0 0 0 0 0 0 0 0 0		• •					0
Separation	55401	Books, Pubs, & Subs		0	0	0	0
Depreciation OPERATING COSTS 1,842,517 2,098,572 2,135,000 2,135,000	55501	Training & Registrations		0	0	0	0
Description	55801	Bad Debt		0	0	0	0
56101 Land 0 0 0 0 0 0 0 0 0 0 0 0 0 0 0 0 0 0 0 0 0 0 0 0 0 0 0 0 0 0 0 0 0 0 0 0 0 0 0 0 0 0 0 0 0 0 0 0 0 0 0 0 0 0 0 0 0 0 0 0 0 0 0 0 0 0 0 0 0 0 0 0 0 0 0 0 0 0 0 0 0 0 0 0 0 0 0 0 0 0 0 0 0 0 0 0 0 0 0 0 0 0 0 0 0<	55901	Depreciation		0	0	0	0
Second Buildings 0		OPERATING COSTS	_	1,842,517	2,098,572	2,135,000	2,135,000
Improvements Other Than Buildings							0
Machinery & Equipment		•					0
Second Construction in Progress 0							0
Section Books, Publications & Library Materials 0 0 0 0 0 0 0 0 0							0
CAPITAL OUTLAY 0 0 0 0 57101 Principal 0 0 0 0 57201 Interest 0 0 0 0 57301 Other Debt Service Costs DEBT SERVICE 0 0 0 0 58101 Aids to Governmental Agencies 0 0 0 0 58201 Aids to Private Organizations 0 0 0 0 58301 Other Grants and Aids GRANTS AND AIDS 0 0 0 0 59101 Transfers Deserves On							0
57201 Interest 0 0 0 0 0 0 0 0 0 0 0 0 0 0 0 0 0 0 0 0 0 0 0 0 0 0 0 0 0 0 0 0 0 0 0 0 0 0 0 0 0 0 0 0 0 0 0 0 0 0 0 0 0 0 0 0 0 0 0 0 0 0 0 0 0 0 0 0 0 0 0 0 0 0 0 0 0 0 0 0 0 0 0 0 0 0 0 0 0 0 0 0 0 0 0 0 0 0 0 0 0 0 0 0 <t< td=""><td>56601</td><td></td><td>_</td><td></td><td></td><td></td><td>0</td></t<>	56601		_				0
Interest 0	57101	Principal		0	0	0	0
57301 Other Debt Service Costs DEBT SERVICE 0 0 0 0 0 0 0 0 0 0 0 0 0 0 0 0 0 0 0 0 0 0 0 0 0 0 0 0 0 0 0 0 0 0 0 0 0 0 0 0 0 0 0 0 0 0 0 0 0 0 0 0 0 0 0 0 0 0 0 0 0 0 0 0 0 0 0 0 0 0 0 0 0 0 0 0 0 0 0 0 0 0 0 0 0 0 0 0 0 0 0 0 0 0 0 0 0 0 0 0 0 0 0		•					0
DEBT SERVICE 0 0 0 0 58101 Aids to Governmental Agencies 0 0 0 0 58201 Aids to Private Organizations 0 0 0 0 0 58301 Other Grants and Aids GRANTS AND AIDS 0 0 0 0 0 0 0 0 0 0 0 0 0 0 0 0 0 0 0 0 0 0 0 0 0 0 0 0 0 0 0 0 0 0 0 0 0 0 0 0 0 0 0 0 0 0 0 0 0 0 0 0 0 0 0 0 0 0 0 0 0 0 0 0 0 0 0 0 0 0 0 0 0 0 0 0 0 0							0
58201 Aids to Private Organizations 0 0 0 0 0 0 0 0 0 0 0 0 0 0 0 0 0 0 0 0 0 0 0 0 0 0 0 0 0 0 0 0 0 0 0 0 0 0 0 0 0 0 0 0 0 0 0 0 0 0 0 0 0 0 0 0 0 0 0 0 0 0 0 0 0 0 0 0 0 0 0 0 0 0 0 0 0 0 0 0 0 0 0 0 0 0 0 0 0 0 0 0 0 0 0 0 0 0 0 0 0 0 0	37301		_				0
58301 Other Grants and Aids GRANTS AND AIDS 0 0 0 0 0 0 0 0 0 0 0 0 0 0 0 0 0 0 0 0 0 0 0 0 0 0 0 0 0 0 0 0 0 0 0 0 0 0 0 0 0 0 0 0 0 0 0 0 0 0 0 0 0 0 0 0 0 0 0 0 0 0 0 0 0 0 0 0 0 0 0 0 0 0 0 0 0 0 0 0 0 0 0 0 0 0 0 0 0 0 0 0 0 0 0 0 0 0 0 0 0 0 0	58101	Aids to Governmental Agencies		0	0	0	0
GRANTS AND AIDS 0 0 0 0 59101 Transfers				0			0
59101 Transfers 0 0 0 0 0 0 0 0 0 0 0 0 0 0 0 0 0 0 0 0 0 0 0 0 0 0 0 0 0 0 0 0 0 0 0 0 0 0 0 0 0 0 0 0 0 0 0 0 0 0 0 0 0 0 0 0 0 0 0 0 0 0 0 0 0 0 0 0 0 0 0 0 0 0 0 0 0 0 0 0 0 0 0 0 0 0 0 0 0 0 0 0 0 0 0 0 0 0 0 0 0 0 0 0 <	58301		_				0
59801 Reserves NON-OPERATING COSTS 0 0 0 0 0 0 0 0 0 0 0 0 0 0 0 0 0 0 0 0 0 0 0 0 0 0 0 0 0 0 0 0 0 0 0 0 0 0 0 0 0 0 0 0 0 0 0 0 0 0 0 0 0 0 0 0 0 0 0 0 0 0 0 0 0 0 0 0 0 0 0 0 0 0 0 0 0 0 0 0 0 0 0 0 0 0 0 0 0 0 0 0 0 0 0 0 0 0 0 0 0 0 0 <	E0404			0	0	0	0
NON-OPERATING COSTS 0 0 0 0 TOTAL BUDGET \$ 1,842,517 \$ 2,098,572 \$ 2,135,000 \$ 2,135,000 RESOURCES Internal Service Fund Revenues \$ 1,842,517 \$ 2,098,572 \$ 2,135,000 \$ 2,135,000							0
TOTAL BUDGET \$ 1,842,517 \$ 2,098,572 \$ 2,135,000 \$ 2,135,000 RESOURCES Internal Service Fund Revenues \$ 1,842,517 \$ 2,098,572 \$ 2,135,000 \$ 2,135,000	59601		_				0
RESOURCES Internal Service Fund Revenues \$ 1,842,517 \$ 2,098,572 \$ 2,135,000 \$ 2,135,000		NON-OPERATING COSTS		0	0	0	0
Internal Service Fund Revenues \$ 1,842,517 \$ 2,098,572 \$ 2,135,000 \$ 2,135,000		TOTAL BUDGET	\$	1,842,517 \$	2,098,572 \$	2,135,000 \$	2,135,000
		RESOURCES					
TOTAL REVENUES \$\frac{1,842,517}{2,098,572}\$\frac{2,135,000}{2,135,000}\$\frac{2,135,000}{2,135,000}\$		Internal Service Fund Revenues	\$	1,842,517 \$	2,098,572 \$	2,135,000 \$	2,135,000
<u> </u>		TOTAL REVENUES	\$	1,842.517 \$	2,098.572 \$	2,135.000 \$	2,135,000
			*=	·,, Ψ	_,,u		_,,

FUND: Internal Service Fund DEPARTMENT: Management & Budget Services
FUNCTION: General Government DIVISION: Office of Risk Management
ACTIVITY: Finance & Administrative COST CENTER: Building Damages



51211 Regular Salaries & Wages 0	Account	_Title		Actual FY 14-15	Adopted FY 15-16	Proposed FY 16-17	Adopted FY 16-17
51211 Regular Salaries & Wages 0				_			_
51301 Other Salaries & Vages 0	51101	Executive Salaries	\$	0 \$	0\$	0 \$	0
Station Special part Special p		Regular Salaries & Wages		0		0	0
Stool Special pay		<u> </u>					0
S2201 FICA Taxies							0
S2201 Retirement Contributions 0							0
52301 Life & Health Insurance 0							0
S2401 Workers Compensation 0 0 0 0 0 0 0 0 0							0
S2501 Unemployment Compensation							0
Description Personnel Services 15,032 0 0 0 0 0 0 0 0 0							0
53201 Accounting & Audtling 0 0 0 53401 Oburt Roporter Services 0 0 0 0 53401 Oburt Roporter Services 8,777,235 513,175 515,000 515,00 53601 Pension Benefits 0 0 0 0 5401 Travel & Pro Diem 0 0 0 0 54101 Communications 0 0 0 0 0 54201 Postage & Freight 0 0 0 0 0 0 0 0 0 0 0 0 0 0 0 0 0 0 0 0 0 0 0 0 0 0 0 0 0 0 0 0 0 0 0 0 0 0 0 0 0 0 0 0 0 0 0 0 0 0 0 0 0 0 0 0 0 0 0 0							0
53301 Court Reporter Services 0 0 0 53401 Other Contractual Services 8,777,235 513,175 515,000 515,00 53601 Investigations 0 0 0 0 0 0 53601 Persion Benefits 0 0 0 0 0 0 0 0 0 0 0 0 0 0 0 0 0 0 0 0 0 0 0 0 0 0 0 0 0 0 0 0 0 0 0 0 0 0 0 0 0 0 0 0 0 0 0 0 0 0 0 0 0 0 0 0 0 0 0 0 0 0 0 0 0 0 0 0 0 0 0 0 0 0 0 0 0 0 0 0 <td< td=""><td></td><td></td><td></td><td></td><td></td><td></td><td>0</td></td<>							0
System Travel Revision System S							0
S3501 Investigations 0		•					0
53601 Pension Benefits 0 0 0 0 0 0 0 0 0					,		515,000
54001 Travel & Per Diem							0
54101 Communications							0
54201							0
Section Construction Construct							0
Insurance	54301			0	0	0	0
Separa & Maintenance Services 2,690,914 0 0 0 0 0 0 0 0 0	54401	Rentals & Leases		710,562	0	0	0
S4701 Printing & Binding 0		Insurance		0			0
54801 Promotional Activities 0 0 0 54901 Other Current Charges & Obligations 0 0 0 55201 Operating Supplies 8,901 0 0 55201 Operating Supplies 0 0 0 0 55301 Rod Materials & Supplies 0 0 0 0 0 55401 Books, Pubs, & Subs 0 0 0 0 0 0 0 0 0 0 0 0 0 0 0 0 0 0 0 0 0 0 0 0 0 0 0 0 0 0 0 0 0 0 0 0 0 0 0 0 0 0 0 0 0 0 0 0 0 0 0 0 0 0 0 0 0 0 0 0 0 0 0 0 </td <td></td> <td></td> <td></td> <td>2,690,914</td> <td></td> <td></td> <td>0</td>				2,690,914			0
S4901 Other Current Charges & Obligations 0 0 0 0 0 0 0 0 0							0
55101 Office Supplies 63,153 0 0 0 0 0 0 0 0 0							0
S5201 Operating Supplies S,901 O O O O O O O O O							0
S5301 Road Materials & Supplies 0							0
S5401 Books, Pubs, & Subs 0							0
S5501 Training & Registrations 0 0 0 0 0 0 0 0 0							0
Second							0
Description							0
Second Suildings	55901	Depreciation		0		0	0
Second Buildings		OPERATING COSTS		12,401,697	513,175	515,000	515,000
Improvements Other Than Buildings							0
56401 Machinery & Equipment 0 0 0 0 0 0 0 0 0 0 0 0 0 0 0 0 0 0 0 0 0 0 0 0 0 0 0 0 0 0 0 0 0 0 0 0 0 0 0 0 0 0 0 0 0 0 0 0 0 0 0 0 0 0 0 0 0 0 0 0 0 0 0 0 0 0 0 0 0 0 0 0 0 0 0 0 0 0 0 0 0 0 0 0 0 0 0 0 0 0 0 0 0 0 0 0 0 0 0 0 0 0 0 0 <td></td> <td><u> </u></td> <td></td> <td></td> <td></td> <td></td> <td>0</td>		<u> </u>					0
Construction in Progress 0							0
56601 Books, Publications & Library Materials CAPITAL OUTLAY 0 0 0 0 0 0 0 0 0 0 0 0 0 0 0 0 0 0 0 0 0 0 0 0 0 0 0 0 0 0 0 0 0 0 0 0 0 0 0 0 0 0 0 0 0 0 0 0 0 0 0 0 0 0 0 0 0 0 0 0 0 0 0 0 0 0 0 0 0 0 0 0 0 0 0 0 0 0 0 0 0 0 0 0 0 0 0 0 0 0 0 0 0 0 0 0 0 0 0 0 0 0							0
CAPITAL OUTLAY 0 0 0 57101 Principal 0 0 0 57201 Interest 0 0 0 57301 Other Debt Service Costs 0 0 0 58101 Aids to Governmental Agencies 0 0 0 58201 Aids to Private Organizations 0 0 0 58201 Aids to Private Organizations 0 0 0 58301 Other Grants and Aids 0 0 0 GRANTS AND AIDS 0 0 0 59101 Transfers 0 0 0 59801 Reserves 0 0 0 NON-OPERATING COSTS 0 0 0 TOTAL BUDGET \$ 12,401,697 \$ 513,175 \$ 515,000 \$ 515,00 RESOURCES Internal Service Fund Revenues \$ 12,401,697 \$ 513,175 515,000 \$ 515,000							0
57201 Interest 0 0 0 57301 Other Debt Service Costs 0 0 0 DEBT SERVICE 0 0 0 58101 Aids to Governmental Agencies 0 0 0 58201 Aids to Private Organizations 0 0 0 58301 Other Grants and Aids 0 0 0 GRANTS AND AIDS 0 0 0 59101 Transfers 0 0 0 59801 Reserves 0 0 0 NON-OPERATING COSTS 0 0 0 TOTAL BUDGET \$ 12,401,697 \$ 513,175 515,000 \$ 515,000 RESOURCES Internal Service Fund Revenues \$ 12,401,697 \$ 513,175 515,000 \$ 515,000	00001	· · · · · · · · · · · · · · · · · · ·	_				0
57201 Interest 0 0 0 57301 Other Debt Service Costs 0 0 0 DEBT SERVICE 0 0 0 58101 Aids to Governmental Agencies 0 0 0 58201 Aids to Private Organizations 0 0 0 58301 Other Grants and Aids 0 0 0 GRANTS AND AIDS 0 0 0 59101 Transfers 0 0 0 59801 Reserves 0 0 0 NON-OPERATING COSTS 0 0 0 TOTAL BUDGET \$ 12,401,697 \$ 513,175 515,000 \$ 515,000 RESOURCES Internal Service Fund Revenues \$ 12,401,697 \$ 513,175 515,000 \$ 515,000	57101	Principal		0	0	0	0
57301 Other Debt Service Costs DEBT SERVICE 0 0 0 58101 Aids to Governmental Agencies 0 0 0 58201 Aids to Private Organizations 0 0 0 58301 Other Grants and Aids GRANTS AND AIDS 0 0 0 59101 Transfers 0 0 0 59801 Reserves O O O O O O O O O O O O O O O O O O O		·					0
DEBT SERVICE 0 0 0 58101 Aids to Governmental Agencies 0 0 0 58201 Aids to Private Organizations 0 0 0 58301 Other Grants and Aids GRANTS AND AIDS 0 0 0 59101 Transfers 0 0 0 59801 Reserves 0 0 0 NON-OPERATING COSTS 0 0 0 TOTAL BUDGET \$ 12,401,697 \$ 513,175 \$ 515,000 \$ 515,00 RESOURCES Internal Service Fund Revenues \$ 12,401,697 \$ 513,175 \$ 515,000 \$ 515,00							0
58201 Aids to Private Organizations 0 0 0 0 58301 Other Grants and Aids GRANTS AND AIDS 0 0 0 0 59101 Transfers 0 0 0 0 59801 Reserves NON-OPERATING COSTS 0 0 0 0 TOTAL BUDGET \$ 12,401,697 \$ 513,175 \$ 515,000 \$ 515,000 \$ 515,000 \$ 515,000 \$ 515,000 \$ 515,000 \$ 515,000 \$ 515,000 \$ 515,000 \$ 515,000 \$ 515,000 \$ 515,000 \$ 515,000 \$ 515,000 \$ 515,000 \$ 515,000 \$ 515,000 \$ 515,000 \$ 515,000 \$ 515,000 \$ 515,000 \$ 515,000 \$ 515,000 \$ 515,000 \$ 515,000 \$ 515,000 \$ 515,000 \$ 515,000 \$ 515,000 \$ 515,000 \$ 515,000 \$ 515,000 \$ 515,000 \$ 515,000 \$ 515,000 \$ 515,000 \$ 515,000 \$ 515,000 \$ 515,000 \$ 515,000 \$ 515,000 \$ 515,000 \$ 515,000 \$ 515,000 \$ 515,000 \$ 515,000 \$ 515,000 \$ 515,000 \$ 515,000 \$ 515,000 \$ 515,000 \$ 515,000 \$ 51		DEBT SERVICE					0
58201 Aids to Private Organizations 0 0 0 0 58301 Other Grants and Aids GRANTS AND AIDS 0 0 0 0 59101 Transfers 0 0 0 0 59801 Reserves NON-OPERATING COSTS 0 0 0 0 TOTAL BUDGET \$ 12,401,697 \$ 513,175 \$ 515,000 \$ 515,000 \$ 515,000 \$ 515,000 \$ 515,000 \$ 515,000 \$ 515,000 \$ 515,000 \$ 515,000 \$ 515,000 \$ 515,000 \$ 515,000 \$ 515,000 \$ 515,000 \$ 515,000 \$ 515,000 \$ 515,000 \$ 515,000 \$ 515,000 \$ 515,000 \$ 515,000 \$ 515,000 \$ 515,000 \$ 515,000 \$ 515,000 \$ 515,000 \$ 515,000 \$ 515,000 \$ 515,000 \$ 515,000 \$ 515,000 \$ 515,000 \$ 515,000 \$ 515,000 \$ 515,000 \$ 515,000 \$ 515,000 \$ 515,000 \$ 515,000 \$ 515,000 \$ 515,000 \$ 515,000 \$ 515,000 \$ 515,000 \$ 515,000 \$ 515,000 \$ 515,000 \$ 515,000 \$ 515,000 \$ 515,000 \$ 515,000 \$ 515,000 \$ 51	58101	Aids to Governmental Agencies		0	0	0	0
GRANTS AND AIDS 0 0 0 59101 Transfers 0 0 0 Reserves 0 0 0 NON-OPERATING COSTS TOTAL BUDGET RESOURCES Internal Service Fund Revenues 0 12,401,697 \$ 513,175 \$ 515,000 \$ 515,000		•			0	0	0
59101 Transfers 0 0 0 59801 Reserves 0 0 0 NON-OPERATING COSTS 0 0 0 TOTAL BUDGET \$ 12,401,697 \$ 513,175 \$ 515,000 \$ 515,000 RESOURCES Internal Service Fund Revenues \$ 12,401,697 \$ 513,175 \$ 515,000 \$ 515,000	58301	Other Grants and Aids		0	0	0	0
59801 Reserves NON-OPERATING COSTS 0 0 0 0 TOTAL BUDGET \$ 12,401,697 \$ 513,175 \$ 515,000 \$ 515,000 RESOURCES Internal Service Fund Revenues \$ 12,401,697 \$ 513,175 \$ 515,000 \$ 515,000		GRANTS AND AIDS		0	0	0	0
NON-OPERATING COSTS 0 0 0 TOTAL BUDGET \$ 12,401,697 \$ 513,175 \$ 515,000 \$ 515,000 RESOURCES Internal Service Fund Revenues \$ 12,401,697 \$ 513,175 \$ 515,000 \$ 515,000	59101	Transfers		0	0	0	0
TOTAL BUDGET \$ 12,401,697 \$ 513,175 \$ 515,000 \$ 515,000 \$ 515,000 \$ 12,401,697 \$ 513,175 \$ 515,000 \$ 515,000 \$ 515,000 \$ 515,000 \$ 515,000 \$ 515,000 \$ 515,000 \$ 515,000 \$ 515,000 \$ 515,000 \$ 515,000 \$ 515,000 \$ 515,000 \$ 515,000 \$ 515,000 \$ 515,000 \$ 515,000 \$ 515,000 \$ 515,000 \$ 515,000 \$ 515,000 \$ 515,000 \$ 515,000 \$ 515,000 \$ 515,000 \$ 515,000 \$ 515,000 \$ 515,000 \$ 515,000 \$ 515,000 \$ 515,000 \$ 515,000 \$ 515,000 \$ 515,000 \$ 515,000 \$ 515,000 \$ 515,000 \$ 515,000 \$ 515,000 \$ 515,000 \$ 515,000 \$ 515,000 \$ 515,000 \$ 515,000 \$ 515,000 \$ 515,000 \$ 515,000 \$ 515,000 \$ 515,000 \$ 515,000 \$ 515,000 \$ 515,000 \$ 515,000 \$ 515,000 \$ 515,000 \$ 515,000 \$ 515,000 \$ 515,000 \$ 515,000 \$ 515,000 \$ 515,000 \$ 515,000 \$ 515,000 \$ 515,000 \$ 515,000 \$ 515,000 \$ 515,000 \$ 515,000 \$ 515,000 \$ 515,000 \$ 515,000 \$ 515,000 \$ 515,000 \$ 515,000 \$ 515,000 \$ 515,000 \$ 515,000 \$ 515,000 \$ 515,000 \$ 515,000 \$ 515,000 \$ 515,000 \$ 515,000 \$ 515,000 \$ 515,000 \$ 515,000 \$ 515,000 \$ 515,000 \$ 515,000 \$ 515,000 \$ 515,000 \$ 515,000 \$ 515,000 \$ 515,000 \$ 515,000 \$ 515,000 \$ 515,000 \$ 515,000 \$ 515,000 \$ 515,000 \$ 515,000 \$ 515,000 \$ 515,000 \$ 515,000 \$ 515,000 \$ 515,000 \$ 515,000 \$ 515,000 \$ 515,000 \$ 515,000 \$ 515,000 \$ 515,000 \$ 515,000 \$ 515,000 \$ 515,000 \$ 515,000 \$ 515,000 \$ 515,000 \$ 515,000 \$ 515,000 \$ 515,000 \$ 515,000 \$ 515,000 \$ 515,000 \$ 515,000 \$ 515,000 \$ 515,000 \$ 515,000 \$ 515,000 \$ 515,000 \$ 515,000 \$ 515,000 \$ 515,000 \$ 515,000 \$ 515,000 \$ 515,000 \$ 515,000 \$ 515,000 \$ 515,000 \$ 515,000 \$ 515,000 \$ 515,000 \$ 515,000 \$ 515,000 \$ 515,000 \$ 515,000 \$ 515,000 \$ 515,000 \$ 515,000 \$ 515,000 \$ 515,000 \$ 515,000 \$ 515,000 \$ 515,000 \$ 515,000 \$ 515,000 \$ 515,000 \$ 515,000 \$ 515,000 \$ 515,000 \$ 515,000 \$ 515,000 \$ 515,000 \$ 515,000 \$ 515,000 \$ 515,000 \$ 515,000 \$ 515,000 \$ 515,000 \$ 515,000 \$ 515,000 \$ 515,000 \$ 515,000 \$ 515,000 \$ 515,000 \$ 515,000 \$ 515,000 \$ 515,000 \$ 515,000 \$ 515,000 \$ 515,000 \$ 515,000 \$ 515,000 \$ 515,000 \$ 515,000 \$ 515,000 \$ 515,000 \$ 515,000 \$ 515,000 \$ 515,000 \$ 515,000 \$ 515,000 \$ 515,000 \$ 515,000 \$ 515,000 \$ 515,0	59801		_	0			0
RESOURCES Internal Service Fund Revenues \$ 12,401,697 \$ 513,175 \$ 515,000 \$ 515,000		NON-OPERATING COSTS		0	0	0	0
Internal Service Fund Revenues \$ 12,401,697 \$ 513,175 \$ 515,000 \$ 515,000		TOTAL BUDGET	\$	12,401,697 \$	513,175 \$	515,000 \$	515,000
Internal Service Fund Revenues \$ 12,401,697 \$ 513,175 \$ 515,000 \$ 515,000		DESCRIBCES					
TOTAL REVENUES \$ 12,401,697 \$ 513,175 \$ 515,000 \$ 515,000		Internal Service Fund Revenues	\$	12,401,697 \$	513,175\$	515,000 \$	515,000
		TOTAL REVENUES	\$	12,401,697 \$	513,175 \$	515,000 \$	515,000

COST CENTER: Auto Damages

DEPARTMENT: Management & Budget Services
DIVISION: Office of Risk Management



Account	Title		Actual FY 14-15		Adopted FY 15-16	Proposed FY 16-17	Adopted FY 16-17
51101	Executive Salaries	\$	0	\$	0\$	0 \$	0
51201	Regular Salaries & Wages	Ψ	0	Ψ	0	0	0
51301	Other Salaries & Wages		0		0	Ö	0
51401	Overtime		0		0	0	0
51501	Special pay		0		0	0	0
52101	FICA Taxes		0		0	Ö	0
52201	Retirement Contributions		0		0	0	0
52301	Life & Health Insurance		0		0	0	0
52401	Workers' Compensation		0		0	0	0
52501	Unemployment Compensation		0		0	0	0
	PERSONNEL COSTS	_	0	_	0	0	0
53101	Professional Services		0		0	0	0
53201	Accounting & Auditing		0		0	0	0
53301	Court Reporter Services		0		0	0	0
53401	Other Contractual Services		449,253		324,000	335,000	335,000
53501	Investigations		0		0	0	0
53601	Pension Benefits		0		0	0	0
54001	Travel & Per Diem		0		0	0	0
54101	Communications		0		0	0	0
54201	Postage & Freight		0		0 0	0 0	0
54301	Utility Services Rentals & Leases				6,000	4,000	0 4,000
54401 54501	Insurance		2,794 0		0,000	4,000	4,000
54601	Repair & Maintenance Services		0		0	0	0
54701	Printing & Binding		0		0	0	0
54801	Promotional Activities		0		0	0	0
54901	Other Current Charges & Obligations		0		0	0	0
55101	Office Supplies		0		0	Ö	0
55201	Operating Supplies		0		0	0	0
55301	Road Materials & Supplies		0		0	0	0
55401	Books, Pubs, & Subs		0		0	0	0
55501	Training & Registrations		0		0	0	0
55801	Bad Debt		0		0	0	0
55901	Depreciation		0		0	0	0
	OPERATING COSTS	_	452,047		330,000	339,000	339,000
56101	Land		0		0	0	0
56201	Buildings		0		0	0	0
56301	Improvements Other Than Buildings		0		0	0	0
56401	Machinery & Equipment		0		0	0	0
56501	Construction in Progress Books, Publications & Library Materials		0		0 0	0 0	0
56601	CAPITAL OUTLAY	_	0	_	0 -	0 -	0
57101	Principal		0		0	0	0
57201	Interest		0		0	0	0
57301	Other Debt Service Costs		0		0	0	0
	DEBT SERVICE	_	0		0	0	0
58101	Aids to Governmental Agencies		0		0	0	0
58201	Aids to Private Organizations		0		0	0	0
58301	Other Grants and Aids		0		0	0	0
-	GRANTS AND AIDS	_	0	_	0	0	0
59101	Transfers		0		0	0	0
59801	Reserves		0		0	0	0
39001	NON-OPERATING COSTS	_	0	_		0 -	0
	NON-OF ENATING GOOTS		O		O	O	O
	TOTAL BUDGET	\$_	452,047	\$_	330,000 \$	339,000 \$	339,000
	RESOURCES						
	Internal Service Fund Revenues	\$	452,047	\$	330,000 \$	339,000 \$	339,000
		. —					
	TOTAL REVENUES	\$ <u></u>	452,047	\$_	330,000 \$	339,000 \$	339,000

DEPARTMENT: Management & Budget Services
DIVISION: Safety and Loss Control
COST CENTER: Safety and Loss Control Admin



Account	Title		Actual FY 14-15	Adopted FY 15-16	Proposed FY 16-17	Adopted FY 16-17
E1101	Executive Selevice	\$	0 \$	0 \$	0 \$	0
51101 51201	Executive Salaries	Φ	0	0	0	0
51201	Regular Salaries & Wages Other Salaries & Wages		0	0	0	0
51401	Overtime		0	0	0	0
51501	Special pay		0	0	0	0
52101	FICA Taxes		0	0	0	0
52201	Retirement Contributions		0	0	0	0
52301	Life & Health Insurance		0	0	0	0
52401	Workers' Compensation		0	0	0	0
52501	Unemployment Compensation		0	0	0	0
32301	PERSONNEL COSTS	-	0	0	0	0
53101	Professional Services		16,528	22,000	22,000	22,000
53201	Accounting & Auditing		0	0	0	0
53301	Court Reporter Services		0	0	0	0
53401	Other Contractual Services		0	0	0	0
53501	Investigations		0	0	0	0
53601	Pension Benefits		0	0	0	0
54001	Travel & Per Diem		0	0	0	0
54101	Communications		2,697	3,000	3,000	3,000
54201	Postage & Freight		0	0	0	0
54301	Utility Services		0	0	0	0
54401	Rentals & Leases		0	0	0	0
54501	Insurance		0	0	0	0
54601	Repair & Maintenance Services		1,543	3,500	3,500	3,500
54701	Printing & Binding		1,000	2,000	2,000	2,000
54801	Promotional Activities		0	0	0	0
54901	Other Current Charges & Obligations		11,552	13,000	13,000	13,000
54931	Host Ordinance Items		659	0	0	0
55101	Office Supplies		2,023	2,500	2,500	2,500
55201	Operating Supplies		7,291	9,000	9,000	9,000
55301	Road Materials & Supplies		0	0	0	0
55401	Books, Pubs, & Subs		621	2,000	2,000	2,000
55501	Training & Registrations		1,629	3,000	3,000	3,000
55801	Bad Debt		0	0	0	0
55901	Depreciation	_	0	0	0	0
	OPERATING COSTS		45,543	60,000	60,000	60,000
56101	Land		0	0	0	0
56201	Buildings		0	0	0	0
56301	Improvements Other Than Buildings		0	0	0	0
56401	Machinery & Equipment		0	0	0	0
56501	Construction in Progress		0	0	0	0
56601	Books, Publications & Library Materials	_	0	0	0	0
	CAPITAL OUTLAY		0	0	0	0
57101	Principal		0	0	0	0
57201	Interest		0	0	0	0
57301	Other Debt Service Costs	_	0	0	0	0
	DEBT SERVICE		0	0	0	0
58101	Aids to Governmental Agencies		0	0	0	0
58201	Aids to Private Organizations		0	0	0	0
58301	Other Grants and Aids		0	0	0	0
	GRANTS AND AIDS	_	0	0	0	0
59101	Transfers		0	0	0	0
59801	Reserves	_	0	0	0	0
	NON-OPERATING COSTS		0	0	0	0
	TOTAL BUDGET	\$	45,543 \$	60,000 \$	60,000 \$	60,000
		· =	··	··	···	<u> </u>
	RESOURCES					
	Internal Service Fund Revenues	\$	45,543 \$	60,000 \$	60,000 \$	60,000
	TOTAL REVENUES	\$_	45,543 \$	60,000 \$	60,000 \$	60,000
		Ψ=	10,040 ψ	Ψ	υσ,σσσ ψ	55,000

FUND: General Government ACTIVITY: Finance & Administrative DEPARTMENT: Management & Budget Services
DIVISION: Office of Purchasing
COST CENTER: Administration



Account	Title		Actual FY 14-15	Adopted FY 15-16	Proposed FY 16-17	Adopted FY 16-17
51101	Executive Salaries	\$	0 \$	0 \$	0 \$	0
51201	Regular Salaries & Wages		417,694	409,671	361,648	361,648
51301	Other Salaries & Wages		0	0	0	0
51401	Overtime		0	0	0	0
51501	Special Pay		0	0	0	0
52101 52201	FICA Taxes Retirement Contributions		29,825 38,506	31,340 32,252	27,665 33,661	27,665 33,661
52301	Life & Health Insurance		91,197	72,000	63,000	63,000
52401	Workers' Compensation		1,143	1,027	914	914
52501	Unemployment Compensation		0	0	0	0
	PERSONNEL COSTS		578,365	546,290	486,888	486,888
53101	Professional Services		0	0	0	0
53201	Accounting & Auditing		0	0	0	0
53301	Court Reporter Services		0	0	0	0
53401	Other Contractual Services		0	0	0	0
53501	Investigations		0	0	0	0
53601 54001	Pension Benefits Travel & Per Diem		0	0	0	0
			956	1,500	1,500	1,500
54101 54201	Communications		66	500 3,000	500	500
54201 54301	Postage & Freight Utility Services		2,144 0	3,000	3,000 0	3,000 0
54401	Rentals & Leases		977	2,000	2,000	2,000
54501	Insurance		0	2,000	2,000	2,000
54601	Repair & Maintenance Services		7,434	6,500	6,500	6,500
54701	Printing & Binding		342	1,500	1,500	1,500
54801	Promotional Activities		0	0	0	0
54901	Other Current Charges & Obligations		13.917	27,000	27,000	27,000
54931	Host Ordinance		190	0	0	0
55101	Office Supplies		5,006	7,500	7,500	7,500
55201	Operating Supplies		1,411	1,500	1,500	1,500
55301	Road Materials & Supplies		0	0	0	0
55401	Books, Publications, Subscriptions & Memberships		1,809	3,500	3,500	3,500
55501	Training & Registrations		0	3,000	3,000	3,000
55801	Bad Debt		0	0	0	0
55901	Depreciation	_	0	0	0	0
	OPERATING COSTS		34,252	57,500	57,500	57,500
56101	Land		0	0	0	0
56201	Buildings		0	0	0	0
56301	Improvements Other Than Buildings		0	0	0	0
56401	Machinery & Equipment		0	0	0	0
56501	Construction in Progress		0	0	0	0
56601	Books, Publications & Library Materials	_	0	0	0	0
	CAPITAL OUTLAY		0	0	0	0
57101	Principal		0	0	0	0
57201	Interest		0	0	0	0
57301	Other Debt Service Costs		0	0	0	0
	DEBT SERVICE		0	0	0	0
58101	Aids to Governmental Agencies		0	0	0	0
58201	Aids to Private Organizations		0	0	0	0
58301	Other Grants and Aids		0	0	0	0
	GRANTS AND AIDS		0	0	0	0
59101	Transfers		0	0	0	0
59801	Reserves		0	0	0	0
	NON-OPERATING COSTS		0	0	0	0
	TOTAL BUDGET	\$	612,617 \$	603,790 \$	544,388 \$	544,388
		Ψ=	<u> </u>	300,730 \$	υττ,υου φ	U-1,000
	RESOURCES					
	General Fund Revenues	\$	612,617 \$	603,790 \$	544,388 \$	544,388
		_				
	TOTAL REVENUES	\$_	612,617 \$	603,790 \$	544,388 \$	544,388



LIBRARY SERVICES DEPARTMENT



DEPARTMENT: LIBRARY SERVICES



MISSION STATEMENT

To provide efficient, responsive services that enhance the quality of life, meet common needs and promote a safe and healthy community.

OBJECTIVES

- <u>Fiscal Responsibility</u> Provide the most efficient and effective budget strategies while maintaining a vast array of personal, educational, and professional material for the citizens of Escambia County. Continue to capitalize on alternative revenue sources such as grants, book sales, etc.
- <u>Customer Service</u> Explore ways to be a more functional, effective, transparent, and efficient organization, as well as stewards of tax payer dollars. Continue to become more citizen centric, and focus on providing the best possible service to the residents of Escambia County.
- <u>Marketing and Promotion</u> Expand centralized marketing, outreach, and programming strategies to ensure the Library's ability to achieve strategic goals of the 2013-2018 Strategic Plan of the West Florida Public Library System.
- <u>Lifelong Learning</u> Partner with local groups and businesses to increase awareness of library resources and activities for all age groups. Highlight literary pursuits and support access to new technology.

GOAL

The goal of the West Florida Public Library System is to be a destination which serves as a civic space encompassing the roles of a public library, cultural center and a community gathering spot. The library exists to be an essential community institution serving both individual and societal needs while promoting the development of self-confident, and literate citizens through the provision of open access to informational resources. It is a safe friendly place where people can connect socially and intellectually, allowing people of all ages, backgrounds and lifestyles to live more fulfilled and productive lives.

To this end, the West Florida Public Library System will work to achieve the specific goals outlined in the 2013-2018 Strategic Plan developed by the Blue Ribbon Task Force, the residents of Escambia County, library staff, and approved by the West Florida Public Library Board of Governance and the BOCC.

PERFORMANCE MEASURES

Performance Measures	FY 2014-15 Actual	FY 2015-16 Estimate	FY 2016-17 Estimate
# of total Library Facility Visits	607,150	620,000	659,000
# of total Library Website Visits	353,674	440,000	500,000
# of total Public Computer Usages	114,510	85,000*	100,000*
# of New Library Cards Issued	2,948	9,000	10,000

^{*}A one-dollar fee is charged, enacted 2015, for computer use if patron is not a library card holder.

STATUTORY RESPONSIBILITIES

Title XVIII Chapter 257 Public Libraries and State Archives.

ADVISORY BOARD

The West Florida Public Library Board of Governance (Board) was established by Escambia County Resolution R2013-17, adopted by the Board of County Commissioners (BCC) on January 22, 2013, to create a permanent Board to oversee the management of the West Florida Public Library System and make recommendations to the BCC regarding the annual budget and to serve a public purpose by assisting the County with developing and maintaining an effective and efficient library system. The Board shall be composed of five voting members. All members of the Board shall be electors of Escambia County. The BCC shall appoint three members, the Pensacola City Council shall appoint one member to the Board, and the Mayor of Pensacola shall appoint one member to the Board.

DEPARTMENT: LIBRARY SERVICES



BENCHMARKING

Benchmark Data	Leon County	Escambia County	Benchmark
# of Individuals Registered Users (% of total Population)	61%	14%	52%
Average Circulations per Library Card Holder	7.34	17	10

Benchmark Sources: Average FY 2012-2013 Florida Public Library Statistics. Division of Library & Information Services.

SIGNIFICANT CHANGES FOR FY 2016-2017

- Implementations of computer sign-in and print management systems to improve user experience and efficiency of library operations. Installation of leading edge technology.
- Completion of the downtown Main Library café to create an engaging community gathering space. Enhanced effort to implement VPK child readiness skills into the youth programming.
- Incorporate popular downloadable eBooks into our collection to satisfy patrons reading interests and needs. Increase library presence through community center resources expansion and greater outreach interactions.

	STAFFING A	LLOCATION			
Position Classification	Pay <u>Grade</u>	2014-15 <u>Authorized</u>	2015-16 Authorized	2016-17 Adopted	
<u>Library Operations</u>					
Accounting Technician Administrative Assistant Administrative Officer Administrative Officer I Clerk I Clerk II Clerk III Customer Service Technician Director's Aide Librarian Librarian Librarian (part-time) Library Administrator Library Clerical Assistant (part-time) Library Computer Technician Library Custodian (part-time) Library Director Library Information Specialist Library Manager Library Technical Specialist (Courier) Library Technician Senior Administrative Officer I Senior Administrative Officer II Senior Librarian Senior Librarian	B21 B22 GE07 GE11 GE01 GE02 GE03 A13 B32 B23 GE15 B23 GE15 CUC05 GE01 GE07 GE01 E82 GE15 D61 CUC03 GE03 GE03 GE09 GE13 GE17 GE19 B32	0 1 1 3 21 2 6 0 0 8 0 4 1 7 1 1 0 0 0 1 1 1 1 4 1 1 8 0	0 0 1 3 20 2 3 3 1 0 8 0 4 0 7 2 1 1 1 1 0 1 1 1 1 1 1 1 1 1 1 1 1 1 1	1 0 1 3 20 2 2 3 1 8 0 4 0 0 7 1 0 1 2 1 0 1 4 1 0 1 1 0 1 1 0	
TOTAL		72	73	73	





	STAFFING A	LLOCATION		
Position Classification	Pay <u>Grade</u>	2014-15 Authorized	2015-16 Authorized	2016-17 <u>Adopted</u>
<u>Library/Information Resources</u>				
Information Technology Technician Library Help Desk Technician I Network System Engineer I	B22 GE11 GE15	0 1 1	1 0 1	1 0 1
TOTAL		2	2	2
Library/Maintenance				
Maintenance Technician Maintenance Technician	A13 B22	2 0	0 2	0 2
TOTAL		2	2	2
Library/Public Information				
Public Information Specialist	B22	1	0	0
TOTAL		1	0	0
TOTAL DEPARTMENT		77	77	77

FUND: Library
FUNCTION: General Government
ACTIVITY: Finance & Administrative

DEPARTMENT: Library Services
DIVISION: Library Services
COST CENTER: Operations



Account	Title		Actual FY 14-15	Adopted FY 15-16	Proposed FY 16-17	Adopted FY 16-17
51101	Executive Salaries	\$	0 \$	0 \$	0 \$	0
51201	Regular Salaries & Wages		1,932,691	2,217,120	2,255,163	2,255,163
51301	Other Salaries & Wages		0	0	0	0
51401	Overtime		0	0	0	0
51501	Special pay		0	0	4,800	4,800
52101	FICA Taxes		142,592	169,614	172,892	172,892
52201 52301	Retirement Contributions Life & Health Insurance		144,366 378,774	163,737 549,000	189,816 558,000	189,816 558,000
52401	Workers' Compensation		6,083	5,551	5,713	5,713
52501	Unemployment Compensation		0,000	0,001	0,7 10	0,710
	PERSONNEL COSTS		2,604,506	3,105,022	3,186,384	3,186,384
53101	Professional Services		8,150	0	0	0
53201	Accounting & Auditing		0	0	0	0
53301	Court Reporter Services		0	0	0	0
53401	Other Contractual Services		525,417	487,252	533,859	533,859
53501	Investigations		0	0	0	0
53601	Pension Benefits		7 204	0	0	0
54001 54101	Travel & Per Diem Communications		7,284 439	1,400 245	14,000 750	14,000 750
54201	Postage & Freight		5,812	12,500	7,000	7,000
54301	Utility Services		11,634	2,000	12,000	12,000
54401	Rentals & Leases		24,589	2,000	25,000	25.000
54501	Insurance		1,955	2,168	2,149	2,149
54601	Repair & Maintenance Services		10,234	18,700	12,000	12,000
54701	Printing & Binding		9,225	6,800	10,000	10,000
54801	Promotional Activities		4,085	500	6,000	6,000
54901	Other Current Charges & Obligations		263,686	271,016	281,329	281,329
54931	Host Ordinance		1,520	0	1,500	1,500
55101	Office Supplies		26,994	26,100	29,000	29,000
55201	Operating Supplies		74,840	31,000	75,000	75,000
55301	Road Materials & Supplies		0	0	0	0
55401	Books, Publications, Subscriptions & Memberships		110,299	170,825	160,000	160,000
55501	Training & Registrations		800	13,600	2,000	2,000
55801	Bad Debt		0 0	0	0 0	0
55901	Depreciation OPERATING COSTS	_	1,086,963	1,044,106	1,171,587	0 1,171,587
=0.40.4						
56101	Land		0	0	0	0
56201	Buildings		0 0	0 0	0 0	0
56301 56401	Improvements Other Than Buildings Machinery & Equipment		8,508	0	0	0
56501	Construction in Progress		0,500	0	0	0
56601	Books, Publications & Library Materials		544,249	235,993	398,825	423,044
56801	Intangible Assets		0	0	0	0
	CAPITAL OUTLAY		552,757	235,993	398,825	423,044
57101	Principal		0	0	0	0
57201	Interest		0	0	0	0
57301	Other Debt Service Costs		0	0	0	0
	DEBT SERVICE		0	0	0	0
58101	Aids to Governmental Agencies		0	0	0	0
58201	Aids to Private Organizations		0	0	Ő	0
58301	Other Grants and Aids		0	0	0	0
	GRANTS AND AIDS	_	0	0	0	0
59101	Transfers		0	0	0	0
59801	Reserves		0	146,008	0	0
	NON-OPERATING COSTS		0	146,008	0	0
	TOTAL BUDGET	\$ <u></u>	4,244,226 \$	4,531,129 \$	4,756,796 \$	4,781,015
	RESOURCES					
	Library Fund Revenues	\$	4,244,226\$	4,531,129\$	4,756,796\$	4,781,015
	TOTAL REVENUES	<u> </u>	4,244,226 \$	4,531,129\$	4,756,796 \$	4,781,015
	TO THE NEVEROLO	Ψ_		4,001,123 \$	4,130,130 \$	7,101,013

FUND: Library DEPARTMENT: Library Services FUNCTION: General Government DIVISION: Library Services ACTIVITY: Finance & Administrative COST CENTER: Maintenance



Account	Title		Actual FY 14-15	Adopted FY 15-16	Proposed FY 16-17	Adopted FY 16-17
51101	Executive Salaries	\$	0 \$	0\$	0 \$	0
51201	Regular Salaries & Wages	•	47,994	62,300	64,186	64,186
51301	Other Salaries & Wages		0	0	0	0
51401	Overtime		139	1,000	1,000	1,000
51501	Special pay		0	0	0	0
52101	FICA Taxes		3,329	4,843	4,987	4,987
52201	Retirement Contributions		3,530	4,595	4,901	4,901
52301	Life & Health Insurance		19,802	18,000	18,000	18,000
52401 52501	Workers' Compensation Unemployment Compensation		2,529 0	3,217 0	3,463 0	3,463
32301	PERSONNEL COSTS	-	77,323	93,955	96,537	96,537
53101	Professional Services		0	0	0	0
53201	Accounting & Auditing		0	0	0	0
53301	Court Reporter Services		0	0	0	0
53401	Other Contractual Services		16,358	19,400	14,685	14,685
53501	Investigations		0	0	0	0
53601	Pension Benefits		0	0	0	0
54001	Travel & Per Diem		0	0	0	0
54101	Communications		454	500	504	504
54201 54301	Postage & Freight		67 190,961	0 190,000	0 202,538	0
54401	Utility Services Rentals & Leases		276	450	202,536 416	202,538 416
54501	Insurance		0	2,000	2,000	2,000
54601	Repair & Maintenance Services		36,513	47,500	53,000	53,000
54701	Printing & Binding		0	0	0	0
54801	Promotional Activities		Ő	0	0	0
54901	Other Current Charges & Obligations		150	330	330	330
54931	Host Ordinance		0	0	0	0
55101	Office Supplies		0	0	0	0
55201	Operating Supplies		4,773	10,100	10,750	10,750
55301	Road Materials & Supplies		0	0	0	0
55401	Books, Publications, Subscriptions & Memberships		0	0	0	0
55501	Training & Registrations		0	0	0	0
55801	Bad Debt		0	0	0	0
55901	Depreciation OPERATING COSTS	-	<u>0</u> 249,552	<u>0</u> 270,280	<u>0</u> 	284,223
	or Environce decree		210,002	270,200	201,220	201,220
56101	Land		0	0	0	0
56201	Buildings		0	0	0	0
56301	Improvements Other Than Buildings		0	0	0	0
56401 56501	Machinery & Equipment		0 0	0	0 0	0
56601	Construction in Progress Books, Publications & Library Materials		0	0	0	0
56801	Intangible Assets		0	0	0	0
30001	CAPITAL OUTLAY	-	0 -			0
	Principal		0	0	0	0
57201	Interest		0	0	0	0
57301		-	0		0	0
	DEBT SERVICE		U	U	U	U
58101	Aids to Governmental Agencies		0	0	0	0
58201	Aids to Private Organizations		0	0	0	0
58301	Other Grants and Aids		0	0	0	0
	GRANTS AND AIDS	-	0	0	0	0
59101	Transfers		0	0	0	0
59801	Reserves		0	0	0	0
	NON-OPERATING COSTS	-	0	0	0	0
	TOTAL BUDGET	\$	326,875 \$	364,235 \$	380,760 \$	380,760
	RESOURCES					
	Library Fund Revenues	\$	326,875 \$	364,235 \$	380,760 \$	380,760
	TOTAL REVENUES	\$	326,875 \$	364,235 \$	380,760 \$	380,760
		Ψ.		Ψ	Ψ	200,. 00

FUND: Library
FUNCTION: General Government
ACTIVITY: Finance & Administrative

DEPARTMENT: Library Services
DIVISION: Library Services
COST CENTER: Information Systems



Account	Title		Actual FY 14-15	Adopted FY 15-16	Proposed FY 16-17	Adopted FY 16-17
54404	Function Calaria	c	0 \$	0\$	0\$	0
51101 51201	Executive Salaries Regular Salaries & Wages	\$	89,483	91,781	95,686	95,686
51301	Other Salaries & Wages		09,403	0	95,000	95,000
51401	Overtime		0	0	0	0
51501	Special pay		0	0	0	0
52101	FICA Taxes		6,729	7,021	7,320	7,320
52201	Retirement Contributions		6,564	6,664	7,195	7,195
52301	Life & Health Insurance		7,382	18,000	18,000	18,000
52401	Workers' Compensation		227	230	242	242
52501	Unemployment Compensation		0	0	0	0
	PERSONNEL COSTS	_	110,384	123,696	128,443	128,443
53101	Professional Services		0	0	0	0
53201	Accounting & Auditing		0	0	0	0
53301	Court Reporter Services		0	0	0	0
53401	Other Contractual Services		0	10,000	7,500	7,500
53501	Investigations		0	0 0	0 0	0
53601 54001	Pension Benefits Travel & Per Diem				3,500	
54101	Communications		1,729 67,998	2,000 86,000	86,000	3,500 86,000
54201	Postage & Freight		07,990	0	0	00,000
54301	Utility Services		0	0	0	0
54401	Rentals & Leases		0	0	0	0
54501	Insurance		0	0	0	0
54601	Repair & Maintenance Services		40,380	81,000	70,000	70,000
54701	Printing & Binding		0	0	0	0
54801	Promotional Activities		0	0	0	0
54901	Other Current Charges & Obligations		0	0	0	0
54931	Host Ordinance		0	0	0	0
55101	Office Supplies		2,716	1,000	1,000	1,000
55201	Operating Supplies		18,948	31,000	25,000	25,000
55301	Road Materials & Supplies		0	0	0	0
55401	Books, Publications, Subscriptions & Memberships		240	0	1,000	1,000
55501	Training & Registrations		319	2,000	4,000	4,000
55801	Bad Debt		0	0	0	0
55901	Depreciation	_	0	0	0	0
	OPERATING COSTS		132,329	213,000	198,000	198,000
56101	Land		0	0	0	0
56201	Buildings		0	0	0	0
56301	Improvements Other Than Buildings		0	0	0	0
56401	Machinery & Equipment		7,149	36,000	0	0
56501	Construction in Progress		0	0	0	0
56601	Books, Publications & Library Materials		0 0	0 0	0 0	0
56801	Intangible Assets CAPITAL OUTLAY		7,149	36,000	0 -	0
57101	Principal		0	0	0	0
57201	Interest		0	0	0	0
57301	Other Debt Service Costs DEBT SERVICE		0 -	0	0 -	0
	DEDI SERVICE		U	U	U	U
58101	Aids to Governmental Agencies		0	0	0	0
58201	Aids to Private Organizations		0	0	0	0
58301	Other Grants and Aids		0	0	0	0
	GRANTS AND AIDS		0	0	0	0
59101	Transfers		0	0	0	0
59801	Reserves		0	0	0	0
	NON-OPERATING COSTS		0	0	0	0
	TOTAL BUDGET	\$	249,862 \$	372,696\$	326,443 \$	326,443
	· · · ·	~—	,σσε ψ	σ. 2,300 φ	320,110 V	523,110
	RESOURCES					
	Library Fund Revenues	\$	249,862 \$	372,696 \$	326,443 \$	326,443
	TOTAL REVENUES	<u> </u>	249,862 \$	372,696 \$	326,443 \$	326,443
		_				

INFORMATION TECHNOLOGY DEPARTMENT



DEPARTMENT: INFORMATION TECHNOLOGY



MISSION STATEMENT

To provide efficient, responsive services that enhance the quality of life, meet common needs, and promote a safe and healthy community.

OBJECTIVES

Build a team that provides excellent customer service and sets the example for all other departments in the County.

Provide technology infrastructure and support for the Board of County Commissioners, various constitutional officers and Article V agencies.

Provide and maintain Internet access and e-mail for employees of the Board, Tax Collector, Clerk of the Circuit Court and Comptroller, Property Appraiser, Supervisor of Elections, as well as the State Attorney and Public Defender throughout the 1st Judicial Circuit.

Maintain network file systems and storage and provide network security including firewalls, e-mail filtering, virus protection, intrusion detection and prevention and network access controls.

Provide secure wireless access to employees at all major County facilities and wireless access as needed for emergency operations center responders and media.

Operate two data centers and a disaster recovery site, support over 200 virtual servers, 150 network switches and routers, 75 business systems and 40 desktop applications.

Support and maintain laptops, desktops, tablets, PDAs, printers, multi-function devices and desktop software for all BCC employees.

Deploy, maintain, and upgrade business systems for all departments and divisions.

Provide 24x7 support to Public Safety and Jail related divisions.

Provides both VOIP and legacy telephone services to the Board, Constitutional Officers, and Article V agencies.

Provides inventory and asset management of network and computer assets.

GOAL

The goal of the Information Technology Department is provide excellent service and uptime to our customers so that they can provide excellent service to the citizens of Escambia County. Also, to become an industry recognized Information Technology Department that provides excellent customer service.

PERFORMANCE MEASURES

Performance Measures	FY 2013-14	FY 2014-15	FY 2015-16	FY 2016-17
Performance Measures	Actual	Actual	Estimate	Estimate
Average number of valid Internet e-mails (million)	3.6	6.2	6.5	6.7
Approx. number of e-mails blocked (million)	40.5	107	110	112
Average number of Internal/Internal e-mails (thousand)	450	113,000	115,000	117,000
Average Monthly Visits to MyEscambia.com	46,500	100,000	120,000	130,000
Number of new applications/services deployed	15	2	5	3
% of IT Helpdesk Calls completed in one day	50%	54.8%	60%	70%



STATUTORY RESPONSIBILITIES

Under Article V of the Florida State Constitution, we are required to provide for communications services to the court related functions of Court Administration, Clerk of the Circuit Court, State Attorney and Public Defender including Guardian Ad Litem.

ADVISORY BOARD

The Information Technology Department operates under the guidance of an Information Technology Governance Council, and coordinates with other Constitutionals through quarterly meetings.

BENCHMARKING

Benchmark Data	Escambia County	Benchmark
Average number of users per IT service desk personnel	1:250	1:70
Average number of PCs per IT service desk personnel	1:196	1:50
Ratio of System Administrator's to File Servers	1:83	1:12

Benchmark Sources: Info-Tech Research Group

SIGNIFICANT CHANGES FOR FY 2016-2017

In Fiscal Year 2016-2017, the Information Technology (IT) Department will work with ECAT to assume responsibility for all IT services.

The IT department will work on the project of the Office 365 migration for the Board of County Commissioners, Clerk of Court, Tax Collector, and Supervisor of Elections. This will be a very involved project that may span a couple of fiscal cycles due to its expanse.

The IT department is planning to deploy a new service desk/business system that will allow for better tracking of service requests, contracts, and inventory. It is a much more user friendly system that will benefit the entire department as well as other departments. The planned deployment date is August 30th.

The beginning phases have begun to be implemented for a proper computer inventory system. This system will also allow for simple deployment of software, computer images, and application updates. This will continue to be developed into the new fiscal year.

The VoIP project for Public Safety will be completed.

The IT department will be working on its own internal processes and procedures to improve the services offered to the ECBCC and other Constitutionals.

Grade	2014-15 <u>Authorized</u>	2015-16 <u>Authorized</u>	2016-17 Adopted
E82 B32 D63 C41 B23 B23 C51 C51	1 1 0 0 0 0 0	1 1 0 0 1 0 0	1 1 3 1 1 1 1
	E82 B32 D63 C41 B23 B23 C51	Grade Authorized E82 1 B32 1 D63 0 C41 0 B23 0 C51 0 C51 0	Grade Authorized Authorized E82 1 1 B32 1 1 D63 0 0 C41 0 0 B23 0 1 B23 0 0 C51 0 0 C51 0 0





	STAFFING A	LLOCATION		
Position Classification	Pay <u>Grade</u>	2014-15 <u>Authorized</u>	2015-16 <u>Authorized</u>	2016-17 <u>Adopted</u>
Info Technology Specialist Info Technology Specialist/ISO Info Technology Technician Systems Analyst	B23 B23 B22 C41	0 1 0 0	0 0 0 0	2 0 6 3
TOTAL		3	3	22
Telecommunications Information Technology Manager Information Technology Specialist Information Technology VOIP IT VOIP Coordinator Telecommunications Service Technician TOTAL	D63 B23 C51 C51 B32	1 1 1 0 1	1 1 0 1 1	0 0 0 0 0
Infrastructure Information Technology Coordinator Information Technology Manager Information Technology Specialist Information Technology Technician Systems Analyst TOTAL	C51 D63 B23 B22 C41	1 1 1 1 1 	1 1 1 1 1	0 0 0 0 0
Applications Information Technology Manager Information Technology Specialist Information Technology Technician Information Technology Web Coordinator Systems Analyst TOTAL	D63 B23 B22 C51 C41	1 1 3 1 2	1 1 5 1 2	0 0 0 0 0
TOTAL DEPARTMENT		20	22	22

^{*}Personnel expenses moved under the Administration cost center for FY 16/17

FUND: General DEPARTMENT: Information Systems FUNCTION: General Government DIVISION: Information Systems ACTIVITY: Finance & Administrative COST CENTER: Administration



Account	Title		Actual FY 14-15	Adopted FY 15-16	Proposed FY 16-17	Adopted FY 16-17
51101	Executive Salaries	\$	0 \$	0 \$	0 \$	0
51201	Regular Salaries & Wages		305,246	168,179	1,095,471	1,097,742
51301	Other Salaries & Wages		0	0	0	0
51401	Overtime		0	0	0	0
51501	Special pay		0	0	4,800	4,800
52101	FICA Taxes		19,712	12,866	84,173	84,346
52201	Retirement Contributions		39,601	12,210	99,358	99,528
52301	Life & Health Insurance		21,661	27,000	198,000	198,000
52401	Workers' Compensation		473	422	2,783	2,789
52501	Unemployment Compensation		0	0	0	0
	PERSONNEL COSTS		386,693	220,677	1,484,585	1,487,205
53101	Professional Services		0	0	40,000	40,000
53201	Accounting & Auditing		0	0	0	0
53301	Court Reporter Services		0	0	0	0
53401	Other Contractual Services		0	12,600	70,000	70,000
53501	Investigations		0	0	0	0
53601	Pension Benefits		0	0	0	0
54001	Travel & Per Diem		2,196	0	11,000	11,000
54101	Communications		0	13,090	0	0
54201	Postage & Freight		0	100	200	200
54301	Utility Services		0	0	0	0
54401	Rentals & Leases		0	0	0	0
54501	Insurance		0	0	0	0
54601	Repair & Maintenance Services		2,652	0	1,247,090	1,247,090
54701	Printing & Binding		78	0	0	0
54801	Promotional Activities		0	0	0	0
54901	Other Current Charges & Obligations		2	0	25	25
54931	Host Ordinance		0	0	0	0
55101	Office Supplies		3,316	2,000	2,000	2,000
55201	Operating Supplies		4,520	4,250	103,000	103,000
55301	Road Materials & Supplies		0	0	0	0
55401	Books, Publications, Subscriptions & Memberships		1,319	500	11,000	11,000
55501	Training & Registrations		402	750	34,750	34,750
55801	Bad Debt		0	0	0 1,700	0 1,700
55901	Depreciation		0	0	0	0
00001	OPERATING COSTS		14,485	33,290	1,519,065	1,519,065
56101	Land		0	0	0	0
56201	Buildings		0	0	0	0
56301	Improvements Other Than Buildings		0	0	0	0
56401	Machinery & Equipment		0	0	0	0
56501	Construction in Progress		0	0	0	0
56601	Books, Publications & Library Materials		0	0	0	0
56801	Intangible Assets		0	0		27,500
30001	•		0 -	0 -	27,500 27,500	27,500
	CAPITAL OUTLAY		U	U	27,500	27,500
57101	Principal		0	0	0	0
57201	Interest		0	0	0	0
57301	Other Debt Service Costs		0 _	0	0	0
	DEBT SERVICE		0	0	0	0
58101	Aids to Governmental Agencies		0	0	0	0
58201	Aids to Private Organizations		0	0	0	0
58301	Other Grants and Aids		0	0	0	0
	GRANTS AND AIDS		0	0	0	0
59101	Transfers		0	0	0	0
59801	Reserves		0	0	0	0
33001	NON-OPERATING COSTS					0
	NON-OF ENATING GOOTS		O	O	O	U
	TOTAL BUDGET	\$	401,178 \$	253,967 \$	3,031,150 \$	3,033,770
	RESOURCES					
	General Fund Revenues	\$	401,178 \$	253,967 \$	3,031,150 \$	3,033,770
	TOTAL REVENUES	<u> </u>	401,178 \$	253,967 \$	3,031,150 \$	3,033,770
	. O.AL NEVEROLO	Ψ	-01,170 φ	200,301 φ	<u>υ,υυ 1, 100</u> φ	0,000,110

FUND: General DEPARTMENT: Information Systems DIVISION: Information Systems ACTIVITY: Finance & Administrative COST CENTER: Telecommunications



Account	Title		Actual FY 14-15	Adopted FY 15-16	Proposed FY 16-17	Adopted FY 16-17
54404	5 " 01"	•	0.0	0.0	0.0	•
51101	Executive Salaries	\$	0 \$	0 \$	0 \$ 0	0
51201 51301	Regular Salaries & Wages		182,006	217,025	0	0
51401	Other Salaries & Wages Overtime		0	0 0	0	0
51501	Special pay		0	0	0	0
52101	FICA Taxes		13,592	16,604	0	0
52201	Retirement Contributions		13,352	15,757	0	0
52301	Life & Health Insurance		26,385	36,000	0	0
52401	Workers' Compensation		551	544	0	0
52501	Unemployment Compensation		0	0	0	0
	PERSONNEL COSTS		235,886	285,930	0	0
53101	Professional Services		7,595	0	0	0
53201	Accounting & Auditing		0	0	0	0
53301	Court Reporter Services		0	0	0	0
53401	Other Contractual Services		19,948	35,000	0	0
53501	Investigations		0	0	0	0
53601	Pension Benefits		0	0	0	0
54001	Travel & Per Diem		0	1,250	0	0
54101	Communications		731,412	740,000	760,844	760,844
54201	Postage & Freight		119	0	0	0
54301	Utility Services		0	0	0	0
54401	Rentals & Leases		0	0	0	0
54501	Insurance		0	0	0	0
54601	Repair & Maintenance Services		162,081	190,000	0	0
54701	Printing & Binding		0	0	0	0
54801	Promotional Activities		0	0	0	0
54901	Other Current Charges & Obligations		0	0	0	0
54931	Host Ordinance		0	0	0	0
55101	Office Supplies		0	0	0	0
55201	Operating Supplies		25,599	31,380	0	0
55301	Road Materials & Supplies		0	0	0	0
55401	Books, Publications, Subscriptions & Memberships		585	1,265	0	
55501	Training & Registrations Bad Debt		3,094	4,000	0	0
55801 55901	Depreciation		0	0	0	0
33901	OPERATING COSTS		950,434	1,002,895	760,844	760,844
50404	Land		0	0	0	0
56101	Land		0	0	0	0
56201 56301	Buildings		0	0	0	0
56401	Improvements Other Than Buildings Machinery & Equipment		199,430	2,998	0	0
56501	Construction in Progress		199,430	2,998	0	0
56601	Books, Publications & Library Materials		0	0	0	0
56801	Intangible Assets		0	0	0	0
30001	CAPITAL OUTLAY	_	199,430	2,998	0 -	0
57101	Principal		0	0	0	0
57201	Interest		0	0	0	0
57301	Other Debt Service Costs		0	0	0	0
	DEBT SERVICE		0	0	0	0
58101	Aids to Governmental Agencies		0	0	0	0
58201	Aids to Private Organizations		0	0	0	0
58301	Other Grants and Aids		0	0	0	0
	GRANTS AND AIDS		0	0	0	0
59101	Transfers		0	0	0	0
59801	Reserves		0	0	0	0
	NON-OPERATING COSTS		0	0	0	0
	TOTAL BUDGET	\$	1,385,750 \$	1,291,823 \$	760,844 \$	760,844
	RESOURCES					
	General Fund Revenues	\$	1,385,750 \$	1,291,823 \$	760,844 \$	760,844
	TOTAL REVENUES	\$	1,385,750 \$	1,291,823 \$	760,844 \$	760,844

FUND: General

FUNCTION: General Government ACTIVITY: Finance & Administrative

DEPARTMENT: Information Systems DIVISION: Information Systems
COST CENTER: Applications



Account	Title		Actual FY 14-15	Adopted FY 15-16	Proposed FY 16-17	Adopted FY 16-17
51101	Executive Salaries	\$	0 \$	0 \$	0 \$	0
51201	Regular Salaries & Wages	Ψ	290,468	439,383	0	0
51301	Other Salaries & Wages		0	0	0	0
51401	Overtime		116	0	0	0
51501	Special pay		0	0	0	0
52101	FICA Taxes		21,287	33,614	0	0
52201	Retirement Contributions		23,988	34,842	0	0
52301	Life & Health Insurance		47,177	90,000	0	0
52401	Workers' Compensation		954	1,100	0	0
52501	Unemployment Compensation		0	0	0	0
	PERSONNEL COSTS	_	383,990	598,939	0	0
53101	Professional Services		23,835	30,000	0	0
53201	Accounting & Auditing		0	0	0	0
53301	Court Reporter Services		0	0	0	0
53401	Other Contractual Services		76,827	0	0	0
53501	Investigations		0	0	0	0
53601	Pension Benefits		0	0	0	0
54001	Travel & Per Diem		5,188	10,000	0	0
54101	Communications		0	6,864	0	0
54201	Postage & Freight		0	0	0	0
54301	Utility Services		0	0	0	0
54401	Rentals & Leases		0	0	0	0
54501	Insurance		0	0	0	0
54601	Repair & Maintenance Services		377,315	418,090	0	0
54701	Printing & Binding		0	0	0	0
54801	Promotional Activities		0	0	0	0
54901	Other Current Charges & Obligations		16	20	0	0
54931	Host Ordinance		0	0	0	0
55101	Office Supplies		0	0	0	0
55201	Operating Supplies		24,681	15,000	0	0
55301	Road Materials & Supplies		0	0	0	0
55401	Books, Publications, Subscriptions & Memberships		1,289	850	0	0
55501	Training & Registrations		10,750	10,000	0	0
55801	Bad Debt		0	0	0	0
55901	Depreciation		0	0	0	0
00001	OPERATING COSTS		519,900	490,824	0	0
56101	Land		0	0	0	0
56201			0	0	0	0
56301	Buildings		0	0	0	0
56401	Improvements Other Than Buildings Machinery & Equipment		12,019	0	0	0
56501			12,019	0	0	0
56601	Construction in Progress		0	0	0	0
	Books, Publications & Library Materials		17,097	0	0	
56801	Intangible Assets CAPITAL OUTLAY	_	29.116	0	0	0
	CAFITAL OUTLAT		29,110	0	O	O
57101	Principal		0	0	0	0
57201	Interest		0	0	0	0
57301	Other Debt Service Costs	_	0	0	0	0
	DEBT SERVICE		0	0	0	0
50404	Aida ta Cavaramental Amanaisa		0	0	0	0
58101	Aids to Governmental Agencies		0	0	0	0
58201	Aids to Private Organizations		0	0	0	0
58301	Other Grants and Aids	_	0 -	0 -	0 -	0
	GRANTS AND AIDS		U	U	U	U
59101	Transfers		0	0	0	0
59801	Reserves		0	0	0	0
33001	NON-OPERATING COSTS	_			0	0
	NON-OFERATING COSTS		U	U	U	U
	TOTAL BUDGET	\$	933,006 \$	1,089,763 \$	0 \$	0
		_				
	RESOURCES					
	General Fund Revenues	\$	933,006 \$	1,089,763 \$	0 \$	0
	TOTAL REVENUES	\$	933,006 \$	1,089,763 \$	0 \$	0

FUND: DEPARTMENT: Information Systems General FUNCTION: General Government ACTIVITY: Finance & Administrative

DIVISION: Information Systems
COST CENTER: Infrastructure



ccount	Title	Actual FY 14-15	Adopted FY 15-16	Proposed FY 16-17	Adopted FY 16-17
E1101	Executive Colories	¢.	0 \$	0\$ 0	\$ 0
51101 51201	Executive Salaries Regular Salaries & Wages	\$ 247,			0
51301	Other Salaries & Wages	241,	,	0 0	0
51401	Overtime			0 0	0
51501	Special pay			0 0	0
52101	FICA Taxes	18.	316 19,97		0
52201	Retirement Contributions		162 18,95		0
52301	Life & Health Insurance		866 45,00		0
52401	Workers' Compensation		689 65	5 0	0
52501	Unemployment Compensation		0	0 0	0
	PERSONNEL COSTS	331,	409 345,67	8 0	0
53101	Professional Services	5,		0 0	0
53201	Accounting & Auditing			0 0	0
53301	Court Reporter Services	0.4		0 0	0
53401	Other Contractual Services	34,	342 40,00		0
53501	Investigations			0 0	0
53601 54001	Pension Benefits Travel & Per Diem	1	750 10,00		0
54101	Communications	1,	0 80		0
54201	Postage & Freight		233 40		0
54301	Utility Services	•		0 0	0
54401	Rentals & Leases			0 0	0
54501	Insurance			0 0	0
54601	Repair & Maintenance Services	431,			0
54701	Printing & Binding			0 0	0
54801	Promotional Activities		0	0 0	0
54901	Other Current Charges & Obligations		0	0 0	0
54931	Host Ordinance		0	0 0	0
55101	Office Supplies			0 0	0
55201	Operating Supplies	5,	281 52,50		0
55301	Road Materials & Supplies			0 0	0
55401	Books, Publications, Subscriptions & Memberships		394 20		0
55501	Training & Registrations	3,	325 10,00		0
55801 55901	Bad Debt			0 0	0
33901	Depreciation OPERATING COSTS	482,			0
56101	Land		0	0 0	0
56201	Buildings			0 0	0
56301	Improvements Other Than Buildings			0 0	0
56401	Machinery & Equipment	103,		0 0	0
56501	Construction in Progress			0 0	0
56601	Books, Publications & Library Materials			0 0	0
56801	Intangible Assets	115,		0 0	0
	CAPITAL OUTLAY	218,	503	0 0	0
57101 57201	Principal Interest		•	0 0	0
57201 57301	Other Debt Service Costs			0 0	0
01001	DEBT SERVICE			0 0	0
58101	Aids to Governmental Agencies		0	0 0	0
58201	Aids to Private Organizations			0 0	0
58301	Other Grants and Aids			0 0	0
	GRANTS AND AIDS			0 0	0
59101	Transfers			0 0	0
59801	Reserves			0 0	0
	NON-OPERATING COSTS		0	0 0	0
	TOTAL BUDGET	\$1,032,	<u>347</u> \$ <u>864,57</u>	8 \$ 0	\$0
	RESOURCES				
	General Fund Revenues	\$ 1,032,	347 \$ 864,57	8 \$ 0	\$ 0
	TOTAL REVENUES	\$ 1,032,	347 \$ 864,57	8 \$ 0	\$ 0



WASTE SERVICES DEPARTMENT

-Waste Services

-Environmental Quality

-Operations



DEPARTMENT: WASTE SERVICES



MISSION STATEMENT

To provide efficient, responsive services that enhance the quality of life, meet common needs and promote a safe and healthy community.

OBJECTIVES

- To continue to operate and maintain all Waste Services facilities in full compliance with Federal, State and Local regulations.
- To continue to operate Transfer Station Facility in full compliance with Federal, State and Local regulations to provide commercial customers in Escambia County a neutral and convenience waste disposal option.
- To continue to improve landfill operations through employee training, benchmarking, and systems upgrade.
- Complete the Fiscal Year with total expenditures less than 90% of total budget.

GOAL

The Waste Services Department (WSD) continues to work toward achieving the State of Florida 75% recycling goal by the year 2020. Our goal is to establish a long-term recycling solution for Escambia County through the cooperative venture with The Emerald Coast Utilities Authority (ECUA). It is our goal to improve storm water quality by improving landfill cover/ stabilization practices and, stabilize unimproved road surfaces. In addition, Waste Services has embarked upon the beginning phases of the Construction of Section V landfill expansion. This project will provide waste disposal capacity for Escambia County for approximately 5-7 years.

PERFORMANCE MEASURES

Performance Measures	FY 2013-14 Actual	FY 2014-15 Actual	FY 2015-16 Estimate	FY 2016-17 Estimate
% of FDEP Quarterly Inspections found in compliance (no permit issues or violations) 100% - Good	100%	100%	100%	100%
% of Employees meeting FDEP Certification Requirements 100% - Good	100%	100%	100%	100%
Maintain Waste Compaction Density of 1800 lbs/c.y.	1800 lbs/c.y.	1800 lbs/c.y.	1800 lbs/c.y.	1800 lbs/c.y.
Maintain 1600 standard cubic feet/ minute (scfm) landfill gas production to electrical generation	1400 scfm	1500 scfm	1600 scfm	1600

STATUTORY RESPONSIBILITIES

The Waste Services Department operates under the following Statutory Responsibilities:

Chapter 40 CFR 60, 61, 63 (Code of Federal Regulations), EPA Clean Air Act

Chapter 40 CFR 122.26, EPA Clean Water Act

Landfill/Transfer Station/RMPH - Florida Administrative Code (F.A.C.), Rule 62-701.620, 62-701.710, 62-780.700, 62-780.700 (Closed Landfill groundwater remediation)

Recycling - F.A.C. - Section: 62-722, 403.706

Waste Tire - F.A.C. - Section: 62-711

Household Hazardous Waste (HHW) - F.A.C. - Sections: 62-710, 62-730, 62-731, 62-737

Small Business Hazardous Waste Inspections-F.A.C. Section 62-730

Asbestos - Code of Federal Regulations (CFR) Title 40 - Part 61

Special Waste Management F.A.C. 62-701.520, 403.704 Florida Statute



ADVISORY BOARD

There are no Advisory Boards to the Waste Services Department.

BENCHMARKING

Benchmark Data	Escambia County	Benchmark
1. Tipping Fee	\$45.06	\$36.00
2. Tipping Fee	" "	\$58.98
3. Tipping Fee*	" "	\$44.12
4. Tipping Fee*	" "	\$53.50

Benchmark Sources:

- 1. Tipping Fee: FY 2016, Santa Rosa County Solid Waste Dept
- 2. Tipping Fee: FY 2016, Okaloosa County Solid Waste
- 3. Tipping Fee*: FY 2016, Timberlands (Private Disposal Facility)
- 4. Tipping Fee*: FY 2016, Republic (Private Disposal Facility)

SIGNIFICANT CHANGES FOR FY 2016-2017

- Beginning operation of the Emerald Coast Utilities Authority Material Recovery Facility
- Anticipate increasing recycle rate 3-5% due to increased organics and single stream material recycling
- Expansion of Gas Collection and Control System (GCCS) System
- Construction of Asphalt Haul Road
- Landfill expansion construction of Section V Cell-I
- Upgrades to Scalehouse to improve Employee/Customer Health and Safety

STAFFING ALLOCATION

Position Classification	Pay <u>Grade</u>	2014-15 Authorized	2015-16 Authorized	2016-17 <u>Adopted</u>
<u>Administration</u>				
Accountant* Accounting Technician** Administrative Supervisor Department Director I Directors Aide Equipment Operator III Fleet Maintenance Supervisor Safety Technician Senior Office Support Assistant	C42 B21 B31 E81 B32 B22 B31 B21 A12	1 2 1 1 1 1 1 1 2	1 2 1 1 1 0 1 1 2	1 2 1 1 1 0 1 1 2
Environmental Quality				
Engineer Engineering & Env Quality Manager Engineering Project Coordinator Engineering Program Manager Environmental Analyst Environmental Technician	C42 C52 C41 C51 C42 B22	0 1 1 0 1	1 1 0 0 1 1	0 1 0 1 1
TOTAL		4	4	4

^{*}Accountant salary split between three departments
**One Accounting Technician's salary split between three departments



DEPARTMENT: WASTE SERVICES

STAFFING ALLOCATION									
Position Classification	Pay <u>Grade</u>	2014-15 <u>Authorized</u>	2015-16 <u>Authorized</u>	2016-17 <u>Adopted</u>					
<u>Landfill Operations</u>									
Accounting Assistant Administrative Supervisor Equipment Operator II Equipment Operator III Equipment Operator IV Field Supervisor Landfill Service Worker Landfill Operations Supervisor	A11 B31 B21 B22 B23 B32 A13 C42	4 1 3 4 4 1 2	4 1 3 5 4 1 2	4 1 3 5 4 1 2					
TOTAL		20	21	21					
Recycling									
Environmental Analyst Environmental Technician Equipment Operator III Equipment Operator IV Fleet Maintenance Technician Recycling Operations Manager	C42 B22 B22 B23 B22 C52	1 1 2 1 1	1 1 2 1 1	1 1 2 1 0					
TOTAL		7	7	6					
Palafox Transfer Station									
Accounting Assistant Equipment Operator III	A11 B22	1 4	1 4	1 5					
TOTAL		5	5	6					
TOTAL DEPARTMENT		47	47	47					

FUND: Solid Waste Fund DEPARTMENT: Waste Services FUNCTION: Physical Environment DIVISION: Waste Services ACTIVITY: Garbage/Solid Waste Ctl COST CENTER: Administration



AOTIVITI.	Carbage/Cond Waste Off		OT OLIVILIA.	, tarriir ilottatior i		
Account	Title		Actual FY 14-15	Adopted FY 15-16	Proposed FY 16-17	Adopted FY 16-17
51101	Executive Salaries	\$	0 \$	0 \$	0 \$	0
51201	Regular Salaries & Wages		393,982	400,931	402,840	402,840
51301	Other Salaries & Wages		0	0	0	0
51401	Overtime		28,025	30,000	30,000	30,000
51501	Special pay		0	0	0	0
52101	FICA Taxes		30,442	32,967	33,112	33,112
52201	Retirement Contributions		47,941	46,345	48,065	48,065
52301	Life & Health Insurance		658,719	81,000	81,000	81,000
52401	Workers' Compensation		91,045	4,047	9,652	9,652
52501	Unemployment Compensation		10,453	0	0	0
52601	OPEB-Other Post Emp Benefits		12,135	0	0	0
	PERSONNEL COSTS		1,272,741	595,290	604,669	604,669
53101	Professional Services		14,495	53,000	5,000	5,000
53201	Accounting & Auditing		0	0	0	0
53301	Court Reporter Services		0	0	0	0
53401	Other Contractual Services		9,869	18,450	12,250	12,250
53501	Investigations		0	0	0	0
53601	Pension Benefits		0	0	0	0
54001	Travel & Per Diem		5,518	10,000	6,000	6,000
54101	Communications		18,671	22,100	23,000	23,000
54201	Postage & Freight		504	800	800	800
54301	Utility Services		24,454	30,000	30,000	30,000
54401	Rentals & Leases		827	1,000	1,400	1,400
54501	Insurance		1,086	1,797	1,194	1,194
54601	Repair & Maintenance Services		5,446	16,190	8,000	8,000
54701	Printing & Binding		241	3,500	3,500	3,500
54801	Promotional Activities		0	0	0	0
54901	Other Current Charges & Obligations		91	4,200	4,200	4,200
54931	Host Ordinance Items		419	0	0	0
55101	Office Supplies		4,984	12,000	7,000	7,000
55201	Operating Supplies		6,651	18,600	8,600	8,600
55301	Road Materials & Supplies		0	0	0	0
55401	Books, Pubs, & Subs		2,155	3,800	3,800	3,800
55501	Training & Registrations		3,303	8,500	8,500	8,500
55801	Bad Debt		0	0	0	0
55901	Depreciation		0	0	0	0
	OPERATING COSTS		98,713	203,937	123,244	123,244
56101	Land		0	0	0	0
56201	Buildings		0	0	0	0
56301	Improvements Other Than Buildings		0	0	0	0
56401	Machinery & Equipment		35,771	15,000	15,300	15,300
56499	Equip YE Reclass		(35,771)	0	0	0
56501	Construction in Progress		0	0	0	0
56601	Books, Publications & Library Materials		0	0	0	0
56801	Intangible Assets		0	0	0	0
56899	Intangibles YE Reclass		0	0	0	0
	CAPITAL OUTLAY		0	15,000	15,300	15,300
57101	Principal		0	0	0	0
57201	Interest		0	0	0	0
57301	Other Debt Service Costs		0	0	0	0
	DEBT SERVICE		0	0	0	0
58101	Aids to Governmental Agencies		0	0	0	0
58201	Aids to Private Organizations		0	0	0	0
58301	Other Grants and Aids		0	0	0	0
	GRANTS AND AIDS		0	0	0	0
59101	Transfers		0	0	0	0
59801	Reserves		0	0	0	0
33001	NON-OPERATING COSTS		0	0	0	0
	TOTAL BUDGET	\$	1,371,454 \$	814,227 \$	743,213 \$	743,213
	RESOURCES					
	Solid Waste Fund Revenues	\$	1,371,454 \$	814,227 \$	743,213 \$	743,213
		_				
	TOTAL REVENUES	\$	1,371,454 \$	814,227 \$	743,213 \$	743,213

FUND: Solid Waste Fund DEPARTMENT: Waste Services
FUNCTION: Physical Environment DIVISION: Waste Services
ACTIVITY: Garbage/Solid Waste Ctl COST CENTER: Environmental Quality



Account	Title		Actual FY 14-15	Adopted FY 15-16	Proposed FY 16-17	Adopted FY 16-17
51101	Executive Salaries	\$	0 \$	0 \$	0 \$	0
51201 51301	Regular Salaries & Wages		252,680 0	216,489 0	218,910	218,910 0
51401	Other Salaries & Wages Overtime		58	6.000	0 6,000	6,000
51501	Special pay		0	0,000	0,000	0,000
52101	FICA Taxes		18,871	17,020	17,205	17,205
52201	Retirement Contributions		16,062	16,152	16,913	16,913
52301	Life & Health Insurance		30,556	36,000	36,000	36,000
52401	Workers' Compensation		5,989	5,001	5,283	5,283
52501	Unemployment Compensation PERSONNEL COSTS	_	324,215	296,662	300,311	300,311
53101	Professional Services		324,650	250,000	288,000	288,000
53201	Accounting & Auditing		0	0	0	0
53301	Court Reporter Services		0	0	0	0
53401	Other Contractual Services		44,349	73,500	50,000	50,000
53501	Investigations		0	0	0	0
53601	Pension Benefits Travel & Per Diem		0	0	0	0
54001 54101	Communications		3,099	5,500 3,980	5,500 3,980	5,500 3,980
54201	Postage & Freight		3,099	3,000	3,000	3,000
54301	Utility Services		181,201	375,000	367,000	367,000
54401	Rentals & Leases		2,503	10,520	10,520	10,520
54501	Insurance		1,384	1,973	2,732	2,732
54601	Repair & Maintenance Services		29,883	62,875	35,000	35,000
54701	Printing & Binding		60	1,000	1,000	1,000
54801	Promotional Activities		0	2,000	0	0
54901	Other Current Charges & Obligations		315	4,000	4,000	4,000
54931 55101	Host Ordinance Items Office Supplies		0 771	0 1,800	0 1,800	0 1,800
55201	Operating Supplies		12,092	9,375	17,375	17,375
55301	Road Materials & Supplies		0	0,070	0	0
55401	Books, Pubs, & Subs		1,354	2,600	2,600	2,600
55501	Training & Registrations		625	6,000	3,000	3,000
55801	Bad Debt		0	0	0	0
55901	Depreciation OPERATING COSTS	_	0 602,499	<u>0</u> 813,123	<u>0</u> 795,507	795,507
50404			,			
56101 56201	Land Buildings		0	0	0	0
56301	Improvements Other Than Buildings		0	0	0	0
56401	Machinery & Equipment		62,369	21,000	21,000	21,000
56499	Equip YE Reclass		(62,369)	0	0	0
56501	Construction in Progress		Ò	0	0	0
56601	Books, Publications & Library Materials		0	0	0	0
	CAPITAL OUTLAY		0	21,000	21,000	21,000
57101	Principal		0	0	0	0
57201	Interest		0	0	0	0
57301	Other Debt Service Costs	_	0	0	0	0
	DEBT SERVICE		0	0	0	0
58101	Aids to Governmental Agencies		0	0	0	0
58201	Aids to Private Organizations		0	0	0	0
58301	Other Grants and Aids GRANTS AND AIDS	_	0 0	0 -	0 0	0
59101	Transfers		0	0	0	0
59801	Reserves		0	0	0	0
	NON-OPERATING COSTS	_	0 -	0	0 -	0
	TOTAL BUDGET	\$	926,714 \$	1,130,785 \$	1,116,818 \$	1,116,818
		*=	Ξ==,Ψ	-,σ,.σσ	-,σ,σ.σ.φ	.,,
	RESOURCES					
	Solid Waste Fund Revenues	\$	926,714 \$	1,130,785 \$	1,116,818 \$	1,116,818
	TOTAL REVENUES	\$	926,714 \$	1,130,785 \$	1,116,818 \$	1,116,818
	IOTAL NEVENUES	Φ=	520,114 B	1,130,700 \$	1,110,010 \$	1,110,018

FUND: Solid Waste Fund DEPARTMENT: Waste Services FUNCTION: Physical Environment DIVISION: Waste Services ACTIVITY: Garbage/Solid Waste Ctl COST CENTER: SWM Operations



Account	Title		Actual FY 14-15	Adopted FY 15-16	Proposed FY 16-17	Adopted FY 16-17
51101	Executive Salaries	\$	0 \$	0 \$	0 \$	0
51201 51301	Regular Salaries & Wages Other Salaries & Wages		680,797 0	727,815 0	712,614 0	712,614 0
51401	Overtime		84,013	65,000	70,000	70,000
51501	Special pay		0,010	05,000	0,000	0
52101	FICA Taxes		54,608	60,653	59,869	59,869
52201	Retirement Contributions		57,468	61,652	58,850	58,850
52301	Life & Health Insurance		230,148	189,000	189,000	189,000
52401	Workers' Compensation		53,340	46,747	55,367	55,367
52501	Unemployment Compensation PERSONNEL COSTS	_	1,160,373	1,150,867	1,145,700	1,145,700
53101	Professional Services		0	0	0	0
53201	Accounting & Auditing		0	0	0	0
53301	Court Reporter Services		0	0	0	0
53401	Other Contractual Services		191,324	249,680	224,000	224,000
53501	Investigations		0	0	0	0
53601 54001	Pension Benefits Travel & Per Diem		0 1,441	0 6,000	0 3,000	3,000
54101	Communications		6,659	8,300	8,300	8,300
54201	Postage & Freight		1,865	500	500	500
54301	Utility Services		27,141	44,000	44,000	44,000
54401	Rentals & Leases		63,723	116,000	90,000	90,000
54501	Insurance		241,241	280,682	292,494	292,494
54601	Repair & Maintenance Services		501,683	395,000	850,000	850,000
54701	Printing & Binding		2,257	3,000	3,000	3,000
54801	Promotional Activities		0	0	0	0
54901 54931	Other Current Charges & Obligations Host Ordinance Items		7,047 186	6,500 0	6,500 0	6,500 0
55101	Office Supplies		2,884	4,500	2,800	2,800
55201	Operating Supplies		395,681	639,900	389,900	389,900
55301	Road Materials & Supplies		0	75,000	5,000	5,000
55401	Books, Pubs, & Subs		745	2,300	2,300	2,300
55501	Training & Registrations		2,360	6,000	6,000	6,000
55801	Bad Debt		0	0	0	0
55901	Depreciation OPERATING COSTS	_	3,006,570 4,452,808	2,930,000 4,767,362	3,250,000 5,177,794	3,250,000 5,177,794
56101	Land		0	0	0	0
56201	Buildings		0	0	0	0
56301	Improvements Other Than Buildings		0	0	0	0
56401	Machinery & Equipment		942,916	1,752,800	1,297,800	1,297,800
56459	Equipment YE Accruals		0	0	0	0
56499	Equip YE Reclass		(942,916)	0	0	0
56501 56601	Construction in Progress Books, Publications & Library Materials		0 0	0	0	0
30001	CAPITAL OUTLAY	_	0	1,752,800	1,297,800	1,297,800
57101	Principal		0	0	0	0
57201	Interest		0	0	0	0
57301	Other Debt Service Costs		0	0	0	0
	DEBT SERVICE		0	0	0	0
58101	Aids to Governmental Agencies		0	0	0	0
58201	Aids to Private Organizations		0	0	0	0
58301	Other Grants and Aids GRANTS AND AIDS	_	0 -	0 -	0 -	0
				-	•	
59101	Transfers		0	0	0	0
59801	Reserves NON-OPERATING COSTS	_	0 0	0	0	0
	TOTAL BUDGET	\$_	5,613,180 \$	7,671,029 \$	7,621,294 \$	7,621,294
	RESOURCES					
	Solid Waste Fund Revenues	\$	5,613,180 \$	7,671,029 \$	7,621,294 \$	7,621,294
	The state of the s	~	Σ,3.0,.00 ψ	.,5,520 ψ	. ,σ= .,=σ ι ψ	. ,02 .,20 T
	TOTAL REVENUES	\$	5,613,180 \$	7,671,029 \$	7,621,294 \$	7,621,294

FUND: Solid Waste Fund DEPARTMENT: Waste Services
FUNCTION: Physical Environment DIVISION: Waste Services
ACTIVITY: Garbage/Solid Waste Ctl COST CENTER: Recycling Operations



Account	Title		Actual FY 14-15	Adopted FY 15-16	Proposed FY 16-17	Adopted FY 16-17
51101	Executive Salaries	\$	0 \$	0 \$	0\$	0
51201	Regular Salaries & Wages	Ψ	256,072	305,353	269.133	269,133
51301	Other Salaries & Wages		0	0	0	0
51401	Overtime		27,528	50,000	50,000	50,000
51501	Special pay		0	0	0	0
52101	FICA Taxes		20,571	27,183	24,413	24,413
52201	Retirement Contributions		23,962	25,799	23,998	23,998
52301	Life & Health Insurance		66,414	63,000	54,000	54,000
52401	Workers' Compensation		22,434	16,683	16,443	16,443
52501	Unemployment Compensation PERSONNEL COSTS	_	<u>0</u> 416,980	488,018	437,987	437,987
53101	Professional Services		3,750	0	0	0
53201	Accounting & Auditing		0	0	0	0
53301	Court Reporter Services		0	0	0	0
53401	Other Contractual Services		111,390	205,600	250,000	250,000
53501	Investigations		0	0	0	0
53601	Pension Benefits		0	0	0	0
54001	Travel & Per Diem		3,580	3,500	3,500	3,500
54101	Communications		5,384	6,200	6,200	6,200
54201	Postage & Freight		0	250	250	250
54301	Utility Services		4,604	6,000	4,000	4,000
54401	Rentals & Leases		2,811	7,750	4,500	4,500
54501	Insurance		20,619	27,227	38,111	38,111
54601	Repair & Maintenance Services Printing & Binding		33,512 2.711	55,000	55,000	55,000
54701 54801	Promotional Activities		6,517	2,000 17,000	2,000 10,000	2,000 10,000
54901	Other Current Charges & Obligations		210	200	200	200
54931	Host Ordinance Items		115	0	0	0
55101	Office Supplies		16	1,500	1,500	1,500
55201	Operating Supplies		62,051	143,000	85,000	85,000
55301	Road Materials & Supplies		0	0	0	0
55401	Books, Pubs, & Subs		1,090	3,000	3,000	3,000
55501	Training & Registrations		2,722	3,000	3,000	3,000
55801	Bad Debt		0	0	0	0
55901	Depreciation OPERATING COSTS	_	<u>0</u>	0 481,227	0 466,261	0 466,261
				•		
56101	Land		0	0	0	0
56201	Buildings		0	0	0	0
56301 56401	Improvements Other Than Buildings		160.335	0 85,000	0 50 000	0 50,000
56499	Machinery & Equipment Equip YE Reclass		169,325	05,000	50,000 0	50,000
56501	Construction in Progress		(169,325) 0	0	0	0
56601	Books, Publications & Library Materials		0	0	0	0
30001	CAPITAL OUTLAY	_	0	85,000	50,000	50,000
57101	Principal		0	0	0	0
57201	Interest		0	0	0	0
57301	Other Debt Service Costs DEBT SERVICE	-	0 -	0 0	0 0	0
					-	
58101	Aids to Governmental Agencies		0	0	0	0
58201	Aids to Private Organizations		0	0	0	0
58301	Other Grants and Aids GRANTS AND AIDS	_	0 0	0 -	0 -	0
59101	Transfers		0	0	0	0
59801	Reserves		0	0	0	0
	NON-OPERATING COSTS		0	0	0	0
	TOTAL BUDGET	\$	678,062 \$	1,054,245 \$	954,248 \$	954,248
	RESOURCES					
	Solid Waste Fund Revenues	\$	678,062 \$	1,054,245 \$	954,248 \$	954,248
	TOTAL REVENUES	\$	678,062 \$	1,054,245 \$	954,248 \$	954,248

FUND: Solid Waste Fund
FUNCTION: Physical Environment
ACTIVITY: Garbage/Solid Waste Ctl

DEPARTMENT: Waste Services
DIVISION: Waste Services
COST CENTER: Projects



Account	Title		Actual FY 14-15	Adopted FY 15-16	Proposed FY 16-17	Adopted FY 16-17
51101	Executive Salaries	\$	0 \$	0 \$	0 \$	0
51201	Regular Salaries & Wages		0	0	0	0
51301	Other Salaries & Wages		0	0	0	0
51401 51501	Overtime Special pay		0	0	0 0	0
52101	FICA Taxes		0	0	0	0
52201	Retirement Contributions		0	0	0	0
52301	Life & Health Insurance		0	0	0	0
52401	Workers' Compensation		0	0	0	0
52501	Unemployment Compensation	_	0	0	0	0
	PERSONNEL COSTS		0	0	0	0
53101	Professional Services		0	0	0	0
53201	Accounting & Auditing		0	0	0	0
53301	Court Reporter Services		0	0	0	0
53401	Other Contractual Services		0	0	0	0
53501 53601	Investigations Pension Benefits		0	0	0 0	0
54001	Travel & Per Diem		0	0	0	0
54101	Communications		0	0	0	0
54201	Postage & Freight		0	0	0	0
54301	Utility Services		0	0	0	0
54401	Rentals & Leases		0	0	0	0
54501	Insurance		0	0	0	0
54601	Repair & Maintenance Services		0	0	0	0
54701	Printing & Binding		0	0	0	0
54801 54901	Promotional Activities Other Current Charges & Obligations		0	0	0	0
54931	Host Ordinance Items		0	0	0	0
55101	Office Supplies		0	0	0	0
55201	Operating Supplies		0	0	0	0
55301	Road Materials & Supplies		0	0	0	0
55401	Books, Pubs, & Subs		0	0	0	0
55501	Training & Registrations		0	0	0	0
55801	Bad Debt		0	0	0	0
55901	Depreciation		0	0	0	0
	OPERATING COSTS		0	0	0	0
56101	Land		0	0	0	0
56201	Buildings		0	0	0	0
56301 56399	Improvements Other Than Buildings IOB YE Relcass		163,832 (163,832)	4,480,000 0	4,810,000 0	4,810,000 0
56401	Machinery & Equipment		(103,632)	0	0	0
56501	Construction in Progress		0	0	0	0
56601	Books, Publications & Library Materials		0	0	0	0
	CAPITAL OUTLAY	_	0	4,480,000	4,810,000	4,810,000
57101	Principal		0	0	0	0
57201	Interest		0	0	0	0
57301	Other Debt Service Costs	_	0	0	0	0
	DEBT SERVICE		0	0	0	0
58101	Aids to Governmental Agencies		0	0	0	0
58201	Aids to Private Organizations		0	0	0	0
58301	Other Grants and Aids		0	0	0	0
	GRANTS AND AIDS		0	0	0	0
59101	Transfers		0	0	0	0
59801	Reserves	_	0	0	0	0
	NON-OPERATING COSTS		0	0	0	0
	TOTAL BUDGET	\$_	0 \$	4,480,000 \$	4,810,000 \$	4,810,000
	Revenues					
	Solid Waste Fund Revenues	\$	0 \$	4,480,000 \$	4,810,000 \$	4,810,000
	TOTAL DEVENUES	_		4 400 000 €	4.040.000 *	4.040.000
	TOTAL REVENUES	\$_	<u> </u>	4,480,000 \$	4,810,000 \$	4,810,000

FUND: Solid Waste Fund DEPARTMENT: Waste Services FUNCTION: Physical Environment DIVISION: Waste Services ACTIVITY: Garbage/Solid Waste Ctl COST CENTER: Reserves



Account	Title		Actual FY 14-15	Adopted FY 15-16	Proposed FY 16-17	Adopted FY 16-17
=		•				
51101	Executive Salaries	\$	0 \$	0 \$	0 \$	0
51201	Regular Salaries & Wages		0	0	0	0
51301	Other Salaries & Wages		0	0	0	0
51401	Overtime		0	0	0	0
51501	Special pay		0	0	0	0
52101	FICA Taxes		0	0	0	0
52201	Retirement Contributions		0	0	0	0
52301	Life & Health Insurance		0	0	0	0
52401	Workers' Compensation		0	0	0	0
52501	Unemployment Compensation PERSONNEL COSTS	_	0 -	0 0	0 0	0
53101	Professional Services		0	0	0	0
53201	Accounting & Auditing		0	0	0	0
53301	Court Reporter Services		0	0	0	0
53401	Other Contractual Services		0	0	0	0
53501	Investigations		0	0	0	0
53601	Pension Benefits		0	0	0	0
54001	Travel & Per Diem		0	0	0	0
54101	Communications		0	0	0	0
54201	Postage & Freight		0	0	0	0
54301	Utility Services		0	0	0	0
54401	Rentals & Leases		0	0	0	0
54501	Insurance		0	0	0	0
54601	Repair & Maintenance Services		0	0	0	0
54701	Printing & Binding		0	0	0	0
54801	Promotional Activities		0	0	0	0
54901	Other Current Charges & Obligations		563,438	596,805	681,991	681,991
54931	Host Ordinance Items		0	0	0	001,001
54998	Provision-Closure & LT Care		686,658	564,000	684,000	684,000
55101	Office Supplies		000,000	0	004,000	004,000
55201	Operating Supplies		0	0	0	0
			0	0	0	0
55301	Road Materials & Supplies					
55401	Books, Pubs, & Subs		0	0	0	0
55501	Training & Registrations		0	0	0	0
55801	Bad Debt OPERATING COSTS		1,250,096	1,160,805	0 	1,365,991
	OF ERATING COSTS		1,230,090	1,100,003	1,303,991	1,303,331
56101	Land		0	0	0	0
56201	Buildings		0	0	0	0
56301	Improvements Other Than Buildings		0	0	0	0
56401	Machinery & Equipment		0	0	0	0
56501	Construction in Progress		0	0	0	0
56601	Books, Publications & Library Materials		0	0	0	0
	CAPITAL OUTLAY		0	0	0	0
57101	Principal		0	0	0	0
57201	Interest		0	0	0	0
57301	Other Debt Service Costs		0	0	0	0
	DEBT SERVICE		0	0	0	0
== := :			=	=	_	-
58101	Aids to Governmental Agencies		0	0	0	0
58201	Aids to Private Organizations		0	0	0	0
58301	Other Grants and Aids		0	0	0	0
	GRANTS AND AIDS		0	0	0	0
59101	Transfers		0	0	0	0
59801	Reserves	_	0	0	1,030,495	1,030,495
	NON-OPERATING COSTS		0	0	1,030,495	1,030,495
		_				
	TOTAL BUDGET	\$ <u></u>	1,250,096 \$	1,160,805 \$	2,396,486 \$	2,396,486
	RESOURCES					
	Solid Waste Fund Revenues	\$	1,250,096\$	1,160,805 \$	2,396,486 \$	2,396,486
	TOTAL REVENUES	<u> </u>	1,250,096 \$	1,160,805 \$	2,396,486 \$	2,396,486
		-	, <u>, ,</u> Ψ	,,, <u>,,,,,,,,,,,,,,,,,,,,,,,,,,,,,,,,,,</u>	,=== <u>,</u> ===	,,,,,,,,,,

FUND: Solid Waste Fund FUNCTION: Other Uses ACTIVITY: Interfund Transfer DEPARTMENT: Waste Services
DIVISION: Waste Services
COST CENTER: Transfers



Account	Title		Actual FY 14-15	Adopted FY 15-16	Proposed FY 16-17	Adopted FY 16-17
						_
51101	Executive Salaries	\$	0 \$	0 \$	0 \$	0
51201	Regular Salaries & Wages		0	0	0	0
51301	Other Salaries & Wages		0	0	0	0
51401	Overtime		0	0	0	0
51501	Special pay		0	0	0	0
52101	FICA Taxes		0	0	0	0
52201	Retirement Contributions		0	0	0	0
52301 52401	Life & Health Insurance Workers' Compensation		0	0 0	0 0	0
52501	Unemployment Compensation		0	0	0	0
02001	PERSONNEL COSTS	_	0	0	0	0
53101	Professional Services		0	0	0	0
53201	Accounting & Auditing		0	0	0	0
53301	Court Reporter Services		0	0	0	0
53401	Other Contractual Services		0	0	0	0
53501	Investigations		0	0	0	0
53601	Pension Benefits		0	0	0	0
54001 54101	Travel & Per Diem Communications		0 0	0 0	0 0	0
54201	Postage & Freight		0	0	0	0
54301	Utility Services		0	0	0	0
54401	Rentals & Leases		0	0	0	0
54501	Insurance		0	0	0	0
54601	Repair & Maintenance Services		0	0	0	0
54701	Printing & Binding		0	0	0	0
54801	Promotional Activities		0	0	0	0
54901	Other Current Charges & Obligations		0	0	0	0
54931	Host Ordinance Items		0	0 0	0	0
55101 55201	Office Supplies Operating Supplies		0	0	0	0
55301	Road Materials & Supplies		0	0	0	0
55401	Books, Pubs, & Subs		0	0	0	0
55501	Training & Registrations		0	0	0	0
55801	Bad Debt		0	0	0	0
55901	Depreciation		0	0	0	0
	OPERATING COSTS		0	0	0	0
56101	Land		0	0	0	0
56201	Buildings		0	0	0	0
56301	Improvements Other Than Buildings		0	0	0	0
56401	Machinery & Equipment		0	0	0	0
56501	Construction in Progress		0	0	0	0
56601	Books, Publications & Library Materials CAPITAL OUTLAY	_	0 0	0 0	0 -	0
57101	Principal		0	0	0	0
57201	Interest		0	0	0	0
57301	Other Debt Service Costs		0	0	0	0
	DEBT SERVICE		0	0	0	0
58101	Aids to Governmental Agencies		0	0	0	0
58201	Aids to Private Organizations		0	0	0	0
58301	Other Grants and Aids		0	0	0	0
	GRANTS AND AIDS	_	0	0	0	0
59101	Transfers		337,805	350,566	353,201	353,201
59801	Reserves	_	0	0	0	0
	NON-OPERATING COSTS		337,805	350,566	353,201	353,201
	TOTAL BUDGET	\$	337,805 \$	350,566 \$	353,201 \$	353,201
	RESOURCES					
	Solid Waste Fund Revenues	\$	337,805 \$	350,566\$	353,201 \$	353,201
	TOTAL REVENUES	<u> </u>	337,805 \$	350,566 \$	353,201 \$	353,201
	TO THE NEVEROLO	Ψ=	<u> </u>	σοσ,σοσ φ	Φ	555,201

FUND: Solid Waste Fund
FUNCTION: Physical Environment
ACTIVITY: Garbage/Solid Waste Ctl

DEPARTMENT: Waste Services
DIVISION: Waste Services
COST CENTER: Closed Landfills



Account	Title		actual / 14-15	Adopted FY 15-16	Proposed FY 16-17	Adopted FY 16-17
					- 4	_
51101	Executive Salaries	\$	0 \$	0 \$	0 \$	0
51201	Regular Salaries & Wages		0	0	0	0
51301	Other Salaries & Wages		0	0	0	0
51401	Overtime Special pay		0	0	0	0
51501	Special pay		0 0	0 0	0	0 0
52101 52201	FICA Taxes Retirement Contributions		0	0	0	0
52301	Life & Health Insurance		0	0	0	0
52401	Workers' Compensation		0	0	0	0
52501	Unemployment Compensation		0	0	0	0
02001	PERSONNEL COSTS		0	0	0	0
53101	Professional Services		0	100,000	40,000	40,000
53201	Accounting & Auditing		0	0	0	0
53301	Court Reporter Services		0	0	0	0
53401 53501	Other Contractual Services		0 0	112,100 0	52,100 0	52,100 0
53601	Investigations Pension Benefits		0	0	0	0
54001	Travel & Per Diem		0	0	0	0
54101	Communications		0	0	0	0
54201	Postage & Freight		0	0	0	0
54301	Utility Services		0	4.000	2,000	2,000
54401	Rentals & Leases		Ö	5,000	5,000	5,000
54501	Insurance		0	0,000	0	0,000
54601	Repair & Maintenance Services		0	51,100	51,100	51,100
54701	Printing & Binding		0	0	0	0
54801	Promotional Activities		0	0	0	0
54901	Other Current Charges & Obligations		0	800	800	800
54931	Host Ordinance Items		0	0	0	0
55101	Office Supplies		0	0	0	0
55201	Operating Supplies		0	0	0	0
55301	Road Materials & Supplies		0	5,000	5,000	5,000
55401	Books, Pubs, & Subs		0	0	0	0
55501	Training & Registrations		0	0	0	0
55801	Bad Debt		0	0	0	0
55901	Depreciation		0	0	0	0
	OPERATING COSTS		0	278,000	156,000	156,000
56101	Land		0	0	0	0
56201	Buildings		0	0	0	0
56301	Improvements Other Than Buildings		0	0	0	0
56401	Machinery & Equipment		0	0	0	0
56501	Construction in Progress		0	0	0	0
56601	Books, Publications & Library Materials		0	0	0	0
	CAPITAL OUTLAY		0	0	0	0
57101	Principal		0	0	0	0
57201	Interest		0	0	0	0
57301	Other Debt Service Costs		0	0	0	0
	DEBT SERVICE		0	0	0	0
58101	Aids to Governmental Agencies		0	0	0	0
58201	Aids to Private Organizations		0	0	0	0
58301	Other Grants and Aids		0	0	0	0
	GRANTS AND AIDS		0	0	0	0
59101	Transfers		0	0	0	0
59801	Reserves		0	0	0	0
	NON-OPERATING COSTS		0	0	0	0
	TOTAL BUDGET	\$	0 \$	278,000 \$	156,000 \$	156,000
	RESOURCES					
		ø	2.4	070 000 \$	450.000 A	450.000
	Solid Waste Fund Revenues	\$	0 \$	278,000 \$	156,000 \$	156,000
	TOTAL REVENUES	\$	0 \$	278,000 \$	156,000 \$	156,000

 FUND:
 Solid Waste Fund
 DE

 FUNCTION:
 General Government
 DI

 ACTIVITY:
 Debt Service Payments
 CO

DEPARTMENT: Waste Services
DIVISION: Waste Services
COST CENTER: Debt Service



Account	Title		Actual FY 14-15	Adopted FY 15-16	Proposed FY 16-17	Adopted FY 16-17
51101	Executive Salaries	\$	0\$	0\$	0 \$	0
51201	Regular Salaries & Wages		0	0	0	0
51301	Other Salaries & Wages		0	0	0	0
51401	Overtime		0 0	0	0 0	0
51501 52101	Special pay FICA Taxes		0	0	0	0 0
52201	Retirement Contributions		0	0	0	0
52301	Life & Health Insurance		0	0	0	0
52401	Workers' Compensation		0	0	0	0
52501	Unemployment Compensation	_	0	0	0	0
	PERSONNEL COSTS		0	0	0	0
53101	Professional Services		0	0	0	0
53201	Accounting & Auditing		0	0	0	0
53301 53401	Court Reporter Services Other Contractual Services		0 0	0	0 0	0 0
53501	Investigations		0	0	0	0
53601	Pension Benefits		0	0	0	0
54001	Travel & Per Diem		0	0	0	0
54101	Communications		0	0	0	0
54201	Postage & Freight		0	0	0	0
54301	Utility Services		0	0	0	0
54401	Rentals & Leases		0	0	0	0
54501 54601	Insurance		0 0	0	0 0	0 0
54701	Repair & Maintenance Services Printing & Binding		0	0	0	0
54801	Promotional Activities		0	0	0	0
54901	Other Current Charges & Obligations		0	0	0	0
54931	Host Ordinance Items		0	0	0	0
55101	Office Supplies		0	0	0	0
55201	Operating Supplies		0	0	0	0
55301	Road Materials & Supplies		0	0	0	0
55401	Books, Pubs, & Subs		0	0	0	0
55501	Training & Registrations		0 0	0	0 0	0
55801 55901	Bad Debt Depreciation		0	0	0	0 0
33901	OPERATING COSTS	_	0	0	0	0
56101	Land		0	0	0	0
56201	Buildings		0	0	0	0
56301	Improvements Other Than Buildings		0	0	0	0
56401	Machinery & Equipment		0	0	0	0
56501	Construction in Progress		0	0	0	0
56601	Books, Publications & Library Materials CAPITAL OUTLAY	_	0 -	0 -	0 -	0
57404						
57101 57301	Principal		0 2,493	816,761 12,251	0 0	0 0
57201 57301	Interest Other Debt Service Costs		2,493	12,231	0	0
0,001	DEBT SERVICE	_	2,493	829,012	0	0
			•		_	
58101	Aids to Governmental Agencies		0	0	0	0
58201	Aids to Private Organizations Other Grants and Aids		0 0	0	0 0	0
58301	GRANTS AND AIDS	_	0	0	0	0
59101	Transfers		0	0	0	0
59801	Reserves		0	0	0	0
	NON-OPERATING COSTS		0	0	0	0
	TOTAL BUDGET	\$	2,493 \$	829,012 \$	0_\$	0
		=				
	RESOURCES					
	Solid Waste Fund Revenues	\$	2,493 \$	829,012 \$	0\$	0
	TOTAL REVENUES	\$	2,493 \$	829,012 \$	0 \$	0
		Ψ=	Σ, 100 φ	<u> </u>	Ψ	

FUND: Solid Waste Fund DEPARTMENT: Waste Services FUNCTION: Physical Environment DIVISION: Waste Services ACTIVITY: Garbage/Solid Waste Ctl COST CENTER: Transfer Station



Account	Title		Actual FY 14-15	Adopted FY 15-16	Proposed FY 16-17	Adopted FY 16-17
51101	Executive Salaries	\$	0 \$	0 \$	0 \$	0
51201	Regular Salaries & Wages		146,421	155,127	201,087	201,087
51301	Other Salaries & Wages		0	0	0	0
51401	Overtime		44,515	50,000	50,000	50,000
51501	Special pay		0	15.603	10.207	10.207
52101 52201	FICA Taxes Retirement Contributions		14,403 14,013	15,692 14,892	19,207 18,881	19,207 18,881
52301	Life & Health Insurance		21,889	45,000	54,000	54,000
52401	Workers' Compensation		13,948	14,247	19,004	19,004
52501	Unemployment Compensation		0	0	0	0
	PERSONNEL COSTS	_	255,188	294,958	362,179	362,179
53101	Professional Services		2,753	35,000	35,000	35,000
53201	Accounting & Auditing		0	0	0	0
53301	Court Reporter Services		0	0	0	0
53401	Other Contractual Services		205,046	150,300	170,300	170,300
53501	Investigations		0	0	0	0
53601 54001	Pension Benefits Travel & Per Diem		0	0	0	0
54101	Communications		2,814	2,560	2.960	2.960
54201	Postage & Freight		2,014	2,300	2,900	2,900
54301	Utility Services		19,709	21,200	25,200	25,200
54401	Rentals & Leases		2.158	6,650	3,500	3,500
54501	Insurance		31,560	39,962	36,634	36,634
54601	Repair & Maintenance Services		156,244	150,000	175,000	175,000
54701	Printing & Binding		0	0	0	0
54801	Promotional Activities		0	0	0	0
54901	Other Current Charges & Obligations		400	500	500	500
54931	Host Ordinance Items		0	0	0	0
55101	Office Supplies		0	1,500	1,500	1,500
55201	Operating Supplies		125,296	205,900	135,000	135,000
55301	Road Materials & Supplies		0	0	0	0
55401	Books, Pubs, & Subs		0	0	0	0
55501	Training & Registrations		75	1,000	1,000	1,000
55801	Bad Debt		0	0	0	0
55901	Depreciation OPERATING COSTS	-	<u>0</u> 546,054	614,572	<u>0</u> 586,594	<u>0</u> 586,594
56101	Land		0	0	0	0
56201	Buildings		0	0	0	0
56301	Improvements Other Than Buildings		0	300,000	0	0
56401	Machinery & Equipment		508,822	0	230,000	230,000
56499	Equip YE Reclass		(508,822)	0	0	0
56501	Construction in Progress		0	0	0	0
56601	Books, Publications & Library Materials		0	0	0	0
	CAPITAL OUTLAY		0	300,000	230,000	230,000
57101	Principal		0	0	0	0
57201	Interest		0	0	0	0
57301	Other Debt Service Costs DEBT SERVICE	_	0 0	0 -	0 -	0
	DEBT SERVICE		O	U	O	U
58101	Aids to Governmental Agencies		0	0	0	0
58201	Aids to Private Organizations		0	0	0	0
58301	Other Grants and Aids	_	0	0	0	0
	GRANTS AND AIDS		0	0	0	0
59101	Transfers		0	0	0	0
59801	Reserves	_	0	0	0	0
	NON-OPERATING COSTS		0	0	0	0
	TOTAL BUDGET	\$_	801,241 \$	1,209,530 \$	1,178,773 \$	1,178,773
		=				
	RESOURCES					
	Solid Waste Fund Revenues	\$	801,241 \$	1,209,530 \$	1,178,773 \$	1,178,773
	TOTAL REVENUES	\$_	801,241 \$	1,209,530 \$	1,178,773 \$	1,178,773
		=				·

FUND: Solid Waste Fund DEPARTMENT: Waste Services
FUNCTION: Physical Environment DIVISION: Waste Services
ACTIVITY: Garbage/Solid Waste Ctl COST CENTER: Landfill Gas to Energy



ST101	Account	Title		Actual FY 14-15	Adopted FY 15-16	Proposed FY 16-17	Adopted FY 16-17
ST201							
STAIO Other Salaries & Wages 0			\$	•			
51401 Overtime		0					
Special pay		<u> </u>					
S2101 FICA Taxies							
S2201 Retirement Contributions							
52301 Life & Health Insurance 0							
Description							
PERSONNEL COSTS		•					
S3201							
Sa301 Court Reporter Services 0				,	,	,	,
Sado							
53501 mvestigations 0 0 0 0 0 0 0 0 0		•					
Sa801 Pension Benefits				,			
Travel & Per Diem		_					
54101 Communications							
Section Postage & Freight 29 300 300 300 300 300 3400 54301 Utility Services 13,700 14,000 14,000 14,000 54401 Rentals & Leases 2,355 5,000 3,000 3,000 3,000 54501 Insurance 0 0 0 0 0 0 0 0 0 0 0 0 0 0 0 0 0 0 0 0 0 0 0 0 0 0 0 0 0 0 0 0 0 0 0							
S4301 Utility Services							
Rentals & Leases							
Sefe01 Repair & Maintenance Services 80,775 77,100 102,100 102,100 54701 Printing & Binding 0	54401						
Printing & Binding 0	54501	Insurance		0	0	0	0
S4801 Promotional Activities 0	54601			80,775	77,100	102,100	102,100
S4901 Other Current Charges & Obligations 255 1,000 1,000 1,000 54931 Host Ordinance Items 0	54701	Printing & Binding			0	0	0
S4931							
55101 Office Supplies 0		8 8			,	,	
S5201 Operating Supplies 7,117 8,000 8,000 8,000 55301 Road Materials & Supplies 0 0 0 0 0 0 0 0 0							
S5301 Road Materials & Supplies 0		• •			-		
S5401 Books, Pubs, & Subs 0				,			
S5501 Training		• • • • • • • • • • • • • • • • • • • •					
Section							
Depreciation		9					
OPERATING COSTS 171,043 200,400 198,400 198,400 198,400 198,400 198,400 198,400 198,400 198,400 198,400 198,400 198,400 198,400 198,400 198,400 198,400 198,400 198,400 198,400 198,400 198,400 198,400 198,400 198,400 198,400 198,400 198,400 198,400 198,400 198,400 198,400 198,400 198,400 198,400 198,400 198,400 198,400 198,400 198,400 198,400 198,400 198,400 198,400 198,400 198,400 198,400 198,400 198,400 198,400 198,400 198,400 198,400 198,400 198,400 198,400 198,400 198,400 198,400 198,400 198,400 198,400 198,400 198,400 198,400 198,400 198,400 198,400 198,400 198,400 198,400 198,400 198,400 198,400 198,400 198,400 198,400 198,400 198,400 198,400 198,400 198,400 198,400 198,400 198,400 198,400 198,400 198,400 198,400 198,400 198,400 198,400 198,400 198,400 198,400 198,400 198,400 198,400 198,400 198,400 198,400 198,400 198,400 198,400 198,400 198,400 198,400 198,400 198,400 198,400 198,400 198,400 198,400 198,400 198,400 198,400 198,400 198,400 198,400 198,400 198,400 198,400 198,400 198,400 198,400 198,400 198,400 198,400 198,400 198,400 198,400 198,400 198,400 198,400 198,400 198,400 198,400 198,400 198,400 198,400 198,400 198,400 198,400 198,400 198,400 198,400 198,400 198,400 198,400 198,400 198,400 198,400 198,400 198,400 198,400 198,400 198,400 198,400 198,400 198,400 198,400 198,400 198,400 198,400 198,400 198,400 198,400 198,400 198,400 198,400 198,400 198,400 198,400 198,400 198,400 198,400 198,400 198,400 198,400 198,400 198,400 198,400 198,400 198,400 198,400 198,400 198,400 198,400 198,400 198,400 198,400 198,400 198,400 198,400 198,400 198,400 198,400 198,400 198,400 198,400 198,400 198,400 198,40							
56201 Buildings 0 0 0 0 56301 Improvements Other Than Buildings 0 0 0 0 56401 Machinery & Equipment 0 10,000 10,000 10,000 56501 Construction in Progress 0 0 0 0 56601 Books, Publications & Library Materials 0 0 0 0 CAPITAL OUTLAY 0 10,000 10,000 10,000 10,000 57101 Principal 0 0 0 0 0 57201 Interest 0 0 0 0 0 57301 Other Debt Service Costs 0 0 0 0 0 58101 Aids to Governmental Agencies 0 0 0 0 0 58201 Aids to Private Organizations 0 0 0 0 0 58301 Other Grants and Aids 0 0 0 0 0 <tr< td=""><td></td><td>·</td><td></td><td>171,043</td><td>200,400</td><td>198,400</td><td>198,400</td></tr<>		·		171,043	200,400	198,400	198,400
56301 Improvements Other Than Buildings 0 0 0 0 0 0 0 0 0 0 0 0 0 0 0 0 0 0 0 0 0 0 0 0 0 0 0 0 0 0 0 0 0 0 0 0 0 0 0 0 0 0 0 0 0 0 0 0 0 0 0 0 0 0 0 0 0 0 0 0 0 0 0 0 0 0 0 0 0 0 0 0 0 0 0 0 0 0 0 0 0 0 0 0 0 0 0 0 0 0 0 0 0 0 0 0 0 0 0 0 0 0 0	56101	Land		0	0	0	0
56401 Machinery & Equipment 0 10,000 10,000 10,000 56501 Construction in Progress 0 0 0 0 56601 Books, Publications & Library Materials 0 0 0 0 56601 Books, Publications & Library Materials 0 0 0 0 57101 Principal 0 0 0 0 0 57201 Interest 0 0 0 0 0 57301 Other Debt Service Costs 0 0 0 0 0 57301 Other Debt Service Costs 0 0 0 0 0 58101 Aids to Governmental Agencies 0 0 0 0 0 58201 Aids to Private Organizations 0 0 0 0 0 58301 Other Grants and Aids 0 0 0 0 0 59101 Transfers 0 0 0 0 <td>56201</td> <td>Buildings</td> <td></td> <td>0</td> <td>0</td> <td>0</td> <td>0</td>	56201	Buildings		0	0	0	0
56501 Construction in Progress 0 0 0 0 0 0 0 0 0 0 0 0 0 0 0 0 0 0 0 0 0 0 0 0 0 0 0 0 0 0 0 0 0 0 0 0 0 0 0 0 0 0 0 0 0 0 0 0 0 0 0 0 0 0 0 0 0 0 0 0 0 0 0 0 0 0 0 0 0 0 0 0 0 0 0 0 0 0 0 0 0 0 0 0 0 0 0 0 0 0 0 0 0 0 0 0 0 0 0 0 0 0 0 0	56301	Improvements Other Than Buildings		0	0	0	0
56601 Books, Publications & Library Materials 0 0 0 0 0 57101 Principal 0 0 0 0 0 57201 Interest 0 0 0 0 0 57301 Other Debt Service Costs 0 0 0 0 0 58101 Aids to Governmental Agencies 0 0 0 0 0 58201 Aids to Private Organizations 0 0 0 0 0 58301 Other Grants and Aids 0 0 0 0 0 GRANTS AND AIDS 0 0 0 0 0 0 59101 Transfers 0 0 0 0 0 59801 Reserves 0 0 0 0 0 NON-OPERATING COSTS 0 0 0 0 0 0 TOTAL BUDGET \$ 171,043 \$ 210,400 \$ 208,400 \$ 208,400 \$ 208,400 \$ 208,400 \$ 208,400	56401	Machinery & Equipment			10,000	10,000	10,000
CAPITAL OUTLAY 0 10,000 10,000 10,000 57101 Principal 0 0 0 0 57201 Interest 0 0 0 0 0 57301 Other Debt Service Costs 0 0 0 0 0 0 0 0 0 0 0 0 0 0 0 0 0 0 0 0 0 0 0 0 0 0 0 0 0 0 0 0 0 0 0 0 0 0 0 0 0 0 0 0 0 0 0 0 0 0 0 0 0 0 0 0 0 0 0 0 0 0 0 0 0 0 0 0 0 0 0 0 0 0 0 0 0 0 0 0							
57101 Principal 0 0 0 0 57201 Interest 0 0 0 0 0 57301 Other Debt Service Costs 0 0 0 0 0 0 57301 Other Debt Service Costs 0 0 0 0 0 0 0 0 0 0 0 0 0 0 0 0 0 0 0 0 0 0 0 0 0 0 0 0 0 0 0 0 0 0 0 0 0 0 0 0 0 0 0 0 0 0 0 0 0 0 0 0 0 0 0 0 0 0 0 0 0 0 0 0 0 0 0 0 0 0 0 0 0 0 0 0 0	56601						
57201 Interest 0 0 0 0 57301 Other Debt Service Costs DEBT SERVICE 0 0 0 0 0 58101 Aids to Governmental Agencies 0 0 0 0 0 58201 Aids to Private Organizations 0 0 0 0 0 0 58301 Other Grants and Aids OF GRANTS AND AIDS 0 0 0 0 0 0 0 0 0 0 0 0 0 0 0 0 0 0 0 0 0 0 0 0 0 0 0 0 0 0 0 0 0 0 0 0 0 0 0 0 0 0 0 0 0 0 0 0 0 0 0 0 0 0 0 0 0 0 0 0 0 0 0 0 0 </td <td></td> <td></td> <td></td> <td></td> <td>•</td> <td>,</td> <td>10,000</td>					•	,	10,000
57301 Other Debt Service Costs DEBT SERVICE 0 0 0 0 58101 Aids to Governmental Agencies 0 0 0 0 58201 Aids to Private Organizations 0 0 0 0 58301 Other Grants and Aids OF OFF OFF OFF OFF OFF OFF OFF OFF OFF							
DEBT SERVICE 0 0 0 0 58101 Aids to Governmental Agencies 0 0 0 0 58201 Aids to Private Organizations 0 0 0 0 0 58301 Other Grants and Aids 0 0 0 0 0 0 GRANTS AND AIDS 0 0 0 0 0 0 0 0 0 0 0 0 0 0 0 0 0 0 0 0 0 0 0 0 0 0 0 0 0 0 0 0 0 0 0 0 0 0 0 0 0 0 0 0 0 0 0 0 0 0 0 0 0 0 0 0 0 0 0 0 0 0 0 0 0 0 0 0 0 0							
58101 Aids to Governmental Agencies 0 0 0 0 58201 Aids to Private Organizations 0 0 0 0 58301 Other Grants and Aids 0 0 0 0 GRANTS AND AIDS 0 0 0 0 59101 Transfers 0 0 0 0 59801 Reserves 0 0 0 0 NON-OPERATING COSTS 0 0 0 0 0 TOTAL BUDGET \$ 171,043 \$ 210,400 \$ 208,400 \$ 208,400 RESOURCES \$ 171,043 \$ 210,400 \$ 208,400 \$ 208,400	57301						
58201 Aids to Private Organizations 0 0 0 0 58301 Other Grants and Aids GRANTS AND AIDS 0 0 0 0 59101 Transfers 0 0 0 0 59801 Reserves NON-OPERATING COSTS 0 0 0 0 TOTAL BUDGET \$ 171,043 \$ 210,400 \$ 208,400 \$ 208,400 \$ 208,400 RESOURCES \$ 171,043 \$ 210,400 \$ 208,400 \$ 208,400 \$ 208,400		DEBT SERVICE		0	0	0	0
58301 Other Grants and Aids GRANTS AND AIDS 0 0 0 0 59101 Transfers 0 0 0 0 59801 Reserves NON-OPERATING COSTS 0 0 0 0 TOTAL BUDGET \$ 171,043 \$ 210,400 \$ 208,400 \$ 208,400 \$ 208,400 \$ 208,400 RESOURCES \$ 0 \$ 171,043 \$ 210,400 \$ 208,400 \$ 208,400 \$ 208,400							
GRANTS AND AIDS 0 0 0 0 0 59101 Transfers							
59101 Transfers 0 0 0 0 0 0 0 0 0 0 0 0 0 0 0 0 0 0 0 0 0 0 0 0 0 0 0 0 0 0 0 0 0 0 0 0 0 0 0 0 0 0 0 0 0 0 0 0 0 0 0 0 0 0 0 0 0 0 0 0 0 0 0 0 0 0 0 0 0 0 0 0 0 0 0 0 0 0 0 0 0 0 0 0 0 0 0 0 0 0 0 0 0 0 0 0 0 0 0 0 0 0 0 0 <	58301						
59801 Reserves NON-OPERATING COSTS 0 0 0 0 0 0 0 0 0 0 0 0 0 0 0 0 0 0 0 0 0 0 0 0 0 0 0 0 0 0 0 0 0 0 0 0 0 0 0 0 0 0 0 0 0 0 0 0 0 0 0 0 0 0 0 0 0 0 0 0 0 0 0 0 0 0 0 0 0 0 0 0 0 0 0 0 0 0 0 0 0 0 0 0 0 0 0 0 0 0 0 0 0 0 0 0 0 0 0 0 0 0 0 <		GRANTS AND AIDS		0	0	0	0
NON-OPERATING COSTS 0 0 0 0 0 TOTAL BUDGET \$ 171,043 \$ 210,400 \$ 208,400 \$ 208,400 \$ 208,400 \$ 208,400 \$ 208,400 \$ 208,400 \$ 208,400 \$ 208,400 \$ 208,400 \$ 208,400 \$ 208,400 \$ 208,400 \$ 208,400 \$ 208,400 \$ 208,400 \$ 208,400 \$ 208,400 \$ 208,400 \$ 208,400 \$ 208,400 \$ 208,400 \$ 208,400 \$ 208,400 \$ 208,400 \$ 208,400 \$ 208,400 \$ 208,400 \$ 208,400 \$ 208,400 \$ 208,400 \$ 208,400 \$ 208,400 \$ 208,400 \$ 208,400 \$ 208,400 \$ 208,400 \$ 208,400 \$ 208,400 \$ 208,400 \$ 208,400 \$ 208,400 \$ 208,400 \$ 208,400 \$ 208,400 \$ 208,400 \$ 208,400 \$ 208,400 \$ 208,400 \$ 208,400 \$ 208,400 \$ 208,400 \$ 208,400 \$ 208,400 \$ 208,400 \$ 208,400 \$ 208,400 \$ 208,400 \$ 208,400 \$ 208,400 \$ 208,400 \$ 208,400 \$ 208,400 \$ 208,400 \$ 208,400 \$ 208,400 \$ 208,400 \$ 208,400 \$ 208,400 \$ 2							
TOTAL BUDGET \$ 171,043 \$ 210,400 \$ 208,400 \$ 208,400 \$ RESOURCES Solid Waste Fund Revenues \$ 171,043 \$ 210,400 \$ 208,400 \$ 208,400	59801				0		0
RESOURCES Solid Waste Fund Revenues \$ 171,043 \$ 210,400 \$ 208,400 \$ 208,400		NON-OPERATING COSTS		0	0	0	0
Solid Waste Fund Revenues \$ 171,043 \$ 210,400 \$ 208,400 \$ 208,400		TOTAL BUDGET	\$	171,043 \$	210,400 \$	208,400 \$	208,400
		RESOURCES					
TOTAL REVENUES \$ 171,043 \$ 210,400 \$ 208,400 \$ 208,400		Solid Waste Fund Revenues	\$	171,043 \$	210,400 \$	208,400 \$	208,400
101AL REVENUES \$ 171,043 \$ 210,400 \$ 208,400		TOTAL BEVENUES	<u>-</u>	174 040 6	040 400 A	000 400 ft	200 400
		IOTAL REVENUES	» <u>—</u>	171,043 \$	210,400 \$	208,400 \$	208,400

FUND: Solid Waste Fund DEPARTMENT: Waste Services FUNCTION: Physical Environment DIVISION: Waste Services ACTIVITY: Garbage/Solid Waste Ctl COST CENTER: Saufley Landfill



Account	Title		Actual FY 14-15	Adopted FY 15-16	Proposed FY 16-17	Adopted FY 16-17
51101	Executive Salaries	\$	0 \$	0 \$	0 \$	0
51201	Regular Salaries & Wages		0	0	0	0
51301	Other Salaries & Wages		0	0	0	0
51401 51501	Overtime		0	0 0	0	0
51501 52101	Special pay FICA Taxes		0	0	0	0
52201	Retirement Contributions		0	0	0	0
52301	Life & Health Insurance		0	0	0	0
52401	Workers' Compensation		0	0	0	0
52501	Unemployment Compensation	_	0	0	0	0
	PERSONNEL COSTS		0	0	0	0
53101	Professional Services		1,425	8,000	2,000	2,000
53201	Accounting & Auditing		0	0	0	0
53301	Court Reporter Services		0	0 12,000	0	0
53401 53501	Other Contractual Services Investigations		3,074 0	12,000	5,000 0	5,000 0
53601	Pension Benefits		0	0	0	0
54001	Travel & Per Diem		0	0	0	0
54101	Communications		0	0	0	0
54201	Postage & Freight		0	0	0	0
54301	Utility Services		0	1,000	1,000	1,000
54401	Rentals & Leases		0	1,000	1,000	1,000
54501	Insurance		0	0	0	0
54601	Repair & Maintenance Services		480	13,000	1,100	1,100
54701 54801	Printing & Binding Promotional Activities		0	0 0	0	0
54901	Other Current Charges & Obligations		0	0	0	0
54931	Host Ordinance Items		0	0	0	0
55101	Office Supplies		0	0	0	0
55201	Operating Supplies		0	0	0	0
55301	Road Materials & Supplies		0	0	0	0
55401	Books, Pubs, & Subs		0	0	0	0
55501	Training		0	0	0	0
55801	Bad Debt		0	0	0	0
55901	Depreciation OPERATING COSTS	-	4,979	35,000	0 10,100	10,100
50404	Lond				,	
56101 56201	Land Buildings		0 0	0 0	0	0
56301	Improvements Other Than Buildings		0	0	0	0
56399	IOB YE Reclass		0	0	0	0
56401	Machinery & Equipment		0	0	0	0
56501	Construction in Progress		0	0	0	0
56601	Books, Publications & Library Materials	_	0	0	0	0
	CAPITAL OUTLAY		0	0	0	0
57101	Principal		0	0	0	0
57201	Interest		0	0	0	0
57301	Other Debt Service Costs	_	0	0 0	0 -	0
	DEBT SERVICE		U	U	0	0
58101	Aids to Governmental Agencies		0	0	0	0
58201	Aids to Private Organizations		0	0	0	0
58301	Other Grants and Aids GRANTS AND AIDS	-	0 0	0	0 0	0
59101	Transfers		0	0	0	0
59801	Reserves NON-OPERATING COSTS	_	0	0 -	0 -	0
	NON-OFERATING COSTS		U	U	U	U
	TOTAL BUDGET	\$_	4,979 \$	35,000 \$	10,100 \$	10,100
	RESOURCES					
	Solid Waste Fund Revenues	\$	4,979 \$	35,000 \$	10,100 \$	10,100
		٠	, ,	, ,	, ,	,
	TOTAL REVENUES	\$	4,979 \$	35,000 \$	10,100 \$	10,100



NATURAL RESOURCES MANAGEMENT DEPARTMENT

-Code Enforcement

-UF/IFAS Extension

-Marine Resources

-Mosquito Control

-Natural Resources Conservation

-RESTORE

-Water Quality/Land Mangement



DEPARTMENT: NATURAL RESOURCES MANAGEMENT



MISSION STATEMENT

To provide efficient responsive services that enhance the quality of life, meet common needs, and promote a safe and healthy community.

OBJECTIVES

- Provide citizens and visitors a healthy and enjoyable environment in which to work and play.
- To enhance and conserve our natural resources to provide for a healthy environment, economy, and quality of life amenities.
- Provide for high quality and professional scientific management of our natural resources.
- To ensure and enforce compliance with State and County regulations, some of which include solid waste ordinances, land development code, tree protection ordinance, sign ordinance, Florida Litter Law, and nuisance abatement ordinance.
- Provide agricultural, environmental and food science education and promoting best management practices.

GOAL

To conserve, restore, and protect our natural and built environments through ecologically sound and sustainable development principles. To ensure compliance with policies, codes, rules, regulations and permits in a proper, timely manner as prescribed by the law and enforcement codes.

PERFORMANCE MEASURES

Performance Measures	FY 2013-14 Actual	FY 2014-15 Actual	FY 2015-16 Estimate	FY 2016-17 Estimate
Compliance with NPDES Stormwater Permit monitoring requirements	100%	100 %	100%	100%
Maintain Water Quality Lab Certification	Achieve certification	Achieve certification	100%	100%
Reduce wildfire risk in Jones Swamp	1 annual project	1 annual project	1 annual project	1 annual project
Promote professional workforce with required continuing education	95%	95%	98%	98%
Maintain timely response times to public for Mosquito Control	1/2 day	1 day	< 1 day	< 1 day
Participation in FMCA courses/meetings	90%	100%	100%	100%
Personnel licensed to apply pesticides	90%	100%	100%	100%
Fiscal accountability, no cost over-runs	100%	100%	100%	100%
Fully utilize USDA Program Funding	100%	100%	100%	100%
Reduce wildfire risk in Jones Swamp through annual fuel reduction and fire lane maintenance	1 annual project each	1 annual project each	1 annual project each	1 annual project each
Respond to all environmental enforcement complaints within three days	100%	100%	100%	100%
Abate environment enforcement violations within thirty days	85%	85%	85%	85%
Ensure clients receive the info they need to solve their problem and have an opportunity to use information provided.	85%	85%	85%	85%



DEPARTMENT: NATURAL RESOURCES MANAGEMENT

PERFORMANCE MEASURES

Performance Measures	FY 2013-14 Actual	FY 2014-15 Actual	FY 2015-16 Estimate	FY 2016-17 Estimate
Retain 400 trained volunteers to support and expand outreach of Extension into the community	N/A	100%	80%	80%
Provide excellent customer satisfaction with services provided.	96%	96%	96%	96%
Conduct public presentations	16	12	12	16
Construct public boat ramp	1	1	1	1
Manage artificial reef sites	8	10	10	10
Manage boating regulatory zones	11	11	11	11
Promote a professional Extension workforce. Each faculty member belongs to and participates in a professional association and attends in-service annual training.	95%	100%	95%	95%

STATUTORY RESPONSIBILITIES

Environmental Enforcement – Environmental Control: Florida Statutes 162

Extension Services - 1) Smith-Lever Act of 1914: Act of 1914 Establishing Cooperative Extension Work. Cooperative Extension was designed as a partnership of the U.S. Department of Agriculture and the land-grant universities, which were authorized by the Federal Morrill Acts of 1862 and 1890. 2) §1004.37, Fla. Stat. (2010) "County or area extension programs; cooperation between counties and University of Florida and Florida Agricultural and Mechanical University". 3) Memorandum of Understanding between Florida Cooperative Extension Service, Institute of Food & Agricultural Sciences, University of Florida, the Board of County Commissioners and the Extension Council of Escambia County, Florida, for the Operation of Extension in Escambia County (approved by BCC on 07-19-2007 and fully executed on 09-06-2007); 4) Memorandum of Understanding between Escambia County 4-H Foundation, Inc., the University of Florida Board of Trustees, on behalf of the University of Florida-Institute of Food and Agricultural Sciences Extension Service in Escambia County, and Escambia County, for the purpose of setting forth the understanding and proposed actions of the Parties with regard to the sale of certain Property for the express benefit of the overall Extension 4-H Youth Development Program in Escambia County. 5) First Amendment to the Memorandum of Understanding between the Escambia County 4-H Foundation, Inc., the University of Florida Board of Trustees, on behalf of the University of Florida-Institute of Food and Agricultural Science Extension Service in Escambia County, and Escambia County, for the purpose of setting forth the understanding and proposed actions of the Parties with regard to the sale of certain Property for the express benefit of the overall Extension 4-H Development Program with Escambia County.

Marine Resources

Florida Statutes: Ch. 327, Ch. 328, Ch. 373; FL Administrative Codes: 62-330; 68D-23; and

U.S. Code: 33USC403; 33USC1344

Mosquito Control

Florida Statutes, Chapter 388, Mosquito Control Law

Florida Statutes, Chapter 5E-13, Florida Administrative Code, Mosquito Control Administration

Habitat Protection and Management for Listed Species

1) CON 1.1.7 Habitat Management; 2) CON 1.1.8 Habitat Protection

DEPARTMENT: NATURAL RESOURCES MANAGEMENT



STATUTORY RESPONSIBILITIES

Natural Resources Conservation

Articles 3.00, 7.13.00 and 12.16.00 of the LDC USDA Food Security Act, MOU w/USDA

Floodplain Administration - COA 1.4.1 National Flood Insurance

Water Quality Restoration and Monitoring

1) CON 1.3.4 Monitoring and Recommendations; 2) CON 1.3.5 Studies and Programs; 3) CON 1.3.6 Cooperative Cleanup Efforts

Land Management

1) CON 1.1.3 Resource Status Indicators; 2) CON 1.1.4 Species Diversity; 3) CON 1.1.6 Natural Reservation Protection; 4) CON 1.1.11 Public Land Restoration and Enhancement; 5) CON 1.6.11 Prescribed Burning

Public Lands Acquisition - 1) FLU 4.1.5 Land Acquisition; 2) CON 1.1.10 Public Land Acquisition

ADVISORY BOARDS

- City of Pensacola Environmental Advisory Board
- City of Pensacola Climate Change Task Force
- Escambia County Extension Council
- Marine Advisory Committee
- RESTORE Act Advisory Committee
- Escambia County Florida Soil and Water Board of Supervisors
- Florida Fish and Wildlife Conservation Commission Pensacola Fish Hatchery Technical and Planning Committees

BENCHMARKING

Benchmark Data	Escambia County	Benchmark
Establish a Land Acquisition Program	10%	Alachua County
Establish a Water Quality Project Funding Program	10%	Leon County
Support Professional Workforce Career Development	90%	FMCA membership
Comparison of Operating Budget to Regional County Program for Mosquito Control	33% lower	Santa Rosa County
Increase State funding for Mosquito Control Operations	75%	FDACS
Increase Customer Service	100%	
Attend at Least One Neighborhood Meeting Per Quarter	100%	

SIGNIFICANT CHANGES FOR FY 2016-2017

- Implementation of multi-year \$2.7M Artificial Reef Construction Project funded by NRDA
- Newly constructed bathrooms on Chalker Road 4-H property will be completed and operational
- Outdoor nature trails and demonstration area on 4-H property to be completed
- 4-H property utility connections to be completed





STAFFING ALLOCATION								
Position Classification	Pay <u>Grade</u>	2014-15 Authorized	2015-16 Authorized	2016-17 Adopted				
<u>Administration</u>								
Department Director II Directors Aide RESTORE Program Manager*	E82 B32 C41	1 1 0	1 1 0	1 1 1				
TOTAL		2	2	3				
Marine Recreation								
Division Manager	D63	1	1	1				
TOTAL		1	1	1				
Mosquito Control								
Administrative Assistant Division Manager Fleet Maintenance Technician Mosquito Control Manager Mosquito Control Supervisor Mosquito Control Technician Senior Office Support Assistant	B22 D63 B22 D63 B22 A13 A12	0 1 1 0 1 6	1 0 1 1 1 6	1 0 1 1 1 6 0				
TOTAL		10	10	10				
Natural Resource Conservation								
Division Manager Environmental Technician	D63 B22	1 2	1 2	1 2				
TOTAL		3	3	3				
Water Quality & Land Management								
Division Manager Environmental Analyst Environmental Analyst** Environmental Technician* Environmental Program Manager Senior Natural Resources Manager Water Quality Environmental Tech*	D63 C42 GF1 GF1 C51 D72 GF1	1 1 1 2 3 0	1 1 1 1 3 0	1 1 2 0 2 1 1				
TOTAL		8	8	8				

^{*}Funded through an Interlocal Agreement or a Grant





	STAFFING ALLOCATION								
Position Classification	Pay <u>Grade</u>	2014-15 Authorized	2015-16 <u>Authorized</u>	2016-17 Adopted					
Extension Services									
Administrative Supervisor Division Manager Environmental Technician Extension Agent I Extension Agent II Extension Agent III Extension Agent IV Office Support Assistant Program Assistant Senior Office Support Assistant	B31 D63 B22 GF1 GF1 GF1 GF1 A11 TBD	1 1 1 5 1 1 2 1	1 1 1 1 6 0 1 2 1	1 1 1 1 5 1 1 0 1 3					
TOTAL		15	15	15					
Environmental Code Enforcement**									
Administrative Assistant Division Manager Environmental Enforcement Officer Environmental Enforcement Supervisor Lead Environmental Enforcement Officer Senior Office Support Assistant	B22 D63 B21 B31 B22 A12	0 0 0 0 0	1 1 13 1 2 2	1 1 13 1 2 2					
TOTAL		0	20	20					
Community Redevelopment Agency***									
Administrative Assistant Division Manager Environmental Program Manager Redeveloper I	B22 D63 C51 B21	1 1 1 1	0 0 0 0	0 0 0 0					
TOTAL Neighborhood Restoration***		4	0	0					
Development Program Manager	C51	2	0	0					
TOTAL	001		0	- 0					
Neighborhood Enterprise***			·	·					
Accounting Technician Community Development Specialist Division Manager Redeveloper I Senior Office Support Assistant	B21 TBD D63 B21 A12	1 1 1 1	0 0 0 0	0 0 0 0					
TOTAL		5	0	0					
TOTAL DEPARTMENT		50	59	60					

^{**}Environmental Code Enforcement was under Corrections in FY 14/15
***Divisions moved under Neighborhood and Human Services

FUND: General Fund
FUNCTION: General Government
ACTIVITY: Other General Government Services DEPARTMENT: Natural Resources Management
DIVISION: Natural Resources Management Administration
COST CENTER: Natural Resources Management Administration



51101 Executive Salaries \$ 0 \$ 0 \$ 51201 Regular Salaries & Wages 189,294 187,322 179,092 51301 Other Salaries & Wages 0 0 0 51401 Overtime 0 0 0 51501 Special pay 0 0 4,800 52101 FICA Taxes 13,195 14,330 14,067 52201 Retirement Contributions 28,998 28,827 28,761 52301 Life & Health Insurance 43,034 23,400 23,400 52401 Workers' Compensation 473 470 466 52501 Unemployment Compensation 0 0 0 PERSONNEL COSTS 274,994 254,349 250,586 53101 Professional Services 15,470 1,500 3,700 53201 Accounting & Auditing 0 0 0 53301 Court Reporter Services 0 0 0 53401 Other Contractual Services 0	Adopted FY 16-17
51201 Regular Salaries & Wages 189,294 187,322 179,092 51301 Other Salaries & Wages 0 0 0 51401 Overtime 0 0 0 51501 Special pay 0 0 0 4,800 52101 FICA Taxes 13,195 14,330 14,067 52201 Retirement Contributions 28,998 28,827 28,761 52301 Life & Health Insurance 43,034 23,400 23,400 52401 Workers' Compensation 473 470 466 52501 Unemployment Compensation 0 0 0 0 52501 Unemployment Compensation 0 0 0 0 0 53101 Professional Services 15,470 1,500 3,700 3,700 53201 Accounting & Auditing 0 0 0 0 53401 Presporter Services 0 2,200 0 53401 Other Contractual	
51301 Other Salaries & Wages 0 0 0 51401 Overtime 0 0 0 51501 Special pay 0 0 0 4,800 52101 FICA Taxes 13,195 14,330 14,067 52201 Retirement Contributions 28,998 28,827 28,761 52301 Life & Health Insurance 43,034 23,400 23,400 52401 Workers' Compensation 473 470 466 52501 Unemployment Compensation 0 0 0 0 52501 Unemployment Compensation 0 0 0 0 0 5201 Unemployment Compensation 0 0 0 0 0 0 0 0 0 0 0 0 0 0 0 0 0 0 0 0 0 0 0 0 0 0 0 0 0 0 0 0 <	0
51401 Overtime 0 0 0 51501 Special pay 0 0 4,800 52101 FICA Taxes 13,195 14,330 14,067 52201 Retirement Contributions 28,998 28,827 28,761 52301 Life & Health Insurance 43,034 23,400 23,400 52401 Workers' Compensation 473 470 466 52501 Unemployment Compensation 0 0 0 PERSONNEL COSTS 274,994 254,349 250,586 53101 Professional Services 15,470 1,500 3,700 53201 Accounting & Auditing 0 0 0 0 53301 Court Reporter Services 0 0 0 0 0 53401 Other Contractual Services 0 2,200 0 0 0 0 0 0 0 0 0 0 0 0 0 0 0 0 0	179,092
51501 Special pay 0 0 4,800 52101 FICA Taxes 13,195 14,330 14,067 52201 Retirement Contributions 28,998 28,827 28,761 52301 Life & Health Insurance 43,034 23,400 23,400 52401 Workers' Compensation 473 470 466 52501 Unemployment Compensation 0 0 0 0 PERSONNEL COSTS 274,994 254,349 250,586 53101 Professional Services 15,470 1,500 3,700 53201 Accounting & Auditing 0 0 0 53301 Court Reporter Services 0 0 0 53401 Other Contractual Services 0 2,200 0 53501 Investigations 0 0 0 53601 Pension Benefits 0 0 0 0 54001 Travel & Per Diem 4,281 3,000 3,000 5	0
52101 FICA Taxes 13,195 14,330 14,067 52201 Retirement Contributions 28,998 28,827 28,761 52301 Life & Health Insurance 43,034 23,400 23,400 52401 Workers' Compensation 473 470 466 52501 Unemployment Compensation 0 0 0 PERSONNEL COSTS 274,994 254,349 250,586 53101 Professional Services 15,470 1,500 3,700 53201 Accounting & Auditing 0 0 0 53301 Court Reporter Services 0 0 0 53401 Other Contractual Services 0 0 0 53501 Investigations 0 0 0 53601 Pension Benefits 0 0 0 54001 Travel & Per Diem 4,281 3,000 3,000 54101 Communications 1,834 2,500 2,500 54201 Postage &	0
52201 Retirement Contributions 28,998 28,827 28,761 52301 Life & Health Insurance 43,034 23,400 23,400 52401 Workers' Compensation 473 470 466 52501 Unemployment Compensation 0 0 0 0 PERSONNEL COSTS 274,994 254,349 250,586 53101 Professional Services 15,470 1,500 3,700 53201 Accounting & Auditing 0 0 0 53301 Court Reporter Services 0 0 0 53401 Other Contractual Services 0 0 0 53501 Investigations 0 0 0 53501 Pension Benefits 0 0 0 54001 Travel & Per Diem 4,281 3,000 3,000 54101 Communications 1,834 2,500 2,500 54201 Postage & Freight 6 250 250 54301	4,800
52301 Life & Health Insurance 43,034 23,400 23,400 52401 Workers' Compensation 473 470 466 52501 Unemployment Compensation 0 0 0 0 PERSONNEL COSTS 274,994 254,349 250,586 53101 Professional Services 15,470 1,500 3,700 53201 Accounting & Auditing 0 0 0 53301 Court Reporter Services 0 0 0 53401 Other Contractual Services 0 0 0 53501 Investigations 0 0 0 53601 Pension Benefits 0 0 0 54001 Travel & Per Diem 4,281 3,000 3,000 54101 Communications 1,834 2,500 2,500 54201 Postage & Freight 6 250 250 54301 Utility Services 0 0 0 54401 Rentals & Leases<	14,067
52401 Workers' Compensation 473 470 466 52501 Unemployment Compensation 0 0 0 PERSONNEL COSTS 274,994 254,349 250,586 53101 Professional Services 15,470 1,500 3,700 53201 Accounting & Auditing 0 0 0 0 53301 Court Reporter Services 0 0 0 0 0 53401 Other Contractual Services 0 2,200 0 0 0 0 0 0 0 0 0 0 0 0 0 0 0 0 0 0 0 0 0 0 0 0 0 0 0 0 0 0 0 0 0 0 0 0 0 0 0 0 0 0 0 0 0 0 0 0 0 0 0 0 0 0	28,761
52501 Unemployment Compensation PERSONNEL COSTS 0 0 0 0 0 0 0 0 0 0 0 0 0 0 0 3,700 53301 Professional Services 15,470 1,500 3,700 3,700 3,700 3,700 3,700 0 0 0 0 0 0 0 0 0 0 0 0 0 0 0 0 0 0 0 0 0 0 0 0 0 0 0 0 0 0 0 0 0 0 0 0 0 0 0 0 0 0 0 0 0 0 0 0 0 0 0 0 0 0 0 0 0 0 0 0 0 0 0 0 0 0 0 0 0 0 0 0 0 0 0 </td <td>23,400</td>	23,400
PERSONNEL COSTS 274,994 254,349 250,586 53101 Professional Services 15,470 1,500 3,700 53201 Accounting & Auditing 0 0 0 53301 Court Reporter Services 0 0 0 53401 Other Contractual Services 0 2,200 0 53501 Investigations 0 0 0 0 53601 Pension Benefits 0 0 0 0 0 54001 Travel & Per Diem 4,281 3,000 3,000 3,000 54101 Communications 1,834 2,500 2,500 5420 5450 250 54301 Utility Services 0 0 0 0 0 0 0 0 0 0 0 0 0 0 0 0 0 0 0 0 0 0 0 0 0 0 0 0 0 0 0 0	466 0
53201 Accounting & Auditing 0 0 0 53301 Court Reporter Services 0 0 0 53401 Other Contractual Services 0 2,200 0 53501 Investigations 0 0 0 53601 Pension Benefits 0 0 0 54001 Travel & Per Diem 4,281 3,000 3,000 54101 Communications 1,834 2,500 2,500 54201 Postage & Freight 6 250 250 54301 Utility Services 0 0 0 54401 Rentals & Leases 0 0 0 54501 Insurance 0 0 0 54501 Repair & Maintenance Services 1,927 2,000 2,000 54701 Printing & Binding 140 500 500 54801 Promotional Activities 0 1,500 500	250,586
53301 Court Reporter Services 0 0 0 53401 Other Contractual Services 0 2,200 0 53501 Investigations 0 0 0 53601 Pension Benefits 0 0 0 54001 Travel & Per Diem 4,281 3,000 3,000 54101 Communications 1,834 2,500 2,500 54201 Postage & Freight 6 250 250 54301 Utility Services 0 0 0 54401 Rentals & Leases 0 0 0 54501 Insurance 0 0 0 54601 Repair & Maintenance Services 1,927 2,000 2,000 54701 Printing & Binding 140 500 500 54801 Promotional Activities 0 1,500 500	3,700
53401 Other Contractual Services 0 2,200 0 53501 Investigations 0 0 0 53601 Pension Benefits 0 0 0 54001 Travel & Per Diem 4,281 3,000 3,000 54101 Communications 1,834 2,500 2,500 54201 Postage & Freight 6 250 250 54301 Utility Services 0 0 0 54401 Rentals & Leases 0 0 0 54501 Insurance 0 0 0 54601 Repair & Maintenance Services 1,927 2,000 2,000 54701 Printing & Binding 140 500 500 54801 Promotional Activities 0 1,500 500	0
53501 Investigations 0 0 0 53601 Pension Benefits 0 0 0 54001 Travel & Per Diem 4,281 3,000 3,000 54101 Communications 1,834 2,500 2,500 54201 Postage & Freight 6 250 250 54301 Utility Services 0 0 0 54401 Rentals & Leases 0 0 0 54501 Insurance 0 0 0 54601 Repair & Maintenance Services 1,927 2,000 2,000 54701 Printing & Binding 140 500 500 54801 Promotional Activities 0 1,500 500	0
53601 Pension Benefits 0 0 0 54001 Travel & Per Diem 4,281 3,000 3,000 54101 Communications 1,834 2,500 2,500 54201 Postage & Freight 6 250 250 54301 Utility Services 0 0 0 54401 Rentals & Leases 0 0 0 54501 Insurance 0 0 0 54601 Repair & Maintenance Services 1,927 2,000 2,000 54701 Printing & Binding 140 500 500 54801 Promotional Activities 0 1,500 500	0
54001 Travel & Per Diem 4,281 3,000 3,000 54101 Communications 1,834 2,500 2,500 54201 Postage & Freight 6 250 250 54301 Utility Services 0 0 0 54401 Rentals & Leases 0 0 0 54501 Insurance 0 0 0 54601 Repair & Maintenance Services 1,927 2,000 2,000 54701 Printing & Binding 140 500 500 54801 Promotional Activities 0 1,500 500	0
54101 Communications 1,834 2,500 2,500 54201 Postage & Freight 6 250 250 54301 Utility Services 0 0 0 54401 Rentals & Leases 0 0 0 54501 Insurance 0 0 0 54601 Repair & Maintenance Services 1,927 2,000 2,000 54701 Printing & Binding 140 500 500 54801 Promotional Activities 0 1,500 500	0
54201 Postage & Freight 6 250 250 54301 Utility Services 0 0 0 54401 Rentals & Leases 0 0 0 54501 Insurance 0 0 0 54601 Repair & Maintenance Services 1,927 2,000 2,000 54701 Printing & Binding 140 500 500 54801 Promotional Activities 0 1,500 500	3,000
54301 Utility Services 0 0 0 54401 Rentals & Leases 0 0 0 54501 Insurance 0 0 0 54601 Repair & Maintenance Services 1,927 2,000 2,000 54701 Printing & Binding 140 500 500 54801 Promotional Activities 0 1,500 500	2,500
54401 Rentals & Leases 0 0 0 54501 Insurance 0 0 0 54601 Repair & Maintenance Services 1,927 2,000 2,000 54701 Printing & Binding 140 500 500 54801 Promotional Activities 0 1,500 500	250
54501 Insurance 0 0 0 54601 Repair & Maintenance Services 1,927 2,000 2,000 54701 Printing & Binding 140 500 500 54801 Promotional Activities 0 1,500 500	0
54601 Repair & Maintenance Services 1,927 2,000 2,000 54701 Printing & Binding 140 500 500 54801 Promotional Activities 0 1,500 500	0
54701 Printing & Binding 140 500 500 54801 Promotional Activities 0 1,500 500	0
54801 Promotional Activities 0 1,500 500	2,000
,	500
E4004 OIL O 1 OL 0 OLI' I'	500
54901 Other Current Charges & Obligations 8 0 0	0
54931 Host Ordinance Items 992 0 0	0
55101 Office Supplies 1,296 1,200 1,200 55201 Operating Supplies 1,074 2,500 2,500	1,200
55201 Operating Supplies 1,074 2,500 2,500 55301 Road Materials & Supplies 0 0 0	2,500 0
55401 Books, Pubs, & Subs 6,292 4,000 5,000	5,000
55501 Training & Registrations 815 800 800	800
55801 Bad Debt 0 0 0	0
55901 Depreciation 0 0 0	0
OPERATING COSTS 34,134 21,950 21,950	21,950
FOACA Land	0
56101 Land 0 0 0 56201 Buildings 0 0 0	0
56201 Buildings 0 0 0 56301 Improvements Other Than Buildings 0 0 0	0
56401 Machinery & Equipment 0 0 0	0
56501 Construction in Progress 0 0 0	0
56601 Books, Publications & Library Materials 0 0 0	0
CAPITAL OUTLAY 0 0 0	0
57101 Principal 0 0 0	0
57201 Interest 0 0 0	0
57301 Other Debt Service Costs 0 0 0	0
DEBT SERVICE 0 0 0	0
58101 Aids to Governmental Agencies 0 0 0	0
58201 Aids to Private Organizations 0 0	0
58301 Other Grants and Aids 0 0 0	0
GRANTS AND AIDS 0 0 0	0
59101 Transfers 0 0 0	0
59801 Reserves000	0
NON-OPERATING COSTS 0 0 0	0
TOTAL BUDGET \$ 309,127 \$ 276,299 \$ 272,536 \$	272,536
RESOURCES	
	0=0=0=
General Fund Revenues \$ 309,127 \$ 276,299 \$ 272,536 \$	272,536
TOTAL REVENUES \$ 309,127 \$ 276,299 \$ 272,536 \$	272,536
<u> </u>	

Tourist Development Fund

FUND: Tourist Development F FUNCTION: Culture/Recreation ACTIVITY: Parks and Recreation

DEPARTMENT: Natural Resources Management
DIVISION: Marine Recreation
COST CENTER: Marine Recreation



Account	Title		Actual FY 14-15	Adopted FY 15-16	Proposed FY 16-17	Adopted FY 16-17
51101	Executive Salaries	\$	0 \$	0 \$	0 \$	0
51201	Regular Salaries & Wages		79,800	78,840	81,197	81,197
51301	Other Salaries & Wages		0	0	0	0
51401	Overtime		0	0	0	0
51501	Special pay		0	0	0	0
52101	FICA Taxes		5,654	6,031	6,212	6,212
52201 52301	Retirement Contributions Life & Health Insurance		5,854 13,722	5,724 9,000	6,106 9,000	6,106 9,000
52301	Workers' Compensation		2,228	1,944	9,000 2.045	2.045
52501	Unemployment Compensation		2,220	0	2,043	2,043
02001	PERSONNEL COSTS	-	107,258	101,539	104,560	104,560
53101	Professional Services		0	21,213	21,213	21,213
53201	Accounting & Auditing		0	0	0	0
53301	Court Reporter Services		0	0	0	0
53401	Other Contractual Services		17,349	15,500	15,500	15,500
53501	Investigations		0	0	0	0
53601	Pension Benefits		0	0	0	0
54001	Travel & Per Diem		1,528	1,500	1,500	1,500
54101	Communications		815	1,800 2,000	1,800	1,800
54201 54301	Postage & Freight Utility Services		171 499	2,000	2,000 0	2,000 0
54401	Rentals & Leases		3,765	0	0	0
54501	Insurance		1,622	1,799	1,883	1,883
54601	Repair & Maintenance Services		2,837	2,000	3,300	3,300
54701	Printing & Binding		77	1,949	849	849
54801	Promotional Activities		0	800	800	800
54901	Other Current Charges & Obligations		403	600	600	600
54931	Host Ordinance Items		0	0	0	0
55101	Office Supplies		1,095	450	450	450
55201	Operating Supplies		11,698	10,000	10,000	10,000
55301	Road Materials & Supplies		0	0	0	0
55401	Books, Pubs, & Subs		60	300	300	300
55501	Training & Registrations		950	400	400	400
55801	Bad Debt		0	0	0	0
55901	Depreciation		0	0	0	0
	OPERATING COSTS		42,871	60,311	60,595	60,595
56101	Land		0	0	0	0
56201	Buildings		0	0	0	0
56301	Improvements Other Than Buildings		16,530	0	0	0
56401	Machinery & Equipment		3,804	0	0	0
56501	Construction in Progress		0	0	0	0
56601	Books, Publications & Library Materials		0	0	0	0
	CAPITAL OUTLAY		20,334	0	0	0
57101	Principal		0	0	0	0
57201	Interest		0	0	0	0
57301	Other Debt Service Costs		0	0	0	0
	DEBT SERVICE	_	0	0	0	0
58101	Aids to Governmental Agencies		0	0	0	0
58201	Aids to Private Organizations		0	0	0	0
58301	Other Grants and Aids		0	0	0	0
	GRANTS AND AIDS	_	0	0	0	0
59101	Transfers		0	0	0	0
59801	Reserves	_	0	0	0	0
	NON-OPERATING COSTS		0	0	0	0
	TOTAL BUDGET	\$_	170,463 \$	161,850 \$	165,155 \$	165,155
	RESOURCES					
	Transfers Fund 108	\$	170,463 \$	161,850 \$	165,155 \$	165,155
	TOTAL REVENUES	\$	170,463 \$	161,850 \$	165,155 \$	165,155

DEPARTMENT: Natural Resources Management DIVISION: Marine Recreation

FUND: Other Grants & Projects
FUNCTION: Culture/Recreation
ACTIVITY: Parks and Recreation DIVISION: Marine Recreation
COST CENTER: Boating Improvement



Account	Title	_	Actual FY 14-15	Adopted FY 15-16	Proposed FY 16-17	Adopted FY 16-17
51101	Executive Salaries	\$	0 \$	0 \$	0 \$	0
51201	Regular Salaries & Wages		0	0	0	0
51301	Other Salaries & Wages		0	0	0	0
51401	Overtime		0	0	0	0
51501	Special pay		0	0	0	0
52101	FICA Taxes		0	0	0	0
52201	Retirement Contributions		0	0	0	0
52301	Life & Health Insurance		0	0	0	0
52401	Workers' Compensation		0	0	0	0
52501	Unemployment Compensation PERSONNEL COSTS	_	0 -	0 0	0 -	0
53101	Professional Services		0	2,000	2,000	2,000
53201	Accounting & Auditing		0	0	0	0
53301	Court Reporter Services		0	0	0	0
53401	Other Contractual Services		4,680	5,000	5,000	5,000
53501	Investigations		0	0	0	0
53601	Pension Benefits		0	0	0	0
54001	Travel & Per Diem		0	0	0	0
54101	Communications		0	0	0	0
54201	Postage & Freight		0	0	0	0
54301	Utility Services		516	0	0	0
54401	Rentals & Leases		6,232	2,100	2,100	2,100
54501	Insurance		0	0	0	0
54601	Repair & Maintenance Services		1,405	7,900	7,900	7,900
54701	Printing & Binding		0	0	0	0
54801	Promotional Activities		0	0	0	0
54901	Other Current Charges & Obligations		0	0	0	0
55101	Office Supplies		0	0	0	0
55201	Operating Supplies		1,120	3,000	3,000	3,000
55301	Road Materials & Supplies		0	0	0	0
55401	Books, Publications, Subscriptions & Memberships		0	0	0	0
55501	Training & Registrations		0	0	0	0
55801	Bad Debts		0	0	0	0
55901	Depreciation	_	0	0	0	0
	OPERATING COSTS		13,952	20,000 \$	20,000	20,000
56101	Land		0	20,000	0	0
56201	Buildings		0	0	0	0 50.000
56301 56401	Improvements Other Than Buildings Machinery & Equipment		3,115 0	38,000 0	58,000 0	58,000 0
56501	* ' '		0	0	0	0
56601	Construction in Progress Books, Publications & Library Materials		0	0	0	0
30001	CAPITAL OUTLAY	_	3,115	58,000	58,000	58,000
57101	Principal		0	0	0	0
57201	Interest		0	0	0	0
57301	Other Debt Service Costs	_	0	0	0	0
	DEBT SERVICE		0	0	0	0
58101	Aids to Governmental Agencies		0	0	0	0
58201	Aids to Private Organizations		0	0	0	0
58301	Other Grants and Aids		0	0	0	0
	GRANTS AND AIDS	_	0	0	0	0
59101	Transfers		0	0	0	0
59801	Reserves	_	0	0	0	0
	NON-OPERATING COSTS		0	0	0	0
	TOTAL BUDGET	\$	17,067 \$	78,000 \$	78,000 \$	78,000
	RESOURCES					
		Ф.	47.007.0	70.000 *	70 000 *	70.000
	Florida Boating Improvement Revenues	\$	17,067 \$	78,000 \$	78,000 \$	78,000
	TOTAL REVENUES	\$	17,067 \$	78,000 \$	78,000 \$	78,000

FUND: General Fund DEPARTMENT: Natural Resources Management FUNCTION: Physical Environment DIVISION: Natural Resource Conservation ACTIVITY: Conservation/Resource Management COST CENTER: Natural Resource Conservation



Account	Title		Actual FY 14-15	Adopted FY 15-16	Proposed FY 16-17	Adopted FY 16-17
51101	Executive Salaries	\$	0 \$	0 \$	0 \$	0
51201	Regular Salaries & Wages		175,492	158,708 0	163,481 0	163,481
51301 51401	Other Salaries & Wages Overtime		0	0	0	0
51501	Special pay		0	0	0	0
52101	FICA Taxes		12,691	12,141	12,507	12,507
52201	Retirement Contributions		15,258	15,743	16,525	16,525
52301	Life & Health Insurance		33,219	27,000	27,000	27,000
52401	Workers' Compensation		4,363	4,438	4,773	4,773
52501	Unemployment Compensation PERSONNEL COSTS	_	241,023	218,030	224,286	224,286
53101	Professional Services		0	0	0	0
53201	Accounting & Auditing		0	0	0	0
53301	Court Reporter Services		0	0	0	0
53401	Other Contractual Services		0	0	0	0
53501	Investigations		0	0	0	0
53601	Pension Benefits		0	0	0	0
54001	Travel & Per Diem		1,565	800	800	800
54101	Communications		1,043	1,100	1,100	1,100
54201 54201	Postage & Freight		77 0	100 0	100 0	100 0
54301 54401	Utility Services Rentals & Leases		5,544	5,544	5,544	5,544
54501	Insurance		0,344	0,344	0,544	0,544
54601	Repair & Maintenance Services		1,204	1,000	1,000	1,000
54701	Printing & Binding		0	0	0	0
54801	Promotional Activities		0	0	0	0
54901	Other Current Charges & Obligations		0	0	0	0
54931	Host Ordinance Items		0	0	0	0
55101	Office Supplies		160	300	300	300
55201	Operating Supplies		307	800	800	800
55301 55401	Road Materials & Supplies		0 283	0 350	0 350	0 350
55401 55501	Books, Pubs, & Subs Training & Registrations		263 125	750	750	750
55801	Bad Debts		0	730	0	0
55901	Depreciation		0	0	0	0
	OPERATING COSTS		10,308	10,744	10,744	10,744
56101	Land		0	0	0	0
56201	Buildings		0	0	0	0
56301	Improvements Other Than Buildings		0	0	0	0
56401	Machinery & Equipment		0	0	0	0
56501	Construction in Progress		0	0	0	0
56601	Books, Publications & Library Materials	_	0	0	0	0
	CAPITAL OUTLAY		0	0	0	0
57101	Principal		0	0	0	0
57201	Interest		0	0	0	0
57301	Other Debt Service Costs	_		0		0
	DEBT SERVICE		0	0	0	0
58101	Aids to Governmental Agencies		0	0	0	0
58201	Aids to Private Organizations		0	0	0	0
58301	Other Grants and Aids	_	0	0	0	0
	GRANTS AND AIDS		0	0	0	0
59101	Transfers		0	0	0	0
59801	Reserves		0	0	0	0
	NON-OPERATING COSTS		0	0	0	0
	TOTAL BUDGET	\$	251,331 \$	228,774 \$	235,030 \$	235,030
		_				
	RESOURCES					
	General Fund Revenues	\$	251,331 \$	228,774 \$	235,030 \$	235,030
	TOTAL REVENUES	\$	251,331 \$	228,774 \$	235,030 \$	235,030
		_			<u> </u>	.,

DEPARTMENT: Natural Resources Management DIVISION: RESTORE

FUND: Gulf Coast Restoration Fund FUNCTION: Physical Environment ACTIVITY: Conservation/Resource Management DIVISION: RESTORE COST CENTER: RESTORE Planning Assistance



Account	Title		Actual FY 14-15	Adopted FY 15-16	Proposed FY 16-17	Adopted FY 16-17
51101	Executive Salaries	\$	0 \$	0 \$	0 \$	0
51201	Regular Salaries & Wages		0	0	44,455	44,455
51301 51401	Other Salaries & Wages Overtime		0	0 0	0	0
51401 51501	Special pay		0	0	0	0
52101	FICA Taxes		0	0	3,401	3,401
52201	Retirement Contributions		0	0	3,343	3,343
52301	Life & Health Insurance		0	0	9,000	9,000
52401	Workers' Compensation		0	0	112	112
52501	Unemployment Compensation		0	0	0	0
	PERSONNEL COSTS	_	0	0	60,311	60,311
53101	Professional Services		0	0	0	0
53201	Accounting & Auditing		0	0	0	0
53301	Court Reporter Services		0	0	0	0
53401	Other Contractual Services		0	0	0	0
53501	Investigations		0	0	0	0
53601	Pension Benefits		0	0	0	0
54001	Travel & Per Diem		0	0	0	0
54101	Communications		0	0	0	0
54201	Postage & Freight		0	0	0	0
54301	Utility Services		0	0	0	0
54401	Rentals & Leases		0	0	0	0
54501	Insurance		0	0	0	0
54601	Repair & Maintenance Services		0	0	0	0
54701	Printing & Binding		0	0	0	0
54801	Promotional Activities		0	0	0	0
54901	Other Current Charges & Obligations		0	0	0	0
54931	Host Ordinance Items		0	0	0	0
55101	Office Supplies		0	0	0	0
55201	Operating Supplies		0	0	0	0
55301	Road Materials & Supplies		0	0	0	0
55401	Books, Publications, Subscriptions & Memberships		0	0	0	0
55501	Training & Registration		0	0	0	0
55801	Bad Debt		0	0	0	0
55901	Depreciation OPERATING COSTS	_	0 -	0 0	0 0	0
56101	Land		0	0	0	0
56201	Buildings		0	0	0	0
56301	Improvements Other Than Buildings		0	0	0	0
56401	Machinery & Equipment		0	0	0	0
56501	Construction in Progress		0	0	0	0
56601	Books, Publications & Library Materials		0	0	0	0
56801	Intangible Assets		0	0	0	0
	CAPITAL OUTLAY		0	0	0	0
57101	Principal		0	0	0	0
57201	Interest		0	0	0	0
57301	Other Debt Service Costs	_	0	0	0	0
	DEBT SERVICE		0	0	0	0
58101	Aids to Governmental Agencies		0	0	0	0
58201	Aids to Private Organizations		0	0	0	0
58301	Other Grants and Aids		0	0	0	0
	GRANTS AND AIDS		0	0	0	0
59101	Transfers		0	0	0	0
59801	Reserves		0	0	0	0
	NON-OPERATING COSTS		0	0	0	0
	TOTAL BURGET	Φ.	0.0	ο Φ	00 044 (00.044
	TOTAL BUDGET	\$_	0 \$	0 \$	60,311 \$	60,311
	RESOURCES					
	General Fund Revenues	\$	0 \$	0 \$	60,311 \$	60,311
		, -				
	TOTAL REVENUES	\$_	0 \$	0 \$	60,311 \$	60,311

FUND: General Fund DEPARTMENT: Natural Resources Management
FUNCTION: Physical Environment DIVISION: Water Quality & Land Management
ACTIVITY: Conservation/Resource Management COST CENTER: Water Quality & Land Management



Account	Title		Actual FY 14-15	Adopted FY 15-16	Proposed FY 16-17	Adopted FY 16-17
51101	Executive Salaries	\$	0 \$	0 \$	0 \$	0
51201	Regular Salaries & Wages		320,628	316,777	320,354	320,354
51301	Other Salaries & Wages		0	0	0	0
51401	Overtime		0	0	0	0
51501	Special pay		0	0	0	0
52101 52201	FICA Taxes Retirement Contributions		23,617 23,523	24,233 22,998	24,507 24,091	24,507 24,091
52301	Life & Health Insurance		54,313	45,000	45,000	45,000
52401	Workers' Compensation		5,692	5,299	6,021	6,021
52501	Unemployment Compensation		0	0	0	0
	PERSONNEL COSTS		427,772	414,307	419,973	419,973
53101	Professional Services		0	0	80,000	80,000
53201	Accounting & Auditing		0	0	0	0
53301	Court Reporter Services		0	0	0	0
53401	Other Contractual Services		13,349	12,247	12,247	12,247
53501	Investigations		0	0	0	0
53601 54001	Pension Benefits Travel & Per Diem		0 1,353	0 1,000	0 1,000	0 1,000
54101	Communications		5,171	4,100	8,300	8,300
54201	Postage & Freight		1,281	300	300	300
54301	Utility Services		0	0	0	0
54401	Rentals & Leases		2,319	800	800	800
54501	Insurance		0	0	0	0
54601	Repair & Maintenance Services		16,931	24,000	30,000	30,000
54701	Printing & Binding		548	0	0	0
54801	Promotional Activities		0	0	0	0
54901	Other Current Charges & Obligations		5,469	500	500	500
54931 55101	Host Ordinance Items Office Supplies		0 880	0 950	0 950	0 950
55201	Operating Supplies		26,685	24,968	43,968	43,968
55301	Road Materials & Supplies		20,000	24,300	45,900	43,900
55401	Books, Pubs, & Subs		1,934	1,635	1,635	1,635
55501	Training & Registrations		1,155	1,200	1,200	1,200
55801	Bad Debt		0	0	0	0
55901	Depreciation	_	0	0	0	0
	OPERATING COSTS		77,075	71,700	180,900	180,900
56101	Land		0	0	0	0
56201	Buildings		0	0	0	0
56301	Improvements Other Than Buildings		0	0	0	0
56401	Machinery & Equipment		90,741	0	0	0
56501	Construction in Progress		0	0	0	0
56601	Books, Publications & Library Materials	_	0 744	0	0	0
	CAPITAL OUTLAY		90,741	0	0	0
57101	Principal		0	0	0	0
57201	Interest		0	0	0	0
57301	Other Debt Service Costs	_	0 _	0 0	0 -	0
	DEBT SERVICE		0	U	Ü	0
58101	Aids to Governmental Agencies		0	0	0	0
58201	Aids to Private Organizations		0	0	0	0
58301	Other Grants and Aids	_	0	0	0	0
	GRANTS AND AIDS		0	0	0	0
59101	Transfers		0	0	0	0
59801	Reserves	_	0	0	0	0
	NON-OPERATING COSTS		0	0	0	0
	TOTAL BUDGET	\$_	595,589 \$	486,007 \$	600,873 \$	600,873
	RESOURCES					
		•	F05 500 A	400 007 *	000 070 *	000 070
	General Fund Revenues	\$	595,589 \$	486,007 \$	600,873 \$	600,873
	TOTAL REVENUES	\$	595,589 \$	486,007 \$	600,873 \$	600,873
						_

FUND: Escambia Restricted Fund FUNCTION: Physical Environment ACTIVITY: Conservation/Resource Management

DEPARTMENT: Natural Resources Management
DIVISION: Water Quality & Land Management
COST CENTER: National Pollutant Discharge (NPDES) Grant



STUDI	Account	Title		Actual FY 14-15	Adopted FY 15-16	Proposed FY 16-17	Adopted FY 16-17
St201 Regular Salarine & Wages 78,286 82,289 85,325 85,325 81010 O							
151301 Other Stalaries & Wages 0			\$			•	
St401 Overtime					,		
Second S		· ·					
S2101 FICA Taxes							
S2201 Retirement Contributions 6.840 5.986 6.417 6.417 52301 Life & Health Insurance 26.355 18,000 15,300 15,300 52401 Workers' Compensation 2.336 1,844 2,023 2,023 2,023 2,023 2,023 2,023 2,023 2,023 2,023 2,023 2,023 2,023 2,023 2,023 2,023 2,023 2,023 2,023 2,023 2,023 2,023 2,023 2,023 2,023 2,023 2,023 2,023 2,023 2,023 2,023 2,023 2,023 2,023 2,023 2,023 2,023 2,023 2,023 2,023 2,023 2,023 2,023 2,023 2,023 2,023 2,023 2,023 2,023 2,023 2,023 2,023 2,023 2,023 2,023 2,023 2,023 2,023 2,023 2,023 2,023 2,023 2,023 2,023 2,023 2,023 2,023 2,023 2,023 2,023 2,023 2,023 2,023 2,023 2,023 2,023 2,023 2,023 2,023 2,023 2,023 2,023 2,023 2,023 2,023 2,023 2,023 2,023 2,023 2,023 2,023 2,023 2,023 2,023 2,023 2,023 2,023 2,023 2,023 2,023 2,023 2,023 2,023 2,023 2,023 2,023 2,023 2,023 2,023 2,023 2,023 2,023 2,023 2,023 2,023 2,023 2,023 2,023 2,023 2,023 2,023 2,023 2,023 2,023 2,023 2,023 2,023 2,023 2,023 2,023 2,023 2,023 2,023 2,023 2,023 2,023 2,023 2,023 2,023 2,023 2,023 2,023 2,023 2,023 2,023 2,023 2,023 2,023 2,023 2,023 2,023 2,023 2,023 2,023 2,023 2,023 2,023 2,023 2,023 2,023 2,023 2,023 2,023 2,023 2,023 2,023 2,023 2,023 2,023 2,023 2,023 2,023 2,023 2,023 2,023 2,023 2,023 2,023 2,023 2,023 2,023 2,023 2,023 2,023 2,023 2,023 2,023 2,023 2,023 2,023 2,023 2,023 2,023 2,023 2,023 2,023 2,023 2,023 2,023 2,023 2,023 2,023 2,023 2,023 2,023 2,023 2,023 2,023 2,023 2,023 2,023 2,023 2,023 2,023 2,023 2,023 2,023 2,023 2,023 2,023 2,023 2,023 2,023 2,023 2,023 2,023 2,023 2,023 2,023 2,023 2,023 2,023 2,023 2,0							
S2301 Life & Health Insurance 26,355 18,000 15,300 15,300 52,001 10 10 10 10 10 10 10							
Demployment Compensation							
PERSONNEL COSTS		•				,	,
53201	52501		_				
Sa301 Court Reporter Services 0 0 0 0 0 0 0 0 0	53101	Professional Services		0	0	0	0
53401 Other Contractual Services 9,149 5,000 7,405 7,405 53501 Pension Benefits 0 0 0 0 0 0 0 0 0	53201	Accounting & Auditing					
53501 Investigations 0	53301	Court Reporter Services		0	0	0	0
Sa801	53401	Other Contractual Services		9,149	5,000	7,405	7,405
S4001 Travel & Per Diem		Investigations					
S4101 Communications							
S4201							
S4301 Utility Services		Communications					
S4401 Rentals & Leases							
S4501 Insurance							
Select Repair & Maintenance Services 3,217 10,418 10,415 10,415 54701 Printing & Binding 99 0 0 0 0 0 0 0 0							
S4701							
S4801 Promotional Activities 0 0 0 0 0 0 0 0 0		•		,			,
S4901 Other Current Charges & Obligations 200 0 0 0 0 0 0 0 0							
S4931				-			
55101 Office Supplies 0		3 3					
55201 Operating Supplies 10,586 12,311 11,688 11,688 55301 Road Materials & Supplies 0 0 0 0 0 0 0 0 0							
55301 Road Materials & Supplies 0 0 0 0 0 0 0 0 0		• • • • • • • • • • • • • • • • • • • •					
S5401 Books, Pubs, & Subs 0 0 0 0 0 0 0 0 0							
S5501 Training & Registrations 0 800 800 800 85801 Bad Debt 0 0 0 0 0 0 0 0 0		• • • • • • • • • • • • • • • • • • • •					
Section Bad Debt							
Depreciation							
OPERATING COSTS 23,250 28,529 30,308 30,308 56101 Land 0 0 0 0 0 56201 Buildings 0 0 0 0 0 56301 Improvements Other Than Buildings 0 0 0 0 0 56301 Machinery & Equipment 3,350 0 0 0 0 0 0 0 0 0 0 0 0 0 0 0 0 0 0 0 0 0 0 0 0 0 0 0 0 0 0 0 0 0 0 0 0 0 0 0 0 0 0 0 0 0 0 0 0 0 0 0 0 0 0 0 0 0 0 0 0 0 0 0 0 0 0 0 0							
56201 Buildings 0 0 0 0 56301 Improvements Other Than Buildings 0 0 0 0 56401 Machinery & Equipment 3,350 0 0 0 0 56501 Construction in Progress 0 0 0 0 0 56601 Books, Publications & Library Materials 0 0 0 0 0 CAPITAL OUTLAY 3,350 0 0 0 0 0 57101 Principal 0 0 0 0 0 0 57201 Interest 0 0 0 0 0 0 0 0 0 0 0 0 0 0 0 0 0 0 0 0 0 0 0 0 0 0 0 0 0 0 0 0 0 0 0 0 0 0 0 0	55901		-				
56301 Improvements Other Than Buildings 0 0 0 0 56401 Machinery & Equipment 3,350 0 0 0 56501 Construction in Progress 0 0 0 0 56601 Books, Publications & Library Materials 0 0 0 0 56601 Principal 0 0 0 0 0 57101 Principal 0 0 0 0 0 57301 Interest 0 0 0 0 0 57301 Other Debt Service Costs 0 0 0 0 0 58101 Aids to Governmental Agencies 0 0 0 0 0 58201 Aids to Private Organizations 0 0 0 0 0 58301 Other Grants and Aids 0 0 0 0 0 59801 Transfers 0 0 0 0 0	56101	Land		0	0	0	0
56401 Machinery & Equipment 3,350 0 0 0 56501 Construction in Progress 0 0 0 0 0 56601 Books, Publications & Library Materials 0 0 0 0 0 56601 Books, Publications & Library Materials 0 0 0 0 0 57101 Principal 0 0 0 0 0 0 57201 Interest 0 0 0 0 0 0 0 57301 Other Debt Service Costs 0 0 0 0 0 0 0 0 0 0 0 0 0 0 0 0 0 0 0 0 0 0 0 0 0 0 0 0 0 0 0 0 0 0 0 0 0 0 0 0 0 0 0 0 0	56201	Buildings		0	0	0	0
56501 Construction in Progress 0 0 0 0 0 0 0 0 0 0 0 0 0 0 0 0 0 0 0 0 0 0 0 0 0 0 0 0 0 0 0 0 0 0 0 0 0 0 0 0 0 0 0 0 0 0 0 0 0 0 0 0 0 0 0 0 0 0 0 0 0 0 0 0 0 0 0 0 0 0 0 0 0 0 0 0 0 0 0 0 0 0 0 0 0 0 0 0 0 0 0 0 0 0 0 0 0 0 0 0 0 0 0 0	56301				0	0	0
56601 Books, Publications & Library Materials CAPITAL OUTLAY 0 0 0 0 0 0 0 0 0 0 0 0 0 0 0 0 0 0 0 0 0 0 0 0 0 0 0 0 0 0 0 0 0 0 0 0 0 0 0 0 0 0 0 0 0 0 0 0 0 0 0 0 0 0 0 0 0 0 0 0 0 0 0 0 0 0 0 0 0 0 0 0 0 0 0 0 0 0 0 0 0 0 0 0 0 0 0 0 0 0 0 0 0 0 0 0 0 0 0 0 0 0	56401	Machinery & Equipment		3,350			
CAPITAL OUTLAY 3,350 0 0 0 0 0 0 0 0 0	56501			0		0	0
57201 Interest 0 0 0 0 57301 Other Debt Service Costs 0 0 0 0 DEBT SERVICE 0 0 0 0 58101 Aids to Governmental Agencies 0 0 0 0 58201 Aids to Private Organizations 0 0 0 0 58301 Other Grants and Aids 0 0 0 0 GRANTS AND AIDS 0 0 0 0 59101 Transfers 0 0 0 0 59801 Reserves 0 2,624 0 0 NON-OPERATING COSTS 0 2,624 0 0 TOTAL BUDGET \$ 146,651 \$ 145,900 \$ 145,900 \$ 145,900 \$ 145,900 RESOURCES \$ 34,402 28,500 28,500 28,500	56601		_				
57201 Interest 0 0 0 0 57301 Other Debt Service Costs 0 0 0 0 DEBT SERVICE 0 0 0 0 58101 Aids to Governmental Agencies 0 0 0 0 58201 Aids to Private Organizations 0 0 0 0 58301 Other Grants and Aids 0 0 0 0 GRANTS AND AIDS 0 0 0 0 59101 Transfers 0 0 0 0 59801 Reserves 0 2,624 0 0 NON-OPERATING COSTS 0 2,624 0 0 TOTAL BUDGET \$ 146,651 \$ 145,900 \$ 145,900 \$ 145,900 \$ 145,900 RESOURCES \$ 34,402 28,500 28,500 28,500	57101	Principal		0	0	0	0
57301 Other Debt Service Costs DEBT SERVICE 0 0 0 0 0 58101 Aids to Governmental Agencies 0 0 0 0 0 0 0 0 0 0 0 0 0 0 0 0 0 0 0 0 0 0 0 0 0 0 0 0 0 0 0 0 0 0 0 0 0 0 0 0 0 0 0 0 0 0 0 0 0 0 0 0 0 0 0 0 0 0 0 0 0 0 0 0 0 0 0 0 0 0 0 0 0 0 0 0 0 0 0 0 0 0 0 0 0 0 0 0 0 0 0 0 0							
DEBT SERVICE 0 0 0 0 58101 Aids to Governmental Agencies 0 0 0 0 58201 Aids to Private Organizations 0 0 0 0 0 58301 Other Grants and Aids On Ondown Grants and Aids On Ondown Grants AND AIDS 0 0 0 0 0 0 0 0 0 0 0 0 0 0 0 0 0 0 0 0 0 0 0 0 0 0 0 0 0 0 0 0 0 0 0 0 0 0 0 0 0 0 0 0 0 0 0 0 0 0 0 0 0 0 0 0 0 0 0 0 0 0 0 0 0 0 0 0 0 0 0 0 0 0 0 0							
58201 Aids to Private Organizations 0 0 0 0 0 0 0 0 0 0 0 0 0 0 0 0 0 0 0 0 0 0 0 0 0 0 0 0 0 0 0 0 0 0 0 0 0 0 0 0 0 0 0 0 0 0 0 0 0 0 0 0 0 0 0 0 0 0 0 0 0 0 0 0 0 0 0 0 0 0 0 0 0 0 0 0 0 0 0 0 0 0 0 0 0 0 0 0 0 0 0 0 0 0 0 0 0 0 0 0 0 0 0	37301		_				
58301 Other Grants and Aids GRANTS AND AIDS 0 0 0 0 59101 Transfers 0 0 0 0 0 59801 Reserves 0 2,624 0 0 0 NON-OPERATING COSTS 0 2,624 0 0 0 0 TOTAL BUDGET \$ 146,651 \$ 145,900 \$ 145,900 \$ 145,900 \$ 145,900 \$ 145,900 \$ 145,900 \$ 145,900 \$ 145,900 \$ 145,900 \$ 145,900 \$ 145,900 \$ 145,900 \$ 145,900 \$ 145,900 \$ 145,900 \$ 145,900 \$ 145,900 \$ 145,900 \$ 145,900 \$ 145,900 \$ 145,900 \$ 145,900 \$ 145,900 \$ 145,900 \$ 145,900 \$ 145,900 \$ 145,900 \$ 145,900 \$ 145,900 \$ 145,900 \$ 145,900 \$ 145,900 \$ 145,900 \$ 145,900 \$ 145,900 \$ 145,900 \$ 145,900 \$ 145,900 \$ 145,900 \$ 145,900 \$ 145,900 \$ 145,900 \$ 145,900 \$ 145,900 \$ 145,900 \$ 145,900 \$ 145,900 \$ 145,900	58101			0	0	0	0
GRANTS AND AIDS 0 0 0 0 59101 Transfers 0 0 0 0 59801 Reserves 0 2,624 0 0 NON-OPERATING COSTS 0 2,624 0 0 TOTAL BUDGET \$ 146,651 \$ 145,900 \$ 145,900 \$ 145,900 RESOURCES Grant Revenues \$ 112,249 \$ 117,400 \$ 117,400 \$ 117,400 NPDES Services 34,402 28,500 28,500 28,500	58201	Aids to Private Organizations		0	0	0	0
59101 Transfers 0 0 0 0 0 0 0 0 0 0 0 0 0 0 0 0 0 0 0 0 0 0 0 0 0 0 0 0 0 0 0 0 0 0 0 0 0 0 0 0 0 0 0 0 0 0 0 0 0 0 0 0 0 0 0 0 0 0 0 0 0 0 0 0 0 0 0 0 0 0 0 0 0 0 0 0 0 0 0 0 0 0 0 0 0 0 0 0 0 0 0 0 0 0 0 0 0 0 0 0 0 0 0 0 <	58301		_				
59801 Reserves NON-OPERATING COSTS 0 2,624 0 0 TOTAL BUDGET \$ 146,651 \$ 145,900 \$ 145,900 \$ 145,900 \$ 145,900 \$ 145,900 \$ 145,900 \$ 145,900 RESOURCES Grant Revenues NPDES Services \$ 112,249 \$ 117,400 \$ 117,400 \$ 117,400 \$ 117,400 \$ 28,500		GRANTS AND AIDS			-	· ·	0
NON-OPERATING COSTS 0 2,624 0 0 TOTAL BUDGET \$ 146,651 \$ 145,900 \$ 145,900 \$ 145,900 \$ 145,900 \$ 145,900 RESOURCES Grant Revenues NPDES Services \$ 112,249 \$ 117,400 \$ 117,400 \$ 117,400 \$ 117,400 NPDES Services 34,402 28,500 28,500 28,500							
TOTAL BUDGET \$ 146,651 \$ 145,900 \$ 145,900 \$ 145,900 \$ 145,900 \$ 145,900 \$ 145,900 \$ 145,900 \$ 145,900 \$ 145,900 \$ 145,900 \$ 145,900 \$ 145,900 \$ 145,900 \$ 145,900 \$ 145,900 \$ 145,900 \$ 145,900 \$ 145,900 \$ 145,900 \$ 145,900 \$ 145,900 \$ 145,900 \$ 145,900 \$ 145,900 \$ 145,900 \$ 145,900 \$ 145,900 \$ 145,900 \$ 145,900 \$ 145,900 \$ 145,900 \$ 145,900 \$ 145,900 \$ 145,900 \$ 145,900 \$ 145,900 \$ 145,900 \$ 145,900 \$ 145,900 \$ 145,900 \$ 145,900 \$ 145,900 \$ 145,900 \$ 145,900 \$ 145,900 \$ 145,900 \$ 145,900 \$ 145,900 \$ 145,900 \$ 145,900 \$ 145,900 \$ 145,900 \$ 145,900 \$ 145,900 \$ 145,900 \$ 145,900 \$ 145,900 \$ 145,900 \$ 145,900 \$ 145,900 \$ 145,900 \$ 145,900 \$ 145,900 \$ 145,900 \$ 145,900 \$ 145,900 \$ 145,900 \$ 145,900 \$ 145,900 \$ 145,900 \$ 145,900 \$ 145,900 \$ 145,900 \$ 145,900 \$ 145,900 \$ 145,900 \$ 145,900 \$ 145,900 \$ 145,900 \$ 145,900 \$ 145,900 \$ 145,900 \$ 145,900 \$ 145,900 \$ 145,900 \$ 145,900 \$ 145,900 \$ 145,900 \$ 145,900 \$ 145,900 \$ 145,900 \$ 145,900 \$ 145,900 \$ 145,900 \$ 145,900 \$ 145,900 \$ 145,900 \$ 145,900 \$ 145,900 \$ 145,900 \$ 145,900 \$ 145,900 \$ 145,900 \$ 145,900 \$ 145,900 \$ 145,900 \$ 145,900 \$ 145,900 \$ 145,900 \$ 145,900 \$ 145,900 \$ 145,900 \$ 145,900 \$ 145,900 \$ 145,900 \$ 145,900 \$ 145,900 \$ 145,900 \$ 145,900 \$ 145,900 \$ 145,900 \$ 145,900 \$ 145,900 \$ 145,900 \$ 145,900 \$ 145,900 \$ 145,900 \$ 145,900 \$ 145,900 \$ 145,900 \$ 145,900 \$ 145,900 \$ 145,900 \$ 145,900 \$ 145,900 \$ 145,900 \$ 145,900 \$ 145,900 \$ 145,900 \$ 145,900 \$ 145,900 \$ 145,900 \$ 145,900 \$ 145,900 \$ 145,900 \$ 145,900 \$ 145,900 \$ 145,900 \$ 145,900 \$ 145,900 \$ 145,900 \$ 145,900 \$ 145,900 \$ 145,900 \$ 145,900 \$ 145,900 \$ 145,900 \$ 145,900 \$ 145,900 \$ 145,900 \$ 145,900 \$ 145,900 \$ 145,900 \$ 145,900 \$ 145,900 \$ 145,900 \$ 145,900 \$ 145,900 \$ 145,900 \$ 145,900 \$ 145,900 \$ 145,900 \$ 145,900 \$ 145,900 \$ 145,900 \$ 145,900 \$ 145,900 \$ 145,900 \$ 145,900 \$ 145,900 \$ 145,900 \$ 145,900 \$ 145,900 \$ 145,900 \$ 145,900 \$ 145,900 \$ 145,900 \$ 145,900 \$ 145,900 \$ 145,900 \$ 145,900 \$ 145,900 \$ 145,900 \$ 145,900 \$ 145,900 \$ 145,900 \$ 145,900 \$ 145,900 \$ 145,900 \$ 145,900 \$ 145,900 \$ 145,900 \$ 1	59801		_				0
RESOURCES Grant Revenues \$ 112,249 \$ 117,400 \$ 117,400 \$ 117,400 NPDES Services 34,402 28,500 28,500 28,500		NON-OPERATING COSTS		0	2,624	0	0
Grant Revenues \$ 112,249 \$ 117,400 \$ 117,400 \$ 117,400 NPDES Services 34,402 28,500 28,500 28,500		TOTAL BUDGET	\$_	146,651 \$	145,900 \$	145,900 \$	145,900
Grant Revenues \$ 112,249 \$ 117,400 \$ 117,400 \$ 117,400 NPDES Services 34,402 28,500 28,500 28,500		DEGGURGES					
NPDES Services 34,402 28,500 28,500 28,500		KESOURCES					
		Grant Revenues	\$	112,249 \$	117,400 \$	117,400 \$	117,400
TOTAL REVENUES \$ 146,651 \$ 145,900 \$ 145,900 \$ 145,900		NPDES Services		34,402	28,500	28,500	28,500
101AL REVENUES \$ 140,001 \$ 145,900 \$ 145,900 \$ 145,900		TOTAL DEVENUES	_ф —	4.4C CE4 C	44E 000 ft	14F 000 ft	145.000
		IOTAL REVENUES	Ф =	140,051 \$	140,900 \$	140,900 \$	145,900

FUND: Other Grants & Projects

DEPARTMENT: Natural Resources Management UVISION: Water Quality & Land Management COST CENTER: FDEP LID Monitoring

FUNCTION: Other Grants & Projects
FUNCTION: Physical Environment
ACTIVITY: Conservation/Resource Management



Account	Title		Actual FY 14-15	Adopted FY 15-16	Proposed FY 16-17	Adopted FY 16-17
51101	Executive Salaries	\$	0 \$	0 \$	0 \$	0
51201	Regular Salaries & Wages		19,191	31,150	46,368	46,368
51301	Other Salaries & Wages		0	0	0	0
51401	Overtime		0	0	0	0
51501	Special pay		0	0	0	0
52101	FICA Taxes		1,436	2,383	3,547	3,547
52201	Retirement Contributions		1,434	2,261	3,486	3,486
52301 52401	Life & Health Insurance Workers' Compensation		5,785 64	9,000 1,583	11,700 2,065	11,700 2,065
52501	Unemployment Compensation		0	1,565	2,003	2,003
02001	PERSONNEL COSTS	_	27,910	46,377	67,166	67,166
53101	Professional Services		0	0	0	0
53201	Accounting & Auditing		0	0	0	0
53301	Court Reporter Services		0	0	0	0
53401	Other Contractual Services		0	8,900	8,900	8,900
53501	Investigations		0	0	0	0
53601	Pension Benefits		0	0	0	0
54001 54101	Travel & Per Diem Communications		0 0	0	0	0
54201	Postage & Freight		0	0	0	0
54301	Utility Services		0	0	0	0
54401	Rentals & Leases		0	0	0	0
54501	Insurance		0	0	0	0
54601	Repair & Maintenance Services		0	300	300	300
54701	Printing & Binding		0	0	0	0
54801	Promotional Activities		0	0	0	0
54901	Other Current Charges & Obligations		0	0	0	0
55101	Office Supplies		0	800	800	800
55201	Operating Supplies		107	0	0	0
55301 55401	Road Materials & Supplies Books, Pubs, & Subs		0	0	0	0
55501	Training & Registrations		0	0	0	0
55801	Bad Debt		0	0	0	0
55901	Depreciation		0	0	0	0
	OPERATING COSTS		107	10,000	10,000	10,000
56101	Land		0	0	0	0
56201	Buildings		0	0	0	0
56301	Improvements Other Than Buildings		0	0	0	0
56401	Machinery & Equipment		0	0	0	0
56501	Construction in Progress		0	0	0	0
56601	Books, Publications & Library Materials CAPITAL OUTLAY	_	0 0	0 0	0 0	0
57101	Principal		0	0	0	0
57201	Interest		0	0	0	0
57301	Other Debt Service Costs		0	0	0	0
	DEBT SERVICE		0	0	0	0
58101	Aids to Governmental Agencies		0	0	0	0
58201	Aids to Private Organizations		0	0	0	0
58301	Other Grants and Aids		0	0	0	0
	GRANTS AND AIDS	_	0	0	0	0
59101	Transfers		0	0	0	0
59801	Reserves	_	0	0	0	0
	NON-OPERATING COSTS		0	0	0	0
	TOTAL BUDGET	\$_	28,017 \$	56,377 \$	77,166 \$	77,166
	RESOURCES					
	Grant Revenues	\$	28,017 \$	56,377 \$	77,166 \$	77,166
	TOTAL REVENUES	\$_	28,017 \$	56,377 \$	77,166 \$	77,166

FUND: Escambia County Restricted Fund
FUNCTION: Physical Environment
ACTIVITY: Conservation/Resource Management

DEPARTMENT: DIVISION: COST CENTER: Natural Resources Management Water Quality & Land Management Tree Mitigation Fees



Account	Title		Actual FY 14-15	Adopted FY 15-16	Proposed FY 16-17	Adopted FY 16-17
						_
51101	Executive Salaries	\$	0 \$	0 \$	0 \$	0
51201 51201	Regular Salaries & Wages		0	0	0	0
51301 51401	Other Salaries & Wages Overtime		0	0	0	0
51401 51501	Special pay		0	0	0	0
52101	FICA Taxes		0	0	0	0
52201	Retirement Contributions		0	0	0	0
52301	Life & Health Insurance		0	0	0	0
52401	Workers' Compensation		0	0	0	0
52501	Unemployment Compensation		0	0	0	0
	PERSONNEL COSTS		0	0	0	0
53101	Professional Services		0	0	0	0
53201	Accounting & Auditing		0	0	0	0
53301	Court Reporter Services		0	0	0	0
53401	Other Contractual Services		217	1,900	4,750	4,750
53501	Investigations		0	0	0	0
53601	Pension Benefits		0	0	0	0
54001	Travel & Per Diem		0	0	0	0
54101	Communications		0	0	0	0
54201	Postage & Freight		0	0	0	0
54301	Utility Services		0	0	0	0
54401	Rentals & Leases		0	0	0	0
54501	Insurance		0	0	0	0
54601	Repair & Maintenance Services		0	0	0	0
54701	Printing & Binding		0	0	0	0
54801	Promotional Activities		0	0	0	0
54901	Other Current Charges & Obligations		0	0	0	0
54931	Host Ordinance		0	0	0	0
55101	Office Supplies		0	0	0	0
55201	Operating Supplies		0	0	0	0
55301	Road Materials & Supplies		0	0	0	0
55401	Books, Pubs, & Subs		0	0	0	0
55501	Training & Registrations		0	0	0	0
55801	Bad Debt		0	0	0	0
55901	Depreciation		0	0	0	0
	OPERATING COSTS		217	1,900	4,750	4,750
56101	Land		0	0	0	0
56201	Buildings		0	0	0	0
56301	Improvements Other Than Buildings		0	0	0	0
56401	Machinery & Equipment		0	0	0	0
56501	Construction in Progress		0	0	0	0
56601	Books, Publications & Library Materials		0	0	0	0
	CAPITAL OUTLAY		0	0	0	0
57101	Principal		0	0	0	0
57201	Interest		0	0	0	0
57301	Other Debt Service Costs		0	0	0	0
	DEBT SERVICE		0	0	0	0
58101	Aids to Governmental Agencies		0	0	0	0
58201	Aids to Private Organizations		0	0	0	0
58301	Other Grants and Aids		0	0	0	0
00001	GRANTS AND AIDS		0	0	0	0
59101	Transfers		0	0	0	0
59801	Reserves		0	0	0	0
00001	NON-OPERATING COSTS	-		0 -	0 -	0
			ŭ	ŭ	· ·	· ·
	TOTAL BUDGET	\$	217 \$	1,900 \$	4,750 \$	4,750
	RESOURCES					
	Escambia General Trust Revenues	\$	217 \$	1,900 \$	4,750 \$	4,750
		•	*	, •	, *	,
	TOTAL REVENUES	\$	217 \$	1,900 \$	4,750 \$	4,750

FUND: Escambia County Restricted Fund
FUNCTION: Physical Environment
ACTIVITY: Conservation/Resource Management

DEPARTMENT: Natural Resources Management
DIVISION: Water Quality & Land Management
COST CENTER: Tree Fund Ordinance Fees



Account	Title		Actual FY 14-15	Adopted FY 15-16	Proposed FY 16-17	Adopted FY 16-17
				- 4	- 4	_
51101	Executive Salaries	\$	0 \$	0 \$	0 \$	0
51201	Regular Salaries & Wages		0	0	0	0
51301	Other Salaries & Wages		0	0	0	0
51401	Overtime		0	0	0	0
51501	Special pay		0	0	0	0
52101	FICA Taxes		0	0	0	0
52201	Retirement Contributions		0	0	0	0
52301	Life & Health Insurance		0	0	0	0
52401	Workers' Compensation		0	0	0	0
52501	Unemployment Compensation PERSONNEL COSTS	_	0 -	0	0 0	0
53101	Professional Services		0	0	0	0
53201	Accounting & Auditing		0	0	0	0
53301	Court Reporter Services		0	0	0	0
53401	Other Contractual Services		4,236	8,800	8,800	8,800
53501	Investigations		0	0	0	0
53601	Pension Benefits		0	0	0	0
54001	Travel & Per Diem		1,638	0	0	0
54101	Communications		0	0	0	0
54201	Postage & Freight		0	600	0	0
54301	Utility Services		0	0	600	600
54401	Rentals & Leases		0	0	0	0
54501	Insurance		0	0	0	0
54601	Repair & Maintenance Services		0	0	0	0
54701	Printing & Binding		0	0	0	0
54801	Promotional Activities		0	0	0	0
54901	Other Current Charges & Obligations		0	0	0	0
	Host Ordinance		0	0	0	
54931						0
55101	Office Supplies		0	0	0	0
55201	Operating Supplies		2,281	7,700	7,700	7,700
55301	Road Materials & Supplies		0	0	0	0
55401	Books, Pubs, & Subs		0	0	0	0
55501	Training & Registrations		547	0	0	0
55801	Bad Debt		0	0	0	0
55901	Depreciation	_	0	0	0	0
	OPERATING COSTS		8,701	17,100	17,100	17,100
56101	Land		0	0	0	0
56201	Buildings		0	0	0	0
56301	Improvements Other Than Buildings		0	0	0	0
56401	Machinery & Equipment		1,595	0	0	0
56501	Construction in Progress		0	0	0	0
56601	Books, Publications & Library Materials		0	0	0	0
	CAPITAL OUTLAY		1,595	0	0	0
57101	Principal		0	0	0	0
57201	Interest		0	0	0	0
57301	Other Debt Service Costs		Ő	0	0	0
0,001	DEBT SERVICE	_	0	0	0 -	0
58101	Aids to Governmental Agencies		0	0	0	0
58201	Aids to Private Organizations		0	0	0	0
58301	Other Grants and Aids		0	0	0	0
	GRANTS AND AIDS	_	0	0	0	0
59101	Transfers		0	0	0	0
59801	Reserves		0	0	0	0
	NON-OPERATING COSTS					0
	HON OF ENVINE COOLS		v	Ŭ	Ŭ	Ŭ
	TOTAL BUDGET	\$_	10,296 \$	17,100 \$	17,100 \$	17,100
	RESOURCES					
	Ecombia Concret Trust Dever-	ø	40.000 A	47 400 6	47 400 A	47 400
	Escambia General Trust Revenues Fund Balance	\$	10,296 \$ 0	17,100 \$ 0	17,100 \$ 0	17,100 0
	TOTAL REVENUES	<u> </u>	10,296 \$	17,100 \$	17,100 \$	17 100
	TOTAL REVENUES	Φ_	10,290 \$	17,100 \$	17,100 \$	17,100

FUND: Escambia County Restricted Fund
FUNCTION: Physical Environment
ACTIVITY: Conservation/Resource Management

DEPARTMENT: DIVISION: COST CENTER:

Natural Resources Management Water Quality & Land Management Wetland Mitigation Fees



Since Securitive Sallaries Securitive Sallaries Securitive Sallaries & Wages O	Account	Title		Actual FY 14-15	Adopted FY 15-16	Proposed FY 16-17	Adopted FY 16-17
51201 Regular Salaries & Wages 0					_	_	
51310 Other Salaries & Wages 0	51101	Executive Salaries	\$	0 \$	0 \$	0 \$	0
51401 Overtime							0
Section Sect		=					0
S2201 FICA Taxies 0							0
S2201 Retirement Contributions 0							0
S2301 Life & Health Insurance 0							0
S2401 Workers' Compensation							0
Demployment Compensation							0
PERSONNEL COSTS		•					0
S2201 Accounting & Auditing 0			_	0	0	0	0
Sa301 Court Reporter Services 0 0 0 0 0 0 0 0 0							0
Syston							0
Investigations 0		·					0
Sa801					,	,	4,600
54001 Travel & Per Diem							0 0
54101							0
54201							0
S4301 Utility Services							0
S4501 Insurance	54301			0	0	0	0
Separage Separage	54401	Rentals & Leases		0	0	0	0
54701 Printing & Binding 0 0 0 0 54801 Other Current Charges & Obligations 0 0 0 0 54931 Host Ordinance 0 0 0 0 0 55101 Office Supplies 0 0 0 0 0 55201 Operating Supplies 30 50 50 550 55301 Road Materials & Supplies 0 0 0 0 0 0 0 0 0 0 0 0 0 0 0 0 0 0 0 0 0 0 0 0 0 0 0 0 0 0 0 0 0 0 0 0 0 0 0 0 0 0 0 0 0 0 0 0 0 0 0 0 0 0 0 0 0 0 0 0 0							0
54801 Promotional Activities 0 0 0 54931 Host Ordinance 0 0 0 55101 Office Supplies 0 0 0 55201 Operating Supplies 30 50 50 55301 Road Materials & Supplies 0 0 0 55401 Books, Pubs, & Subs 0 0 0 55501 Training & Registrations 0 0 0 55801 Bad Debt 0 0 0 0 55901 Depreciation 0 0 0 0 56101 Land 0 0 0 0 56201 Buildings 0 0 0 0 56301 Improvements Other Than Buildings 0 0 0 0 56301 Improvements Other Than Buildings 0 0 0 0 56401 Machinery & Equipment 1,619 0 0 0							1,050
54901 Other Current Charges & Obligations 0 0 0 0 0 0 0 0 0 0 0 0 0 0 0 0 0 0 0 0 0 0 0 0 0 0 0 0 0 0 0 0 0 0 0 0 0 0 0 0 0 0 0 0 0 0 0 0 0 0 0 0 0 0 0 0 0 0 0 0 0 0 0 0 0 0 0 0 0 0 0 0 0 0 0 0 0 0 0 0 0 0 0 0 0 0 0 0 0 0 0 0 0 0 0 0 0 0 0 0 0 0 0							0
S4931							0
55101 Office Supplies 0 0 0 0 0 0 0 0 0							0
S5201 Operating Supplies 30 50 50 50 55301 Road Materials & Supplies 0 0 0 0 0 0 0 0 0							0
S5301 Road Materials & Supplies 0 0 0 0 0 0 0 0 0							50
S5401 Books, Pubs, & Subs 0 0 0 0 0 0 0 0 0							0
S5801 Bad Debt 0	55401			0	0	0	0
Depreciation OPERATING COSTS 3,406 5,700 5,700	55501	Training & Registrations					0
OPERATING COSTS 3,406 5,700 5,700 56101 Land 0 0 0 56201 Buildings 0 0 0 56301 Improvements Other Than Buildings 0 0 0 56301 Machinery & Equipment 1,619 0 0 56501 Construction in Progress 0 0 0 56601 Books, Publications & Library Materials 0 0 0 56601 Books, Publications & Library Materials 0 0 0 57101 Principal 0 0 0 57101 Principal 0 0 0 57201 Interest 0 0 0 0 57301 Other Debt Service Costs 0 0 0 0 0 58101 Aids to Governmental Agencies 0 0 0 0 0 58201 Aids to Private Organizations 0 0 0 0 <tr< td=""><td></td><td></td><td></td><td></td><td></td><td></td><td>0</td></tr<>							0
56101 Land 0 0 0 56201 Buildings 0 0 0 56301 Improvements Other Than Buildings 0 0 0 56401 Machinery & Equipment 1,619 0 0 56501 Construction in Progress 0 0 0 56601 Books, Publications & Library Materials 0 0 0 56601 Books, Publications & Library Materials 0 0 0 CAPITAL OUTLAY 1,619 0 0 57101 Principal 0 0 0 57201 Interest 0 0 0 57301 Other Debt Service Costs 0 0 0 58101 Aids to Governmental Agencies 0 0 0 58201 Aids to Private Organizations 0 0 0 58301 Other Grants and Aids 0 0 0 GRANTS AND AIDS 0 0 0	55901		_				0
56201 Buildings 0 0 0 56301 Improvements Other Than Buildings 0 0 0 56401 Machinery & Equipment 1,619 0 0 56501 Construction in Progress 0 0 0 56601 Books, Publications & Library Materials 0 0 0 56601 Principal 0 0 0 57101 Principal 0 0 0 57201 Interest 0 0 0 57301 Other Debt Service Costs 0 0 0 DEBT SERVICE 0 0 0 0 58101 Aids to Governmental Agencies 0 0 0 58201 Aids to Private Organizations 0 0 0 58301 Other Grants and Aids 0 0 0 GRANTS AND AIDS 0 0 0 59801 Transfers 0 0 0		OPERATING COSTS		3,406	5,700	5,700	5,700
56301 Improvements Other Than Buildings 0 0 0 56401 Machinery & Equipment 1,619 0 0 56501 Construction in Progress 0 0 0 56601 Books, Publications & Library Materials 0 0 0 CAPITAL OUTLAY 1,619 0 0 57101 Principal 0 0 0 57201 Interest 0 0 0 57301 Other Debt Service Costs 0 0 0 DEBT SERVICE 0 0 0 0 58101 Aids to Governmental Agencies 0 0 0 58201 Aids to Private Organizations 0 0 0 58301 Other Grants and Aids 0 0 0 GRANTS AND AIDS 0 0 0 59801 Transfers 0 0 0 59801 Reserves 0 0 0 NON-OPERATING C	56101	Land		0	0	0	0
Machinery & Equipment	56201	Buildings			0		0
56501 Construction in Progress 0 0 0 56601 Books, Publications & Library Materials 0 0 0 CAPITAL OUTLAY 1,619 0 0 0 57101 Principal 0 0 0 0 57201 Interest 0 0 0 0 0 57301 Other Debt Service Costs 0 0 0 0 0 0 0 0 0 0 0 0 0 0 0 0 0 0 0 0 0 0 0 0 0 0 0 0 0 0 0 0 0 0 0 0 0 0 0 0 0 0 0 0 0 0 0 0 0 0 0 0 0 0 0 0 0 0 0 0 0 0 0 0 0		- · · · · · · · · · · · · · · · · · · ·					0
56601 Books, Publications & Library Materials 0 0 0 CAPITAL OUTLAY 1,619 0 0 57101 Principal 0 0 0 57201 Interest 0 0 0 57301 Other Debt Service Costs 0 0 0 DEBT SERVICE 0 0 0 0 58101 Aids to Governmental Agencies 0 0 0 58201 Aids to Private Organizations 0 0 0 58301 Other Grants and Aids 0 0 0 GRANTS AND AIDS 0 0 0 59101 Transfers 0 0 0 59801 Reserves 0 0 0 NON-OPERATING COSTS 0 0 0 TOTAL BUDGET \$ 5,025 \$ 5,700 \$ 5,700 \$							0
CAPITAL OUTLAY							0
57101 Principal Interest I	10000		_				0
57201 Interest 0 0 0 57301 Other Debt Service Costs 0 0 0 DEBT SERVICE 0 0 0 58101 Aids to Governmental Agencies 0 0 0 58201 Aids to Private Organizations 0 0 0 58301 Other Grants and Aids 0 0 0 GRANTS AND AIDS 0 0 0 59101 Transfers 0 0 0 59801 Reserves 0 0 0 NON-OPERATING COSTS 0 0 0 TOTAL BUDGET \$ 5,025 \$ 5,700 \$ 5,700 \$ RESOURCES Escambia General Trust Revenues \$ 5,025 \$ 5,700 \$ 5,700 \$,			
57301 Other Debt Service Costs DEBT SERVICE 0 0 0 58101 Aids to Governmental Agencies 0 0 0 58201 Aids to Private Organizations 0 0 0 58301 Other Grants and Aids 0 0 0 GRANTS AND AIDS 0 0 0 59101 Transfers 0 0 0 59801 Reserves 0 0 0 NON-OPERATING COSTS 0 0 0 TOTAL BUDGET \$ 5,025 \$ 5,700 \$ 5,700 \$ RESOURCES Escambia General Trust Revenues \$ 5,025 \$ 5,700 \$ 5,700 \$		- 1					0
DEBT SERVICE 0 0 0 58101 Aids to Governmental Agencies 0 0 0 58201 Aids to Private Organizations 0 0 0 58301 Other Grants and Aids One GRANTS AND AIDS 0 0 0 59101 Transfers One							0
58101 Aids to Governmental Agencies 0 0 0 58201 Aids to Private Organizations 0 0 0 58301 Other Grants and Aids 0 0 0 GRANTS AND AIDS 0 0 0 59101 Transfers 0 0 0 59801 Reserves 0 0 0 NON-OPERATING COSTS 0 0 0 TOTAL BUDGET \$ 5,025 \$ 5,700 \$ \$ RESOURCES Escambia General Trust Revenues \$ 5,025 \$ 5,700 \$ 5,700 \$	5/301		_				0
58201 Aids to Private Organizations 0 0 0 58301 Other Grants and Aids 0 0 0 GRANTS AND AIDS 0 0 0 59101 Transfers 0 0 0 59801 Reserves 0 0 0 NON-OPERATING COSTS 0 0 0 TOTAL BUDGET \$ 5,025 \$ 5,700 \$ 5,700 \$ RESOURCES Escambia General Trust Revenues \$ 5,025 \$ 5,700 \$ 5,700 \$					•	-	O
58301 Other Grants and Aids GRANTS AND AIDS 0 0 0 59101 Transfers 0 0 0 59801 Reserves 0 0 0 NON-OPERATING COSTS 0 0 0 TOTAL BUDGET \$ 5,025 \$ 5,700 \$ 5,700 \$ RESOURCES Escambia General Trust Revenues \$ 5,025 \$ 5,700 \$ 5,700 \$							0
GRANTS AND AIDS 0 0 0 59101 Transfers							0
59801 Reserves NON-OPERATING COSTS 0 0 0 0 0 0 0 0 0 0 0 0 0 0 0 0 0 0 0 0 0 0 0 0 0 0 0 0 0 0 0 0 0 0 0 0 0 0 0 0 0 0 0 0 0 0 0 0 0 0 0 0 0 0 0 0 0 0 0 0 0 0 0 0 0 0 0 0 0 0 0 0 0 0 0 0 0 0 0 0 0 0 0 0 0 0 0 0 0 0 0 0 0 0 0 0 0 0 0 0 0 0 0 <	58301		_				0
59801 Reserves NON-OPERATING COSTS 0 0 0 0 0 0 0 0 0 0 0 0 0 0 0 0 0 0 0 0 0 0 0 0 0 0 0 0 0 0 0 0 0 0 0 0 0 0 0 0 0 0 0 0 0 0 0 0 0 0 0 0 0 0 0 0 0 0 0 0 0 0 0 0 0 0 0 0 0 0 0 0 0 0 0 0 0 0 0 0 0 0 0 0 0 0 0 0 0 0 0 0 0 0 0 0 0 0 0 0 0 0 0 <	50101	Transfers		0	^	0	0
NON-OPERATING COSTS 0 0 0 TOTAL BUDGET \$ 5,025 \$ 5,700 \$ \$ RESOURCES Escambia General Trust Revenues \$ 5,025 \$ 5,700 \$ 5,700 \$							0
TOTAL BUDGET \$ 5,025 \$ 5,700 \$ 5,700 \$ RESOURCES Escambia General Trust Revenues \$ 5,025 \$ 5,700 \$ 5,700 \$	39001		_				0
RESOURCES Escambia General Trust Revenues \$ 5,025 \$ 5,700 \$ 5,700 \$				-	•	· ·	O .
Escambia General Trust Revenues \$ 5,025 \$ 5,700 \$ 5,700 \$		TOTAL BUDGET	\$ _	5,025 \$	5,700 \$	5,700 \$	5,700
		RESOURCES					
TOTAL REVENUES \$ 5,025 \$ 5,700 \$ 5,700 \$		Escambia General Trust Revenues	\$	5,025 \$	5,700 \$	5,700 \$	5,700
TOTAL REVENUES \$ 5,025 \$ 5,700 \$ 5,700 \$		TOTAL DEVENIUE	_	5.005 A			F 700
		TOTAL REVENUES	\$ <u></u>	5,025 \$	5,700 \$	5,700 \$	5,700

DEPARTMENT: Natural Resources Management
DIVISION: Natural Resources Management
COST CENTER: NCS Capital Projects FUND: Local Option Sales Tax III
FUNCTION: Physical Environment
ACTIVITY: Conservation and Resource Management



Account	Title		Actual FY 14-15	Adopted FY 15-16	Proposed FY 16-17	Adopted FY 16-17
51101	Evenutive Colorina	\$	0 \$	0 \$	0 \$	0
51101	Executive Salaries Regular Salaries & Wages	Ф	0 \$	0 \$	0 \$	0
51301	Other Salaries & Wages		0	0	0	0
51401	Overtime		0	0	0	0
51501	Special pay		0	0	0	0
52101	FICA Taxes		0	0	0	0
52201	Retirement Contributions		0	0	0	0
52301	Life & Health Insurance		0	0	0	0
52401	Workers' Compensation		0	0	0	0
52501	Unemployment Compensation		0	0	0	0
	PERSONNEL COSTS	•	0	0	0	0
53101	Professional Services		0	0	0	0
53201	Accounting & Auditing		0	0	0	0
53301	Court Reporter Services		0	0	0	0
53401 53501	Other Contractual Services		0	0 0	0	0
53601	Investigations Pension Benefits		0	0	0	0
54001	Travel & Per Diem		0	0	0	0
54101	Communications		0	0	0	0
54201	Postage & Freight		0	0	0	0
54301	Utility Services		0	0	0	0
54401	Rentals & Leases		0	0	0	0
54501	Insurance		0	0	0	0
54601	Repair & Maintenance Services		0	0	0	0
54701	Printing & Binding		0	0	0	0
54801	Promotional Activities		0	0	0	0
54901	Other Current Charges & Obligations		0	0	0	0
55101	Office Supplies		0	0	0	0
55201	Operating Supplies		537	0	0	0
55301	Road Materials & Supplies		0	0	0	0
55401	Books, Publications, Subscriptions & Memberships		0	0	0	0
55801	Bad Debt		0	0	0	0
55901	Depreciation OPERATING COSTS	-	537	0 -	0 0	0
56101	Land		88,084	100,000	100,000	100,000
56201	Buildings		0	0	0	0
56301	Improvements Other Than Buildings		147,449	215,000	228,000	228,000
56401	Machinery & Equipment		0	0	0	0
56501	Construction in Progress		0	0	0	0
56601	Books, Publications & Library Materials	_	0	0	0	0
	CAPITAL OUTLAY		235,533	315,000	328,000	328,000
57101	Principal		0	0	0	0
57201	Interest		0	0	0	0
57301	Other Debt Service Costs DEBT SERVICE	-	0 0	0	0 0	0
58101	Aids to Governmental Agencies		0	0	0	0
58201	Aids to Governmental Agencies Aids to Private Organizations		0	0	0	0
58301	Other Grants and Aids		0	0	0	0
30301	GRANTS AND AIDS	-	0	0	0	0
59101	Transfers		0	0	0	0
59801	Reserves		0	0	0	0
	NON-OPERATING COSTS	-	0	0	0	0
	TOTAL BUDGET	\$	236,070 \$	315,000 \$	328,000 \$	328,000
		Ψ:	Ψ	Ψ	Ψ	
	RESOURCES					
	Interest	\$	0 \$	0 \$	0 \$	0
	Local Option Sales Tax III	Ψ	236,070	315,000	328,000	328,000
	2000. Opiloti Galoo Tax III		200,070	0.10,000	020,000	020,000
	TOTAL REVENUES	\$	236,070 \$	315,000 \$	328,000 \$	328,000

FUND: General Fund FUNCTION: Human Services ACTIVITY: Health DEPARTMENT: Natural Resources Management
DIVISION: Mosquito Control
COST CENTER: Mosquito Control



Account	Title		Actual FY 14-15	Adopted FY 15-16	Proposed FY 16-17	Adopted FY 16-17
51101	Executive Salaries	\$	0 \$	0 \$	0 \$	0
51201	Regular Salaries & Wages		370,830	346,371	346,820	346,820
51301	Other Salaries & Wages		0	0	0	0
51401	Overtime		0	0	0	0
51501	Special pay		0	0	0	0
52101	FICA Taxes		27,085	26,497	26,532	26,532
52201	Retirement Contributions		27,318	27,276	26,082	26,082
52301	Life & Health Insurance		77,648	90,000	90,000	90,000
52401	Workers' Compensation		22,293	20,009	24,433	24,433
52501	Unemployment Compensation		0	0	0	0
	PERSONNEL COSTS		525,175	510,153	513,867	513,867
53101	Professional Services		0	0	0	0
53201	Accounting & Auditing		0	0	0	0
53301	Court Reporter Services		0	0	0	0
53401	Other Contractual Services		0	0	0	0
53501	Investigations		0	0	0	0
53601	Pension Benefits		0	0	0	0
54001	Travel & Per Diem		3,253	500	500	500
54101	Communications		3,071	3,200	3,200	3,200
54201	Postage & Freight		482	500	500	500
54301	Utility Services		0	0	0	0
54401	Rentals & Leases		1,660	1,800	1,800	1,800
54501	Insurance		0	0	0	0
54601	Repair & Maintenance Services		14,334	9,820	9,820	9,820
54701	Printing & Binding		752	650	650	650
54801	Promotional Activities		0	0	0	0
54901	Other Current Charges & Obligations		0	500	500	500
54931	Host Ordinance Items		0	0	0	0
55101	Office Supplies		1,024	1,165	1,165	1,165
55201	Operating Supplies		61,267	57,569	57,569	57,569
55301	Road Materials & Supplies		0	0	0	0
55401	Books, Publications, Subscriptions & Memberships		209	735	735	735
55501	Training & Registration		1,190	1,500	1,500	1,500
55801	Bad Debt		0	0	0	1,500
			0	0	0	0
55901	Depreciation OPERATING COSTS		87,243	77,939	77,939	77,939
56101	Land		0	0	0	0
56201	Buildings		0	0	0	0
56301	Improvements Other Than Buildings		0	0	0	0
56401			18,585	0	0	0
56501	Machinery & Equipment Construction in Progress		0	0	0	0
	<u> </u>		0	0	0	0
56601	Books, Publications & Library Materials		0			
56801	Intangible Assets			0	0 _	0
	CAPITAL OUTLAY		18,585	0	0	0
57101	Principal		0	0	0	0
57201	Interest		0	0	0	0
57301	Other Debt Service Costs		0	0	0	0
	DEBT SERVICE		0	0	0	0
58101	Aids to Governmental Agencies		0	0	0	0
58201	Aids to Private Organizations		0	0	0	0
58301	Other Grants and Aids		0	0	0	0
	GRANTS AND AIDS		0	0	0	0
59101	Transfers		0	0	0	0
59801	Reserves		0	0	0	0
0000.	NON-OPERATING COSTS			0	0	0
			· ·	ŭ	· ·	· ·
	TOTAL BUDGET	\$	631,003 \$	588,092 \$	591,806 \$	591,806
	RESOURCES					
	General Fund Revenues	\$	631,003 \$	588,092 \$	591,806 \$	591,806
		_				
	TOTAL REVENUES	\$	631,003 \$	588,092 \$	591,806 \$	591,806

M and A State I Fund

FUND: M and A State I F FUNCTION: Human Services ACTIVITY: Health DEPARTMENT: Natural Resources Management
DIVISION: Environmental Health
COST CENTER: M & A State I Funds



Account	Title		Actual FY 14-15	Adopted FY 15-16	Proposed FY 16-17	Adopted FY 16-17
51101	Executive Salaries	\$	0 \$	0 \$	0 \$	0
51201	Regular Salaries & Wages		0	0	0	0
51301	Other Salaries & Wages		0	0	0	0
51401 51501	Overtime Special pov		3,739	8,000	10,000	10,000 0
51501 52101	Special pay FICA Taxes		0 275	0	0 0	0
52201	Retirement Contributions		342	0	0	0
52301	Life & Health Insurance		820	0	0	0
52401	Workers' Compensation		0	0	0	0
52501	Unemployment Compensation	_	0	0	0	0
	PERSONNEL COSTS		5,176	8,000	10,000	10,000
53101	Professional Services		0	0	0	0
53201	Accounting & Auditing		0	0	0	0
53301	Court Reporter Services		0	0	0	0
53401	Other Contractual Services		0	0	0	0
53501	Investigations		0	0	0	0
53601 54001	Pension Benefits Travel & Per Diem		0	0	0 10,000	0 10.000
54101	Communications		13,414 0	11,000 0	10,000	10,000
54201	Postage & Freight		248	300	300	300
54301	Utility Services		0	0	0	0
54401	Rentals & Leases		0	0	0	0
54501	Insurance		0	0	0	0
54601	Repair & Maintenance Services		0	1,120	620	620
54701	Printing & Binding		0	300	300	300
54801	Promotional Activities		0	0	0	0
54901	Other Current Charges & Obligations		0	0	0	0
55101	Office Supplies		0	0	0	0
55201	Operating Supplies		4,400	7,000	8,500	8,500
55301	Road Materials & Supplies		0	0	0	0
55401	Books, Publications, Subscriptions & Memberships		901	1,320	1,320	1,320
55501	Training & Registration		3,930	2,500	2,500	2,500
55801	Bad Debt		0	0	0	0
55901	Depreciation	_	0	0	0	0
	OPERATING COSTS		22,893	23,540	23,540	23,540
56101	Land		0	0	0	0
56201	Buildings		2,599	0	0	0
56301	Improvements Other Than Buildings		0	0	0	0
56401	Machinery & Equipment		0	0	0	0
56501	Construction in Progress		0	0	0	0
56601	Books, Publications & Library Materials		0	0	0	0
56801	Intangible Assets	_	0	0	0	0
	CAPITAL OUTLAY		2,599	0	0	0
57101	Principal		0	0	0	0
57201	Interest		0	0	0	0
57301	Other Debt Service Costs	_	0	0	0	0
	DEBT SERVICE		0	0	0	0
58101	Aids to Governmental Agencies		0	0	0	0
58201	Aids to Private Organizations		0	0	0	0
58301	Other Grants and Aids	_	0	0	0	0
	GRANTS AND AIDS		0	0	0	0
59101	Transfers		0	0	0	0
59801	Reserves		0	0	0	0
	NON-OPERATING COSTS	_	0	0	0	0
	TOTAL BUDGET	\$_	30,668 \$	31,540 \$	33,540 \$	33,540
	RESOURCES					
	M and A State I Fund	\$	30,668 \$	31,540 \$	33,540 \$	33,540
	TOTAL REVENUES	\$	30,668 \$	31,540 \$	33,540 \$	33,540
		_				

FUND: General DEPARTMENT: Natural Resources Management FUNCTION: Physical Environment DIVISION: County Extension Service ACTIVITY: Finance and Administrative COST CENTER: County Extension Service



Account	Title		Actual FY 14-15	Adopted FY 15-16	Proposed FY 16-17	Adopted FY 16-17
51101	Executive Salaries	\$	0 \$	0 \$	0 \$	0
51201	Regular Salaries & Wages	Ť	388,486	421,498	434,863	434,863
51301	Other Salaries & Wages		0	0	0	0
51401	Overtime		0	0	0	0
51501	Special pay		0	0	0	0
52101	FICA Taxes		26,272	32,247	33,266	33,266
52201	Retirement Contributions		27,130	32,310	32,702	32,702
52301	Life & Health Insurance		44,205	54,000	54,000	54,000
52401	Workers' Compensation		2,785	2,816	4,763	4,763
52501	Unemployment Compensation		0	0	0	0
	PERSONNEL COSTS	_	488,878	542,871	559,594	559,594
53101	Professional Services		0	0	0	0
53201	Accounting & Auditing		0	0	0	0
53301	Court Reporter Services		0	0	0	0
53401	Other Contractual Services		1,394	100	100	100
53501	Investigations		0	0	0	0
53601	Pension Benefits		0	0	0	0
54001	Travel & Per Diem		764	1,500	1,500	1,500
54101	Communications		4,954	7,750	7,750	7,750
54201	Postage & Freight		7	50	50	50
54301	Utility Services		911	10,000	10,000	10,000
54401	Rentals & Leases		2,492	2,300	2,300	2,300
54501	Insurance		0	0	0	0
54601	Repair & Maintenance Services		10,061	14,000	14,000	14,000
54701	Printing & Binding		0	50	50	50
54801	Promotional Activities		0	0	0	0
54901	Other Current Charges & Obligations		0	0	0	0
54931	Host Ordinance Items		75	0	0	0
55101	Office Supplies		3,914	4,000	4,000	4,000
55201	Operating Supplies		9,961	10,000	10,000	10,000
55401	Books, Publications, Subscriptions & Memberships		660	1,125	1,125	1,125
55501	Training & Registrations		0	500	500	500
55801	Bad Debt		0	0	0	0
55901	Depreciation OPERATING COSTS	-	0 35,194	<u>0</u> 51,375	<u>0</u> 51,375	0 51,375
	OF ENATING COSTS		33,134	31,373	31,373	51,575
56101	Land		0	0	0	0
56201	Buildings		0	0	0	0
56301	Improvements Other Than Buildings		0	0	0	0
56401	Machinery & Equipment		2,459	0	0	0
56501 56601	Construction in Progress		0	0		0
30001	Books, Publications & Library Materials CAPITAL OUTLAY	-	2,459	0 -	0 0	0
	CAPITAL OUTLAT		2,459	U	O	U
57101	Principal		0	0	0	0
57201	Interest		0	0	0	0
57301	Other Debt Service Costs	_	0	0	0	0
	DEBT SERVICE		0	0	0	0
58101	Aids to Governmental Agencies		0	0	0	0
58201	Aids to Private Organizations		0	0	0	0
58301	Other Grants & Aids		0	0	0	0
	GRANTS AND AIDS	_	0	0	0	0
59101	Transfers		0	0	0	0
59801	Reserves		0	0	0	0
0000.	NON-OPERATING COSTS	-		0	0	0
	TOTAL BUDGET	\$ <u>_</u>	526,530 \$	594,246 \$	610,969 \$	610,969
	RESOURCES					
	General Fund Revenues	\$	526,530 \$	594,246 \$	610,969 \$	610,969
	TOTAL DEVENUE:					
	TOTAL REVENUES	\$_	526,530 \$	594,246 \$	610,969 \$	610,969

FUND: Code Enforcement Fund FUNCTION: Public Safety ACTIVITY: Protective Inspections DEPARTMENT: Natural Resources Management
DIVISION: Environmental Code Enforcement
COST CENTER: Environmental Code Enforcement



Account	Title		Actual FY 14-15	Adopted FY 15-16	Proposed FY 16-17	Adopted FY 16-17
F1101	Evenutive Colorina	æ	0.0	0.0	0.4	0
51101 51201	Executive Salaries Regular Salaries & Wages	\$	0 \$ 1,127,084	0 \$ 672,107	0 \$ 681,201	0 681,201
51301	Other Salaries & Wages		1,127,004	0/2,10/	001,201	081,201
51401	Overtime		29,136	0	0	0
51501	Special pay		2,420	1,440	1,440	1,440
52101	FICA Taxes		82,188	51,528	52,224	52,224
52201	Retirement Contributions		90,117	51,943	54,382	54,382
52301	Life & Health Insurance		294,215	180,000	180,000	180,000
52401	Workers' Compensation		24,271	13,064	13,717	13,717
52501	Unemployment Compensation PERSONNEL COSTS	_	0 1,649,431	970,082	982,964	982,964
53101	Professional Services		33,952	40,000	40,000	40,000
53201	Accounting & Auditing		0	0	0	0
53301	Court Reporter Services		1,261	1,000	1,500	1,500
53401	Other Contractual Services		385,913	395,000	435,000	435,000
53501	Investigations		0	0	0	0
53601	Pension Benefits		0	0	0	0
54001	Travel & Per Diem		3,048	3,000	3,000	3,000
54101	Communications		52,898	59,150	44,150	44,150
54201 54301	Postage & Frieght Utility Services		25,514 3,381	31,800 26,161	31,800 18,000	31,800 18,000
54401	Rentals & Leases		12,077	11,670	11,670	11,670
54501	Insurance		16,619	18,948	9,829	9,829
54601	Repair & Maintenance Services		37,892	31,400	31,400	31,400
54701	Printing & Binding		1,157	5,037	5,031	5,031
54801	Promotional Activities		0	1,500	1,500	1,500
54901	Other Current Charges & Obligations		18,456	25,000	28,000	28,000
54931	Host Ordinance Items		0	0	0	0
55101	Office Supplies		20,818	22,000	17,000	17,000
55201	Operating Supplies		100,542	97,340	77,340	77,340
55301	Road Materials & Supplies		0	0	0	0
55401 55501	Books, Pubs, & Subs Training & Registrations		310 13,445	6,600 6,500	6,600 6,500	6,600 6,500
55801	Bad Debt		13,445	0,500	0,500	0,500
55901	Depreciation		0	0	0	0
00001	OPERATING COSTS	-	727,282	782,106	768,320	768,320
56101	Land		0	0	0	0
56201	Buildings		0	0	0	0
56301	Improvements Other Than Buildings		0	0	0	0
56401	Machinery & Equipment		0	0	0	0
56501 56601	Construction in Progress Books, Publications & Library Materials		0	0	0	0
30001	CAPITAL OUTLAY	-	0	0	0	0
57101	Principal		0	0	0	0
57201	Interest		0	0	0	0
57301	Other Debt Service Costs	_	0	0	0	0
	DEBT SERVICE		0	0	0	0
58101	Aids to Governmental Agencies		0	0	0	0
58201	Aids to Private Organizations		15,000	0	0	0
58301	Other Grants and Aids		0	0	0	0
	GRANTS AND AIDS	_	15,000	0	0	0
59101	Transfers		0	0	0	0
59801	Reserves	_	0	88,804	167,716	167,716
	NON-OPERATING COSTS		0	88,804	167,716	167,716
	TOTAL BUDGET	\$_	2,391,714 \$	1,840,992 \$	1,919,000 \$	1,919,000
	RESOURCES					
	Commercial Garbage	\$	1 835 237 ¢	1 675 000 \$	1 750 000 \$	1,750,000
	Commercial Garbage Code Enforcement Fines & Liens	Ф	1,835,237 \$	1,675,000 \$	1,750,000 \$	
	General Fund Transfer		244,300 0	200,000 0	210,000 0	210,000 0
	Other Code Enforcement Revenues		92,691	62,886	60,000	60,000
	Fund Balance		219,485	0	0	0
	Less: 5% Anticipated Receipts		0	(96,894)	(101,000)	(101,000)
	TOTAL REVENUES	\$	2,391,714 \$	1,840,992 \$	1,919,000 \$	1,919,000
	IOTAL REVENUES	Φ=	ک <u>, ۱۲۱۲ ک</u>	1,040,992 \$	1,313,000 \$	1,919,000



ASSISTANT COUNTY ADMINISTRATOR

- -Community Public Safety Relations
- -Community Public Safety Coordination
- -Firefighter Paid/Volunteer Oversight
- -Jail Construction Coordination/Oversight
- -Public Safety Employee Relations
- -Public Safety Coordination



FUND: General Government ACTIVITY: Executive

DEPARTMENT: County Administration

DIVISION: Assistant County Administrator

COST CENTER: Administration



Account	Title		Actual FY 14-15	Adopted FY 15-16	Proposed FY 16-17	Adopted FY 16-17
51101	Executive Salaries	\$	0 \$	0\$	0 \$	0
51201	Regular Salaries & Wages		24,465	123,616	127,323	127,323
51301	Other Salaries & Wages		0	0	0	0
51401	Overtime		0	0	0	0
51501	Special pay		800	4,800	4,800	4,800
52101	FICA Taxes		1,837	9,824	10,107	10,107
52201	Retirement Contributions		5,243	27,520	28,763	28,763
52301	Life & Health Insurance		3,309	9,000	9,000	9,000
52401	Workers' Compensation		70	322	334	334
52501	Unemployment Compensation PERSONNEL COSTS	_	35,724	0 175,082	0 180,327	180,327
53101	Professional Services		0	0	0	0
53201	Accounting & Auditing		0	0	0	0
53301	Court Reporter Services		0	0	0	0
53401	Other Contractual Services		0	0	0	0
53501	Investigations		0	0	0	0
53601	Pension Benefits		0	0	0	0
54001	Travel & Per Diem		0	4,000	3,000	3,000
54101	Communications		0	2,000	1,500	1,500
54201	Freight & Postage Services		0	0	0	0
54301	Utility Services		0	0	0	0
54401	Rentals & Leases		0	0	0	0
54501	Insurance		0	0	0	0
54601	Repair & Maintenance Services		0	0	0	0
54701	Printing & Binding		0	0	0	0
54801	Promotional Activities		0	0	0	0
54901	Other Current Charges & Obligations		0	0	0	0
54931	Host Ordinance		0	0	0	0
55101	Office Supplies		0	500	500	500
55201	Operating Supplies		0	500	500	500
55301	Road Materials & Supplies		0	0	0	0
55401	Books, Pubs, & Subs		0	1,500	1,250	1,250
55501	Training & Registrations		0	1,000	750	750
55801	Bad Debt		0	0	0	0
55901	Depreciation		0	0	0	0
	OPERATING COSTS		0	9,500	7,500	7,500
56101	Land		0	0	0	0
56201	Buildings		0	0	0	0
56301	Improvements Other Than Buildings		0	0	0	0
56401	Machinery & Equipment		0	0	0	0
56501	Construction in Progress		0	0	0	0
56601	Books, Publications & Library Materials		0	0	0	0
	CAPITAL OUTLAY		0	0	0	0
57101	Principal		0	0	0	0
57201	Interest		0	0	0	0
57301	Other Debt Service Costs		0	0	0	0
	DEBT SERVICE		0	0	0	0
58101	Aids to Governmental Agencies		0	0	0	0
58201	Aids to Private Organizations		0	0	0	0
58301	Other Grants and Aids		0	0	0	0
	GRANTS AND AIDS	_	0	0	0	0
59101	Transfers		0	0	0	0
59801	Reserves		0	0	0	0
33001	NON-OPERATING COSTS	_		0		0
		•	•	-	-	_
	TOTAL BUDGET	\$_	35,724 \$	184,582 \$	187,827 \$	187,827
	RESOURCES					
	General Fund Revenues	\$	35,724 \$	184,582 \$	187,827 \$	187,827
	TOTAL DEVENUES	_	05.704.6	404 500 *	407.007.	407.00=
	TOTAL REVENUES	\$_	35,724 \$	184,582 \$	187,827 \$	187,827



CORRECTIONS DEPARTMENT -Community Corrections -Check Diversion -Community Work Release -Community Services Work -Misdemeanor Probation -Pre-Trial Diversion -Pre-Trial Release -Road Prison -Community Detention



DEPARTMENT: CORRECTIONS



MISSION STATEMENT

To provide efficient, responsive services that enhance the quality of life, meet common needs, and promote a safe and healthy community.

OBJECTIVES

COMMUNITY CORRECTIONS DIVISION:

- Misdemeanor Probation: The program conducts investigative work, performs counseling, issues warrants
 and supervises sentenced probationers. GPS monitoring operates under this program.
- Pre-Trial Release: This program is for defendants arrested on misdemeanor offenses and some felony
 offenses, depending upon the severity of the crime. The program manages and monitors defendants,
 assuring their appearance in court. The Forensic Mental Health Specialist is an integral part of the Pre-Trial
 Release Program.
- Pre-Trial Diversion: This program designed to afford alternatives to the traditional court disposition and reduce County court dockets to manageable levels. It is most often utilized by first offenders as referred by the Court.
- Check Diversion/Restitution: This program assists in reducing the overwhelming docket (for Worthless Checks) of the Escambia County Court System, and assists with alleviating jail overcrowding.
- Work Release: This program offers the opportunity for inmates to continue/maintain employment while serving his or her jail sentence, and assists in the alleviation of jail overcrowding.
- Community Service: This program provides supervision to defendants to ensure that they successfully complete court-ordered community service work hours.

ROAD PRISON DIVISION:

This division provides a supervised inmate labor force to support the Road Department and other
departments of Escambia County by providing cost effective housing of inmates, working on special projects
and teaching inmates skills that they may use upon their release.

JAIL DIVISION:

- Detention: The Escambia County Jail is committed to the care, custody and control of the inmates incarcerated in the facility. Every inmate will be treated fairly and equitably without bias or fear of reprisal. The staff will ensure that the inmates are provided with a safe, secure and humane environment. All inmates will be provided an inmate handbook with the rules and regulations of the facility, as well as information that he or she may need during their incarceration. The Escambia County Jail is committed to providing programs to inmates to teach life skills in an effort to reduce recidivism. These objectives are accomplished through professional staff that is trained to operate the facility in accordance with Florida Model Jail Standards as well as Florida Corrections Accreditation Commission Standards
- Medical Services: The Escambia County Inmate Medical Section is committed to providing effective and
 efficient health care services to all incarcerated individuals. All incarcerated individuals have access to care
 to meet their medical, dental and Mental Health needs. In addition, staff will maintain professionalism and
 ensure HIPAA laws and regulations are adhered to. Medical information is maintained via an electronic
 medical record system.

GOAL

The overall goal of the Corrections Department is to work interdependently to provide the citizens of Escambia County with excellent protective services, ensure efficient delivery of services, and effective criminal justice alternatives that promote a safe environment. This goal will be accomplished with emphasis on professionalism and excellence in customer service. The Corrections Department is comprised of three divisions:

- The goal of the *Community Corrections Division* is to provide alternatives to incarceration that ensure public safety, promotes responsible behavior, and encourages positive lifestyles.
- The goal of the *Road Prison Division* is to provide a safe, secure and healthy environment for inmates remanded from the county jail, and to provide inmate work crews to Solid Waste, Road Department, Facilities Management, Parks and Recreations and the Animal Shelter.

DEPARTMENT: CORRECTIONS



GOAL - CONTINUED

The goal of the *Jail Division* is to maximize resources while continually developing self-enrichment programs for the inmate population that will assist in basic life skills needed after incarceration with the objective to reduce recidivism. It is their goal to do so will ensuring that the operation is both fiscally sound and cost effective, minimizing the impact on the taxpayer and maximizing alternative funding sources.

PERFORMANCE MEASURES

	FY 2013-14	FY 2014-15	FY 2015-16	FY 2016-17
Performance Measures	Actual	Actual	Estimate	Estimate
Community Corrections				
Increase Work Release population by a minimum of 10% by the end of the fiscal year	10%	10%	10% or higher increase	10% or higher increase
Employee attendance for mandatory meeting/judicial proceeding with Criminal Justice Liaisons	100%	100%	100%	100%
Employee attendance for mandatory training and workshops	100%	100%	100%	100%
Road Prison				
Officer Mandatory Training Hours	100/5 Years	100/5 Years	100/5 Years	100/5 Years
Farming Production	30,000 lbs	30,000 lbs	35,000 lbs	40,000 lbs
Jail				
Plan and design replacement facility for future corrections needs	N/A	N/A	N/A	10% or higher
Maintain compliance with FCAC, FMJS	100%	100%	100%	100%

STATUTORY RESPONSIBILITIES

Florida Statues:

• Probation: 948

Pretrial Release: 907.041, 907.043

Pretrial Diversion: 948.08Work Release: 951.24, 944.40Accounting: 945.31, 55.03, 28.244

Road Prison/Jail: 900-985

BENCHMARKING

Benchmark Data	Escambia County	Benchmark
Community Corrections		
Employee attendance for all mandatory meeting/judicial proceedings with Criminal Justice Liaisons	100%	100%
Employee attendance for mandatory training and workshops	100%	100%
Road Prison		
Increase Farming Production	10% of Food Cost	15% of Food Cost
Expansion of Hydroponic Program	Green House Opening	4,500 lbs of tomatoes and cucumbers
Lower Utility Cost with geothermal	\$234,600 Year	10% Lower
Jail		
Increase Mental Health Staff	90%	100%
Increase Medical Staff	80%	100%
Replace Outdated Vehicles	80%	100%

Benchmark Sources:

Monthly Reports, Surveys, Headcount Reports, Food Cost Report, Florida Model Jail Standards (FMJS), American Correctional Association (ACA), National Commission on Correctional Health Care (NCCHC).



SIGNIFICANT CHANGES FOR FY 2016-2017

- Active planning for permanent for replacement facility to support future corrections needs.
- Providing training programs to inmates through George Stone Vocational Center.
- Expansion of Road Prison's hydroponic program.

STAFFING ALLOCATION									
Position Classification	Pay <u>Grade</u>	2014-15 <u>Authorized</u>	2015-16 <u>Authorized</u>	2016-17 <u>Adopted</u>					
Pre-Trial Release									
Administrative Assistant Criminal Justice Specialist II Division Manager Senior Office Support Assistant	B22 B22 D63 A12	0 4 1 2	1 4 1 2	1 4 1 2					
TOTAL		7	8	8					
Misdemeanor Probation									
Accounting Technician Administrative Assistant Criminal Justice Program Manager Criminal Justice Specialist II Department Director III* Director's Aide Office Support Assistant Senior Criminal Justice Specialist Senior Office Support Assistant Student Assistant	B21 B22 C41 B22 E83 B32 A11 B23 A12	1 1 2 3 1 1 2 3 3 3 5	1 1 2 3 1 1 2 3 3 3 5	0 2 2 3 1 1 2 3 3 5					
TOTAL		22	22	22					
Check Restitution									
Criminal Justice Specialist I Office Support Assistant	B21 A11	2 1	2	2 1					
TOTAL		3	3	3					
Community Service Work									
Senior Office Support Assistant	A12	1	1	1					
TOTAL		1	1	1					
Residential Probation									
Corrections Officer Criminal Justice Program Manager Senior Office Support Assistant	B23 C41 A12	5 1 1	8 1 1	0 1 1					
TOTAL		7	10	2					

^{*}Salary split between Misdemeanor Probation, Road Prison & Jail/Detention





STAFFING ALLOCATION									
Position Classification	Pay <u>Grade</u>	2014-15 Authorized	2015-16 Authorized	2016-17 <u>Adopted</u>					
Pre-Trial Diversion									
Criminal Justice Program Manager Criminal Justice Specialist II	C41 B22	1 3	1 3	1 3					
TOTAL		4	4	4					
Forensic Mental Health									
Forensic Mental Health Specialist*	GF1	1	1	1					
TOTAL		1	1	1					
*Funded through an Interlocal Agreement. Part of salary paid	from Misdeme	eanor Probation							
Road Prison									
Accounting Technician Corrections Captain Corrections Lieutenant Corrections Officer Corrections Sergeant Division Manager Food Service Assistant Food Service Supervisor Senior Office Support Assistant	B21 D61 C43 B23 B32 D63 A12 B21 A12	1 1 4 63 5 1 2 1	1 1 4 60 5 1 2 1	1 1 4 60 5 1 2 1					
TOTAL		79	76	76					
Road Prison/Commissary									
Student Assistant	A10	1	1	0					
TOTAL		1	1	0					
Environmental Code Enforcement**									
Administrative Assistant Administrative Supervisor Animal Control Officer Animal Control Supervisor Division Manager Environmental Enforcement Officer Environmental Enforcement Officer Supervisor Lead Environmental Enforcement Officer Senior Office Support Assistant	B22 B31 B21 B31 D63 B21 B31 B22 A12	1 1 12 1 1 13 1 2 3	0 0 0 0 0 0	0 0 0 0 0 0 0					
TOTAL Sefa Najahkarka ada**		35	0	0					
Safe Neighborhoods**	0		_	_					
Redeveloper II	C41	1 ——	0	0					
TOTAL		1	0	0					
**Divisions moved under different departments									





STAFFING ALLOCATION								
Position Classification	Pay <u>Grade</u>	2014-15 <u>Authorized</u>	2015-16 <u>Authorized</u>	2016-17 <u>Adopted</u>				
Jail - Detention								
Accountant Accreditation Manager Administrative Assistant Administrative Supervisor Corrections Captain Corrections Financial Manager Corrections Lieutenant Corrections Sergeant Corrections Officer (Work Release) Corrections Officer (full-time) Corrections Officer (Relief) Corrections Officer Trainee Corrections Officer Trainee/Academy Corrections Officer 1st Class Custodial Worker Detention Assistant DNA Tech (Relief) Human Resources Liaison Laundry Worker Master Corrections Officer Office Support Assistant Secretary Senior Corrections Officer	C42 JC51 JB22 B31 JD62 D61 JC42 JB32 B23 JB23 JB23 JB23T JB23S JB23A JA11 JA13 JB21 B21 JB22 JA12 JB23C JA11 JB21 JB23C JB23B	1 1 6 1 2 0 18 28 0 138 6 25 1 42 5 5 8 1 0 1 1 25 5 1 25 5 1 25 1 25 1 25 1 25	1 1 5 2 2 1 18 30 0 260 3 0 0 0 5 58 1 1 1 1 0 4 1	1 0 5 2 2 1 19 30 8 250 3 0 5 0 5 5 8 1 1 1 1 1 0 4 1 0				
Warehouse Worker TOTAL	JA13	1 396	1 396	1 399				
Jail – Health Services				000				
Administrative Assistant ARNP/Clinical Associate Certified Medical Assistant (CMA) Clinical Nurse Clinical Nurse Coordinator Clinical Operations Coordinator Court Liaison Dental Assistant Dental Assistant Director of Mental Health EMT (full-time) Forensic Jail Case Manager Health Information Specialist Health Services Administrator Health Services Administrator Licensed Practical Nurse (LPN) Medical Assistant Medical Support Assistant Medical Support Assistant Mental Health Counselor (full-time) Mental Health Office Assistant Nursing Manager	B22 JD72 JA12 C52 D71 C51 JB31 B21 JB21 JD61 JB23 JB22 JD62 JD71 JB22 JA12 A13 JA13 JA13 JA13 JC42	0 3 7 0 0 0 1 1 1 0 1 4 2 1 1 0 1 0 1 0 1 0 1	1 2 8 0 0 0 1 1 1 4 2 0 0 0 1 1 17 0 0 1 1 7	1 2 0 1 1 1 1 0 3 1 0 0 1 1 1 7 0 1 7				



DEPARTMENT: CORRECTIONS

_										
STAFFING ALLOCATION										
Position Classification	Pay <u>Grade</u>	2014-15 Authorized	2015-16 <u>Authorized</u>	2016-17 Adopted						
Jail - Health Services										
Paramedic Paramedic Supervisor Pharmacy Technician Pharmacy Technician Psychiatric ARNP Psychiatric Technician Psychiatric Technician Registered Nurse (RN)	B211 B32 A13 JA13 JD72 A13 JB20 JB31	0 0 1 0 0 1 0 7	0 0 0 1 1 0 1 7	8 2 0 1 1 0 1 7						
TOTAL		56	56	61						
Jail - Commissary										
Counseling Program Coordinator Law Librarian Program Coordinator TOTAL	JC40 JA13 JC40	2 1 0 	2 1 0 	0 1 2 3						
TOTAL DEPARTMENT		616	581	580						

FUND: Misdemeanor Probation Fund FUNCTION: Public Safety ACTIVITY: Detention / Correction DEPARTMENT: Corrections
DIVISION: Community Corrections
COST CENTER: Misdemeanor Probation



Account	Title		Actual FY 14-15	Adopted FY 15-16	Proposed FY 16-17	Adopted FY 16-17
51101	Executive Salaries	\$	0 \$	0 \$	0 \$	0
51201	Regular Salaries & Wages	·	716,680	734,573	729,283	729,283
51301	Other Salaries & Wages		0	0	0	0
51401	Overtime		0	0	0	0
51501	Special pay		0	0	1,632	1,632
52101 52201	FICA Taxes		50,909	56,196 60,610	55,916	55,916
52301	Retirement Contributions Life & Health Insurance		58,481 117,023	149,130	61,165 149,490	61,165 149,490
52401	Workers' Compensation		1,879	1,842	1,849	1,849
52501	Unemployment Compensation		0	0	0	0
	PERSONNEL COSTS		944,972	1,002,351	999,335	999,335
53101	Professional Services		29,154	27,000	15,200	15,200
53201	Accounting & Auditing		0	0	0	0
53301	Court Reporter Services		0	0	0	0
53401	Other Contractual Services		163,887	140,000	166,500	166,500
53501	Investigations		0	0	0	0
53601 54001	Pension Benefits Travel & Per Diem		0 0	0	0	0
54101	Communications		19,571	20,000	18.500	18,500
54201	Postage & Freight		0	1,500	2,000	2,000
54301	Utility Services		33	0	2,000	2,000
54401	Rentals & Leases		7,660	8,500	3,200	3,200
54501	Insurance		17,498	20,000	22,226	22,226
54601	Repair & Maintenance Services		3,545	2,500	500	500
54701	Printing & Binding		0	0	1,000	1,000
54801	Promotional Activities		0	0	0	0
54901	Other Current Charges & Obligations		14,786	10,500	18,100	18,100
54931	Host Ordinance Items		445	0	0	0
55101	Office Supplies		5,733	7,000	3,500	3,500
55201	Operating Supplies		7,420	5,000	15,687	15,687
55301 55401	Road Materials & Supplies		0 93	0 0	0 300	0 300
55501	Books, Publications, Subscriptions & Memberships Training & Registrations		15	0	0	0
55801	Bad Debt		0	0	0	0
55901	Depreciation		0	0	0	0
	OPERATING COSTS		269,839	242,000	266,713	266,713
50404	land		0	0	0	0
56101	Land		0 0	0 0	0 0	0
56201 56301	Buildings Improvements Other Than Buildings		0	0	0	0
56401	Machinery & Equipment		0	0	0	0
56501	Construction in Progress		0	0	0	0
56601	Books, Publications & Library Materials		0	0	0	0
	CAPITAL OUTLAY		0	0	0	0
57101	Principal		0	0	0	0
57201	Interest		0	0	0	0
57301	Other Debt Service Costs		0	0	0	0
	DEBT SERVICE		0	0	0	0
58101	Aids to Governmental Agencies		0	0	0	0
58201	Aids to Private Organizations		0	0	0	0
58301	Other Grants and Aids		0	0	0	0
	GRANTS AND AIDS		0	0	0	0
59101	Transfers		1,200,000	0	0	0
59801	Reserves		0	10,000	271,329	271,329
	NON-OPERATING COSTS		1,200,000	10,000	271,329	271,329
	TOTAL BUDGET	\$	2,414,812 \$	1,254,351 \$	1,537,377 \$	1,537,377
	RESOURCES					
	Cost of Supervision	\$	655,632 \$	650,750 \$	631,750 \$	631,750
	Pre-Sentencing Investigation	Ψ	75	0	0	0
	Pre-Court Supervision		285	0	0	0
	Community Confinement		2,753	5,463	4,275	4,275
	Electronic Monitoring		234,896	199,500	242,250	242,250
	Breath Testing		15,168	14,915	16,625	16,625
	Interest		20,380	0	0	0
	Miscellaneous Revenues		46,614	33,250	38,000	38,000
	Other Misdemeneanor Probation Revenues		1,439,009	350,474	604,477	604,477
	TOTAL REVENUES	\$	2,414,812 \$	1,254,351 \$	1,537,377 \$	1,537,377

FUND: Misdemeanor Probation Fund FUNCTION: Public Safety ACTIVITY: Detention/Correction DEPARTMENT: Corrections
DIVISION: COST CENTER: Check Restitution



Account	Title		Actual FY 14-15	Adopted FY 15-16	Proposed FY 16-17	Adopted FY 16-17
51101	Executive Salaries	\$	0 \$	0 \$	0 \$	0
51201	Regular Salaries & Wages	·	75,835	76,827	76,162	76,162
51301	Other Salaries & Wages		0	0	0	0
51401	Overtime		0	0	0	0
51501	Special pay		0	0	0	0
52101	FICA Taxes		5,708	5,878	5,827	5,827
52201	Retirement Contributions		6,634	5,578	5,727	5,727
52301 52401	Life & Health Insurance Workers' Compensation		12,171 234	27,000 192	27,000 193	27,000 193
52501	Unemployment Compensation		0	0	0	0
02001	PERSONNEL COSTS	_	100,582	115,475	114,909	114,909
53101	Professional Services		0	0	0	0
53201	Accounting & Auditing		0	0	0	0
53301	Court Reporter Services		0	0	0	0
53401	Other Contractual Services		0	0	0	0
53501	Investigations		0	0	0	0
53601	Pension Benefits		0	0	0	0
54001	Travel & Per Diem		0	0	0	0
54101	Communications		1,911	2,200	2,200	2,200
54201	Postage & Freight		4,000	6,000	2,000	2,000
54301	Utility Services		0	0	0	0
54401	Rentals & Leases		2,081	3,000	2,500	2,500
54501	Insurance		0	0	0	0
54601	Repair & Maintenance Services		0	500	500	500
54701	Printing & Binding		0	0	1,000	1,000
54801	Promotional Activities		0 0	0 0	0 0	0
54901 54931	Other Current Charges & Obligations Host Ordinance Items		0	0	0	0
55101			0	0	1,000	1,000
55201	Office Supplies Operating Supplies		0	0	500	500
55301	Road Materials & Supplies		0	0	0	0
55401	Books, Publications, Subscriptions & Memberships		0	0	0	0
55501	Training & Registrations		0	0	0	0
55801	Bad Debt		0	0	0	0
55901	Depreciation		0	0	0	0
0000.	OPERATING COSTS	_	7,992	11,700	9,700	9,700
56101	Land		0	0	0	0
56201	Buildings		0	0	0	0
56301	Improvements Other Than Buildings		0	0	0	0
56401	Machinery & Equipment		0	0	0	0
56501	Construction in Progress		0	0	0	0
56601	Books, Publications & Library Materials	_	0 -	0 0	<u> </u>	0
	CAPITAL OUTLAY					
57101	Principal		0	0	0	0
57201	Interest		0	0	0	0
57301	Other Debt Service Costs	_	0	0	0	0
	DEBT SERVICE		0	0	0	0
58101	Aids to Governmental Agencies		0	0	0	0
58201	Aids to Private Organizations		0	0	0	0
58301	Other Grants and Aids		0	0	0	0
	GRANTS AND AIDS	_	0	0	0	0
E0101	Transfers		0	0	0	0
59101 59801	Reserves		0	0 0	0	0
39601	NON-OPERATING COSTS	_			0 -	0
	NON-OPERATING COSTS		U	U	U	U
	TOTAL BUDGET	\$_	108,574 \$	127,175 \$	124,609 \$	124,609
	RESOURCES					
	Check Restitution	\$	108,574 \$	127,175 \$	124,609 \$	124,609
	TOTAL REVENUES	\$	108,574 \$	127,175 \$	124,609 \$	124,609

FUND: Misdemeanor Probation Fund FUNCTION: Public Safety ACTIVITY: Detention/Correction DEPARTMENT: Corrections
DIVISION: Community Corrections
COST CENTER: Community Service Work



Account	Title		Actual FY 14-15	Adopted FY 15-16	Proposed FY 16-17	Adopted FY 16-17
51101	Executive Salaries	\$	0 \$	0 \$	0 \$	0
51201	Regular Salaries & Wages		33,675	34,870	35,917	35,917
51301	Other Salaries & Wages		0	0	0	0
51401	Overtime		0	0	0	0
51501	Special pay		0	0	0	0
52101	FICA Taxes		2,539	2,668	2,748	2,748
52201	Retirement Contributions		2,470	2,532	2,701	2,701
52301	Life & Health Insurance		6,898	9,000	9,000	9,000
52401	Workers' Compensation		88	87	91	91
52501	Unemployment Compensation PERSONNEL COSTS	_	45,670	49,157	50,457	0 50,457
53101	Professional Services		0	0	0	0
53201	Accounting & Auditing		0	0	0	0
53301	Court Reporter Services		0	0	0	0
53401	Other Contractual Services		0	0	0	0
53501	Investigations		0	0	0	0
53601	Pension Benefits		0	0	0	0
54001 54101	Travel & Per Diem		0	0	0 0	0
54101 54201	Communications		0	0	0	0
54301	Postage & Freight Utility Services		0	0	0	0
54301	Rentals & Leases		0	0	0	0
54501	Insurance		0	0	2,000	2.000
54601	Repair & Maintenance Services		0	0	2,000	2,000
54701	Printing & Binding		0	0	0	0
54801	Promotional Activities		0	0	0	0
54901	Other Current Charges & Obligations		0	0	0	0
54931	Host Ordinance Items		0	0	0	0
55101	Office Supplies		0	0	500	500
55201	Operating Supplies		0	0	500	500
55301	Road Materials & Supplies		0	0	0	0
55401	Books, Publications, Subscriptions & Memberships		0	0	0	0
55501	Training & Registrations		0	0	0	0
55801	Bad Debt		0	0	0	0
55901	Depreciation	_	0	0	0	0
	OPERATING COSTS		0	0	3,000	3,000
56101	Land		0	0	0	0
56201	Buildings		0	0	0	0
56301	Improvements Other Than Buildings		0	0	0	0
56401	Machinery & Equipment		0	0	0	0
56501	Construction in Progress		0	0	0	0
56601	Books, Publications & Library Materials	_	0	0	0	0
	CAPITAL OUTLAY		0	0	0	0
57101	Principal		0	0	0	0
57201	Interest		0	0	0	0
57301	Other Debt Service Costs	_	0	0	0	0
	DEBT SERVICE		0	0	0	0
58101	Aids to Governmental Agencies		0	0	0	0
58201	Aids to Private Organizations		0	0	0	0
58301	Other Grants and Aids	_	0	0		0
	GRANTS AND AIDS		0	0	0	0
59101	Transfers		0	0	0	0
59801	Reserves	_	0	0	0	0
	NON-OPERATING COSTS		0	0	0	0
	TOTAL BUDGET	\$_	45,670 \$	49,157 \$	53,457 \$	53,457
	RESOURCES					
	Community Service Work	\$	45,670 \$	49,157 \$	53,457 \$	53,457
	TOTAL REVENUES	\$_	45,670 \$	49,157 \$	53,457 \$	53,457

FUND: Misdemeanor Probation Fund FUNCTION: Public Safety ACTIVITY: Detention/Correction

DEPARTMENT: Corrections
DIVISION: Community Corrections
COST CENTER: Work Release Program



S1201 Regular Salaries & Wages 20,889 422,487 88,538 83,338 5130 Other Salaries & Wages 0	Account	Title		Actual FY 14-15	Adopted FY 15-16	Proposed FY 16-17	Adopted FY 16-17
51201 Regular Salaries & Wages 20,889 422,487 88,538 88,538 5130 Chre Salaries & Wages 0	51101	Executive Salaries	\$	0.\$	0.\$	0.\$	0
Station Chrier Statines & Wages 0			Ψ	·	•	•	
51401 Overtime				,	,	,	0
51501 Special pay							0
S2101 FICA Taxes 20,803 32,605 6,773 6,775 6,775 6,775 6,775 6,775 6,775 6,775 6,775 6,775 6,775 6,775 6,775 6,775 6,775 6,775 6,775 6,775 6,775 6,775 6,775 6,775 6,775 6,775 6,775 6,775 6,775 6,775 6,775 6,775 6,775 6,775 6,775 6,775 6,775 6,775 6,775 6,775 6,775 6,775 6,775 6,775 6,775 6,775 6,775 6,775 6,775 6,775 6,775 6,775 6,775 6,775 6,775 6,775 6,775 6,775 6,775 6,775 6,775 6,775 6,775 6,775 6,775 6,775 6,775 6,775 6,775 6,775 6,775 6,775 6,775 6,775 6,775 6,775 6,775 6,775 6,775 6,775 6,775 6,775 6,775 6,775 6,775 6,775 6,775 6,775 6,775 6,775 6,775 6,775 6,775 6,775 6,775 6,775 6,775 6,775 6,775 6,775 6,775 6,775 6,775 6,775 6,775 6,775 6,775 6,775 6,775 6,775 6,775 6,775 6,775 6,775 6,775 6,775 6,775 6,775 6,775 6,775 6,775 6,775 6,775 6,775 6,775 6,775 6,775 6,775 6,775 6,775 6,775 6,775 6,775 6,775 6,775 6,775 6,775 6,775 6,775 6,775 6,775 6,775 6,775 6,775 6,775 6,775 6,775 6,775 6,775 6,775 6,775 6,775 6,775 6,775 6,775 6,775 6,775 6,775 6,775 6,775 6,775 6,775 6,775 6,775 6,775 6,775 6,775 6,775 6,775 6,775 6,775 6,775 6,775 6,775 6,775 6,775 6,775 6,775 6,775 6,775 6,775 6,775 6,775 6,775 6,775 6,775 6,775 6,775 6,775 6,775 6,775 6,775 6,775 6,775 6,775 6,775 6,775 6,775 6,775 6,775 6,775 6,775 6,775 6,775 6,775 6,775 6,775 6,775 6,775 6,775 6,775 6,775 6,775 6,775 6,775 6,775 6,775 6,775 6,775 6,775 6,775 6,775 6,775 6,775 6,775 6,775 6,775 6,775 6,775 6,775 6,775 6,775 6,775 6,775 6,775 6,775 6,775 6,775 6,775 6,775 6,775 6,775 6,775 6,775 6,775 6,775 6,775 6,775 6,775 6,775 6,775 6,775 6,775				,			0
S2201 Retirement Contributions				,	,		
S2301 Life & Health Insurance						,	,
S2401 Workers' Compensation						,	,
September Professional Services 426,506 644,921 120,193 120,193 120,193 120,193 120,193 120,193 120,193 120,193 120,193 120,193 120,193 120,193 120,193 120,193 120,193 120,193 120,193 120,193 120,193 120,193 120,193 120,193 120,193 120,193 120,193 120,193 120,193 120,193 120,193 120,193 120,193 120,193 120,193 120,193 120,193 120,193 120,193 120,193 120,193 120,193 120,193 120,193 120,193 120,193 120,193 120,193 120,193 120,193 120,193 120,193 120,193 120,193 120,193 120,193 120,193 120,193 120,193 120,193 120,193 120,193 120,193 120,193 120,193 120,193 120,193 120,193 120,193 120,193 120,193 120,193 120,193 120,193 120,193 120,193 120,193 120,193 120,193 120,193 120,193 120,193 120,193 120,193 120,193 120,193 120,193 120,193 120,193 120,193 120,193 120,193 120,193 120,193 120,193 120,193 120,193 120,193 120,193 120,193 120,193 120,193 120,193 120,193 120,193 120,193 120,193 120,193 120,193 120,193 120,193 120,193 120,193 120,193 120,193 120,193 120,193 120,193 120,193 120,193 120,193 120,193 120,193 120,193 120,193 120,193 120,193 120,193 120,193 120,193 120,193 120,193 120,193 120,193 120,193 120,193 120,193 120,193 120,193 120,193 120,193 120,193 120,193 120,193 120,193 120,193 120,193 120,193 120,193 120,193 120,193 120,193 120,193 120,193 120,193 120,193 120,193 120,193 120,193 120,193 120,193 120,193 120,193 120,193 120,193 120,193 120,193 120,193 120,193 120,193 120,193 120,193 120,193 120,193 120,193 120,193 120,193 120,193 120,193 120,193 120,193 120,193 120,193 120,193 120,193 120,193 120,193 120,193 120,193 120,193 120,193 120,193 120,193 120,193 120,193 120,193 120,193 120,193 120,193 120,193 120,193				,			
PERSONNEL COSTS		·					
53201 Accourting & Auditing 0 0 0 0 0 0 0 0 0 0 0 0 0 0 0 0 0 0 0 0 0 0 0 0 0 0 0 0 0 0 0 0 0 0 0 0 0 0 0 0 0 0 0 0 0 0 0 0 0 0 0 0 0 0 0 0 0 0 0 0 0 0 0 0 0 0 0 0 0 0 0 0 0 0 0 0 0 0 0 0 0 0 0 0 0 0 0 0 0 0 0 0 0 0 0 0 0 0 0 0 0 0 0 0 <td>52501</td> <td></td> <td>_</td> <td></td> <td></td> <td></td> <td>120,193</td>	52501		_				120,193
S3301 Court Reporter Services 0 0 0 0 0 0 0 0 0	53101	Professional Services			0	0	0
53401 Other Contractual Services	53201	Accounting & Auditing		0	0	0	0
53601 mvestigations 0	53301	Court Reporter Services		0	0	0	0
Sa601	53401	Other Contractual Services		131,155	160,000	78,050	78,050
54001 Travel & Per Diem	53501	Investigations		0	0	0	0
54101 Communications 2,487 3,500 3,600 3,800 54201 Postage & Freight 0 0 0 0 0 0 125,000 125,000 125,000 125,000 125,000 125,000 125,000 125,000 25,000 25,000 54,001 Rentals & Leases 2,081 2,500 2,500 2,500 54,001 Rentals & Leases 2,081 2,500 2,500 2,500 54,001 Rentals & Leases 2,081 2,500 2,500 2,500 54,001 Rentals & Leases 2,000 7,000 7,000 7,000 7,000 7,000 7,000 7,000 7,000 7,000 5,000 7,000 7,000 7,000 5,000 7,000 1,000 1,000 1,000 1,000 1,000 1,000 1,000 1,000 1,000 1,000 1,000 1,000 1,000 1,000 1,000 1,000 1,000 1,000 1,000 1,000 1,000 1,000 1,000 1,000 1,000 1,000 <	53601			0	0	0	0
54101 Communications					0	0	0
54201 Postage & Freight 0		Communications		2 457	3 500	3 600	3 600
S4301 Utility Services				,	,	,	0
Section Sect							
S4501 Insurance				,			-,
Selot				,		,	,
S4701 Printing & Binding 0 0 0 0 0 0 0 0 0				,			,
Promotional Activities		•		,	,		,
S4901 Other Current Charges & Obligations 0							
Host Ordinance Items							
55101 Office Supplies 0 0 2,000 3,000 35,000 35,000 35,000 35,000 35,000 35,000 35,000 35,000 35,000 35,000 35,000 35,000 35,000 35,000 35,000 35,000 35,000 35,000 35,000 35,000 35,000 35,000 35,000 35,000 35,000 35,000 35,000 35,000 35,000 35,000 35,000 35,000 35,000 35,000 35,000 35,000 35,000 35,000 35,000 35,000 35,000 35,000 35,000 35,000 35,000 35,000 35,000 35,000 35,000 35,000 35,000 35,000 35,000 35,000 35,000 35,000 35,000 35,000 35,000 35,000 35,000 35,000 35,000 35,000 35,000 35,000 35,000 35,000 35,000 35,000 35,000 35,000 35,000 35,000 35,000 35,000 35,000 35,000 35,000 35,000 35,000 35,000 35,000 35,000 35,000 35,000 35,000 35,000 35,000 35,000 35,000 35,000 35,000 35,000 35,000 35,000 35,000 35,000 35,000 35,000 35,000 35,000 35,000 35,000 35,000 35,000 35,000 35,000 35,000 35,000 35,000 35,000 35,000 35,000 35,000 35,000 35,000 35,000 35,000 35,000 35,000 35,000 35,000 35,000 35,000 35,000 35,000 35,000 35,000 35,000 35,000 35,000 35,000 35,000 35,000 35,000 35,000 35,000 35,000 35,000 35,000 35,000 35,000 35,000 35,000 35,000 35,000 35,000 35,000 35,000 35,000 35,000 35,000 35,000 35,000 35,000 35,000 35,000 35,000 35,000 35,000 35,000 35,000 35,000 35,000 35,000 35,000 35,000 35,000 35,000 35,000 35,000 35,000 35,000 35,000 35,000 35,000 35,000 35,000 35,000 35,000 35,000 35,000 35,000 35,000 35,000 35,000 35,000 35,000 35,000 35,000 35,000 35,000 35,000 35,000 35,000 35,000 35,000 35,000 35,000 35,000 35,000 35,000 35,000 35,000 35,000 35,000 35,000 35,000 35,000 35,000 35,000 35,000 35,000 35,000 35,000 35,000 35,000 35,000 35,000 35,000 35,00		0 0					0
55201 Operating Supplies 25,681 27,000 35,000 35,000 55301 Road Materials & Supplies 0 0 0 0 0 0 0 0 0							0
55301 Road Materials & Supplies 0 0 0 0 0 0 0 0 0						,	,
S5401 Books, Publications, Subscriptions & Memberships 0 0 100 100 100 100 100 100 100 100 100 100 100 100 100 100 100 100 100 100 100 100 100 100 100 100 100 100 100 100 100 100 100 100 100 100 100 100 100 100 100 100 100 100 100 100 100 100 100 100 100 100 100 100 100 100 100 100 100 100 100 100 100 100 100 100 100 100 100 100 100 100 100 100 100 100 100 100 100 100 100 100 100 100 100 100 100 100 100 100 100 100 100 100 100 100 100 100 100 100 100 100 100 100 100 100 100 100 100 100 100 100 100 100 100 100 100 100 100 100 100 100 100 100 100 100 100 100 100 100 100 100 100 100 100 100 100 100 100 100 100 100 100 100 100 100 100 100 100 100 100 100 100 100 100 100 100 100 100 100 100 100 100 100 100 100 100 100 100 100 100 100 100 100 100 100 100 100 100 100 100 100 100 100 100 100 100 100 100 100 100 100 100 100 100 100 100 100 100 100 100 100 100 100 100 100 100 100 100 100 100 100 100 100 100 100 100 100 100 100 100 100 100 100 100 100 100 100 100 100 100 100 100 100 100 100 100 100 100 100 100 100 100 100 100 100 100 100 100 100 100 100 100 100 100 100 100 100 100 100 100 100 100 100 100 100 100 100 100 100 100 100 100 100 100 100 100 100 100 100 100 100 100 100 100 100 100 100 100 100 100 100 100 100 100 100 100 100 100 100 100 100 100 100 100 100 100 100 100 100 100 100 100 100 100 100 100 100 100 100 100 100 100 100 100 100 100 100 100 100 100 100							
55501 Training & Registrations 15							0
S5801 Bad Debt 0	55401	Books, Publications, Subscriptions & Memberships		0	0	100	100
Depreciation	55501	Training & Registrations		15	0	0	0
OPERATING COSTS 309,377 301,914 273,250 273,250	55801	Bad Debt		0	0	0	0
Second S	55901	Depreciation		0	0	0	0
56201 Buildings		OPERATING COSTS		309,377	301,914	273,250	273,250
56301 Improvements Other Than Buildings 0 0 0 0 0 0 0 0 0 0 0 0 0 0 0 0 0 0 0 0 0 0 0 0 0 0 0 0 0 0 0 0 0 0 0 0 0 0 0 0 0 0 0 0 0 0 0 0 0 0 0 0 0 0 0 0 0 0 0 0 0 0 0 0 0 0 0 0 0 0 0 0 0 0 0 0 0 0 0 0 0 0 0 0 0 0 0 0 0 0 0 0 0 0 0 0 0 0 0 0 0 0 0							0
56401 Machinery & Equipment 0 0 0 0 0 0 0 0 0 0 0 0 0 0 0 0 0 0 0 0 0 0 0 0 0 0 0 0 0 0 0 0 0 0 0 0 0 0 0 0 0 0 0 0 0 0 0 0 0 0 0 0 0 0 0 0 0 0 0 0 0 0 0 0 0 0 0 0 0 0 0 0 0 0 0 0 0 0 0 0 0 0 0 0 0 0 0 0 0 0 0 0 0 0 0 0 0 0 0 0 0 0 0 0 <td></td> <td>•</td> <td></td> <td></td> <td></td> <td></td> <td></td>		•					
56501 Construction in Progress 0 0 0 0 0 0 0 0 0 0 0 0 0 0 0 0 0 0 0 0 0 0 0 0 0 0 0 0 0 0 0 0 0 0 0 0 0 0 0 0 0 0 0 0 0 0 0 0 0 0 0 0 0 0 0 0 0 0 0 0 0 0 0 0 0 0 0 0 0 0 0 0 0 0 0 0 0 0 0 0 0 0 0 0 0 0 0 0 0 0 0 0 0 0 0 0 0 0 0 0 0 0 0 0							
Second Books, Publications & Library Materials 0 0 0 0 0 0 0 0 0							0
CAPITAL OUTLAY 0 0 0 0 57101 Principal 0 0 0 0 57201 Interest 0 0 0 0 57301 Other Debt Service Costs 0 0 0 0 58101 Aids to Governmental Agencies 0 0 0 0 58101 Aids to Private Organizations 0 0 0 0 58201 Aids to Private Organizations 0 0 0 0 58301 Other Grants and Aids 0 0 0 0 GRANTS AND AIDS 0 0 0 0 59101 Transfers 0 0 0 0 59801 Reserves 0 0 0 0 NON-OPERATING COSTS 0 0 537,833 543,208 Residential Probation \$ 2,149,857 916,750 \$ 1,448,750 \$ 1,448,750 Work Release Waiting List 500							0
57101 Principal 0 0 0 0 0 0 0 0 0 0 0 0 0 0 0 0 0 0 0 0 0 0 0 0 0 0 0 0 0 0 0 0 0 0 0 0 0 0 0 0 0 0 0 0 0 0 0 0 0 0 0 0 0 0 0 0 0 0 0 0 0 0 0 0 0 0 0 0 0 0 0 0 0 0 0 0 0 0 0 0 0 0 0 0 0 0 0 0 0 0 0 0 0 0 0 0 0 0 0 0 0 0 0 0 <	56601						0
57201 Interest 0 0 0 0 0 0 0 0 0 0 0 0 0 0 0 0 0 0 0 0 0 0 0 0 0 0 0 0 0 0 0 0 0 0 0 0 0 0 0 0 0 0 0 0 0 0 0 0 0 0 0 0 0 0 0 0 0 0 0 0 0 0 0 0 0 0 0 0 0 0 0 0 0 0 0 0 0 0 0 0 0 0 0 0 0 0 0 0 0 0 0 0 0 0 0 0 0 0 0 0 0 0 0 0 <t< td=""><td></td><td>CAPITAL OUTLAY</td><td></td><td>0</td><td>0</td><td>0</td><td>0</td></t<>		CAPITAL OUTLAY		0	0	0	0
57301 Other Debt Service Costs DEBT SERVICE 0 0 0 0 0 0 0 0 0 0 0 0 0 0 0 0 0 0 0 0 0 0 0 0 0 0 0 0 0 0 0 0 0 0 0 0 0 0 0 0 0 0 0 0 0 0 0 0 0 0 0 0 0 0 0 0 0 0 0 0 0 0 0 0 0 0 0 0 0 0 0 0 0 0 0 0 0 0 0 0 0 0 0 0 0 0 0 0 0 0 0 0 0 0 0 0 0 0 0 0 0 0 0	57101	Principal		0	0	0	0
DEBT SERVICE 0 0 0 0 58101 Aids to Governmental Agencies 0 0 0 0 58201 Aids to Private Organizations 0 0 0 0 0 58301 Other Grants and Aids 0 0 0 0 0 0 0 0 0 0 0 0 0 0 0 0 0 0 0 0 0 0 0 0 0 0 0 0 0 0 0 0 0 0 0 0 0 0 0 0 0 0 0 0 0 0 0 0 0 0 0 0 0 0 0 0 0 0 0 0 0 0 0 0 0 0 0 0 0 0 0 0 0 0 0 0 0 0 0 <td>57201</td> <td>Interest</td> <td></td> <td>0</td> <td>0</td> <td>0</td> <td>0</td>	57201	Interest		0	0	0	0
DEBT SERVICE 0 0 0 0 58101 Aids to Governmental Agencies 0 0 0 0 0 58201 Aids to Private Organizations 0 0 0 0 0 0 0 0 0 0 0 0 0 0 0 0 0 0 0 0 0 0 0 0 0 0 0 0 0 0 0 0 0 0 0 0 0 0 0 0 0 0 0 0 0 0 0 0 0 0 0 0 0 0 0 0 0 0 0 0 0 0 0 0 0 0 0 0 0 0 0 0 0 0 0 0 0 0 0 0 0 0 0 0 0 0 0 0 0	57301	Other Debt Service Costs		0	0	0	0
58201 Aids to Private Organizations 0 0 0 0 0 0 0 0 0 0 0 0 0 0 0 0 0 0 0 0 0 0 0 0 0 0 0 0 0 0 0 0 0 0 0 0 0 0 0 0 0 0 0 0 0 0 0 0 0 0 0 0 0 0 0 0 0 0 0 0 0 0 0 0 0 0 0 0 0 0 0 0 0 0 0 0 0 0 0 0 0 0 0 0 0 0 0 0 0 0 0 0 0 0 0 0 0 0 0 0 0 0 0		DEBT SERVICE		0	0	0	0
58201 Aids to Private Organizations 0 0 0 0 0 0 0 0 0 0 0 0 0 0 0 0 0 0 0 0 0 0 0 0 0 0 0 0 0 0 0 0 0 0 0 0 0 0 0 0 0 0 0 0 0 0 0 0 0 0 0 0 0 0 0 0 0 0 0 0 0 0 0 0 0 0 0 0 0 0 0 0 0 0 0 0 0 0 0 0 0 0 0 0 0 0 0 0 0 0 0 0 0 0 0 0 0 0 0 0 0 0 0	58101	Aids to Governmental Agencies		0	0	0	0
GRANTS AND AIDS 0 0 0 0 0 0 0 0 0 0 0 0 0 0 0 0 0 0 0	58201	Aids to Private Organizations		0	0	0	0
GRANTS AND AIDS 0 0 0 0 0 0 0 0 0 0 0 0 0 0 0 0 0 0 0	58301	Other Grants and Aids		0	0	0	0
59801 Reserves NON-OPERATING COSTS 0 0 0 50 50 50 50 50 50 50 50 50 50 50 50 50 50 50 65 65 65 65 65 65 65 65 65 65 65 65 65 65 65 65 65 65 65 65 65 65 65 65 65 65 65 65 65 65 65 65 65 65 65 65 65 65 65 65 65 65 65 65 65 65 65 65 65 65 65 65 65 65 65 65 65 65 65 65 65 65 65 65 65 65 65 65 65 65 65 65 65 65 65 65 65 65 65 65 <					0	0	0
NON-OPERATING COSTS 0 0 537,833 543,208 TOTAL BUDGET \$ 735,883 \$ 946,835 \$ 931,276 \$ 936,651 RESOURCES Residential Probation \$ 2,149,857 \$ 916,750 \$ 1,448,750 \$ 1,448,750 \$ 1,448,750 \$ Work Release Waiting List 500 475 475 475 475 475 10,253 8,360 8,801 8,801 8,801 8,801 \$ 1,448,750 \$ 1,448,750 \$ 1,448,750 \$ 1,448,750 \$ 1,448,750 \$ 1,448,750 \$ 1,448,750 \$ 1,448,750 \$ 1,448,750 \$ 1,448,750 \$ 1,448,750 \$ 1,448,750 \$ 1,448,750 \$ 1,448,750 \$ 1,448,750 \$ 1,448,750 \$ 1,448,750 \$ 1,448,750 \$ 1,448,750 \$ 1,448,750 \$ 1,448,750 \$ 1,448,750 \$ 1,448,750 \$ 1,448,750 \$ 1,448,750 \$ 1,448,750 \$ 1,448,750 \$ 1,448,750 \$ 1,448,750 \$ 1,448,750 \$ 1,448,750 \$ 1,448,750 \$ 1,448,750 \$ 1,448,750 \$ 1,448,750 \$ 1,448,750 \$ 1,448,750 \$ 1,448,750 \$ 1,448,750 \$ 1,448,750 \$ 1,448,750 \$ 1,448,750 \$ 1,448,750 \$ 1,448,750 \$ 1,448,750 \$ 1,448,750 \$ 1,448,750 \$ 1,448,750 \$ 1,448,750 \$ 1,448,750 \$ 1,448,750 \$ 1,448,750 \$ 1,448,750 \$ 1,448,750 \$ 1,448,750 \$ 1,448,750 \$ 1,448,750 \$ 1,448,750 \$ 1,448,750 \$ 1,448,750 \$ 1,448,750 \$ 1,448,750 \$ 1,448,750 \$ 1,448,750 \$ 1,448,750 \$ 1,448,750 \$ 1,448,750 \$ 1,448,750 \$ 1,448,750 \$ 1,448,750 \$ 1,448,750 \$ 1,448,750 \$ 1,448,750 \$ 1,448,750 \$ 1,448,750 \$ 1,448,750 \$ 1,448,750 \$ 1,448,750 \$ 1,448,750 \$ 1,448,750 \$ 1,448,750 \$ 1,448,750 \$ 1,448,750 \$ 1,448,750 \$ 1,448,750 \$ 1,448,750 \$ 1,448,750 \$ 1,448,750 \$ 1,448,750 \$ 1,448,750 \$ 1,448,750 \$ 1,448,750 \$ 1,448,750 \$ 1,448,750 \$ 1,448,750 \$ 1,448,750 \$ 1,448,750 \$ 1,448,750 \$ 1,448,750 \$ 1,448,750 \$ 1,448,750 \$ 1,448,750 \$ 1,448,750 \$ 1,448,750 \$ 1,448,750 \$ 1,448,750 \$ 1,448,750 \$ 1,448,750 \$ 1,448,750 \$ 1,448,750 \$ 1,448,750 \$ 1,448,750 \$ 1,448,750 \$ 1,448,750 \$ 1,448,750 \$ 1,448,750 \$ 1,448,750 \$ 1,448,750 \$ 1,448,750 \$ 1,448,750 \$ 1,448,750 \$ 1,448,750 \$ 1,448,750 \$ 1,448,750 \$ 1,448,750 \$ 1,448,750 \$ 1,448,750							543,208
TOTAL BUDGET \$ 735,883 \$ 946,835 \$ 931,276 \$ 936,651 RESOURCES Residential Probation \$ 2,149,857 \$ 916,750 \$ 1,448,750 \$ 1,448,750 Work Release Waiting List 500 475 475 475 Locker Rental 10,253 8,360 8,801 8,801 Other Misdemeanor Probation Revenues (1,424,727) 21,250 (526,750) (521,375)	59801		_				0
RESOURCES Residential Probation \$ 2,149,857 \$ 916,750 \$ 1,448,750 \$ 1,448,750 \$ 1,448,750 \$ 0.00 \$ 0.00 \$ 0.00 \$ 0.00 \$ 0.00 \$ 0.00 \$ 0.00 \$ 0.00 \$ 0.00 \$ 0.00 \$ 0.00 \$ 0.00 \$ 0.00 \$ 0.00 \$ 0.00 \$ 0.00 \$ 0.00 \$ 0.00 \$ 0.00 \$ 0.00 \$ 0.00 \$ 0.00 \$ 0.00 \$ 0.00 \$ 0.00 \$ 0.00 \$ 0.00 \$ 0.00 \$ 0.00 \$ 0.00 \$ 0.00 \$ 0.00 \$ 0.00 \$ 0.00 \$ 0.00 \$ 0.00 \$ 0.00 \$ 0.00 \$ 0.00 \$ 0.00 \$ 0.00 \$ 0.00 \$ 0.00 \$ 0.00 \$ 0.00 \$ 0.00 \$ 0.00 \$ 0.00 \$ 0.00 \$ 0.00 \$ 0.00 \$ 0.00 \$ 0.00 \$ 0.00 \$ 0.00 \$ 0.00 \$ 0.00 \$ 0.00 \$ 0.00 \$ 0.00 \$ 0.00 \$ 0.00 \$ 0.00 \$ 0.00 \$ 0.00 \$ 0.00 \$ 0.00 \$ 0.00 \$ 0.00 \$ 0.00 \$ 0.00 \$ 0.00 \$ 0.00 \$ 0.00 \$ 0.00 \$ 0.00 \$ 0.00 \$ 0.00 \$ 0.00 \$ 0.00 \$ 0.00 \$ 0.00 \$ 0.00 \$ 0.00 \$ 0.00 \$ 0.00 \$ 0.00 \$ 0.00 \$ 0.00 \$ 0.00 \$ 0.00 \$ 0.00 \$ 0.00 \$ 0.00 \$ 0.00 \$ 0.00 \$ 0.00 \$ 0.00 \$ 0.00 \$ 0.00 \$ 0.00 \$ 0.00 \$ 0.00 \$ 0.00 \$ 0.00 \$ 0.00 \$ 0.00 \$ 0.00 \$ 0.00 \$ 0.00 \$ 0.00 \$ 0.00 \$ 0.00 \$ 0.00 \$ 0.00 \$ 0.00 \$ 0.00 \$ 0.00 \$ 0.00 \$ 0.00 \$ 0.00 \$ 0.00 \$ 0.00 \$ 0.00 \$ 0.00 \$ 0.00 \$ 0.00 \$ 0.00 \$ 0.00 \$ 0.00 \$ 0.00 \$ 0.00 \$ 0.00 \$ 0.00 \$ 0.00 \$ 0.00 \$ 0.00 \$ 0.00 \$ 0.00 \$ 0.00 \$ 0.00 \$ 0.00 \$ 0.00 \$ 0.00 \$ 0.00 \$ 0.00 \$ 0.00 \$ 0.00 \$ 0.00 \$ 0.00 \$ 0.00 \$ 0.00 \$ 0.00 \$ 0.00 \$ 0.00 \$ 0.00 \$ 0.00 \$ 0.00 \$ 0.00 \$ 0.00 \$ 0.00 \$ 0.00 \$ 0.00 \$ 0.00 \$ 0.00 \$ 0.00 \$ 0.00 \$ 0.00 \$ 0.00 \$ 0.00 \$ 0.00 \$ 0.00 \$ 0.00 \$ 0.00 \$ 0.00 \$ 0.00 \$ 0.00 \$ 0.00 \$ 0.00 \$ 0.00 \$ 0.00 \$ 0.00 \$ 0.00 \$ 0.00 \$ 0.00 \$ 0.00 \$ 0.00 \$ 0.00 \$ 0.00 \$ 0.00 \$ 0.00 \$ 0.00 \$ 0.00 \$ 0.00 \$ 0.00 \$ 0.00 \$ 0.00 \$ 0.00 \$ 0.00 \$ 0.00 \$ 0.00 \$ 0.00 \$ 0.00 \$ 0.00 \$ 0.00 \$ 0.00 \$ 0.00 \$ 0.00 \$ 0.00 \$ 0.00 \$ 0.00 \$ 0.00 \$ 0.00 \$ 0.00 \$ 0.00 \$ 0.00 \$ 0.00 \$ 0.00 \$ 0.00 \$ 0.00 \$ 0.00 \$ 0.00 \$ 0.00 \$ 0.00 \$ 0.00 \$ 0.00 \$ 0.00 \$ 0.00 \$ 0.00 \$ 0.00 \$ 0.00 \$ 0.00 \$ 0.00 \$ 0.00 \$ 0.00 \$ 0.00 \$ 0.00 \$ 0.00 \$ 0.00 \$ 0.00 \$ 0.00 \$ 0.00 \$ 0.00 \$ 0.00 \$ 0.00 \$ 0.00 \$ 0.00 \$ 0.00 \$ 0.00 \$ 0.00 \$ 0.00 \$ 0.00 \$ 0.00 \$ 0.00 \$ 0.00 \$ 0.00 \$ 0.00 \$ 0.00 \$ 0.00 \$ 0.00 \$ 0.00 \$ 0.00 \$ 0.00 \$ 0.00 \$ 0.00 \$ 0.00 \$ 0.00 \$ 0.00 \$ 0.00 \$ 0.00 \$ 0.00 \$ 0.00 \$ 0.00 \$ 0.00 \$ 0.00 \$ 0.00 \$ 0.00 \$ 0.00 \$ 0.00 \$		NON-OPERATING COSTS		0	0	537,833	543,208
Residential Probation \$ 2,149,857 \$ 916,750 \$ 1,448,750 \$ 1,448,750 Work Release Waiting List 500 475 475 475 Locker Rental 10,253 8,360 8,801 8,801 Other Misdemeanor Probation Revenues (1,424,727) 21,250 (526,750) (521,375)		TOTAL BUDGET	\$_	735,883 \$	946,835 \$	931,276 \$	936,651
Work Release Waiting List 500 475 475 475 Locker Rental 10,253 8,360 8,801 8,801 Other Misdemeanor Probation Revenues (1,424,727) 21,250 (526,750) (521,375)		RESOURCES					
Work Release Waiting List 500 475 475 475 Locker Rental 10,253 8,360 8,801 8,801 Other Misdemeanor Probation Revenues (1,424,727) 21,250 (526,750) (521,375)		Residential Probation	\$	2,149.857 \$	916.750 \$	1,448.750 \$	1,448,750
Locker Rental 10,253 8,360 8,801 8,801 Other Misdemeanor Probation Revenues (1,424,727) 21,250 (526,750) (521,375)			,				475
Other Misdemeanor Probation Revenues (1,424,727) 21,250 (526,750) (521,375)							8,801
TOTAL REVENUES \$ 735,883 \$ 946,835 \$ 931,276 \$ 936,651							(521,375)
		TOTAL REVENUES	\$	735,883 \$	946,835	931,276 \$	936,651

FUND: Misdemeanor Probation Fund FUNCTION: Public Safety ACTIVITY: Detention / Correction DEPARTMENT: Corrections
DIVISION: COMMunity Corrections
COST CENTER: Pre-Trial Diversion



Account	Title		Actual FY 14-15	Adopted FY 15-16	Proposed FY 16-17	Adopted FY 16-17
51101	Executive Salaries	\$	0 \$	0 \$	0 \$	0
51201	Regular Salaries & Wages	•	161,996	156,945	153,116	153,116
51301	Other Salaries & Wages		0	0	0	0
51401	Overtime		0	0	0	0
51501	Special pay		0	0	0	0
52101	FICA Taxes		11,758	12,006	11,713	11,713
52201	Retirement Contributions		12,909	11,394	11,514	11,514
52301	Life & Health Insurance		36,079	36,000	36,000	36,000
52401 52501	Workers' Compensation		417 0	393 0	388 0	388 0
52501	Unemployment Compensation PERSONNEL COSTS	_	223,159	216,738	212,731	212,731
53101	Professional Services		5,000	5,000	5,000	5,000
53201	Accounting & Auditing		0	0	0	0
53301	Court Reporter Services		0	0	0	0
53401	Other Contractual Services		0	0	0	0
53501	Investigations		0	0	0	0
53601	Pension Benefits		0	0	0	0
54001	Travel & Per Diem		0	0	0	0
54101	Communications		2,737	3,000	3,000	3,000
54201	Postage & Freight		0	0	2,000	2,000
54301	Utility Services		0	0	0	0
54401	Rentals & Leases		1,814	2,500	2,000	2,000
54501 54601	Insurance		0	0	0	0 500
54701	Repair & Maintenance Services		0	0	500 2,000	
54701	Printing & Binding Promotional Activities		0	0	2,000	2,000 0
54901	Other Current Charges & Obligations		0	0	0	0
54931	Host Ordinance Items		0	0	0	0
55101	Office Supplies		0	0	500	500
55201	Operating Supplies		0	0	500	500
55301	Road Materials & Supplies		0	0	0	0
55401	Books, Publications, Subscriptions & Memberships		0	0	0	0
55501	Training & Registrations		0	0	0	0
55801	Bad Debt		0	0	0	0
55901	Depreciation		0	0	0	0
	OPERATING COSTS	_	9,551	10,500	15,500	15,500
56101	Land		0	0	0	0
56201	Buildings		0	0	0	0
56301	Improvements Other Than Buildings		0	0	0	0
56401	Machinery & Equipment		0	0	0	0
56501	Construction in Progress		0	0	0	0
56601	Books, Publications & Library Materials		0	0	0	0
	CAPITAL OUTLAY	_	0	0	0	0
57101	Principal		0	0	0	0
57201	Interest		0	0	0	0
57301	Other Debt Service Costs		0	0	0	0
	DEBT SERVICE	_	0	0	0	0
==						
58101	Aids to Governmental Agencies		0	0	0	0
58201	Aids to Private Organizations		0	0	0	0
58301	Other Grants and Aids GRANTS AND AIDS	_	0 0	0 -	0 0	0
	GRANTS AND AIDS		U	U	U	U
59101	Transfers		0	0	0	0
59801	Reserves		0	0	0	0
	NON-OPERATING COSTS		0	0	0	0
	TOTAL BUDGET	\$_	232,710 \$	227,238 \$	228,231 \$	228,231
	DESCRIBOTES					
	RESOURCES					
	Pre Trial Diversion	\$	232,710 \$	227,238 \$	228,231 \$	228,231
	TOTAL REVENUES	\$	232,710 \$	227,238 \$	228,231 \$	228,231
		*=		Ψ		

FUND: General Fund FUNCTION: Public Safety ACTIVITY: Detention / Correction DEPARTMENT: Corrections
DIVISION: COST CENTER: Pre-Trial Release



Account	Title		Actual FY 14-15	Adopted FY 15-16	Proposed FY 16-17	Adopted FY 16-17
51101	Executive Salaries	\$	0 \$	0 \$	0 \$	0
51201	Regular Salaries & Wages		315,313	348,075	352,681	352,681
51301	Other Salaries & Wages		0	0	0	0
51401	Overtime		0	0	0	0
51501	Special pay		0	0	0	0
52101	FICA Taxes		23,105	26,628	26,979	26,979
52201	Retirement Contributions		29,251	41,112	42,864	42,864
52301	Life & Health Insurance		42,520	72,000	72,000	72,000
52401	Workers' Compensation		795	873	892	892
52501	Unemployment Compensation PERSONNEL COSTS	_	410,984	0 488,688	<u>0</u> 495,416	0 495,416
53101	Professional Services		10,500	10,500	30,000	30,000
53201	Accounting & Auditing		0	0	0	0
53301	Court Reporter Services		0	0	0	0
53401	Other Contractual Services		0	0	42,000	42,000
53501	Investigations		0	0	0	0
53601	Pension Benefits		0	0	0	0
54001	Travel & Per Diem		0	500	0	0
54101	Communications		4,533	5,000	5,000	5,000
54201	Postage & Freight		0	3,600	2,000	2,000
54301	Utility Services		0	0	0	0
54401	Rentals & Leases		7,281	9,000	3,200	3,200
54501	Insurance		0	0	0	0
54601	Repair & Maintenance Services		115	2,000	500	500
54701	Printing & Binding		528	1,250	1,000	1,000
54801	Promotional Activities		0	0	0	0
54901	Other Current Charges & Obligations		0	0	0	0
55101	Office Supplies		4,929	3,200	3,500	3,500
55201	Operating Supplies		7,172	3,500	3,000	3,000
55301	Road Materials & Supplies		0 140	0 500	0 100	0 100
55401 55501	Books, Publications, Subscriptions & Memberships Training & Registrations		0	0	0	0
55801	Bad Debt		0	0	0	0
55901	Depreciation		0	0	0	0
33301	OPERATING COSTS	-	35,198	39,050	90,300	90,300
56101	Land		0	0	0	0
56201	Buildings		0	0	0	0
56301	Improvements Other Than Buildings		0	0	0	0
56401	Machinery & Equipment		0	0	0	0
56501	Construction in Progress		0	0	0	0
56601	Books, Publications & Library Materials		0	0	0	0
56801	Intangible Assets	_	0	0	0	0
	CAPITAL OUTLAY		0	0	0	0
57101	Principal		0	0	0	0
57201	Interest		0	0	0	0
57301	Other Debt Service Costs		0	0	0	0
	DEBT SERVICE	_	0	0	0	0
58101	Aids to Governmental Agencies		0	0	0	0
58201	Aids to Private Organizations		0	0	0	0
58301	Other Grants and Aids		0	0	0	0
	GRANTS AND AIDS	_	0	0	0	0
59101	Transfers		0	0	0	0
59801	Reserves		0	0	0	0
	NON-OPERATING COSTS	_	0	0	0	0
	TOTAL BUDGET	\$	446,183 \$	527,738 \$	585,716 \$	585,716
		_				
	RESOURCES					
	General Fund Revenues	\$	446,183 \$	527,738 \$	585,716 \$	585,716
	TOTAL REVENUES	\$	446,183 \$	527,738 \$	585,716 \$	585,716
		* =	, , , , , , , , ,	<u> </u>	Ψ	200,7 10

FUND: Other Grants & Projects
FUNCTION: Public Safety
ACTIVITY: Detention / Correction

DEPARTMENT: Corrections
DIVISION: Community Corrections
COST CENTER: Forensic Mental Health



Account	Title		Actual FY 14-15	Adopted FY 15-16	Proposed FY 16-17	Adopted FY 16-17
51101	Executive Salaries	\$	0 \$	0 \$	0 \$	0
51201	Regular Salaries & Wages	Ψ	30,417	31,393	30,653	30,653
51301	Other Salaries & Wages		0	0	0	0
51401	Overtime		0	0	0	0
51501	Special pay		0	0	0	0
52101	FICA Taxes		2,245	2,402	2,345	2,345
52201	Retirement Contributions		2,234	2,279	3,982	3,982
52301	Life & Health Insurance		5,217	6,930	6,570	6,570
52401 52501	Workers' Compensation Unemployment Compensation		76 0	79 0	78 0	78 0
32301	PERSONNEL COSTS	-	40,189	43,083	43,628	43,628
53101	Professional Services		0	0	0	0
53201	Accounting & Auditing		0	0	0	0
53301	Court Reporter Services		0	0	0	0
53401	Other Contractual Services		0	0	0	0
53501	Investigations		0	0	0	0
53601	Pension Benefits		0	0	0	0
54001	Travel & Per Diem		0	0	0	0
54101	Communications		0	0	0	0
54201	Postage & Freight		0	0	0	0
54301	Utility Services		0	0	0	0
54401	Rentals & Leases		0	0	0	0
54501 54601	Insurance		0 0	0 0	0	0
54701	Repair & Maintenance Services		0	0	0 0	0
54801	Printing & Binding Promotional Activities		0	0	0	0
54901	Other Current Charges & Obligations		0	0	0	0
54931	Host Ordinance Items		0	0	0	0
55101	Office Supplies		0	0	0	0
55201	Operating Supplies		0	0	0	0
55301	Road Materials & Supplies		0	0	0	0
55401	Books, Publications, Subscriptions & Memberships		0	0	0	0
55501	Training & Registrations		0	0	0	0
55801	Bad Debt		0	0	0	0
55901	Depreciation		0	0	0	0
	OPERATING COSTS	_	0	0	0	0
56101	Land		0	0	0	0
56201	Buildings		0	0	0	0
56301	Improvements Other Than Buildings		0	0	0	0
56401	Machinery & Equipment		0	0	0	0
56501	Construction in Progress		0	0	0	0
56601	Books, Publications & Library Materials		0	0	0	0
	CAPITAL OUTLAY		0	0	0	0
57101	Principal		0	0	0	0
57201	Interest		0	0	0	0
57301	Other Debt Service Costs	_	0	0	0	0
	DEBT SERVICE		0	0	0	0
58101	Aids to Governmental Agencies		0	0	0	0
58201	Aids to Private Organizations		0	0	0	0
58301	Other Grants and Aids		0	0	0	0
	GRANTS AND AIDS	_	0	0	0	0
59101	Transfers		0	0	0	0
59801	Reserves		0	0	0	0
	NON-OPERATING COSTS		0	0	0	0
	TOTAL BUDGET	\$_	40,189 \$	43,083 \$	43,628 \$	43,628
	RESOURCES					
	Grant Revenues	\$	40,189 \$	43,083 \$	43,628 \$	43,628
	TOTAL REVENUES	\$_	40,189 \$	43,083 \$	43,628 \$	43,628

FUND: Transportation Trust DEPARTMENT: Corrections FUNCTION: Transportation DIVISION: Road Prison ACTIVITY: Road & Street Facilities COST CENTER: Care and Custody



51201 F 51301 C 51401 C 51501 S 52101 F 52201 F	Executive Salaries Regular Salaries & Wages Other Salaries & Wages Overtime Special pay FICA Taxes Retirement Contributions Life & Health Insurance Workers' Compensation Jnemployment Compensation	\$	0 \$ 3,430,548 0 79,363 47,259 253,663	0 \$ 3,352,734 40,000 50,000	0 \$ 3,435,272 40,000	0 3,472,959
51201 F 51301 C 51401 C 51501 S 52101 F 52201 F	Regular Salaries & Wages Other Salaries & Wages Overtime Special pay FICA Taxes Retirement Contributions Life & Health Insurance Workers' Compensation Unemployment Compensation	\$	3,430,548 0 79,363 47,259	3,352,734 40,000	3,435,272	
51201 F 51301 C 51401 C 51501 S 52101 F 52201 F	Regular Salaries & Wages Other Salaries & Wages Overtime Special pay FICA Taxes Retirement Contributions Life & Health Insurance Workers' Compensation Unemployment Compensation	•	3,430,548 0 79,363 47,259	3,352,734 40,000	3,435,272	
51301 C 51401 C 51501 S 52101 F 52201 F	Other Salaries & Wages Overtime Special pay FICA Taxes Retirement Contributions Life & Health Insurance Workers' Compensation Unemployment Compensation		0 79,363 47,259	40,000		
51401 C 51501 S 52101 F 52201 F	Overtime Special pay FICA Taxes Retirement Contributions Life & Health Insurance Workers' Compensation Unemployment Compensation		79,363 47,259	,		48,580
51501 S 52101 F 52201 F	Special pay FICA Taxes Retirement Contributions Life & Health Insurance Workers' Compensation Unemployment Compensation		47,259	00,000	50,000	50,000
52101 F 52201 F	FICA Taxes Retirement Contributions Life & Health Insurance Workers' Compensation Unemployment Compensation			44,400	50,064	50,064
52201 F	Retirement Contributions Life & Health Insurance Workers' Compensation Unemployment Compensation		200,000	266,767	273,513	277,052
	Life & Health Insurance Workers' Compensation Unemployment Compensation		698,757	746,929	784,300	794,742
32301 L	Norkers' Compensation Jnemployment Compensation		912,197	650.970	650,970	650,970
E0404 \	Jnemployment Compensation		,	,	,	
			148,977	145,975	169,554	171,813
52501 L	PERSONNEL COSTS	_	5,570,765	5,297,775	<u>0</u> 5,453,673	5,516,180
	Professional Services		3,643	25,000	2,000	2,000
53201 A	Accounting & Auditing		0	0	0	0
53301	Court Reporter Services		0	1,000	1,000	1,000
53401	Other Contractual Services		1,107	1,000	1,000	1,000
53501 l	nvestigations		0	0	0	0
53601 F	Pension Benefits		0	0	0	0
54001 7	Travel & Per Diem		0	0	0	0
54101	Communications		19,322	23,000	23,000	23,000
54201 F	Postage & Freight		248	1,000	1,000	1,000
	Jtility Services		231,681	210,000	210,000	210,000
	Rentals & Leases		3,910	7,000	7,000	7,000
	nsurance		9,125	9,106	9,106	9,106
	Repair & Maintenance Services		49,952	56,000	56,000	56,000
	Printing & Binding		0	1,000	1,000	1,000
	Promotional Activities		0	0	0	0
	Other Current Charges & Obligations		13,193	10,500	10,500	10,500
			15,193			1,000
	Host Ordinance Items			1,000	1,000	,
	Office Supplies		4,425	5,250	5,250	5,250
	Operating Supplies		326,741	340,000	363,000	363,000
	Road Materials & Supplies		0	0	0	0
	Books, Publications, Subscriptions & Memberships		8	200	200	200
	Training & Registrations		0	0	0	0
	Bad Debt		0	0	0	0
	Depreciation		0	0	0	0
	OPERATING COSTS		663,506	691,056	691,056	691,056
56101 L	_and		0	0	0	0
56201 E	Buildings		0	0	0	0
56301 I	mprovements Other Than Buildings		0	0	0	0
56401 N	Machinery & Equipment		0	0	2,874	2,874
	Construction in Progress		0	0	0	0
	Books, Publications & Library Materials		0	0	0	0
	CAPITAL OUTLAY	_	0 -	0 -	2,874	2,874
	Principal		0	0	0	0
	· ·		0	0	0	0
	nterest		0	0	0	
5/301	Other Debt Service Costs		0	0	0	0
	DEBT SERVICE				-	
	Aids to Governmental Agencies		0	0	0	0
58201 A	Aids to Private Organizations		0	0	0	0
58301 C	Other Grants and Aids		0	0	0	0
	GRANTS AND AIDS		0	0	0	0
59101 T	Fransfers		0	0	0	0
59801 F	Reserves		0	0	0	0
	NON-OPERATING COSTS		0			0
	Non or Environde doors		· ·	Ŭ	Ŭ	· ·
	TOTAL BUDGET	\$_	6,234,271 \$	5,988,831 \$	6,147,603 \$	6,210,110
F	RESOURCES					
	Fransportation Trust Revenues	\$	6,234,271 \$	5,988,831 \$	6,147,603 \$	6,210,110
		_				
Т	TOTAL REVENUES	\$	6,234,271 \$	5,988,831 \$	6,147,603 \$	6,210,110

FUND: Transportation Trust FUNCTION: Public Safety ACTIVITY: Detention/Correction

DEPARTMENT: Corrections

DIVISION: Road Prison
COST CENTER: Inmate Commissary Fund



Account	Title	Actual FY 14-15	Adopted FY 15-16	Proposed FY 16-17	Adopted FY 16-17
51101	Executive Salaries	0 \$	0 \$	0 \$	0
51201 51301	Regular Salaries & Wages Other Salaries & Wages	0	8,623	0	0
51401	Overtime	0	0	0	0
51501	Special pay	0	0	0	0
52101	FICA Taxes	0	660	0	0
52201	Retirement Contributions	0	0	0	0
52301	Life & Health Insurance	0	0	0	0
52401	Workers' Compensation	22	22	0	0
52501	Unemployment Compensation	0	0	0	0
	PERSONNEL COSTS	22	9,305	0	0
53101	Professional Services	34,905	34,956	34,956	34,956
53201	Accounting & Auditing	0	0	0	0
53301	Court Reporter Services	0	0	0	0
53401	Other Contractual Services	0	540	540	540
53501	Investigations	0	0	0	0
53601	Pension Benefits	0	0	0	0
54001	Travel & Per Diem	0	0	0	0
54101	Communications	647	1,000	1,000	1,000
54201 54201	Postage & Freight	1,947	1,259	1,259	1,259
54301 54401	Utility Services	4,723 0	5,690	5,690	5,690
54501	Rentals & Leases Insurance	0	6,000 0	6,000 0	6,000 0
54601	Repair & Maintenance Services	4,251	5,000	5,000	5,000
54701	Printing & Binding	4,231	3,000	0	0
54801	Promotional Activities	0	0	0	0
54901	Other Current Charges & Obligations	2,043	0	0	0
54931	Host Ordinance	2,040	0	0	0
55101	Office Supplies	1,252	1,000	1,000	1,000
55201	Operating Supplies	229,701	130,000	63,305	63,305
55301	Road Materials & Supplies	0	0	0	0
55401	Books, Publications, Subscriptions & Memberships	0	0	0	0
55501	Training & Registrations	0	0	0	0
55801	Bad Debt	0	0	0	0
55901	Depreciation	0	0	0	0
	OPERATING COSTS	279,470	185,445	118,750	118,750
56101	Land	0	0	0	0
56201	Buildings	0	0	0	0
56301	Improvements Other Than Buildings	0	0	0	0
56401	Machinery & Equipment	0	0	0	0
56501	Construction in Progress	0	0	0	0
56601	Books, Publications & Library Materials CAPITAL OUTLAY	0 0	0	0 0	0
57101	Principal	0	0	0	0
57201	Interest	0	0	0	0
57301	Other Debt Service Costs	0	0	0	0
0.00.	DEBT SERVICE	0	0	0	0
58101	Aids to Governmental Agencies	0	0	0	0
58201	Aids to Governmental Agencies Aids to Private Organizations	0	0	0	0
58301	Other Grants and Aids	0	0	0	0
30301	GRANTS AND AIDS	0	0	0	0
59101	Transfers	0	0	0	0
59801	Reserves	0	0	0	0
	NON-OPERATING COSTS	0	0	0	0
	TOTAL BUDGET	279,492 \$	<u>194,750</u> \$	118,750 \$	118,750
	RESOURCES				
	Inmate Commissary Revenues	279,492 \$	194,750 \$	118,750 \$	118,750
	TOTAL REVENUES	279,492 \$	194,750 \$	118,750 \$	118,750
					

FUND: Article V Fund
FUNCTION: Transportation
ACTIVITY: Road & Street Facilities DEPARTMENT: Corrections
DIVISION: Road Prison

DIVISION: Road Prison
COST CENTER: Professional Training



	Account	Title		Actual FY 14-15	Adopted FY 15-16	Proposed FY 16-17	Adopted FY 16-17
STOCK Regular Salaries & Wages							
STATE Characteristics State Characteristics Characterist	51101	Executive Salaries	\$	0 \$	0 \$	0 \$	0
State	51201	Regular Salaries & Wages	·	0	0	0	0
Second Process	51301	Other Salaries & Wages		0	0	0	0
S2201 FICA Taxes	51401						
S2201 Retirement Contributions							
S2201 Life & Health Insurance 0							
S2401 Workers' Compensation 0							
PersonNet Costs							
PERSONNEL COSTS		•					
S2201 Accounting & Auditing 0	52501		_				
S3301 Court Reporter Services 0	53101	Professional Services		0	0	0	0
S3401 Other Contractual Services 0	53201	Accounting & Auditing		0	0	0	0
1	53301	Court Reporter Services		0	0	0	0
Season	53401	Other Contractual Services		0	0	0	0
54001 Travel & Per Diem 25,150 17,375 18,000 18,000 54201 Postage & Freight 0	53501	Investigations					0
54101 Communications 0							
54201							,
54401 Utility Services							
Set							
S4501 Insurance		•					
Septing Sept							
S4701							
Fromotional Activities							
S4901 Other Current Charges & Obligations 0						,	,
Host Ordinance							
55101 Office Supplies							
55201 Operating Supplies 17,469 10,000 14,200 14,200 55301 Road Materials & Supplies 0 0 0 0 0 0 0 0 0							
South Sout							
Books, Publications, Subscriptions & Memberships 0 0 0 0 0 0 55501 Training & Registrations 40,231 26,575 38,050 38,050 55801 Bad Debt 0 0 0 0 0 0 0 0 0							
1							
S5801 Bad Debt							
Depreciation OPERATING COSTS Sacrosity				10,201			
OPERATING COSTS 83,358 55,100 71,250 71,250 56101 Land 0 0 0 0 0 56201 Buildings 0 0 0 0 0 0 0 0 0 0 0 0 0 0 0 0 0 0 0 0 0 0 0 0 0 0 0 0 0 0 0 0 0 0 0 0 0 0 0 0 0 0 0 0 0 0 0 0 0 0 0 0 0 0 0 0 0 0 0 0 0 0 0 0 0 0 0 0 0 0 0 0 0 0 0 0 0 0 0 0 0 0 0 0 0 0 0 0				0			
Second	33331		_				
Second	56101	Land		0	0	0	0
Improvements Other Than Buildings							
56401 Machinery & Equipment 0 0 0 0 56501 Construction in Progress 0 0 0 0 56601 Books, Publications & Library Materials 0 0 0 0 CAPITAL OUTLAY 0 0 0 0 57101 Principal 0 0 0 0 57201 Interest 0 0 0 0 57301 Other Debt Service Costs 0 0 0 0 57301 Other Debt Service Costs 0 0 0 0 DEBT SERVICE 0 0 0 0 0 58101 Aids to Governmental Agencies 0 0 0 0 58201 Aids to Private Organizations 0 0 0 0 58301 Other Grants and Aids 0 0 0 0 GRANTS AND AIDS 0 0 0 0 59801 Reserves							
56501 Construction in Progress 0 0 0 0 56601 Books, Publications & Library Materials 0 0 0 0 CAPITAL OUTLAY 0 0 0 0 0 57101 Principal 0 0 0 0 57201 Interest 0 0 0 0 57301 Other Debt Service Costs 0 0 0 0 DEBT SERVICE 0 0 0 0 0 58101 Aids to Governmental Agencies 0 0 0 0 58201 Aids to Private Organizations 0 0 0 0 58301 Other Grants and Aids 0 0 0 0 GRANTS AND AIDS 0 0 0 0 0 59801 Transfers 0 0 0 0 59801 Reserves 0 0 0 0 NON-OPERATING COSTS							
56601 Books, Publications & Library Materials 0 0 0 0 57101 Principal 0 0 0 0 57201 Interest 0 0 0 0 57301 Other Debt Service Costs 0 0 0 0 57301 Other Debt Service Costs 0 0 0 0 58101 Aids to Governmental Agencies 0 0 0 0 58101 Aids to Governmental Agencies 0 0 0 0 58201 Aids to Private Organizations 0 0 0 0 58301 Other Grants and Aids 0 0 0 0 GRANTS AND AIDS 0 0 0 0 59801 Transfers 0 0 0 0 59801 Reserves 0 0 0 0 NON-OPERATING COSTS 0 0 0 0 0 TOTAL BUDGET		Construction in Progress					
CAPITAL OUTLAY 0 0 0 0 57101 Principal 0 0 0 0 57201 Interest 0 0 0 0 57301 Other Debt Service Costs 0 0 0 0 58101 Aids to Governmental Agencies 0 0 0 0 58201 Aids to Private Organizations 0 0 0 0 58301 Other Grants and Aids 0 0 0 0 GRANTS AND AIDS 0 0 0 0 59101 Transfers 0 0 0 0 59801 Reserves 0 0 0 0 NON-OPERATING COSTS 0 0 0 0 0 TOTAL BUDGET \$ 83,358 \$ 55,100 \$ 71,250 \$ 71,250 71,250 75,000 RESOURCES \$ 2.50 Court Cost/Article V \$ 83,358 \$ 58,000 \$ 75,000 \$ 75,000 \$ 75,000 3,750)					0	0	
57201 Interest 0 0 0 0 57301 Other Debt Service Costs 0 0 0 0 DEBT SERVICE 0 0 0 0 58101 Aids to Governmental Agencies 0 0 0 0 58201 Aids to Private Organizations 0 0 0 0 58301 Other Grants and Aids 0 0 0 0 0 GRANTS AND AIDS 0 0 0 0 0 0 59101 Transfers 0 0 0 0 0 0 59801 Reserves 0 0 0 0 0 0 NON-OPERATING COSTS 0 0 0 0 0 TOTAL BUDGET \$83,358 \$ 55,100 \$ 71,250 \$ 71,250 \$ 71,250 75,000 \$ 75,000 0 RESOURCES \$2.50 Court Cost/Article V \$83,358 \$ 58,000 \$ 75,000 \$ 75,000 (3,750) Less 5% Anticipated Receipts 0 (2,900) (3,750) (3,750)				0		0	
57201 Interest 0 0 0 0 57301 Other Debt Service Costs 0 0 0 0 DEBT SERVICE 0 0 0 0 58101 Aids to Governmental Agencies 0 0 0 0 58201 Aids to Private Organizations 0 0 0 0 58301 Other Grants and Aids 0 0 0 0 0 GRANTS AND AIDS 0 0 0 0 0 0 59101 Transfers 0 0 0 0 0 0 59801 Reserves 0 0 0 0 0 0 NON-OPERATING COSTS 0 0 0 0 0 TOTAL BUDGET \$83,358 \$ 55,100 \$ 71,250 \$ 71,250 \$ 71,250 75,000 \$ 75,000 0 RESOURCES \$2.50 Court Cost/Article V \$83,358 \$ 58,000 \$ 75,000 \$ 75,000 (3,750) Less 5% Anticipated Receipts 0 (2,900) (3,750) (3,750)	57101	Principal		0	0	0	0
DEBT SERVICE 0 0 0 0 58101 Aids to Governmental Agencies 0 0 0 0 58201 Aids to Private Organizations 0 0 0 0 0 58301 Other Grants and Aids GRANTS AND AIDS 0 0 0 0 0 0 59101 Transfers 0 0 0 0 0 0 0 59801 Reserves NON-OPERATING COSTS 0 0 0 0 0 0 0 TOTAL BUDGET \$83,358 \$55,100 \$71,250 \$71,250 \$71,250 71,250 \$71,250 75,000 \$75,000 \$75,000 10 0 0 0 0 0 0 0 0 0 0 0 0 0 0 0 0 0 0 0 0 0 0 0 0 0 0 0 0 0 0 0 0 0 0 0 0 0 0 0 0 0 0 0 0 <td></td> <td></td> <td></td> <td></td> <td></td> <td></td> <td></td>							
58101 Aids to Governmental Agencies 0 0 0 0 58201 Aids to Private Organizations 0 0 0 0 58301 Other Grants and Aids 0 0 0 0 GRANTS AND AIDS 0 0 0 0 59101 Transfers 0 0 0 0 59801 Reserves 0 0 0 0 NON-OPERATING COSTS 0 0 0 0 0 TOTAL BUDGET \$ 83,358 \$ 55,100 \$ 71,250 \$ 71,250 71,250 75,000 \$ 75,000 75,000 75,000 10 10 10 10 10 10 10 10 10 10 10 10 10 10 10 10 10 10 10 10 10 10 10 10 10 10 10 10 10 10 10 10 10 10 10 10 10 10 10 10 10 10 10 10 10 10 10 10 10	57301	Other Debt Service Costs		0	0	0	0
58201 Aids to Private Organizations 0 0 0 0 0 0 0 0 0 0 0 0 0 0 0 0 0 0 0 0 0 0 0 0 0 0 0 0 0 0 0 0 0 0 0 0 0 0 0 0 0 0 0 0 0 0 0 0 0 0 0 0 0 0 0 0 0 0 0 0 0 0 0 0 0 0 0 0 0 0 0 0 0 0 0 0 0 0 0 0 0 0 0 0 0 0 0 0 0 0 0 0 0 0 0 0 0 0 0 0 0 0 0 0		DEBT SERVICE		0	0	0	0
58301 Other Grants and Aids GRANTS AND AIDS 0 0 0 0 59101 Transfers 0 0 0 0 59801 Reserves NON-OPERATING COSTS 0 0 0 0 TOTAL BUDGET \$ 83,358 \$ 55,100 \$ 71,250 \$ 71,250 71,250 71,250 RESOURCES \$ 2.50 Court Cost/Article V Less 5% Anticipated Receipts \$ 83,358 \$ 58,000 \$ 75,000 \$ 75,000 \$ 75,000 \$ 75,000 \$ 75,000 \$ 75,000 \$ 75,000 \$ 75,000 \$ 75,000 \$ 75,000 \$ 75,000 \$ 75,000 \$ 75,000 \$ 75,000 \$ 75,000 \$ 75,000 \$ 75,000 \$ 75,000 \$ 75,000 \$ 75,000 \$ 75,000 \$ 75,000 \$ 75,000 \$ 75,000 \$ 75,000 \$ 75,000 \$ 75,000 \$ 75,000 \$ 75,000 \$ 75,000 \$ 75,000 \$ 75,000 \$ 75,000 \$ 75,000 \$ 75,000 \$ 75,000 \$ 75,000 \$ 75,000 \$ 75,000 \$ 75,000 \$ 75,000 \$ 75,000 \$ 75,000 \$ 75,000 \$ 75,000 \$ 75,000 \$ 75,000 \$ 75,000 \$ 75,000 \$ 75,000 \$ 75,000 \$ 75,000 \$ 75,000 \$ 75,000 \$ 75,000 \$ 75,000 \$ 75,000 \$ 75,000 \$ 75,000 \$ 75,000 \$ 75,000 \$ 75,000 \$ 75,000 \$ 75,000 \$ 75,000 \$ 75,000 \$ 75,000 \$ 75,000 \$ 75,000 \$ 75,000 \$ 75,000 \$ 75,000 \$ 75,000 \$ 75,000 \$ 75,000 \$ 75,000 \$ 75,000 \$ 75,000 \$ 75,000 \$ 75,000 \$ 75,000 \$ 75,000 \$ 75,000 \$ 75,000 \$ 75,000 \$ 75,000 \$ 75,000 \$ 75,000 \$ 75,000 \$ 75,000 \$ 75,000 \$ 75,000 \$ 75,000 \$ 75,000 \$ 75,000 \$ 75,000 \$ 75,000 \$ 75,000 \$ 75,000 \$ 75,000 \$ 75,000 \$ 75,000 \$ 75,000 \$ 75,000 \$ 75,000 \$ 75,000 \$ 75,000 \$ 75,000 \$ 75,000 \$ 75,000 \$ 75,000 \$ 75,000 \$ 75,000 \$ 75,000 \$ 75,000 \$ 75,000 \$ 75,000 \$ 75,000 \$ 75,000 \$ 75,000 \$ 75,000 \$ 75,000 \$ 75,000 \$ 75,000 \$ 75,000 \$ 75,000 \$ 75,000 \$ 75,000 \$ 75,000 \$ 75,000 \$ 75,000 \$ 75,000 \$ 75,000 \$ 75,000 \$ 75,000 \$ 75,000 \$ 75,000 \$ 75,000 \$ 75,000 \$ 75,000 \$ 75,000 \$ 7	58101	Aids to Governmental Agencies		0	0	0	0
GRANTS AND AIDS 0 0 0 0 59101 Transfers 0 0 0 0 59801 Reserves 0 0 0 0 0 NON-OPERATING COSTS 0 0 0 0 0 0 TOTAL BUDGET \$ 83,358 \$ 55,100 \$ 71,250 \$ 71,250 \$ 71,250 \$ 71,250 71,250 71,250 RESOURCES \$ 2.50 Court Cost/Article V Less 5% Anticipated Receipts \$ 83,358 \$ 58,000 \$ 75,000 \$ 75,000 \$ 75,000 \$ 75,000 \$ 75,000 \$ 75,000 \$ 75,000 \$ 75,000 \$ 75,000 \$ 75,000 \$ 75,000 \$ 75,000 \$ 75,000 \$ 75,000 \$ 75,000 \$ 75,000 \$ 75,000 \$ 75,000 \$ 75,000 \$ 75,000 \$ 75,000 \$ 75,000 \$ 75,000 \$ 75,000 \$ 75,000 \$ 75,000 \$ 75,000 \$ 75,000 \$ 75,000 \$ 75,000 \$ 75,000 \$ 75,000 \$ 75,000 \$ 75,000 \$ 75,000 \$ 75,000 \$ 75,000 \$ 75,000 \$ 75,000 \$ 75,000 \$ 75,000 \$ 75,000 \$ 75,000 \$ 75,000 \$ 75,000 \$ 75,000 \$ 75,000 \$ 75,000 \$ 75,000 \$ 75,000 \$ 75,000 \$ 75,000 \$ 75,000 \$ 75,000 \$ 75,000 \$ 75,000 \$ 75,000 \$ 75,000 \$ 75,000 \$ 75,000 \$ 75,000 \$ 75,000 \$ 75,000 \$ 75,000 \$ 75,000 \$ 75,000 \$ 75,000 \$ 75,000 \$ 75,000 \$ 75,000 \$ 75,000 \$ 75,000 \$ 75,000 \$ 75,000 \$ 75,000 \$ 75,000 \$ 75,000 \$ 75,000 \$ 75,000 \$ 75,000 \$ 75,000 \$ 75,000 \$ 75,000 \$ 75,000 \$ 75,000 \$ 75,000 \$ 75,000 \$ 75,000 \$ 75,000 \$ 75,000 \$ 75,000 \$ 75,000 \$ 75,000 \$ 75,000 \$ 75,000 \$ 75,000 \$ 75,000 \$ 75,000 \$ 75,000 \$ 75,000 \$ 75,000 \$ 75,000 \$ 75,000 \$ 75,000 \$ 75,000 \$ 75,000 \$ 75,000 \$ 75,000 \$ 75,000 \$ 75,000 \$ 75,000 \$ 75,000 \$ 75,000 \$ 75,000 \$ 75,000 \$ 75,000 \$ 75,000 \$ 75,000 \$ 75,000 \$ 75,000 \$ 75,000 \$ 75,000 \$ 75,000 \$ 75,0	58201	Aids to Private Organizations		0	0	0	0
59101 Transfers 0 0 0 0 59801 Reserves 0 0 0 0 NON-OPERATING COSTS 0 0 0 0 TOTAL BUDGET \$ 83,358 \$ 55,100 \$ 71,250 \$ 71,250 RESOURCES \$2.50 Court Cost/Article V Less 5% Anticipated Receipts \$ 83,358 \$ 58,000 \$ 75,000 \$ 75,000 \$ 75,000 \$ 75,000 \$ 75,000 \$ 75,000 \$ 75,000 \$ 75,000 \$ 75,000 \$ 75,000 \$ 75,000 \$ 75,000 \$ 75,000 \$ 75,000 \$ 75,000 \$ 75,000 \$ 75,000 \$ 75,000 \$ 75,000 \$ 75,000 \$ 75,000 \$ 75,000 \$ 75,000 \$ 75,000 \$ 75,000 \$ 75,000 \$ 75,000 \$ 75,000 \$ 75,000 \$ 75,000 \$ 75,000 \$ 75,000 \$ 75,000 \$ 75,000 \$ 75,000 \$ 75,000 \$ 75,000 \$ 75,000 \$ 75,000 \$ 75,000 \$ 75,000 \$ 75,000 \$ 75,000 \$ 75,000 \$ 75,000 \$ 75,000 \$ 75,000 \$ 75,000 \$ 75,000 \$ 75,000 \$ 75,000 \$ 75,000 \$ 75,000 \$ 75,000 \$ 75,000 \$ 75,000 \$ 75,000 \$ 75,000 \$ 75,000 \$ 75,000 \$ 75,000 \$ 75,000 \$ 75,000 \$ 75,000 \$ 75,000 \$ 75,000 \$ 75,000 \$ 75,000 \$ 75,000 \$ 75,000 \$ 75,000 \$ 75,000 \$ 75,000 \$ 75,000 \$ 75,000 \$ 75,000 \$ 75,000 \$ 75,000 \$ 75,000 \$ 75,000 \$ 75,000 \$ 75,000 \$ 75,000 \$ 75,000 \$ 75,000 \$ 75,000 \$ 75,000 \$ 75,000 \$ 75,000 \$ 75,000 \$ 75,000 \$ 75,000 \$ 75,000 \$ 75,000 \$ 75,000 \$ 75,000 \$ 75,000 \$ 75,000 \$ 75,000 \$ 75,000 \$ 75,000 \$ 75,000 \$ 75,000 \$ 75,000 \$ 75,000 \$ 75,000 \$ 75,000 \$ 75,000 \$ 75,000 \$ 75,000 \$ 75,000 \$ 75,000 \$ 75,000 \$ 75,000 \$ 75,000 \$ 75,000 \$ 75,000 \$ 75,000 \$ 75,000 \$ 75,000 \$ 75,000 \$ 75,000 \$ 75,000 \$ 75,000 \$ 75,000 \$ 75,000 \$ 75,000 \$ 75,000 \$ 75,000 \$ 75,000 \$ 75,000 \$ 75,000 \$ 75,000 \$ 75,000 \$ 75,000 \$ 75,000 \$ 75,000 \$ 75,000 \$ 75,000 \$ 75,000 \$ 75,000 \$ 75,000 \$ 75,000 \$ 75,000 \$ 75,000 \$ 75,000 \$ 75,000 \$ 75,000 \$ 75,000 \$ 75,000 \$ 75,000 \$ 75,000 \$ 75,000 \$ 75,000	58301	Other Grants and Aids		0	0	0	0
59801 Reserves NON-OPERATING COSTS 0 0 0 0 0 0 0 0 TOTAL BUDGET \$ 83,358 \$ 55,100 \$ 71,250 \$ 71,250 RESOURCES \$ 83,358 \$ 58,000 \$ 75,000 \$ 75,000 \$ 75,000 \$ 75,000 \$ 2,000 \$ 2,000 \$ 2,000 \$ 3,750 \$ 3,750		GRANTS AND AIDS		0	0	0	0
NON-OPERATING COSTS 0 0 0 0 TOTAL BUDGET \$ 83,358 \$ 55,100 \$ 71,250 \$ 71,250 \$ 71,250 \$ 71,250 RESOURCES \$ 2.50 Court Cost/Article V Less 5% Anticipated Receipts \$ 83,358 \$ 58,000 \$ 75,000 \$ 75,000 \$ 75,000 \$ 75,000 \$ 75,000 \$ 75,000 \$ 75,000 \$ 75,000 \$ 75,000 \$ 75,000 \$ 75,000 \$ 75,000 \$ 75,000 \$ 75,000 \$ 75,000 \$ 75,000 \$ 75,000 \$ 75,000 \$ 75,000 \$ 75,000 \$ 75,000 \$ 75,000 \$ 75,000 \$ 75,000 \$ 75,000 \$ 75,000 \$ 75,000 \$ 75,000 \$ 75,000 \$ 75,000 \$ 75,000 \$ 75,000 \$ 75,000 \$ 75,000 \$ 75,000 \$ 75,000 \$ 75,000 \$ 75,000 \$ 75,000 \$ 75,000 \$ 75,000 \$ 75,000 \$ 75,000 \$ 75,000 \$ 75,000 \$ 75,000 \$ 75,000 \$ 75,000 \$ 75,000 \$ 75,000 \$ 75,000 \$ 75,000 \$ 75,000 \$ 75,000 \$ 75,000 \$ 75,000 \$ 75,000 \$ 75,000 \$ 75,000 \$ 75,000 \$ 75,000 \$ 75,000 \$ 75,000 \$ 75,000 \$ 75,000 \$ 75,000 \$ 75,000 \$ 75,000 \$ 75,000 \$ 75,000 \$ 75,000 \$ 75,000 \$ 75,000 \$ 75,000 \$ 75,000 \$ 75,000 \$ 75,000 \$ 75,000 \$ 75,000 \$ 75,000 \$ 75,000 \$ 75,000 \$ 75,000 \$ 75,000 \$ 75,000 \$ 75,000 \$ 75,000 \$ 75,000 \$ 75,000 \$ 75,000 \$ 75,000 \$ 75,000 \$ 75,000 \$ 75,000 \$ 75,000 \$ 75,000 \$ 75,000 \$ 75,000 \$ 75,000 \$ 75,000 \$ 75,000 \$ 75,000 \$ 75,000 \$ 75,000 \$ 75,000 \$ 75,000 \$ 75,000 \$ 75,000 \$ 75,000 \$ 75,000 \$ 75,000 \$ 75,000 \$ 75,000 \$ 75,000 \$ 75,000 \$ 75,000 \$ 75,000 \$ 75,000 \$ 75,000 \$ 75,000 \$ 75,000 \$ 75,000 \$ 75,000 \$ 75,000 \$ 75,000 \$ 75,000 \$ 75,000 \$ 75,000 \$ 75,000 \$ 75,000 \$ 75,000 \$ 75,000 \$ 75,000 \$ 75,000 \$ 75,000 \$ 75,000 \$ 75,000 \$ 75,000 \$ 75,000 \$ 75,000 \$ 75,000 \$ 75,000 \$ 75,000 \$ 75,000 \$ 75,000 \$ 75,000 \$ 75,000 \$ 75,000 \$ 75,000 \$ 75,000 \$ 75,000 \$ 75,000 \$ 75,000 \$ 75,000 \$ 75,000 \$ 75,000 \$ 75,000 \$ 75,000 \$ 75,000 \$ 75,000 \$ 75,000 \$ 75,000 \$ 75,000 \$ 75,000 \$ 75,000 \$ 75,000 \$ 75,000 \$ 75,000 \$ 75,000 \$ 75,000 \$ 75,000 \$ 75,000 \$ 75,000 \$ 75,000 \$ 75,000 \$ 75,000 \$ 75,000 \$ 75,000 \$ 75,000 \$ 75,000 \$ 75,000 \$ 75,0							
TOTAL BUDGET \$ 83,358 \$ 55,100 \$ 71,250 \$ 71,250 RESOURCES \$2.50 Court Cost/Article V \$ 83,358 \$ 58,000 \$ 75,000 \$ 75,000 Less 5% Anticipated Receipts 0 (2,900) (3,750)	59801						
RESOURCES \$2.50 Court Cost/Article V \$ 83,358 \$ 58,000 \$ 75,000 \$ 75,000 Less 5% Anticipated Receipts 0 (2,900) (3,750)		NON-OPERATING COSTS		0	0	0	0
\$2.50 Court Cost/Article V		TOTAL BUDGET	\$	83,358 \$	55,100 \$	71,250 \$	71,250
Less 5% Anticipated Receipts 0 (2,900) (3,750)		RESOURCES					
		·	\$				
TOTAL REVENUES \$ 83,358 \$ 55,100 \$ 71,250 \$ 71,250		Less 5% Anticipated Receipts			(2,900)	(3,750)	(3,750)
		TOTAL REVENUES	\$	83,358 \$	55,100 \$	71,250 \$	71,250

FUND: General DEPARTMENT: Corrections FUNCTION: Public Safety DIVISION: Detention ACTIVITY: Detention/Correction COST CENTER: Detention



Account	Title		Actual FY 14-15	Adopted FY 15-16	Proposed FY 16-17	Adopted FY 16-17
51101	Executive Salaries	\$	0\$	0 \$	0 \$	0
51201	Regular Salaries & Wages		16,412,137	16,426,257	16,763,950	16,767,928
51301	Other Salaries & Wages		0	0	103,218	103,218
51401	Overtime		1,089,338	0	0	0
51501	Special pay		197,848	412,508	364,828	364,828
52101	FICA Taxes		1,290,435	1,288,155	1,318,253	1,318,557
52201	Retirement Contributions		3,024,586	3,341,352	3,522,004	3,522,902
52301	Life & Health Insurance		3,649,214	3,566,970	3,593,970	3,593,970
52401	Workers' Compensation		629,999	701,742	814,770	814,965
52501	Unemployment Compensation PERSONNEL COSTS	_	0 26,293,558	0 25,736,984	0 26,480,993	26,486,368
	TERRORINEE GOOTE		20,200,000	20,700,007		20, 100,000
53101	Professional Services		1,200	0	0	0
53201	Accounting & Auditing		0	0	0	0
53301	Court Reporter Services		0	0	0	0
53401	Other Contractual Services		1,233,892	1,680,000	1,180,000	1,180,000
53501	Investigations		0	0	0	0
53601	Pension Benefits		0	0	0	0
54001	Travel & Per Diem		430	10,000	5,000	5,000
54101	Communications		28,854	33,000	33,000	33,000
54201	Postage & Freight		5,671	300	300	300
54301	Utility Services		0	1,000	1,000	1,000
54401	Rentals & Leases		42,422	75,000	45,000	45,000
54501	Insurance		0	0	0	0
54601	Repair & Maintenance Services		57,561	25,000	70,000	70,000
54701	Printing & Binding		0	0	0	0
54801	Promotional Activities		0	0	0	0
54901	Other Current Charges & Obligations		12	0	0	0
54931	Host Ordinance		0	0	0	0
55101	Office Supplies		75,191	65,000	80,000	80,000
55201	Operating Supplies		315,606	450,000	435,180	435,180
55301	Road Materials & Supplies		0	0	0	0
55401	Books, Publications, Subscriptions & Memberships		2,742	1,000	1,000	1,000
55501	Training & Registrations		0	0	0	0
55801	Bad Debt		0	0	0	0
55901	Depreciation		0	0	0	0
	OPERATING COSTS		1,763,581	2,340,300	1,850,480	1,850,480
56101	Land		0	0	0	0
56201	Buildings		7,775	0	0	0
56301	Improvements Other Than Buildings		25,190	0	0	0
56401	Machinery & Equipment		79,884	0	17,244	17,244
56501	Construction in Progress		0	0	0	0
56601	Books, Publications & Library Materials		0	0	0	0
	CAPITAL OUTLAY	_	112,849	0	17,244	17,244
			,	-	,	,
57101 57201	Principal Interest		0 0	0 0	0 0	0
57301	Other Debt Service Costs		0	0	0	0
37301	DEBT SERVICE	_	0	0 -		0
58101	Aids to Governmental Agencies		0	0	0	0
58201	Aids to Private Organizations		0	0	0	0
58301	Other Grants and Aids		0	0	0	0
	GRANTS AND AIDS	_	0	0	0	0
59101	Transfers		0	0	0	0
59801	Reserves		0	0	0	0
39601	NON-OPERATING COSTS	_		0	0	0
				-	-	_
	TOTAL BUDGET	\$_	28,169,988 \$	28,077,284 \$	28,348,717 \$	28,354,092
	RESOURCES					
	General Fund Revenues	\$	28,169,988 \$	28,077,284 \$	28,348,717 \$	28,354,092
	TOTAL REVENUES	\$	28,169,988 \$	28,077,284 \$	28,348,717 \$	28,354,092
		=			· <u> </u>	

FUND: General DEPARTMENT: Corrections FUNCTION: Public Safety DIVISION: Detention ACTIVITY: Detention/Correction COST CENTER: Inmate Medical



Account	Title		Actual FY 14-15	Adopted FY 15-16	Proposed FY 16-17	Adopted FY 16-17
51101	Executive Salaries	\$	0 \$	0 \$	0\$	0
51201	Regular Salaries & Wages		1,889,707	2,335,711	2,754,660	2,763,475
51301	Other Salaries & Wages		0	0	48,509	48,950
51401	Overtime		255,859	0	0	0
51501	Special pay		0	32,728	38,740	38,740
52101	FICA Taxes		158,100	181,190	217,405	218,112
52201	Retirement Contributions		160,942	188,956	293,976	294,767
52301	Life & Health Insurance		398,847	504,000	553,500	553,500
52401	Workers' Compensation		79,026	100,450	134,490	134,941
52501	Unemployment Compensation		0	0	0	0
	PERSONNEL COSTS		2,942,480	3,343,035	4,041,280	4,052,485
53101	Professional Services		1,700,872	1,355,000	1,986,400	1,986,400
53201	Accounting & Auditing		0	0	0	0
53301	Court Reporter Services		0	0	0	0
53401	Other Contractual Services		3,074	1,000	65,000	65,000
53501	Investigations		0	0	0	0
53601	Pension Benefits		0	0	0	0
54001	Travel & Per Diem		302	4,260	0	0
54101	Communications		0	0	6,900	6,900
54201	Postage & Freight		233	200	200	200
54301	Utility Services		0	0	0	0
54401	Rentals & Leases		0	0	0	0
54501	Insurance		0	0	0	0
54601	Repair & Maintenance Services		12,626	16,500	16,500	16,500
54701	Printing & Binding		0	0	0	0
54801	Promotional Activities		0	0	0	0
54901	Other Current Charges & Obligations		425	1,000	1,000	1,000
54931	Host Ordinance		0	0	0	0
55101	Office Supplies		1,914	10,000	10,000	10,000
55201	Operating Supplies		1,180,165	950,000	1,300,000	1,300,000
55301	Road Materials & Supplies		0	0	0	0
55401	Books, Publications, Subscriptions & Memberships	S	0	0	0	0
55501	Training & Registrations		0	0	0	0
55801	Bad Debt		0	0	0	0
55901	Depreciation OPERATING COSTS	_	<u>0</u> 	2,337,960	3,386,000	3,386,000
			,,-	, ,	-,,	-,,
56101	Land		0	0	0	0
56201	Buildings		0	0	0	0
56301	Improvements Other Than Buildings		0	0	0	0
56401	Machinery & Equipment		0	0	0	0
56501	Construction in Progress		0	0	0	0
56601	Books, Publications & Library Materials		0	0	0	0
	CAPITAL OUTLAY		0	0	0	0
57101	Principal		0	0	0	0
57201	Interest		0	0	0	0
57301	Other Debt Service Costs		0	0	0	0
	DEBT SERVICE		0	0	0	0
58101	Aids to Governmental Agencies		0	0	0	0
58201	Aids to Private Organizations		0	0	0	0
58301	Other Grants and Aids		0	0	0	0
00001	GRANTS AND AIDS	_	0	0	0	0
59101	Transfers		0	0	0	0
59801	Reserves		0	0	0	0
00001	NON-OPERATING COSTS	_	0	0	0	0
	TOTAL BUDGET	\$_	5,842,091 \$	5,680,995 \$	7,427,280 \$	7,438,485
	RESOURCES					
	General Fund Revenues	\$	5,842,091 \$	5,680,995 \$	7,427,280 \$	7,438,485
	TOTAL REVENUES	\$	5,842,091 \$	5,680,995 \$	7,427,280 \$	7,438,485

FUND: Detention/Jail Commissary
FUNCTION: Public Safety
ACTIVITY: Detention/Correction

BUREAU: DIVISION: Corrections Detention COST CENTER: Jail Commissary



Account	Title		Actual FY 14-15	Adopted FY 15-16	Proposed FY 16-17	Adopted FY 16-17
51101	Executive Salaries	\$	0 \$	0 \$	0 \$	0
51201	Regular Salaries & Wages	Ψ	123.560	122.288	121,233	121,233
51301	Other Salaries & Wages		0	0	0	0
51401	Overtime		109	0	0	0
51501	Special pay		0	0	0	0
52101	FICA Taxes		9,039	9,355	9,274	9,274
52201	Retirement Contributions		9,071	8,878	9,116	9,116
52301	Life & Health Insurance		20,804	27,000	27,000	27,000
52401	Workers' Compensation		309	306	1,462	1,462
52501	Unemployment Compensation		0	0	0	0
	PERSONNEL COSTS	_	162,893	167,827	168,085	168,085
53101	Professional Services		163,156	188,500	205,000	205,000
53201	Accounting & Auditing		0	0	0	0
53301	Court Reporter Services		0	0	0	0
53401	Other Contractual Services		42,290	46,100	45,000	45,000
53501	Investigations		0	0	0	0
53601	Pension Benefits		0	0	0	0
54001	Travel & Per Diem		746	0	0	0
54101	Communications		0	0	0	0
54201	Postage & Freight		3,939	28,600	10,000	10,000
54301	Utility Services		0	5,540	0	0
54401	Rentals & Leases		5,196	0	5,540	5,540
54501	Insurance		0	6,694	0	0
54601	Repair & Maintenance Services		33,516	26,300	35,000	35,000
54701	Printing & Binding		2,000	3,000	3,000	3,000
54801	Promotional Activities		0	0	0	0
54901	Other Current Charges & Obligations		13,412 0	0	15,000 0	15,000
54931	Host Ordinance					1.500
55101 55201	Office Supplies		953 237,480	1,500 285,939	1,500 285,000	1,500 285,000
55301	Operating Supplies Road Materials & Supplies		237,460	205,959	265,000	265,000
55401	Books, Publications, Subscriptions & Memberships		0	0	0	0
55501	Training & Registrations		599	0	0	0
55801	Bad Debt		0	0	0	0
55901	Depreciation		0	0	0	0
30301	OPERATING COSTS	-	503,287	592,173	605,040	605,040
56101	Land		0	0	0	0
56201	Buildings		0	0	0	0
56301	Improvements Other Than Buildings		0	0	0	0
56401	Machinery & Equipment		100,321	0	0	0
56501	Construction in Progress		0	0	0	0
56601	Books, Publications & Library Materials		0	0	0	0
	CAPITAL OUTLAY	_	100,321	0	0	0
57101	Principal		0	0	0	0
57201	Interest		0	0	0	0
57301	Other Debt Service Costs	_	0	0	0	0
	DEBT SERVICE		0	0	0	0
58101	Aids to Governmental Agencies		0	0	0	0
58201	Aids to Private Organizations		0	0	0	0
58301	Other Grants and Aids		0	0	0	0
	GRANTS AND AIDS	_	0	0	0	0
59101	Transfers		0	0	0	0
59801	Reserves		0	0	129,375	129,375
	NON-OPERATING COSTS	-	0	0	129,375	129,375
	TOTAL BUDGET	\$_	766,501 \$	760,000 \$	902,500 \$	902,500
	RESOURCES					
	Inmate Commissary Revenues	\$	766,501 \$	760,000 \$	902,500 \$	902,500
	TOTAL REVENUES	\$	766,501 \$	760,000 \$	902,500 \$	902,500
		=	· ·	·		<u> </u>

FUND: Local Option Sales Tax III FUNCTION: Public Safety

ACTIVITY: Detention

DEPARTMENT: Corrections DIVISION: Detention

COST CENTER: Detention Capital Projects



Account	Title		Actual FY 14-15	Adopted FY 15-16	Proposed FY 16-17	Adopted FY 16-17
51101	Executive Salaries	\$	0 \$	0 \$	0 \$	0
51201	Regular Salaries & Wages	Ψ	0	0	0	0
51301	Other Salaries & Wages		0	0	0	0
51401	Overtime		0	0	0	0
51501	Special pay		0	0	0	0
52101	FICA Taxes		0	0	0	0
52201	Retirement Contributions		0	0	0	0
52301	Life & Health Insurance		0	0	0	0
52401	Workers' Compensation		0	0	0	0
52501	Unemployment Compensation		0	0	0	0
	PERSONNEL COSTS	_	0	0	0	0
53101	Professional Services		0	0	0	0
53201	Accounting & Auditing		0	0	0	0
53301	Court Reporter Services		0	0	0	0
53401	Other Contractual Services		41,500	0	0	0
53501	Investigations		0	0	0	0
53601	Pension Benefits		0	0	0	0
54001	Travel & Per Diem		0	0	0	0
54101	Communications		0	0	0	0
54201	Postage & Freight		0	0	0	0
54301	Utility Services		0	0	0	0
54401 54501	Rentals & Leases Insurance		0	0	0	0
54601	Repair & Maintenance Services		0	0	0	0
54701	Printing & Binding		0	0	0	0
54801	Promotional Activities		0	0	0	0
54901	Other Current Charges & Obligations		0	0	0	0
55101	Office Supplies		0	0	0	0
55201	Operating Supplies		0	0	0	0
55301	Road Materials & Supplies		0	0	0	0
55401	Books, Publications, Subscriptions & Memberships		0	0	0	0
55801	Bad Debt		0	0	0	0
55901	Depreciation		0	0	0	0
	OPERATING COSTS	_	41,500	0	0	0
56101	Land		0	0	0	0
56201	Buildings		213,360	240,000	7,561,796	7,561,796
56301	Improvements Other Than Buildings		0	0	0	0
56401	Machinery & Equipment		4,000	200,000	200,000	200,000
56501	Construction in Progress		0	0	0	0
56601	Books, Publications & Library Materials CAPITAL OUTLAY	-	217,360	440,000	7,761,796	7,761,796
	CAPITAL OUTLAT					7,701,790
57101	Principal		0	0	0	0
57201	Interest		0	0	0	0
57301	Other Debt Service Costs	_	0	0	0	0
	DEBT SERVICE		0	0	0	0
58101	Aids to Governmental Agencies		0	0	0	0
58201	Aids to Private Organizations		0	0	0	0
58301	Other Grants and Aids		0	0	0	0
	GRANTS AND AIDS		0	0	0	0
59101	Transfers		0	0	0	0
59801	Reserves		0	0	0	0
	NON-OPERATING COSTS	_	0	0	0	0
	TOTAL BUDGET	\$_	258,860 \$	440,000 \$	7,761,796 \$	7,761,796
	RESOURCES					
	Interest	\$	0 \$	0 \$	0 \$	0
	Local Option Sales Tax III	φ	258,860	440,000	7,761,796	7,761,796
	TOTAL REVENUES	\$	258,860 \$	440,000 \$	7,761,796 \$	7,761,796
	- ·-·-·	~ =	Ψ	,555	.,,	. , , ,

PUBLIC SAFETY DEPARTMENT

- -Communications
- -Emergency Management
- -Emergency Medical Services
- -Business Operations
- -Fire Rescue
- —SRI Public Safety





DEPARTMENT: PUBLIC SAFETY

MISSION STATEMENT

To provide efficient, responsive services that enhance the quality of life, meet common needs and promote a safe and healthy community.

OBJECTIVES

- Complete Phase IV of the Digital Audio/ Visual Equipment upgrade in Emergency Operations Center.
- Enhance public education and notification of disasters situations.
- Implement one additional TAC Channel at Don Sutton Microwave Site.
- Attain QA scores of 95% or better for Medical Call Taking in the dispatch center.
- Attain APCO Certifications for all CTOs.
- Establish a in-house Paramedic training program with Pensacola State College.
- Increase Public CPR training and outreach.
- Educate the public through beach safety talks given at community events, such as, schools, and professional organizations.
- Adequately hire and train individuals who demonstrate ability to achieve our agency's core competency strong aquatic skill and adaptability, and become a valuable member of the Escambia County Public Safety team.
- Maintain capital equipment that enables division to provide vigilance over the eight miles of Escambia County property.
- Continue to develop our junior lifeguard program to provide our division with future team members.

GOAL

The goal of the Public Safety Department is to provide efficient and responsive services that protect life, property and preserve our community's environment.

PERFORMANCE MEASURES

Performance Measures	FY 2013-14 Actual	FY 2014-15 Actual	FY 2015-16 Estimate	FY 2016-17 Estimate
Emergency Medical Services				
# of calls responded to	39,615	42,062	47,285	51,068
# transports made	32,965	35,225	35,318	38,143
Fire-Rescue				
# of calls responded to	16,139	15,320	15,500	15,700
Communications				
# 911 calls received	199,400	199,400	207,000	215,000
# Fire-Rescue calls	15,607	15,607	17,000	16,000
# EMS emergency calls	52,199	52,199	59,000	6,200
# EMS non-emergency calls	1,780	1,780	1,800	1,800

STATUTORY RESPONSIBILITIES

(Communications) F.S. 365.171-173; F.S. 633.01; BCC Sec. 18-2

(EMS) Escambia County Ordinance BCC Chapter 38; F.S. 401 and 125.01e; Chapter 64J-1 Florida Administrative Code

(EM) Escambia County Ordinance Chapter 37; F.S. 252.38

(Fire Rescue) Escambia County Ordinance Chapter 50; F.S. 125.01d



DEPARTMENT: PUBLIC SAFETY

ADVISORY BOARD

None

BENCHMARKING

Benchmark Data	Escambia County	Benchmark
Occurrences when alarms received on emergency lines answered within 15 seconds ¹	99.9%	95.0%
Surveyed patients rating EMS Overall Quality of Care (Includes 911 Call) as excellent. ²	63.04%	72.6%
Return of spontaneous circulation (ROSC) in cardiac arrest patients. ³	20.0%	40.0%
Meeting NFPA 1720 Staffing and Response Plan ⁴	86.0%	80.0%

Benchmark Sources:

SIGNIFICANT CHANGES FOR FY 2016-2017

- Completion of first in house Paramedic Class
- Results of new medications and protocols
- Results of Sepsis Alerts within established time frames
- Two additional ambulance crews
- Adding two additional new ambulances to the fleet
- Staffing of all the south end stations (suburban areas)
- Added SRIA Water Safety Department

STAFFING ALLOCATION Pay 2014-15 2015-16 2016-17 Position Classification Grade Authorized Authorized Adopted **Public Safety Administration** Department Director III E83 Directors Aide B32 Medical Director* E81 Medical Director (Relief) E81 0 Senior Office Support Assistant A12 **TOTAL**

¹ National Fire Protection Association (NFPA) 1221, 7.4.1

² Professional Research Consultants comparing to similar services after annually interviewing 400 patients treated by Escambia County EMS

³ Informer, Zoll Tablet PCR reporting software, Hospital HL7 Information Exchange

⁴ NFPA 1720 "Standard for the Organization and Deployment of Fire Suppression, Emergency Medical Operation, and Special Operations to the Public by Volunteer Fire Departments." This standard calls for 10 people on scene in 10 minutes 80% of the time in suburban areas and 6 people on scene in 14 minutes 80% of the time in rural areas.

^{*}Salary split 50% EMS and 50% Jail Medical



DEPARTMENT: PUBLIC SAFETY

	STAFFING A	LLOCATION		
Position Classification	Pay <u>Grade</u>	2014-15 Authorized	2015-16 Authorized	2016-17 Adopted
Santa Rosa Island Public Safety*				
Chief of Water Safety Senior Lifeguard Water Safety Supervisor	B23 B23 C42	0 0 0	0 1 1	1 2 0
TOTAL		0	2	3
Business Operations				
Accountant Accounting Technician** Billing Manager Division Manager** Human Resource Associate I** Medical Records Technician Senior Office Support Assistant***	C42 B21 C43 D63 B21 A13 A12	1 1 1 1 1 3 7	1 1 1 1 1 3 7	1 1 1 1 1 3 7
TOTAL		15	15	15
Emergency Management				
Division Manager Emergency Operations Officer Emergency Planning Coordinator GIS Analyst****	D63 B22 C41 GF1	1 1 1 1	1 1 1 1	1 1 1 1
TOTAL		4	4	4
Call-Taker Division Manager Emergency Communications Dispatcher Emergency Comm. Dispatcher (Relief) Emergency Communications Manager Emergency Communications Supervisor TOTAL	A12 D63 B21 B21 C43 B31	0 1 20 21 1 4	0 1 20 21 1 4	2 1 22 21 1 4
IOIAL		41	41	ن ا

^{*}Division includes approximately 80 Seasonal Lifeguard positions
**Prorated funding within department
***One SOSA position salary is prorated within department
****Grant Funded



DEPARTMENT: PUBLIC SAFETY

S1	TAFFING A	LLOCATION		
Position Classification	Pay <u>Grade</u>	2014-15 <u>Authorized</u>	2015-16 <u>Authorized</u>	2016-17 <u>Adopted</u>
Emergency Medical Services				
Administrative Supervisor Division Manager EMS Manager EMS Operations Manager Emergency Medical Specialist Emergency Medical Specialist (Relief) EMS Quality Specialist Fleet Maintenance Supervisor Paramedic Supervisor Storekeeper/Warehouse Supervisor Storekeeper/Warehouse Technician Storekeeper/Warehouse Technician (Relief) TOTAL	B31 D63 D63 C43 B211 B211 B23 B31 B32 B22 A13 A13	1 1 0 0 88 73 1 1 6 1 5 3	1 0 0 92 73 1 1 7 1 5 3	1 0 1 1 96 73 1 1 6 1 5 3
Fire Rescue				
Battalion Chief Deputy Fire Chief Fire Captain Fire Chief Fire Inspector Fire Lieutenant Fire Lieutenant/Public Education Coordinator Fire Marshall Fire Public Education Officer (Relief) Firefighter Firefighter (Relief) Fleet Maintenance Technician Senior Office Support Assistant Storekeeper/Warehouse Supervisor Storekeeper/Warehouse Technician	C52 D63 C41 E81 B21 B32 C43 B21 B21 B21 B22 A12 B22 A13	5 1 1 1 3 21 1 1 0 54 42 1 3 0	5 1 1 1 3 30 1 1 0 81 42 1 3 1	5 1 1 1 3 36 1 1 2 99 40 1 3 1
TOTAL		135	172	196
Fire Rescue (Pensacola Beach) Firefighter Fire Lieutenant	B21 B32	9 3	9 3	9 3
TOTAL		12	12	12
TOTAL DEPARTMENT		398	441	474

FUND: General Fund DEPARTMENT: Public Safety
FUNCTION: Public Safety DIVISION: Administration
ACTIVITY: Emergency/Disaster Relief COST CENTER: Administration



Account	Title		Actual FY 14-15	Adopted FY 15-16	Proposed FY 16-17	Adopted FY 16-17
51101	Executive Salaries	\$	0 \$	0 \$	0 \$	0
51201	Regular Salaries & Wages		179,709	178,462	226,030	226,030
51301	Other Salaries & Wages		0	0	0	0
51401	Overtime		(1)	0	0	0
51501	Special pay		0	0	0	0
52101	FICA Taxes		13,286	13,653	17,291	17,291
52201	Retirement Contributions		29,378	30,847	38,073	38,073
52301	Life & Health Insurance		27,737	27,000	27,000	27,000
52401 52501	Workers' Compensation Unemployment Compensation		6,158 0	5,794 0	6,408 0	6,408 0
32301	PERSONNEL COSTS		256,266	255,756	314,802	314,802
53101	Professional Services		0	0	0	0
53201	Accounting & Auditing		0	0	0	0
53301	Court Reporter Services		0	0	0	0
53401	Other Contractual Services		0	0	0	0
53501	Investigations		0	0	0	0
53601	Pension Benefits		0	0	0	0
54001	Travel & Per Diem		0	500	500	500
54101	Communications		0	0	0	0
54201	Postage & Freight		0	300	300	300
54301	Utility Services		0	0	0	0
54401	Rentals & Leases		0	0	0	0
54501	Insurance		0	0	0	0
54601	Repair & Maintenance Services		0	0	0	0
54701 54801	Printing & Binding		0	0	0 0	0
54901	Promotional Activities		0	0 0	0	0
54901	Other Current Charges & Obligations Host Ordinance Items		0	0	0	0
55101	Office Supplies		0	0	0	0
55201	Operating Supplies		0	500	500	500
55301	Road Materials & Supplies		0	0	0	0
55401	Books, Pubs, & Subs		35	100	100	100
55501	Training & Registrations		0	0	0	0
55801	Bad Debt		0	0	0	0
55901	Depreciation		0	0	0	0
	OPERATING COSTS		35	1,400	1,400	1,400
56101	Land		0	0	0	0
56201	Buildings		0	0	0	0
56301	Improvements Other Than Buildings		0	0	0	0
56401	Machinery & Equipment		0	0	0	0
56501	Construction in Progress		0	0	0	0
56601	Books, Publications & Library Materials		0	0	0	0
	CAPITAL OUTLAY		0	0	0	0
57101	Principal		0	0	0	0
57201	Interest		0	0	0	0
57301	Other Debt Service Costs		0	0	0	0
	DEBT SERVICE		0	0	0	0
58101	Aids to Governmental Agencies		0	0	0	0
58201	Aids to Private Organizations		0	0	0	0
58301	Other Grants and Aids		0	0	0	0
	GRANTS AND AIDS		0	0	0	0
59101	Transfers		0	0	0	0
59801	Reserves		0	0	0	0
	NON-OPERATING COSTS		0	0	0	0
		•	050 004 #	057.450 A	040.000 Ф	040.000
	TOTAL BUDGET	\$ <u></u>	256,301 \$	257,156 \$	316,202 \$	316,202
	RESOURCES					
	General Fund Revenues	\$	256,301 \$	257,156 \$	316,202 \$	316,202
		. —				
	TOTAL REVENUES	\$ <u></u>	256,301 \$	257,156 \$	316,202 \$	316,202

FUND: General Fund FUNCTION: Public Safety ACTIVITY: Emergency/Disaster Relief DEPARTMENT: Public Safety
DIVISION: Emergency Management
COST CENTER: Emergency Management



Account	Title		Actual FY 14-15	Adopted FY 15-16	Proposed FY 16-17	Adopted FY 16-17
51101	Executive Salaries	\$	0 \$	0 \$	0 \$	0
51201	Regular Salaries & Wages		186,527	168,221	173,257	173,257
51301	Other Salaries & Wages		0	0	0	0
51401 51501	Overtime		0	0	0 0	0
52101	Special pay FICA Taxes		13,467	12,869	13,255	13,255
52201	Retirement Contributions		14,710	16,434	17,259	17,259
52301	Life & Health Insurance		40,776	27,000	27,000	27,000
52401	Workers' Compensation		472	421	438	438
52501	Unemployment Compensation		0	0	0	0
	PERSONNEL COSTS		255,952	224,945	231,209	231,209
53101	Professional Services		0	0	0	0
53201	Accounting & Auditing		0	0	0	0
53301	Court Reporter Services		0	0	0	0
53401	Other Contractual Services		3	0	0	0
53501	Investigations		0	0	0	0
53601	Pension Benefits		0	0	0	0
54001	Travel & Per Diem		(305)	0	0	0
54101	Communications		5,273	4,560	4,560	4,560
54201	Postage & Freight		537	0	0	0
54301	Utility Services		0	0	0	0
54401 54501	Rentals & Leases Insurance		0	0	0 0	0
54601	Repair & Maintenance Services		12,696	13,965	13,855	13,855
54701	Printing & Binding		12,090	100	100	100
54801	Promotional Activities		0	0	0	0
54901	Other Current Charges & Obligations		0	0	0	0
54931	Host Ordinance Items		0	0	0	0
55101	Office Supplies		3,058	4,000	4,000	4,000
55201	Operating Supplies		14,200	15,000	15,000	15,000
55301	Road Materials & Supplies		0	0	0	0
55401	Books, Pubs, & Subs		104,825	0	0	0
55501	Training & Registrations		0	175	285	285
55801	Bad Debt		0	0	0	0
55901	Depreciation		0	0	0	0
	OPERATING COSTS		140,287	37,800	37,800	37,800
56101	Land		0	0	0	0
56201	Buildings		0	0	0	0
56301	Improvements Other Than Buildings		0	0	0	0
56401	Machinery & Equipment		0	0	0	0
56501	Construction in Progress		0	0	0	0
56601	Books, Publications & Library Materials CAPITAL OUTLAY		0 0	0 0	0 -	0
	CAPITAL OUTLAT		O	U	U	U
57101	Principal		0	0	0	0
57201	Interest		0	0	0	0
57301	Other Debt Service Costs		0	0	0	0
	DEBT SERVICE		0	0	0	0
58101	Aids to Governmental Agencies		0	0	0	0
58201	Aids to Private Organizations		0	0	0	0
58301	Other Grants and Aids		0	0	0	0
	GRANTS AND AIDS		0	0	0	0
59101	Transfers		0	0	0	0
59801	Reserves		0	0	0	0
	NON-OPERATING COSTS		0	0	0	0
	TOTAL BUDGET	\$	396,240 \$	262,745 \$	269,009 \$	269,009
	RESOURCES					
	General Fund Revenues	\$	396,240 \$	262,745 \$	269,009 \$	269,009
		•	, - •	, - •	-, +	,
	TOTAL REVENUES	\$	396,240 \$	262,745 \$	269,009 \$	269,009
		_	·			<u>, , , , , , , , , , , , , , , , , , , </u>

Other Grants & Projects FUND:

FUNCTION: Public Safety
ACTIVITY: Emergency/Disaster Relief

DEPARTMENT: Public Safety
DIVISION: Emergency Management
COST CENTER: EMP Federal Grant (Oct - June)



STOP Security Salaries & Wages	Account	Title		Actual FY 14-15	Adopted FY 15-16	Proposed FY 16-17	Adopted FY 16-17
51201 Regular Salaries & Wages 11,621 35,547 12,142 12,142 12,142 13,140 Overtime 0	51101	Evecutive Salaries	¢	2.0	2.0	0 \$	0
51301 Other Salaries & Wages 0			φ		· ·		
51401 Overtime				, -		,	,
ST501 Special pay		ũ .					
S2101 FICA Taxes 782 2,719 929 929 929 929 929 929 929 929 929 929 929 929 929 929 929 920 929 929 929 929 929 929 929 929 929 929 929 929 929 929 929 929 929 929 929 929 929 929 929 929 929 929 929 929 929 929 929 929 929 929 929 929 929 929 929 929 929 929 929 929 929 929 929 929 929 929 929 929 929 929 929 929 929 929 929 929 929 929 929 929 929 929 929 929 929 929 929 929 929 929 929 929 929 929 929 929 929 929 929 929 929 929 929 929 929 929 929 929 929 929 929 929 929 929 929 929 929 929 929 929 929 929 929 929 929 929 929 929 929 929 929 929 929 929 929 929 929 929 929 929 929 929 929 929 929 929 929 929 929 929 929 929 929 929 929 929 929 929 929 929 929 929 929 929 929 929 929 929 929 929 929 929 929 929 929 929 929 929 929 929 929 929 929 929 929 929 929 929 929 929 929 929 929 929 929 929 929 929 929 929 929 929 929 929 929 929 929 929 929 929 929 929 929 929 929 929 929 929 929 929 929 929 929 929 929 929 929 929 929 929 929 929 929 929 929 929 929 929 929 929 929 929 929 929 929 929 929 929 929 929 929 929 929 929 929 929 929 929 929 929 929 929 929 929 929 929 929 929 929 929 929 929 929 929 929 929 929 929 929 929 929 929 929 929 929 929 929 929 929 929 929 929 929 929 929 929 929 929 929 929 929 929 929 929 929 929 929 929 929 929 929 929 929 929 929 929 929 929 929 929 929 929 929 929 929 929 929 929 929 929 929 929 929 929 929							
S2201 Reirement Contributions 692 2,581 913 913 913 5230 LIGA Health Insurance 3,473 6750 2,250 2,250 2,250 2,250 2,250 2,250 2,250 2,250 2,250 2,250 2,250 2,250 2,250 2,250 2,250 2,250 2,250 2,250 2,250 2,250 2,250 2,250 2,250 2,250 2,250 2,250 2,250 2,250 2,250 2,250 2,250 2,250 2,250 2,250 2,250 2,250 2,250 2,250 2,250 2,250 2,250 2,250 2,250 2,250 2,250 2,250 2,250 2,250 2,250 2,250 2,250 2,250 2,250 2,250 2,250 2,250 2,250 2,250 2,250 2,250 2,250 2,250 2,250 2,250 2,250 2,250 2,250 2,250 2,250 2,250 2,250 2,250 2,250 2,250 2,250 2,250 2,250 2,250 2,250 2,250 2,250 2,250 2,250 2,250 2,250 2,250 2,250 2,250 2,250 2,250 2,250 2,250 2,250 2,250 2,250 2,250 2,250 2,250 2,250 2,250 2,250 2,250 2,250 2,250 2,250 2,250 2,250 2,250 2,250 2,250 2,250 2,250 2,250 2,250 2,250 2,250 2,250 2,250 2,250 2,250 2,250 2,250 2,250 2,250 2,250 2,250 2,250 2,250 2,250 2,250 2,250 2,250 2,250 2,250 2,250 2,250 2,250 2,250 2,250 2,250 2,250 2,250 2,250 2,250 2,250 2,250 2,250 2,250 2,250 2,250 2,250 2,250 2,250 2,250 2,250 2,250 2,250 2,250 2,250 2,250 2,250 2,250 2,250 2,250 2,250 2,250 2,250 2,250 2,250 2,250 2,250 2,250 2,250 2,250 2,250 2,250 2,250 2,250 2,250 2,250 2,250 2,250 2,250 2,250 2,250 2,250 2,250 2,250 2,250 2,250 2,250 2,250 2,250 2,250 2,250 2,250 2,250 2,250 2,250 2,250 2,250 2,250 2,250 2,250 2,250 2,250 2,250 2,250 2,250 2,250 2,250 2,250 2,250 2,250 2,250 2,250 2,250 2,250 2,250 2,250 2,250 2,250 2,250 2,250 2,250 2,250 2,250 2,250 2,250 2,250 2,250 2,250 2,250 2,250 2,250 2,250 2,250 2,250 2,250 2,250 2,250 2,25							
S2301 Life & Health Insurance					,		
S2401 Workers Compensation 37 89 31 31 32 32 32 33 33 33							
Demployment Compensation				,	,		,
Personnel Services		•					
S2201 Accounting & Auditing 0	32301		_				
Say	53101	Professional Services					
S3401 Other Contractual Services 0	53201	Accounting & Auditing		0	0	0	0
53601 Investigations 0	53301	Court Reporter Services		0	0	0	0
Safe	53401	Other Contractual Services					
54001 Travel & Per Diem	53501	Investigations					
54101							
February Fostage & Freight 0		Travel & Per Diem					
S4401				,			
54401 Rentala & Leases 0 0 0 0 0 54501 Insurance 0 0 0 0 0 0 0 0 0 0 0 0 0 0 0 0 0 0 0 0 0 0 0 0 0 0 0 0 0 0 0 0 0 0 0 0 0 0 0 0 0 0 0 0 0 0 0 0 0 0 0 0 0 0 0 0 0 0 0 0 0 0 0 0 0 0 0 0 0 0 0 0 0 0 0 0 0 0 0 0 0 0 0 0 0 0 0 0 0 0 0 0 0 0 0 0 <							
S4501 Insurance		•					
Sefect Repair & Maintenance Services 15,070							
54701 Printing & Binding 0 0 0 0 54801 Promotional Activities 0 0 0 0 54901 Other Current Charges & Obligations 0 0 0 0 54931 Host Ordinance Items 0 0 0 0 0 55101 Office Supplies 0 0 0 0 0 55201 Operating Supplies 25 0 0 0 0 55301 Road Materials & Supplies 0 0 0 0 0 0 55401 Books, Pubs, & Subs 200 0 0 0 0 0 0 0 0 0 0 0 0 0 0 0 0 0 0 0 0 0 0 0 0 0 0 0 0 0 0 0 0 0 0 0 0 0 0 0							
S4801 Promotional Activities 0 0 0 0 0 54901 Other Current Charges & Obligations 0 0 0 0 0 0 0 0 0		·		,			
S4901 Other Current Charges & Obligations 0 0 0 0 0 0 54931 Host Ordinance Items 0 0 0 0 0 0 0 0 0							
Set Continuation Continuation							
55101 Office Supplies 0 0 0 0 0 0 0 0 0							
55201 Operating Supplies 25 0 0 0 55301 Road Materials & Supbles 0 0 0 0 0 55401 Training & Registrations 0 0 0 0 0 55801 Bad Debt 0 0 0 0 0 0 58901 Depreciation 0 0 0 0 0 0 0 0 0 0 0 0 0 0 0 0 0 0 0 0 0 0 0 0 0 0 0 0 0 0 0 0 0 0 0 0 0 0 0 0 0 0 0 0 0 0 0 0 0 0 0 0 0 0 0 0 0 0 0 0 0 0 0 0 0 0 0 0<							
S5301 Road Materials & Supplies 0 0 0 0 0 0 0 0 0							
S5401 Books, Pubs, & Subs 200 0 0 0 0 0 55501 Training & Registrations 0 0 0 0 0 0 0 0 0							
55501 Training & Registrations 0 0 0 0 0 0 0 0 0		• • • • • • • • • • • • • • • • • • • •					
Sample							
Depreciation		5 5					
OPERATING COSTS 20,155 0 0 0 0 0 0 0 0 0							
56201 Buildings 0 0 0 0 56301 Improvements Other Than Buildings 0 0 0 0 56401 Machinery & Equipment 0 0 0 0 56501 Construction in Progress 0 0 0 0 56601 Books, Publications & Library Materials 0 0 0 0 56601 Principal 0 0 0 0 57101 Principal 0 0 0 0 57201 Interest 0 0 0 0 57301 Other Debt Service Costs 0 0 0 0 57301 Aids to Governmental Agencies 0 0 0 0 58101 Aids to Governmental Agencies 0 0 0 0 58201 Aids to Private Organizations 0 0 0 0 58301 Other Grants and Aids 0 0 0 0		OPERATING COSTS		20,155	0	0	0
56201 Buildings 0 0 0 0 56301 Improvements Other Than Buildings 0 0 0 0 56401 Machinery & Equipment 0 0 0 0 56501 Construction in Progress 0 0 0 0 56601 Books, Publications & Library Materials 0 0 0 0 56601 Principal 0 0 0 0 57101 Principal 0 0 0 0 57201 Interest 0 0 0 0 57301 Other Debt Service Costs 0 0 0 0 57301 Aids to Governmental Agencies 0 0 0 0 58101 Aids to Governmental Agencies 0 0 0 0 58201 Aids to Private Organizations 0 0 0 0 58301 Other Grants and Aids 0 0 0 0	56101	Land		0	0	0	0
56401 Machinery & Equipment 0 0 0 0 0 0 0 0 0 0 0 0 0 0 0 0 0 0 0 0 0 0 0 0 0 0 0 0 0 0 0 0 0 0 0 0 0 0 0 0 0 0 0 0 0 0 0 0 0 0 0 0 0 0 0 0 0 0 0 0 0 0 0 0 0 0 0 0 0 0 0 0 0 0 0 0 0 0 0 0 0 0 0 0 0 0 0 0 0 0 0 0 0 0 0 0 0 0 0 0 0 0 0 0 <td>56201</td> <td>Buildings</td> <td></td> <td>0</td> <td>0</td> <td>0</td> <td>0</td>	56201	Buildings		0	0	0	0
56401 Machinery & Equipment 0 0 0 0 56501 Construction in Progress 0 0 0 0 56601 Books, Publications & Library Materials 0 0 0 0 56601 Principal 0 0 0 0 57101 Principal 0 0 0 0 57201 Interest 0 0 0 0 57301 Other Debt Service Costs 0 0 0 0 57301 Other Debt Service Costs 0 0 0 0 58101 Aids to Governmental Agencies 0 0 0 0 58201 Aids to Private Organizations 0 0 0 0 58301 Other Grants and Aids 0 0 0 0 58301 Transfers 0 0 0 0 59801 Transfers 0 0 0 0		•		0	0	0	
56601 Books, Publications & Library Materials 0 0 0 0 CAPITAL OUTLAY 0 0 0 0 0 57101 Principal 0 0 0 0 0 57201 Interest 0 0 0 0 0 0 0 0 0 0 0 0 0 0 0 0 0 0 0 0 0 0 0 0 0 0 0 0 0 0 0 0 0 0 0 0 0 0 0 0 0 0 0 0 0 0 0 0 0 0 0 0 0 0 0 0 0 0 0 0 0 0 0 0 0 0 0 0 0 0 0 0 0 0 0 0 0 0 0	56401	Machinery & Equipment		0	0	0	0
CAPITAL OUTLAY 0 0 0 0 0 57101 Principal 0 0 0 0 0 0 57201 Interest 0 0 0 0 0 0 57301 Other Debt Service Costs DEBT SERVICE 0 0 0 0 0 0 58101 Aids to Governmental Agencies 0 0 0 0 0 0 58201 Aids to Private Organizations 0 0 0 0 0 0 58301 Other Grants and Aids GRANTS AND AIDS 0 0 0 0 0 0 59101 Transfers 0 0 0 0 0 0 59801 Reserves NON-OPERATING COSTS 0 0 0 0 0 0 TOTAL BUDGET \$ 36,760 \$ 47,686 \$ 16,265 \$ 16,265	56501	Construction in Progress		0	0	0	0
57101 Principal 0 0 0 0 57201 Interest 0 0 0 0 0 57301 Other Debt Service Costs 0 0 0 0 0 0 58101 Aids to Governmental Agencies 0 0 0 0 0 0 0 0 0 0 0 0 0 0 0 0 0 0 0 0 0 0 0 0 0 0 0 0 0 0 0 0 0 0 0 0 0 0 0 0 0 0 0 0 0 0 0 0 0 0 0 0 0 0 0 0 0 0 0 0 0 0 0 0 0 0 0 0 0 0 0 0 0 0 0 0 0 </td <td>56601</td> <td>Books, Publications & Library Materials</td> <td></td> <td>0</td> <td>0</td> <td>0</td> <td>0</td>	56601	Books, Publications & Library Materials		0	0	0	0
57201 Interest 0 0 0 0 0 0 0 0 0 0 0 0 0 0 0 0 0 0 0 0 0 0 0 0 0 0 0 0 0 0 0 0 0 0 0 0 0 0 0 0 0 0 0 0 0 0 0 0 0 0 0 0 0 0 0 0 0 0 0 0 0 0 0 0 0 0 0 0 0 0 0 0 0 0 0 0 0 0 0 0 0 0 0 0 0 0 0 0 0 0 0 0 0 0 0 0 0 0 0 0 0 0 0 0 <t< td=""><td></td><td>CAPITAL OUTLAY</td><td></td><td>0</td><td>0</td><td>0</td><td>0</td></t<>		CAPITAL OUTLAY		0	0	0	0
57301 Other Debt Service Costs DEBT SERVICE 0 0 0 0 0 0 0 0 0 0 0 0 0 0 0 0 0 0 0 0 0 0 0 0 0 0 0 0 0 0 0 0 0 0 0 0 0 0 0 0 0 0 0 0 0 0 0 0 0 0 0 0 0 0 0 0 0 0 0 0 0 0 0 0 0 0 0 0 0 0 0 0 0 0 0 0 0 0 0 0 0 0 0 0 0 0 0 0 0 0 0 0 0 0 0 0 0 0 0 0 0 0 0		·					
DEBT SERVICE 0 0 0 0 58101 Aids to Governmental Agencies 0 0 0 0 58201 Aids to Private Organizations 0 0 0 0 0 58301 Other Grants and Aids 0 0 0 0 0 0 GRANTS AND AIDS 0 0 0 0 0 0 0 0 59101 Transfers 0 0 0 0 0 0 0 0 0 0 0 0 0 0 0 0 0 0 0 0 0 0 0 0 0 0 0 0 0 0 0 0 0 0 0 0 0 0 0 0 0 0 0 0 0 0 0 0 0 0 0 0 0 0 0 0 0 0 <t< td=""><td></td><td></td><td></td><td>0</td><td>0</td><td>0</td><td></td></t<>				0	0	0	
58101 Aids to Governmental Agencies 0 0 0 0 0 58201 Aids to Private Organizations 0 0 0 0 0 0 0 0 0 0 0 0 0 0 0 0 0 0 0 0 0 0 0 0 0 0 0 0 0 0 0 0 0 0 0 0 0 0 0 0 0 0 0 0 0 0 0 0 0 0 0 0 0 0 0 0 0 0 0 0 0 0 0 0 0 0 0 0 0 0 0 0 0 0 0 0 0 0 0 0 0 0 0 0 0 0 0 0 0 0 0 0 0 0<	37301		_	0	0	0 -	
58201 Aids to Private Organizations 0 0 0 0 0 0 0 0 0 0 0 0 0 0 0 0 0 0 0 0 0 0 0 0 0 0 0 0 0 0 0 0 0 0 0 0 0 0 0 0 0 0 0 0 0 0 0 0 0 0 0 0 0 0 0 0 0 0 0 0 0 0 0 0 0 0 0 0 0 0 0 0 0 0 0 0 0 0 0 0 0 0 0 0 0 0 0 0 0 0 0 0 0 0 0 0 0 0 0 0 0 0 0	50404			0	0	2	•
58301 Other Grants and Aids GRANTS AND AIDS 0 0 0 0 0 59101 Transfers 0 0 0 0 0 0 0 0 0 0 0 0 0 0 0 0 0 0 0 0 0 0 0 0 0 0 0 0 0 0 0 0 0 0 0 0 0 0 0 0 0 0 0 0 0 0 0 0 0 0 0 0 0 0 0 0 0 0 0 0 0 0 0 0 0 0 0 0 0 0 0 0 0 0 0 0 0 0 0 0 0 0 0 0 0 0 0 0 0 0 0 0 0 0		=					
GRANTS AND AIDS 0 0 0 0 59101 Transfers 0 0 0 0 0 59801 Reserves 0 0 0 0 0 0 0 0 0 0 0 0 0 0 0 0 0 0 0 0 0 0 0 0 0 0 0 0 0 0 0 0 0 0 0 0 0 0 0 0 0 0 0 0 0 0 0 0 0 0 0 0 0 0 0 0 0 0 0 0 0 0 0 0 0 0 0 0 0 0 0 0 0 0 0 0 0 0 0 0 0 0 0 0 0 0 0 0 0		<u> </u>					
59801 Reserves NON-OPERATING COSTS 0 0 0 0 0 0 0 0 0 0 0 0 0 0 0 0 0 0 0 0 0 0 0 0 0 0 0 0 0 0 0 0 0 0 0 0 0 0 0 0 0 0 0 0 0 0 0 0 0 0 0 0 0 0 0 0 0 0 0 0 0 0 0 0 0 0 0 0 0 0 0 0 0 0 0 0 0 0 0 0 0 0 0 0 0 0 0 0 0 0 0 0 0 0 0 0 0 0 0 0 0 0 0 <	30301		_			0	
59801 Reserves NON-OPERATING COSTS 0 0 0 0 0 0 0 0 0 0 0 0 0 0 0 0 0 0 0 0 0 0 0 0 0 0 0 0 0 0 0 0 0 0 0 0 0 0 0 0 0 0 0 0 0 0 0 0 0 0 0 0 0 0 0 0 0 0 0 0 0 0 0 0 0 0 0 0 0 0 0 0 0 0 0 0 0 0 0 0 0 0 0 0 0 0 0 0 0 0 0 0 0 0 0 0 0 0 0 0 0 0 0 <	59101	Transfers		0	0	0	0
NON-OPERATING COSTS 0 0 0 0 TOTAL BUDGET \$ 36,760 \$ 47,686 \$ 16,265 \$ 16,265 \$ 16,265 \$ 16,265 RESOURCES Other Grants & Projects-EMP Federal Grant \$ 36,760 \$ 47,686 \$ 16,265 \$ 16,265 \$ 16,265 \$ 16,265							
TOTAL BUDGET \$ 36,760 \$ 47,686 \$ 16,265 \$ 16,265 RESOURCES Other Grants & Projects-EMP Federal Grant \$ 36,760 \$ 47,686 \$ 16,265 \$ 16,265			_			0	
RESOURCES Other Grants & Projects-EMP Federal Grant \$ 36,760 \$ 47,686 \$ 16,265 \$ 16,265			•	00 7 00 A	47.000 \$	10.005 A	10.005
Other Grants & Projects-EMP Federal Grant \$ 36,760 \$ 47,686 \$ 16,265 \$ 16,265		TOTAL BUDGET	*=	36,760 \$	47,686 \$	16,265 \$	16,265
		RESOURCES					
TOTAL REVENUES \$ 36,760 \$ 47,686 \$ 16,265 \$ 16,265		Other Grants & Projects-EMP Federal Gran	nt \$	36,760 \$	47,686 \$	16,265 \$	16,265
		TOTAL REVENUES	\$	36,760 \$	47,686 \$	16,265 \$	16,265

FUND: Other Grants & Projects

FUNCTION: Public Safety
ACTIVITY: Emergency/Disaster Relief

DEPARTMENT: Public Safety
DIVISION: Emergency Management
COST CENTER: EMP Federal Grant (July - Sept)



Account	Title		Actual FY 14-15	Adopted FY 15-16	Proposed FY 16-17	Adopted FY 16-17
54404	Evention Calaria	Φ.	0.0	0.0	0.0	0
51101 51201	Executive Salaries Regular Salaries & Wages	\$	0 \$ 36,107	0 \$ 11,970	0 \$ 36,426	0 36,426
51301	Other Salaries & Wages		0	0	0	0
51401	Overtime		0	0	0	0
51501	Special pay		0	0	0	0
52101	FICA Taxes		2,408	916	2,787	2,787
52201	Retirement Contributions		2,809	869	2,739	2,739
52301	Life & Health Insurance		15,779	2,250	6,750	6,750
52401	Workers' Compensation		83	30	92	92
52501	Unemployment Compensation		0	0	0	0
	PERSONNEL COSTS		57,186	16,035	48,794	48,794
53101	Professional Services		0	0	0	0
53201	Accounting & Auditing		0	0	0	0
53301	Court Reporter Services		0	0	0	0
53401	Other Contractual Services		0	0	0	0
53501	Investigations		0	0	0	0
53601	Pension Benefits		0	0	0	0
54001	Travel & Per Diem		361	0	0	0
54101	Communications		0	0	7,000	7,000
54201 54201	Postage & Freight		0	0 0	0	0
54301 54401	Utility Services Rentals & Leases		0 0	0	0	0
54501	Insurance		0	0	0	0
54601	Repair & Maintenance Services		115	0	15,434	15,434
54701	Printing & Binding		0	0	15,454	0
54801	Promotional Activities		0	0	0	0
54901	Other Current Charges & Obligations		0	0	0	0
54931	Host Ordinance Items		0	0	0	0
55101	Office Supplies		0	0	2,500	2,500
55201	Operating Supplies		0	0	4,500	4,500
55301	Road Materials & Supplies		0	0	0	0
55401	Books, Pubs, & Subs		7,686	0	400	400
55501	Training & Registrations		0	0	3,500	3,500
55801	Bad Debt		0	0	0	0
55901	Depreciation		0	0	0	0
	OPERATING COSTS		8,162	0	33,334	33,334
56101	Land		0	0	0	0
56201	Buildings		0	0	0	0
56301	Improvements Other Than Buildings		0	0	0	0
56401	Machinery & Equipment		0	0	12,000	12,000
56501	Construction in Progress		0	0	0	0
56601	Books, Publications & Library Materials		0	0	0	0
	CAPITAL OUTLAY		0	0	12,000	12,000
57101	Principal		0	0	0	0
57201	Interest		0	0	0	0
57301	Other Debt Service Costs		0	0	0	0
	DEBT SERVICE		0	0	0	0
58101	Aids to Governmental Agencies		0	0	0	0
58201	Aids to Private Organizations		0	0	0	0
58301	Other Grants and Aids		0	0	0	0
	GRANTS AND AIDS		0	0	0	0
59101	Transfers		0	0	0	0
59801	Reserves		0	0	0	0
	NON-OPERATING COSTS		0	0	0	0
	TOTAL BUDGET	\$	65,348 \$	16,035 \$	94,128 \$	94,128
	RESOURCES					
	Other Grants & Projects-EMP Federal Grant	\$	65,348\$	16,035 \$	94,128 \$	94,128
	TOTAL REVENUES			40.005		
		\$	65,348\$	16,035 \$	94,128 \$	94,128

FUND: Other Grants & Projects
FUNCTION: Public Safety
ACTIVITY: Emergency/Disaster Relief

DEPARTMENT: Public Safety
DIVISION: Emergency Management
COST CENTER: DCA/Civil Defense Grant



Account	Title		Actual FY 14-15	Adopted FY 15-16	Proposed FY 16-17	Adopted FY 16-17
				_		
51101	Executive Salaries	\$	0\$	0 \$	0 \$	0
51201	Regular Salaries & Wages		0	0	0	0
51301	Other Salaries & Wages		0	0	0	0
51401 51501	Overtime Special pay		0	0 0	0 0	0
52101	FICA Taxes		0	0	0	0
52201	Retirement Contributions		0	0	0	0
52301	Life & Health Insurance		0	0	0	0
52401	Workers' Compensation		0	0	0	0
52501	Unemployment Compensation		0	0	0	0
	PERSONNEL COSTS		0	0	0	0
53101	Professional Services		0	0	0	0
53201	Accounting & Auditing		0	0	0	0
53301	Court Reporter Services		0	0	0	0
53401 53501	Other Contractual Services		0 0	0 0	0 0	0
53601	Investigations Pension Benefits		0	0	0	0
54001	Travel & Per Diem		0	0	9,420	9,420
54101	Communications		0	0	8,116	8,116
54201	Postage & Freight		0	0	300	300
54301	Utility Services		0	0	0	0
54401	Rentals & Leases		0	0	0	0
54501	Insurance		0	0	0	0
54601	Repair & Maintenance Services		0	0	11,187	11,187
54701	Printing & Binding		0	0	8,500	8,500
54801 54901	Promotional Activities Other Current Charges & Obligations		0 0	0 0	16,500 0	16,500 0
54931	Host Ordinance Items		0	0	0	0
55101	Office Supplies		0	0	10,000	10,000
55201	Operating Supplies		0	0	20,050	20,050
55301	Road Materials & Supplies		0	0	0	0
55401	Books, Pubs, & Subs		0	0	14,891	14,891
55501	Training & Registrations		0	0	2,500	2,500
55801	Bad Debt		0	0	0	0
55901	Depreciation	_	0	0	0	0
	OPERATING COSTS		0	0	101,464	101,464
56101	Land		0	0	0	0
56201	Buildings		0	0	0	0
56301	Improvements Other Than Buildings		0	0	0	0
56401	Machinery & Equipment		0	0	6,000	6,000
56501 56601	Construction in Progress Books, Publications & Library Materials		0	0	0	0
56601	CAPITAL OUTLAY	_	0	0 0	6,000	6,000
57101	Principal		0	0	0	0
57201	Interest		0	0	0	0
57301	Other Debt Service Costs		0	0	0	0
	DEBT SERVICE		0	0	0	0
58101	Aids to Governmental Agencies		0	0	0	0
58201	Aids to Private Organizations		0	0	0	0
58301	Other Grants and Aids		0	0	0	0
	GRANTS AND AIDS	_	0	0	0	0
59101	Transfers		0	0	0	0
59801	Reserves	_	0	0	0	0
	NON-OPERATING COSTS		0	0	0	0
	TOTAL BUDGET	\$_	0\$	0 \$	107,464 \$	107,464
	RESOURCES					
	Other Grants & Projects-DCA Civil Defense	\$	0\$	0 \$	107,464 \$	107,464
		_				
	TOTAL REVENUES	\$_	0 \$	0 \$	107,464 \$	107,464

DEPARTMENT: Public Safety
DIVISION: Emergency Management
COST CENTER: Public Safety LOST III FUND: Local Option Sales Tax III FUNCTION: Public Safety ACTIVITY: Emergency/Disaster Relief



Account	Title		Actual FY 14-15	Adopted FY 15-16	Proposed FY 16-17	Adopted FY 16-17
51101	Executive Salaries	\$	0 \$	0 \$	0 \$	0
51201	Regular Salaries & Wages		0	0	0	0
51301	Other Salaries & Wages		0	0	0	0
51401	Overtime		0	0	0	0
51501	Special pay		0	0	0	0
52101	FICA Taxes		0	0	0	0
52201	Retirement Contributions		0	0	0	0
52301	Life & Health Insurance		0	0	0	0
52401	Workers' Compensation		0	0	0	0
52501	Unemployment Compensation		0	0	0	0
	PERSONNEL COSTS		0	0	0	0
53101	Professional Services		0	0	0	0
53201	Accounting & Auditing		0	0	0	0
53301	Court Reporter Services		0	0	0	0
53401	Other Contractual Services		0	0	0	0
53501	Investigations		0	0	0	0
53601	Pension Benefits		0	0	0	0
54001	Travel & Per Diem		0	0	0	0
54101	Communications		0	0	0	0
54201	Postage & Freight		0	0	0	0
54301	Utility Services		0	0	0	0
54401	Rentals & Leases		0	0	0	0
54501	Insurance		0	0	0	0
54601	Repair & Maintenance Services		0	0	0	0
54701	Printing & Binding		0	0	0	0
54801	Promotional Activities		0	0	0	0
54901	Other Current Charges & Obligations		0	0	0	0
55101	Office Supplies		0	0	0	0
55201			0	0	0	0
	Operating Supplies		0			
55301	Road Materials & Supplies			0	0	0
55401	Books, Publications, Subscriptions & Memberships		0 0	0	0	0
55801	Bad Debt			0	0	0
55901	Depreciation OPERATING COSTS	_	0 -	0 -	0 -	0
56101	Land		0	0	0	0
56201	Buildings		4,420	0	0	0
56301	Improvements Other Than Buildings		2,519,298	0	0	0
56401	Machinery & Equipment		1,210,172	269,503	162,000	162,000
56501	Construction in Progress		0	0	0	0
56601	Books, Publications & Library Materials	_	0	0	0	0
	CAPITAL OUTLAY		3,733,890	269,503	162,000	162,000
57101	Principal		0	0	0	0
57201	Interest		0	0	0	0
57301	Other Debt Service Costs	_	0	0	0	0
	DEBT SERVICE		0	0	0	0
58101	Aids to Governmental Agencies		0	0	0	0
58201	Aids to Private Organizations		0	0	0	0
58301	Other Grants and Aids		0	0	0	0
	GRANTS AND AIDS	_	0	0	0	0
59101	Transfers		0	0	0	0
59801	Reserves		0	0	0	0
00001	NON-OPERATING COSTS	_	0	0	0	0
	TOTAL BUDGET	\$_	3,733,890 \$	269,503 \$	162,000 \$	162,000
	RESOURCES					
	Interest	\$	0 \$	0 \$	0 \$	0
	Local Option Sales Tax III	Ψ	3,733,890	269,503	162,000	162,000
	TOTAL REVENUES	\$	3,733,890 \$	269,503 \$	162,000 \$	162,000
		Ψ=	υ, 1 υυ, υσυ ψ	200,000 ψ	102,000 φ	102,000

FUND: General Fund DEPARTMENT: Public Safety
FUNCTION: Public Safety DIVISION: Communications
ACTIVITY: Emergency/Disaster Relief COST CENTER: Communications



Satistic Professional Services 46,046 40,000 5,000 5,000 53201 Accounting & Auditing 0	Account	Title		Actual FY 14-15	Adopted FY 15-16	Proposed FY 16-17	Adopted FY 16-17
51201 Regular Salaries & Wages 697.760 958.552 1.084.114 1.084.1 51301 Other Salaries & Wages 62.761 119.648 120.554 51401 Overtime 185.592 170.000 0 52101 FICA Taxes 88.358 96.212 105.897 105.81 52201 Returnent Crimibuloris 90.778 33.107 105.900 105.90 52301 Life & Health Insurance 276.318 234,000 270.000 270.000 52301 Life & Health Insurance 276.318 234,000 270.000 270.000 52301 Life & Health Insurance 276.318 234,000 270.000 270.000 52501 Users 1.084 1.084 1.084 1.089.594 1.089.594 1.089.594 52501 Users 1.084 1.084 1.089.594 1.089.594 1.089.594 1.089.594 1.089.594 1.089.594 1.089.594 1.089.594 1.089.594 1.089.594 1.089.594 1.089.594 1.089.594 1.089.594 1.089.594 1.089.594 1.089.594 1.089.594 1.089.594 1.089.594 1.089.594 1.089.594 1.089.594 1.089.594 1.089.594 1.089.594 1.089.594 1.089.594 1.089.594 1.089.594 1.089.594 1.089.594 1.089.594 1.089.594 1.089.594 1.089.594 1.089.594 1.089.594 1.089.594 1.089.594 1.089.594 1.089.594 1.089.594 1.089.594 1.089.594 1.089.594 1.089.594 1.089.594 1.089.594 1.089.594 1.089.594 1.089.594 1.089.594 1.089.594 1.089.594 1.089.594 1.089.594 1.089.594 1.089.594 1.089.594 1.089.594 1.089.594 1.089.594 1.089.594 1.089.594 1.089.594 1.089.594 1.089.594 1.089.594 1.089.594 1.089.594 1.089.594 1.089.594 1.089.594 1.089.594 1.089.594 1.089.594 1.089.594 1.089.594 1.089.594 1.089.594 1.089.594 1.089.594 1.089.594 1.089.594 1.089.594 1.089.594 1.089.594 1.089.594 1.089.594 1.089.594 1.089.594 1.089.594 1.089.594 1.089.594 1.089.594 1.089.594 1.089.594 1.089.594 1.089.594 1.089.594 1.089.594 1.089.594 1.089.594 1.089.594 1.089.594 1.089.594 1.089.594 1.089.594 1.089.594 1.089.594 1.089.594 1.089.594 1.089.594 1.089.594 1.089.	54404	Evenutive Caleria	•	0.0	0.0	0.0	0
1931 Other Salaries & Wages 62.761 119.548 120.554 120.55 15101 Special pay 0 9.600 179.600 179.600 179.600 179.600 179.600 179.600 179.600 179.600 179.600 179.600 179.600 179.600 179.600 179.600 179.600 179.600 179.600 179.600 179.600 179.600 179.600 179.600 179.600 179.600 179.600 179.600 179.600 179.600 179.600 179.600 179.600 179.600 179.600 179.600 179.600 179.600 179.600 179.600 179.600 179.600 179.600 179.600 179.600 179.600 179.600 179.600 179.600 179.600 179.600 179.600 179.600 179.600 179.600 179.600 179.600 179.600 179.600 179.600 179.600 179.600 179.600 179.600 179.600 179.600 179.600 179.600 179.600 179.600 179.600 179.600 179.600 179.600 179.600 179.600 179.600 179.600 179.600 179.600 179.600 179.600 179.600 179.600 179.600 179.600 179.600 179.600 179.600 179.600 179.600 179.600 179.600 179.600 179.600 179.600 179.600 179.600 179.600 179.600 179.600 179.600 179.600 179.600 179.600 179.600 179.600 179.600 179.600 179.600 179.600 179.600 179.600 179.600 179.600 179.600 179.600 179.600 179.600 179.600 179.600 179.600 179.600 179.600 179.600 179.600 179.600 179.600 179.600 179.600 179.600 179.600 179.600 179.600 179.600 179.600 179.600 179.600 179.600 179.600 179.600 179.600 179.600 179.600 179.600 179.600 179.600 179.600 179.600 179.600 179.600 179.600 179.600 179.600 179.600 179.600 179.600 179.600 179.600 179.600 179.600 179.600 179.600 179.600 179.600 179.600 179.600 179.600 179.600 179.600 179.600 179.600 179.600 179.600 179.600 179.600 179.600 179.600 179.600 179.600 179.600 179.600 179.600 179.600 179.600 179.600 179.600 179.600 179.600 179.600 179.600 179.600 179.600 179.600 179.600 179.600 17			Ф	•			1 094 144
St401 Overtime		8		,	,		, ,
Stool Special pay 0 9,600 179,600 179,600 179,600 179,600 120,000 120,000 120,000 120,000 120,000 120,000 120,000 120,000 120,000 120,000 120,000 120,000 120,000 120,000 120,000 120,000 120,000 120,000 120,000 120,000 120,000 120,000 120,000 120,000 120,000 120,000 120,000 120,000 120,000 120,000 120,000 120,000 120,000 120,000 120,000 120,000 120,000 120,000 120,000 120,000 120,000 120,000 120,000 120,000 120,000 120,000 120,000 120,000 120,000 120,000 120,000 120,000 120,000 120,000 120,000 120,000 120,000 120,000 120,000 120,000 120,000 120,000 120,000 120,000 120,000 120,000 120,000 120,000 120,000 120,000 120,000 120,000 120,000 120,000 120,000 120,000 120,000 120,000 120,000 120,000 120,000 120,000 120,000 120,000 120,000 120,000 120,000 120,000 120,000 120,000 120,000 120,000 120,000 120,000 120,000 120,000 120,000 120,000 120,000 120,000 120,000 120,000 120,000 120,000 120,000 120,000 120,000 120,000 120,000 120,000 120,000 120,000 120,000 120,000 120,000 120,000 120,000 120,000 120,000 120,000 120,000 120,000 120,000 120,000 120,000 120,000 120,000 120,000 120,000 120,000 120,000 120,000 120,000 120,000 120,000 120,000 120,000 120,000 120,000 120,000 120,000 120,000 120,000 120,000 120,000 120,000 120,000 120,000 120,000 120,000 120,000 120,000 120,000 120,000 120,000 120,000 120,000 120,000 120,000 120,000 120,000 120,000 120,000 120,000 120,000 120,000 120,000 120,000 120,000 120,000 120,000 120,000 120,000 120,000 120,000 120,000 120,000 120,000 120,000 120,000 120,000 120,000 120,000 120,000 120,000 120,000 120,000 120,000 120,000 120,000 120,000 120,000 120,000 120,000 120,000 120,000 120,000 120,		•					120,554
Section FicA Taxins Section							
S2201 Relitement Contributions 90.378 93.107 105.900 105.95 105.900 105.95 105.900 105.95 105.900 105.900 105.95 105.900 105.95 105.900 105.95 105.95 105.95 105.95 105.95 105.95 105.95 105.95 105.95 105.95 105.95 105.95 105.95 105.95 105.95 105.95 105.95 105.95 105.95 105.95 105.95 105.95 105.95 105.95 105.95 105.95 105.95 105.95 105.95 105.95 105.95 105.95 105.95 105.95 105.95 105.95 105.95 105.95 105.95 105.95 105.95 105.95 105.95 105.95 105.95 105.95 105.95 105.95 105.95 105.95 105.95 105.95 105.95 105.95 105.95 105.95 105.95 105.95 105.95 105.95 105.95 105.95 105.95 105.95 105.95 105.95 105.95 105.95 105.95 105.95 105.95 105.95 105.95 105.95 105.95 105.95 105.95 105.95 105.95 105.95 105.95 105.95 105.95 105.95 105.95 105.95 105.95 105.95 105.95 105.95 105.95 105.95 105.95 105.95 105.95 105.95 105.95 105.95 105.95 105.95 105.95 105.95 105.95 105.95 105.95 105.95 105.95 105.95 105.95 105.95 105.95 105.95 105.95 105.95 105.95 105.95 105.95 105.95 105.95 105.95 105.95 105.95 105.95 105.95 105.95 105.95 105.95 105.95 105.95 105.95 105.95 105.95 105.95 105.95 105.95 105.95 105.95 105.95 105.95 105.95 105.95 105.95 105.95 105.95 105.95 105.95 105.95 105.95 105.95 105.95 105.95 105.95 105.95 105.95 105.95 105.95 105.95 105.95 105.95 105.95 105.95 105.95 105.95 105.95 105.95 105.95 105.95 105.95 105.95 105.95 105.95 105.95 105.95 105.95 105.95 105.95 105.95 105.95 105.95 105.95 105.95 105.95 105.95 105.95 105.95 105.95 105.95 105.95 105.95 105.95 105.95 105.95 105.95 105.95 105.95 105.95 105.95 105.95 105.95 105.95 105.95 105.95 105.95 105.95 105.95 105.95 105.95 105.95 105.						,	,
52301 Life & Health Insurance 276,318 234,000 270,000 270,000 52001							
S2401 Workers' Compensation				,	,		
Description						,	
PERSONNEL COSTS		·					3,499
52201 Accounting & Auditing 0 0 0 0 0 0 0 0 0 0 0 0 0 0 0 0 0 0 0 0 0 0 0 0 0 0 0 0 0 0 0 0 0 0 0 0 0 0 0 0 0 0 0 0 0 0 0 0 0 0 0 0 0 0 1,50 1,50 1,50 0 1,50 0 1,50 0 1,50 0 1,50 0 1,50 0 0 0 0 0 0 0 0 0 0 0 0 0 0 0 0 0 0 0 0 0 0 0 0 0 0 0 0 0 0 0 0 0 0 0 0 <	32301						1,869,594
52201 Accounting & Auditing 0 0 0 0 0 0 0 0 0 0 0 0 0 0 0 0 0 0 0 0 0 0 0 0 0 0 0 0 0 0 0 0 0 0 0 0 0 0 0 0 0 0 0 0 0 0 0 0 0 0 0 0 0 0 1,50 1,50 1,50 0 1,50 0 1,50 0 1,50 0 1,50 0 1,50 0 0 0 0 0 0 0 0 0 0 0 0 0 0 0 0 0 0 0 0 0 0 0 0 0 0 0 0 0 0 0 0 0 0 0 0 <	53101	Professional Services		46.046	40.000	5.000	5,000
53301 Court Reporter Services 0 0 0 0 53401 Other Contractual Services 0 0 0 0 53501 Investigations 0 0 0 0 0 53601 Persion Benefits 0 0 0 0 0 1,500 1,50 1,500 1,50 1,50 1,50 1,500 1,50 1,50 1,50 1,50 1,50 1,50 1,50 1,50 1,50 1,50 1,50 1,50 1,50 1,50 1,50 1,50 1,50 1,50 1,50 1,50 1,50 1,50 1,50 1,50 1,50 1,50 1,50 1,50 1,50 1,50 1,50 1,50 1,50 1,50 1,50 1,50 1,50 1,50 1,50 1,50 1,50 1,50 1,50 1,50 1,50 1,50 1,50 1,50 1,50 1,50 1,50 1,50 1,50 1,50 1,50 1,50 1,50 1,50 1,50				,			0
Discrimination Continuous Services 0	53301			0	0	0	0
S3801 Investigations 0	53401	·		0	0	0	0
Second Pension Benefits 0	53501			0	0	0	0
Set Communications 10,085 13,000 13,000 13,000 13,000 13,000 13,000 13,000 13,000 13,000 13,000 13,000 13,000 13,000 13,000 13,000 13,000 13,000 13,000 13,000 13,000 13,000 13,000 13,000 13,000 13,000 13,000 13,000 13,000 13,000 13,000 13,000 13,000 13,000 13,000 13,000 13,000 13,000 13,000 13,000 13,000 13,000 13,000 13,000 13,000 13,000 13,000 13,000 13,000 13,000 13,000 13,000 13,000 13,000 13,000 13,000 13,000 13,000 13,000 13,000 13,000 13,000 13,000 13,000 13,000 13,000 13,000 13,000 13,000 13,000 13,000 13,000 13,000 13,000 13,000 13,000 13,000 13,000 13,000 13,000 13,000 13,000 13,000 13,000 13,000 13,000 13,000 13,000 13,000 13,000 13,000 13,000 13,000 13,000 13,000 13,000 13,000 13,000 13,000 13,000 13,000 13,000 13,000 13,000 13,000 13,000 13,000 13,000 13,000 13,000 13,000 13,000 13,000 13,000 13,000 13,000 13,000 13,000 13,000 13,000 13,000 13,000 13,000 13,000 13,000 13,000 13,000 13,000 13,000 13,000 13,000 13,000 13,000 13,000 13,000 13,000 13,000 13,000 13,000 13,000 13,000 13,000 13,000 13,000 13,000 13,000 13,000 13,000 13,000 13,000 13,000 13,000 13,000 13,000 13,000 13,000 13,000 13,000 13,000 13,000 13,000 13,000 13,000 13,000 13,000 13,000 13,000 13,000 13,000 13,000 13,000 13,000 13,000 13,000 13,000 13,000 13,000 13,000 13,000 13,000 13,000 13,000 13,000 13,000 13,000 13,000 13,000 13,000 13,000 13,000 13,000 13,000 13,000 13,000 13,000 13,000 13,000 13,000 13,000 13,000 13,000 13,000 13,000 13,000 13,000 13,000 13,000 13,000 13,000 13,000 13,000 13,000 13,000 13,000 13,000 13,000 13,000 13,000 13,000 13,000 13,000 13,000 13,000 13,000 13,00		•		0	0	0	0
Set Communications 10,085 13,000 13,000 13,000 13,000 13,000 13,000 13,000 13,000 13,000 13,000 13,000 13,000 13,000 13,000 13,000 13,000 13,000 13,000 13,000 13,000 13,000 13,000 13,000 13,000 13,000 13,000 13,000 13,000 13,000 13,000 13,000 13,000 13,000 13,000 13,000 13,000 13,000 13,000 13,000 13,000 13,000 13,000 13,000 13,000 13,000 13,000 13,000 13,000 13,000 13,000 13,000 13,000 13,000 13,000 13,000 13,000 13,000 13,000 13,000 13,000 13,000 13,000 13,000 13,000 13,000 13,000 13,000 13,000 13,000 13,000 13,000 13,000 13,000 13,000 13,000 13,000 13,000 13,000 13,000 13,000 13,000 13,000 13,000 13,000 13,000 13,000 13,000 13,000 13,000 13,000 13,000 13,000 13,000 13,000 13,000 13,000 13,000 13,000 13,000 13,000 13,000 13,000 13,000 13,000 13,000 13,000 13,000 13,000 13,000 13,000 13,000 13,000 13,000 13,000 13,000 13,000 13,000 13,000 13,000 13,000 13,000 13,000 13,000 13,000 13,000 13,000 13,000 13,000 13,000 13,000 13,000 13,000 13,000 13,000 13,000 13,000 13,000 13,000 13,000 13,000 13,000 13,000 13,000 13,000 13,000 13,000 13,000 13,000 13,000 13,000 13,000 13,000 13,000 13,000 13,000 13,000 13,000 13,000 13,000 13,000 13,000 13,000 13,000 13,000 13,000 13,000 13,000 13,000 13,000 13,000 13,000 13,000 13,000 13,000 13,000 13,000 13,000 13,000 13,000 13,000 13,000 13,000 13,000 13,000 13,000 13,000 13,000 13,000 13,000 13,000 13,000 13,000 13,000 13,000 13,000 13,000 13,000 13,000 13,000 13,000 13,000 13,000 13,000 13,000 13,000 13,000 13,000 13,000 13,000 13,000 13,000 13,000 13,000 13,000 13,000 13,000 13,000 13,000 13,000 13,000 13,000 13,000 13,000 13,00				1,119	1,500	1,500	1,500
54201 Postage & Freight 228 250 500 5 54301 Utility Services 0 0 0 0 0 54401 Renalas & Leases 0 0 0 0 0 54501 Insurance 0 0 0 0 0 0 54701 Promotional Activities 0 1,500 1,500 1,500 1,500 1,500 1,500 1,500 1,500 1,500 1,500 1,500 1,500 1,500 1,500 1,500 1,500 1,500 1,500 1,500 1,500 1,500 1,500 1,500 1,500 1,500 1,500 1,500 1,500 1,500 2,51 5301 Nada Materials & Supplies 3,380 8,000 7,500 7,55 55301 Roda Materials & Supplies 0 0 0 0 0 0 0 0 0 0 0 0 0 0 0 0 0 0 0 <td>54101</td> <td>Communications</td> <td></td> <td></td> <td></td> <td></td> <td>13,000</td>	54101	Communications					13,000
S4301 Utility Services							500
54401 Rentals & Leases 0 0 0 54501 Insurance 0 0 0 0 54601 Repair & Maintenance Services 467,544 576,035 611,000 611,00 54701 Printing & Binding 0 200 200 22 54801 Promotional Activities 0 1,500 1,500 1,55 54901 Other Current Charges & Obligations 0 0 0 0 0 54931 Host Ordinance tems 0 0 0 0 2,56 2,500 2,50 2,50 2,50 2,50 2,50 2,50 2,50 2,50 2,50 2,50 2,50 2,50 2,50 2,50 2,50 2,50 2,50 2,50 2,50 2,50 2,50 2,50 2,50 2,50 2,50 2,50 2,50 2,50 2,50 2,50 2,50 2,50 2,50 2,50 2,50 2,50 2,50 2,50 2,50 2,50 2,50 2,50 2,50 2,50 2,50							0
S4501 Insurance							0
Sefort Repair & Maintenance Services 467,544 576,035 611,000 611,000 54701 Printing & Binding 0 200 200 200 200 200 200 200 200 200 200 200 200 200 200 200 200 200 200 200 200 200 200 200 200 200 200 200 200 200 200 200 200 200 200 200 200 200 200 200 200 200 200 200 200 200 200 200 200 200 200 200 200 200 200 200 200 200 200 200 200 200 200 200 200 200 200 200 200 200 200 200 200 200 200 200 200 200 200 200 200 200 200 200 200 200 200 200 200 200 200 200 200 200 200 200 200 200 200 200 200 200 200 200 200 200 200 200 200 200 200 200 200 200 200 200 200 200 200 200 200 200 200 200 200 200 200 200 200 200 200 200 200 200 200 200 200 200 200 200 200 200 200 200 200 200 200 200 200 200 200 200 200 200 200 200 200 200 200 200 200 200 200 200 200 200 200 200 200 200 200 200 200 200 200 200 200 200 200 200 200 200 200 200 200 200 200 200 200 200 200 200 200 200 200 200 200 200 200 200 200 200 200 200 200 200 200 200 200 200 200 200 200 200 200 200 200 200 200 200 200 200 200 200 200 200 200 200 200 200 200 200 200 200 200 200 200 200 200 200 200 200 200 200 200 200 200 200 200 200 200 200 200 200 200 200 200 200 200 200 200 200 200 200 200 200 200 200 200 200 200 200 200 200 200 200 200 200 200 200 200 200 200 200 200 200 200 200 200 200 200 200 200 200 200 200 200 200 200 200 200 200 200 200 200 200 200 200 200 200 200 200 200 200 200 200 200 200 200 200 200 200 200		Insurance					0
Princing & Binding 0	54601	Repair & Maintenance Services		467.544	576.035	611.000	611,000
54801 Promotional Activities 0 1,500 1,500 1,500 1,500 54931 Host Ordinance Items 0 0 0 0 0 0 0 0 0		·			,		200
S4901 Other Current Charges & Obligations 0	54801			0	1.500	1.500	1,500
Set Host Ordinance Items 0				0	,		0
55101 Office Supplies		0 0					0
S5201 Operating Supplies 3,380 8,000 7,500 7,510 55301 Road Materials & Supplies 0 0 0 485 441 455501 Training & Registrations 8,050 15,000 15,000 15,000 15,000 15,000 15,000 15,000 15,000 15,000 15,000 15,000 15,000 15,000 15,000 15,000 15,000 15,000 15,000 15,000 15,000 15,000 15,000 15,000 15,000 15,000 15,000 15,000 15,000 15,000 15,000 15,000 15,000 15,000 15,000 15,000 15,000 15,000 15,000 15,000 15,000 15,000 15,000 15,000 15,000 15,000 15,000 15,000 15,000 15,000 15,000 15,000 15,000 15,000 15,000 15,000 15,000 15,000 15,000 15,000 15,000 15,000 15,000 15,000 15,000 15,000 15,000 15,000 15,000 15,000 15,000 15,000 15,000 15,000 15,000 15,000 15,000 15,000 15,000 15,000 15,000 15,000 15,000 15,000 15,000 15,000 15,000 15,000 15,000 15,000 15,000 15,000 15,000 15,000 15,000 15,000 15,000 15,000 15,000 15,000 15,000 15,000 15,000 15,000 15,000 15,000 15,000 15,000 15,000 15,000 15,000 15,000 15,000 15,000 15,000 15,000 15,000 15,000 15,000 15,000 15,000 15,000 15,000 15,000 15,000 15,000 15,000 15,000 15,000 15,000 15,000 15,000 15,000 15,000 15,000 15,000 15,000 15,000 15,000 15,000 15,000 15,000 15,000 15,000 15,000 15,000 15,000 15,000 15,000 15,000 15,000 15,000 15,000 15,000 15,000 15,000 15,000 15,000 15,000 15,000 15,000 15,000 15,000 15,000 15,000 15,000 15,000 15,000 15,000 15,000 15,000 15,000 15,000 15,000 15,000 15,000 15,000 15,000 15,000 15,000 15,000 15,000 15,000 15,000 15,000 15,000 15,000 15,000 15,000 15,000 15,000 15,000 15,000 15,000 15,000 15,000 15,000 15,000 15,000 15,000 15,000 15,000 15,000 15,000 15,000 15,000 15,000 15,000 15,000 15,000	55101			1.155	2.500	2.500	2,500
55301 Road Materials & Supplies 0 0 0 0 0 0 0 0 0		• •		,		,	7,500
S5401 Books, Pubs, & Subs 458 200 485 44	55301	- · · · · · · · · · · · · · · · · ·			0		0
55501 Training & Registrations 8,050 15,000 15,000 15,00 55801 Bad Debt 0 0 0 0 0 55901 Depreciation 0 0 0 0 0 56901 Buildings 40,636 0 0 0 0 56201 Buildings 40,636 0 0 0 0 56301 Improvements Other Than Buildings 0 0 0 0 0 56401 Machinery & Equipment 29,141 0 0 0 0 0 0 0 0 0 0 0 0 0 0 0 0 0 0 0 0 0 0 0 0 0 0 0 0 0 0 0 0 0 0 0 0 0 0 0 0 0 0 0 0 0 0 0 0		• •		458	200	485	485
S5801 Bad Debt O O O O O O O O O				8.050	15.000	15.000	15,000
Depreciation				,	,	,	0
56101 Land 0 0 0 56201 Buildings 40,636 0 0 56301 Improvements Other Than Buildings 0 0 0 56401 Machinery & Equipment 29,141 0 0 56501 Construction in Progress 0 0 0 0 56801 Intangible Assets 0 0 0 0 0 CAPITAL OUTLAY 69,777 0 0 0 0 0 57101 Principal 0 0 0 0 0 0 0 57201 Interest 0 0 0 0 0 0 0 0 0 0 0 0 0 0 0 0 0 0 0 0 0 0 0 0 0 0 0 0 0 0 0 0 0 0 0 0 0 0 0 </td <td>55901</td> <td>Depreciation</td> <td></td> <td>0</td> <td>0</td> <td>0</td> <td>0</td>	55901	Depreciation		0	0	0	0
56201 Buildings 40,636 0 0 56301 Improvements Other Than Buildings 0 0 0 56401 Machinery & Equipment 29,141 0 0 56501 Construction in Progress 0 0 0 56801 Intangible Assets 0 0 0 CAPITAL OUTLAY 69,777 0 0 57101 Principal 0 0 0 57201 Interest 0 0 0 57301 Other Debt Service Costs 0 0 0 DEBT SERVICE 0 0 0 0 58101 Aids to Governmental Agencies 0 0 0 0 58201 Aids to Private Organizations 0 0 0 0 0 58301 Aids to Private Organizations 0 0 0 0 0 0 59801 Transfer S 0 0 0 0 0		OPERATING COSTS	_	538,066	658,185	658,185	658,185
Improvements Other Than Buildings	56101	Land		0	0	0	0
56401 Machinery & Equipment 29,141 0 0 56501 Construction in Progress 0 0 0 56801 Intangible Assets 0 0 0 CAPITAL OUTLAY 69,777 0 0 57101 Principal 0 0 0 57201 Interest 0 0 0 57301 Other Debt Service Costs 0 0 0 DEBT SERVICE 0 0 0 0 58101 Aids to Governmental Agencies 0 0 0 58201 Aids to Frivate Organizations 0 0 0 58301 Other Grants and Aids 0 0 0 0 Other Grants and Aids 0 0 0 59801 Transfers 0 0 0 59801 Transfers 0 0 0 59801 Transfer from Evercess 0 0 0 70	56201	Buildings		40,636	0	0	0
56501 Construction in Progress 0 0 0 56801 Intangible Assets 0 0 0 CAPITAL OUTLAY 69,777 0 0 57101 Principal 0 0 0 57201 Interest 0 0 0 57301 Other Debt Service Costs 0 0 0 DEBT SERVICE 0 0 0 0 58101 Aids to Governmental Agencies 0 0 0 0 58201 Aids to Private Organizations 0 0 0 0 58301 Other Grants and Aids 0 0 0 0 GRANTS AND AIDS 0 0 0 0 59801 Transfers 0 0 0 0 59801 Transfers 0 0 0 0 TOTAL BUDGET \$ 2,282,253 \$ 2,342,354 \$ 2,527,779 \$ 2,527,77 \$ 2,527,777 79,521 79,521 Transfer from E-911 Fun	56301	Improvements Other Than Buildings		0	0	0	0
Intangible Assets	56401	Machinery & Equipment		29,141	0	0	0
CAPITAL OUTLAY 69,777 0 0 57101 Principal 0 0 0 57201 Interest 0 0 0 57301 Other Debt Service Costs 0 0 0 DEBT SERVICE 0 0 0 0 58101 Aids to Governmental Agencies 0 0 0 0 58201 Aids to Private Organizations 0 0 0 0 0 58301 Other Grants and Aids 0 0 0 0 0 0 0 0 0 0 0 0 0 0 0 0 0 0 0 0 0 0 0 0 0 0 0 0 0 0 0 0 0 0 0 0 0 0 0 0 0 0 0 0 0 0 0 0 0 0 0 0	56501	Construction in Progress		0	0	0	0
57101 Principal 0 0 0 57201 Interest 0 0 0 57301 Other Debt Service Costs 0 0 0 DEBT SERVICE 0 0 0 0 58101 Aids to Governmental Agencies 0 0 0 0 58201 Aids to Private Organizations 0 0 0 0 0 58301 Other Grants and Aids 0 0 0 0 0 0 0 0 0 0 0 0 0 0 0 0 0 0 0 0 0 0 0 0 0 0 0 0 0 0 0 0 0 0 0 0 0 0 0 0 0 0 0 0 0 0 0 0 0 0 0 0 0 0 0 0 0 0	56801	Intangible Assets		0	0	0	0
57201 Interest 0 0 0 0 57301 Other Debt Service Costs 0 0 0 0 58101 Aids to Governmental Agencies 0 0 0 0 58201 Aids to Private Organizations 0 0 0 0 58301 Other Grants and Aids 0 0 0 0 GRANTS AND AIDS 0 0 0 0 59101 Transfers 0 0 0 0 59801 Reserves 0 0 0 0 NON-OPERATING COSTS 0 0 0 0 TOTAL BUDGET \$ 2,282,253 \$ 2,342,354 \$ 2,527,779 \$ 2,527,77 2,527,77 RESOURCES Transfer from E- Radio Communications \$ 240,574 \$ 220,000 \$ 245,000 \$ 245,000 \$ 245,000 \$ 245,000 \$ 245,000 Cellular Tower Leases 81,379 81,377 79,521 79,521 79,521 79,52 Transfer from E-911 Fund 145 658,222 658,222 658,222 658,222 658,222 658,222 658,222 658,222 658,222 658,222		CAPITAL OUTLAY		69,777	0	0	0
57301 Other Debt Service Costs DEBT SERVICE 0 0 0 0 58101 Aids to Governmental Agencies 0 0 0 0 58201 Aids to Private Organizations 0 0 0 0 58301 Other Grants and Aids GRANTS AND AIDS 0 0 0 0 59101 Transfers 0 0 0 0 0 59801 Reserves OD	57101	Principal		0	0	0	0
DEBT SERVICE 0 0 0 58101 Aids to Governmental Agencies 0 0 0 58201 Aids to Private Organizations 0 0 0 0 58301 Other Grants and Aids GRANTS AND AIDS 0 0 0 0 0 59101 Transfers 0 0 0 0 0 0 0 0 0 0 0 0 0 0 0 0 0 0 0 0 0 0 0 0 0 0 0 0 0 0 0 0 0 0 0 0 0 0 0 0 0 0 0 0 0 0 0 0 0 0 0 0 0 0 0 0 0 0 0 0 0 0 0 0 0 0 0 0 0 0 0 0	57201	Interest		0	0	0	0
58101 Aids to Governmental Agencies 0 0 0 0 58201 Aids to Private Organizations 0 0 0 0 58301 Other Grants and Aids 0 0 0 0 GRANTS AND AIDS 0 0 0 0 59101 Transfers 0 0 0 0 59801 Reserves 0 0 0 0 NON-OPERATING COSTS 0 0 0 0 TOTAL BUDGET \$ 2,282,253 \$ 2,342,354 \$ 2,527,779 \$ 2,527,779 \$ 2,527,777 RESOURCES Traffic Fines - Radio Communications \$ 240,574 \$ 220,000 \$ 245,000 \$ 245,000 \$ 245,000 \$ 245,000 \$ 245,000 Cellular Tower Leases 81,379 81,377 79,521 79,521 79,52 Transfer from E-P11 Fund 145 658,222 658,222 658,222 658,222 658,222 658,222 658,222 658,222 658,222 658,222 Transfer from Fire Services Fund 143 230,875 252,442 257,038 257,038 257,038 257,038 257,038 257,038 257,038 257,038 257,038 257,038 257,038 257,038 257,038 257,038 257,038 257,038 257,038 257,038 257,038 257,038 257,038 257,038 257,038 257,038 257,038 257,038 257,038 257,038 257,038 257,038 257,038 257,038 257,038 257,038 257,038 25	57301	Other Debt Service Costs		0	0	0	0
58201 Aids to Private Organizations 0 0 0 0 58301 Other Grants and Aids GRANTS AND AIDS 0 0 0 0 59101 Transfers 0 0 0 0 59801 Reserves 0 0 0 0 NON-OPERATING COSTS 0 0 0 0 0 TOTAL BUDGET \$ 2,282,253 \$ 2,342,354 \$ 2,527,779 \$ 2,527,779 \$ 2,527,777 RESOURCES Traffic Fines - Radio Communications \$ 240,574 \$ 220,000 \$ 245,000 \$ 245,000 \$ 245,000 \$ 245,000 \$ 245,000 \$ 245,000 \$ 245,000 \$ 245,000 \$ 245,000 \$ 245,000 \$ 245,000 \$ 245,000 \$ 245,000 \$ 245,000 \$ 245,000 \$ 245,000 \$ 245,000 \$ 245,000 \$ 245,000 \$ 245,000 \$ 245,000 \$ 245,000 \$ 245,000 \$ 245,000 \$ 245,000 \$ 245,000 \$ 245,000 \$ 245,000 \$ 245,000 \$ 245,000 \$ 245,000 \$ 245,000 \$ 245,000 \$ 245,000 \$ 245,000 \$ 245,000 \$ 245,000 \$ 245,000 \$ 245,000 \$ 245,000 \$ 245,000 \$ 245,000 \$ 245,000 \$ 245,000 \$ 245,000 \$ 245,000 \$ 245,000 \$ 245,000 \$ 245,000 \$ 245,000 \$ 245,000 \$ 245,000 \$ 245,000 \$ 245,000 \$ 245,000		DEBT SERVICE		0	0	0	0
58301 Other Grants and Aids GRANTS AND AIDS 0 0 0 59101 Transfers 0 0 0 0 59801 Reserves 0 0 0 0 NON-OPERATING COSTS 0 0 0 0 TOTAL BUDGET \$ 2,282,253 \$ 2,342,354 \$ 2,527,779 \$ 2,527,77 \$ 2,527,77 RESOURCES Traffic Fines - Radio Communications \$ 240,574 \$ 220,000 \$ 245,000 \$ 245,000 \$ 245,000 \$ 245,000 \$ 245,000 \$ 245,000 \$ 245,000 \$ 245,000 \$ 245,000 \$ 245,000 \$ 245,000 \$ 245,000 \$ 245,000 \$ 245,000 \$ 245,000 \$ 245,000 \$ 245,000 \$ 245,000 \$ 245,000 \$ 245,000 \$ 245,000 \$ 245,000 \$ 245,000 \$ 245,000 \$ 245,000 \$ 245,000 \$ 245,000 \$ 245,000 \$ 245,000 \$ 245,000 \$ 245,000 \$ 245,000 \$ 245,000 \$ 245,000 \$ 245,000 \$ 245,000 \$ 245,000 \$ 245,000 \$ 245,000 \$ 245,000 \$ 245,000 \$ 245,000 \$ 245,000 \$ 245,000 \$ 245,000 \$ 245,000 \$ 245,000 \$ 245,000 \$ 245,000 \$ 245,000 \$ 245,000 \$ 245,000 \$ 245,000 \$ 245,000 \$ 245,000 \$ 245,000 \$ 245,000 \$ 245,000 \$ 245,000 \$ 245,000 \$ 245,000 \$ 245,000 \$ 245,000 \$ 245,000 \$ 245,000 \$ 245,000 \$ 245,000 \$ 245,000 \$ 245,000 \$ 245,000 \$ 245,000 \$ 245,000 \$ 245,000 \$ 245,000 \$ 245,000 \$ 245,000 \$ 245,000 \$ 245,000 \$ 245,000 \$ 245,000 \$ 245,000 \$ 245,000 \$ 245,000 \$ 245,000 \$ 245,000 \$ 245,000 \$ 245,000 \$ 245,000 \$ 245,000 \$ 245,000 \$ 245,000 \$ 245,000 \$ 245,000 \$ 245,000 \$ 245,000 \$ 245,000 \$ 245,000 \$ 245,000 \$ 245,000 \$ 245,000 \$ 245,000 \$ 245,000 \$ 245,000 \$ 245,000 \$ 245,000 \$ 245,000 \$ 245,000 \$ 245,000 \$ 245,000 \$ 245,000 \$ 245,000 \$ 245,000 \$ 245,000 \$ 245,000 \$ 245,000 \$ 2					0	0	0
GRANTS AND AIDS 0 0 0 0 59101 Transfers	58201	Aids to Private Organizations		0	0	0	0
59101 Transfers 0 0 0 0 59801 Reserves 0 0 0 0 NON-OPERATING COSTS 0 0 0 0 TOTAL BUDGET \$ 2,282,253 \$ 2,342,354 \$ 2,527,779 \$ 2,527,77 \$ 2,527,77 RESOURCES Traffic Fines - Radio Communications \$ 240,574 \$ 220,000 \$ 245,000 \$ 245,000 \$ 245,000 \$ 245,000 \$ 245,000 \$ 245,000 \$ 245,000 \$ 245,000 \$ 245,000 \$ 245,000 \$ 245,000 \$ 245,000 \$ 245,000 \$ 245,000 \$ 245,000 \$ 245,000 \$ 245,000 \$ 245,000 \$ 245,000 \$ 245,000 \$ 245,000 \$ 245,000 \$ 245,000 \$ 245,000 \$ 245,000 \$ 245,000 \$ 245,000 \$ 245,000 \$ 245,000 \$ 245,000 \$ 245,000 \$ 245,000 \$ 245,000 \$ 245,000 \$ 245,000 \$ 245,000 \$ 245,000 \$ 245,000 \$ 245,000 \$ 245,000 \$ 245,000 \$ 245,000 \$ 245,000 \$ 245,000 \$ 245,000 \$ 245,000 \$ 245,000 \$ 245,000 \$ 245,000 \$ 245,000 \$ 245,000 \$ 245,000 \$ 245,000 \$ 245,000 \$ 245,000 \$ 245,000 \$ 245,000 \$ 245,000 \$ 245,000 \$ 245,000 \$ 245,000 \$ 245,000 \$ 245,000 \$ 245,000 \$ 245,000 \$ 245,000 \$ 245,000 \$ 245,000 \$ 245,000 \$ 245,000 \$ 245,000 \$ 245,000 \$ 245,000 \$ 245,000 \$ 245,000 \$ 245,000 \$ 245,000 \$ 245,000 \$ 245,000 \$ 245,000 \$ 245,000 \$ 245,000 \$ 245,000 \$ 245,000 \$ 245,000 \$ 245,000 \$ 245,000 \$ 245,000 \$ 245,000 \$ 245,000 \$ 245,000 \$ 245,000 \$ 245,000 \$ 245,000 \$ 245,000 \$ 245,000 \$ 245,000 \$ 245,000 \$ 245,000 \$ 245,000 \$ 245,000 \$ 245,000 \$ 245,000 \$ 245,000 \$ 245,000 \$ 245,000 \$ 245,000 \$ 245,000 \$ 245,000 \$ 245,000 \$ 245,000 \$ 245,000 \$ 245,000 \$ 245,000 \$ 245,000 \$ 245,000 \$ 245,000 \$ 245,000 \$ 245,000 \$ 245,000 \$ 245,000 \$ 245,000 \$ 245,000 \$ 245,000 \$ 245,000 \$ 245,000 \$ 245,000 \$ 245,000 \$ 245,000 \$ 245,000 \$ 245,000 \$ 245,000 \$ 245,000 \$ 245,000 \$ 245,000 \$ 245,000 \$ 245,000 \$ 245,0	58301	Other Grants and Aids		0	0	0	0
59801 Reserves NON-OPERATING COSTS 0 0 0 0 TOTAL BUDGET \$ 2,282,253 \$ 2,342,354 \$ 2,527,779 \$ 2,527,777 RESOURCES Traffic Fines - Radio Communications \$ 240,574 \$ 220,000 \$ 245,000 \$ 245,000 Cellular Tower Leases 81,379 81,377 79,521 79,52 Transfer from E-911 Fund 145 658,222 658,222 658,222 658,222 Transfer from Fire Services Fund 143 230,875 252,442 257,038 257,03 Transfer from EMS Fund 408 224,214 252,442 333,510 333,51 General Fund Revenues 846,989 877,871 954,488 954,48		GRANTS AND AIDS		0	0	0	0
NON-OPERATING COSTS 0 0 0 TOTAL BUDGET \$ 2,282,253 \$ 2,342,354 \$ 2,527,779 \$ 2,527,77 RESOURCES Traffic Fines - Radio Communications \$ 240,574 \$ 220,000 \$ 245,000 \$ 245,000 \$ 245,000 \$ 245,000 \$ 245,000 \$ 245,000 \$ 245,000 \$ 245,000 \$ 245,000 \$ 245,000 \$ 245,000 \$ 245,000 \$ 245,000 \$ 245,000 \$ 245,000 \$ 245,000 \$ 245,000 \$ 245,000 \$ 245,000 \$ 245,000 \$ 245,000 \$ 245,000 \$ 245,000 \$ 245,000 \$ 245,000 \$ 245,000 \$ 245,000 \$ 245,000 \$ 245,000 \$ 245,000 \$ 245,000 \$ 245,000 \$ 245,000 \$ 245,000 \$ 245,000 \$ 245,000 \$ 245,000 \$ 245,000 \$ 245,000 \$ 245,000 \$ 245,000 \$ 245,000 \$ 245,000 \$ 245,000 \$ 245,000 \$ 245,000 \$ 245,000 \$ 245,000 \$ 245,000 \$ 245,000 \$ 245,000 \$ 245,000 \$ 245,000 \$ 245,000 \$ 245,000 \$ 245,000 \$ 245,000 \$ 245,000 \$ 245,000 \$ 245,000 \$ 245,000 \$ 245,000 \$ 245,000 \$ 245,000 \$ 245,000 \$ 245,000 \$ 245,000 \$ 245,000 \$ 245,000 \$ 245,000 \$ 245,000 \$ 245,000 \$ 245,000 \$ 245,000 \$ 245,000 \$ 245,000 \$ 245,000 \$ 245,000 \$ 245,000 \$ 245,000 \$ 245,000 \$ 245,000 \$ 245,000 \$ 245,000 \$ 245,000 \$ 245,000 \$ 245,000 \$ 245,000 \$ 245,000 \$ 245,000 \$ 245,000 \$ 245,000 \$ 245,000 \$ 245,000 \$ 245,000 \$ 245,000 \$ 245,000 \$ 245,000 \$ 245,000 \$ 245,000 \$ 245,000 \$ 245,000 \$ 245,000 \$ 245,000 \$ 245,000 \$ 245,000 \$ 245,000 \$ 245,000 \$ 245,000 \$ 245,000 \$ 245,000 \$ 245,000 \$ 245,000 \$ 245,000 \$ 245,000 \$ 245,000 \$ 245,000 \$ 245,000 \$ 245,000 \$ 245,000 \$ 245,000 \$ 245,000 \$ 245,000 \$ 245,000 \$ 245,000 \$ 245,000 \$ 245,000 \$ 245,000 \$ 245,000 \$ 245,000 \$ 245,000 \$ 245,000 \$ 245,000 \$ 245,000 \$ 245,000 \$ 245,000 \$ 245,000 \$ 245,000 \$ 245,000 \$ 245,000 \$ 245,000 \$ 245,000 \$ 245,000 \$ 245,000 \$ 245,000 \$ 245,000 \$ 245,000 \$ 245,000 \$ 245,000 \$ 245,000 \$ 245,000 \$ 245,000 \$ 245,000 \$ 245,000 \$ 245,000 \$ 245,000 \$ 245,000 \$ 245,000 \$ 245,000 \$ 245,000 \$ 245,000 \$ 245,000 \$ 245,000 \$ 245,000 \$ 245,000 \$ 245,000 \$ 245,000 \$ 245,0	59101	Transfers		0	0	0	0
TOTAL BUDGET \$ 2,282,253 \$ 2,342,354 \$ 2,527,779 \$ 2,527,779 \$ 2,527,779 \$ 2,527,779 \$ 2,527,779 \$ 2,527,779 \$ 2,527,779 \$ 2,527,779 \$ 2,527,779 \$ 2,527,779 \$ 2,527,779 \$ 2,527,779 \$ 2,527,779 \$ 2,527,779 \$ 2,527,779 \$ 2,527,779 \$ 2,527,779 \$ 2,527,779 \$ 2,527,779 \$ 2,527,779 \$ 2,527,779 \$ 2,527,779 \$ 2,527,779 \$ 2,527,779 \$ 2,527,779 \$ 2,527,779 \$ 2,527,779 \$ 2,527,779 \$ 2,527,779 \$ 2,527,779 \$ 2,527,779 \$ 2,527,779 \$ 2,527,779 \$ 2,527,779 \$ 2,527,779 \$ 2,527,779 \$ 2,527,779 \$ 2,527,779 \$ 2,527,779 \$ 2,527,779 \$ 2,527,779 \$ 2,527,779 \$ 2,527,779 \$ 2,527,779 \$ 2,527,779 \$ 2,527,779 \$ 2,527,779 \$ 2,527,779 \$ 2,527,779 \$ 2,527,779 \$ 2,527,779 \$ 2,527,779 \$ 2,527,779 \$ 2,527,779 \$ 2,527,779 \$ 2,527,779 \$ 2,527,779 \$ 2,527,779 \$ 2,527,779 \$ 2,527,779 \$ 2,527,779 \$ 2,527,779 \$ 2,527,779 \$ 2,527,779 \$ 2,527,779 \$ 2,527,779 \$ 2,527,779 \$ 2,527,779 \$ 2,527,779 \$ 2,527,779 \$ 2,527,779 \$ 2,527,779 \$ 2,527,779 \$ 2,527,779 \$ 2,527,779 \$ 2,527,779 \$ 2,527,779 \$ 2,527,779 \$ 2,527,779 \$ 2,527,779 \$ 2,527,779 \$ 2,527,779 \$ 2,527,779 \$ 2,527,779 \$ 2,527,779 \$ 2,527,779 \$ 2,527,779 \$ 2,527,779 \$ 2,527,779 \$ 2,527,779 \$ 2,527,779 \$ 2,527,779 \$ 2,527,779 \$ 2,527,779 \$ 2,527,779 \$ 2,527,779 \$ 2,527,779 \$ 2,527,779 \$ 2,527,779 \$ 2,527,779 \$ 2,527,779 \$ 2,527,779 \$ 2,527,779 \$ 2,527,779 \$ 2,527,779 \$ 2,527,779 \$ 2,527,779 \$ 2,527,779 \$ 2,527,779 \$ 2,527,779 \$ 2,527,779 \$ 2,527,779 \$ 2,527,779 \$ 2,527,779 \$ 2,527,779 \$ 2,527,779 \$ 2,527,779 \$ 2,527,779 \$ 2,527,779 \$ 2,527,779 \$ 2,527,779 \$ 2,527,779 \$ 2,527,779 \$ 2,527,779 \$ 2,527,779 \$ 2,527,779 \$ 2,527,779 \$ 2,527,779 \$ 2,527,779 \$ 2,527,779 \$ 2,527,779 \$ 2,527,779 \$ 2,527,779 \$ 2,527,779 \$ 2,527,779 \$ 2,527,779 \$ 2,527,779 \$ 2,527,779 \$ 2,527,779 \$ 2,527,779 \$ 2,527,779 \$ 2,527,779 \$ 2,527,779 \$ 2,527,779 \$ 2,527,779 \$ 2,527,779 \$ 2,527,779 \$ 2,527,779 \$ 2,527,779 \$ 2,527,779 \$ 2,527,779 \$ 2,527,779 \$ 2,527,779 \$ 2,527,779 \$ 2,527,779 \$ 2,527,779 \$ 2,527,779 \$ 2,527,779 \$ 2,527,779 \$ 2,527,779 \$ 2,527,779 \$ 2,527,779 \$ 2,527,779 \$ 2,527,779 \$ 2,527,779 \$ 2,527,779 \$ 2,527,779 \$ 2,5	59801	Reserves		0	0	0	0
RESOURCES Traffic Fines - Radio Communications \$ 240,574 \$ 220,000 \$ 245,000 \$ 245,00 Cellular Tower Leases 81,379 81,377 79,521 79,52 79,52 79,52 79,52 79,52 79,52 79,52 79,52 79,52 79,52 79,52 79,52 79,52 79,52 79,52 79,52 79,52 79,52 79,52 79,52 79,52 79,52 79,52 79,52 79,52 79,52 79,52 79,52 79,52 79,52 79,52 79,52 79,52 79,52 79,52 79,52 79,52 79,52 79,52 79,52 79,52 79,52 79,52 79,52 79,52 79,52 79,52 79,52 79,52 79,52 79,52 79,52 79,52 79,52 79,52 79,52 79,52 79,52 79,52 79,52 79,52 79,52 79,52 79,52 79,52 79,52 79,52 79,52 79,52 79,52 79,52 79,52 79,52 79,52 79,52 79,52 79,52 79,52 79,52 79,52 79,52 79,52 79,52 <td></td> <td>NON-OPERATING COSTS</td> <td></td> <td>0</td> <td>0</td> <td>0</td> <td>0</td>		NON-OPERATING COSTS		0	0	0	0
Traffic Fines - Radio Communications \$ 240,574 \$ \$ 220,000 \$ \$ 245,000 \$ \$ 245,000 \$ Cellular Tower Leases \$ 81,379 \$ 81,377 \$ 79,521 \$ 79,52 \$ 79,52 Transfer from E-911 Fund 145 \$ 658,222 \$ 658,222 \$ 658,222 \$ 658,222 \$ 658,222 \$ 658,222 \$ 658,222 \$ 658,222 \$ 658,222 \$ 658,222 \$ 658,222 \$ 658,222 \$ 658,222 \$ 658,222 \$ 658,222 \$ 658,222 \$ 658,222 \$ 658,222 \$ 658,222 \$ 658,222 \$ 658,222 \$ 658,222 \$ 658,222 \$ 658,222 \$ 658,222 \$ 658,222 \$ 658,222 \$ 658,222 \$ 658,222 \$ 658,222 \$ 658,222 \$ 658,222 \$ 658,222 \$ 658,222 \$ 658,222 \$ 658,222 \$ 658,222 \$ 658,222 \$ 658,222 \$ 658,222 \$ 658,222 \$ 658,222 \$ 658,222 \$ 658,222 \$ 658,222 \$ 658,222 \$ 658,222 \$ 658,222 \$ 658,222 \$ 658,222 \$ 658,222 \$ 658,222 \$ 658,222 \$ 658,222 \$ 658,222 \$ 658,222 \$ 658,222 \$ 658,222 \$ 658,222 \$ 658,222 \$ 658,222 \$ 658,222 \$ 658,222 \$ 658,222 \$ 658,222 \$ 658,222 \$ 658,222 \$ 658,222 \$ 658,222 \$ 658,222 \$ 658,222 \$ 658,222 \$ 658,222 \$ 658,222 \$ 658,222 \$ 658,222 \$ 658,222 \$ 658,222 \$ 658,222 \$ 658,222 \$ 658,222 \$ 658,222 \$ 658,222 \$ 658,222 \$ 658,222 \$ 658,222 \$ 658,222 \$ 658,222 \$ 658,222 \$ 658,222 \$ 658,222 \$ 658,222 \$ 658,222 \$ 658,222 \$ 658,222 \$ 658,222 \$ 658,222 \$ 658,222 \$ 658,222 \$ 658,222 \$ 658,222 \$ 658,222 \$ 658,222 \$ 658,222 \$ 658,222 \$ 658,222 \$ 658,222 \$ 658,222 \$ 658,222 \$ 658,222 \$ 658,222 \$ 658,222 \$ 658,222 \$ 658,222 \$ 658,222 \$ 658,222 \$ 658,222 \$ 658,222 \$ 658,222 \$ 658,222 \$ 658,222 \$ 658,222 \$ 658,222 \$ 658,222 \$ 658,222 \$ 658,222 \$ 658,222 \$ 658,222 \$ 658,222 \$ 658,222 \$ 658,222 \$ 658,222 \$ 658,222 \$ 658,222 \$ 658,222 \$ 658,222 \$ 658,222 \$ 658,222 \$ 658,222 \$ 658,222 \$ 658,222 \$ 658,222 \$ 658,222 \$ 658,222 \$ 658,222 \$ 658,222 \$ 658,222 \$ 658,222 \$ 658,222 \$ 658,222 \$ 658,222 \$ 658,222 \$ 658,222 \$ 658,222 \$ 658,222 \$ 658,222 \$ 658,222 \$ 658,222 \$ 658,222 \$ 658,222 \$ 658,222 \$ 658,222 \$ 658,222 \$ 658,222 \$ 658,222 \$ 658,222 \$ 658,222 \$ 658,22		TOTAL BUDGET	\$	2,282,253 \$	2,342,354 \$	2,527,779 \$	2,527,779
Cellular Tower Leases 81,379 81,377 79,521 79,52 Transfer from E-911 Fund 145 658,222 658,222 658,222 658,222 Transfer from Fire Services Fund 143 230,875 252,442 257,038 257,03 Transfer from EMS Fund 408 224,214 252,442 333,510 333,51 General Fund Revenues 846,989 877,871 954,488 954,48		RESOURCES					
Cellular Tower Leases 81,379 81,377 79,521 79,52 Transfer from E-911 Fund 145 658,222 658,222 658,222 658,222 Transfer from Fire Services Fund 143 230,875 252,442 257,038 257,03 Transfer from EMS Fund 408 224,214 252,442 333,510 333,51 General Fund Revenues 846,989 877,871 954,488 954,48		Traffic Fines - Radio Communications	\$	240 574 \$	220,000.\$	245 000 \$	245,000
Transfer from E-911 Fund 145 658,222 658,222 658,222 658,222 658,222 658,222 658,222 658,222 658,222 658,222 658,222 658,222 658,222 658,222 658,222 658,222 658,222 658,222 658,222 658,222 658,222 658,222 658,222 658,222 658,222 658,222 658,222 658,222 658,222 658,222 658,222 658,222 658,222 658,222 658,222 658,222 658,222 658,222 658,222 658,222 658,222 658,222 658,222 658,222 658,222 658,222 658,222 658,222 658,222 658,222 658,222 658,222 658,222 658,222 658,222 658,222 658,222 658,222 658,222 658,222 658,222 658,222 658,222 658,222 658,222 658,222 658,222 658,222 658,222 658,222 658,222 658,222 658,222 658,222 658,222 658,222 658,222 658,222 658,222 658,222 658,222 658,222 658,222 658,222 658,222 658,222			Ψ				79,521
Transfer from Fire Services Fund 143 230,875 252,442 257,038 257,038 Transfer from EMS Fund 408 224,214 252,442 333,510 333,51 General Fund Revenues 846,989 877,871 954,488 954,48							658,222
Transfer from EMS Fund 408 224,214 252,442 333,510 333,51 General Fund Revenues 846,989 877,871 954,488 954,48							257,038
General Fund Revenues 846,989 877,871 954,488 954,48							333,510
							954,488
TOTAL REVENUES \$\(\frac{2,282,253}{2,342,354}\)\$\(\frac{2,342,354}{2,527,779}\)\$\(\frac{2,527,779}{2,527,77}\)\$				5.10,000	377,371	30 1, 100	00-7,700
		TOTAL REVENUES	\$	2,282.253 \$	2,342.354 \$	2,527.779 \$	2,527,779
			-		, ,	<u>, , , -</u> + _	<u> </u>

FUND: E-911 Operations Fund DEPARTMENT: Public Safety
FUNCTION: Public Safety DIVISION: Communications
ACTIVITY: Emergency/Disaster Relief COST CENTER: E-911 Communications




Account	Title		Actual FY 14-15	Adopted FY 15-16	Proposed FY 16-17	Adopted FY 16-17
51101	Executive Salaries	\$	0 \$	0 \$	0 \$	0
51201	Regular Salaries & Wages	Ψ	0	0	0	0
51301	Other Salaries & Wages		0	0	0	0
51401	Overtime		0	0	0	0
51501	Special pay		0	0	0	0
52101	FICA Taxes		0	0	0	0
52201	Retirement Contributions		0	0	0	0
52301	Life & Health Insurance		0	0	0	0
52401	Workers' Compensation		0	0	0	0
52501	Unemployment Compensation PERSONNEL COSTS		0 -	0 -	0 0	0
53101	Professional Services		0	0	0	0
53201	Accounting & Auditing		0	0	0	0
53301	Court Reporter Services		0	0	0	0
53401	Other Contractual Services		247,020	275,000	275,000	275,000
53501	Investigations		0	0	0	0
53601	Pension Benefits		0	0	0	0
54001	Travel & Per Diem		0	0	0	0
54101	Communications		286,422	230,000	230,000	230,000
54201	Postage & Freight		0	0	0	0
54301	Utility Services		0	0	0	0
54401	Rentals & Leases		0	0	0	0
54501	Insurance		0	0	0	0
54601	Repair & Maintenance Services		209,123	168,328	168,328	168,328
54701	Printing & Binding		0	0	0	0
54801	Promotional Activities		0	0	0	0
54901	Other Current Charges & Obligations		0	0	0	0
54931	Host Ordinance Items		0	0	0	0
55101	Office Supplies		1,045	1,700	1,700	1,700
55201	Operating Supplies		0	1,500	1,500	1,500
55301	Road Materials & Supplies		0	0	0	0
55401	Books, Pubs, & Subs		3,530	4,500	4,500	4,500
55501 55801	Training & Registrations Bad Debt		975 0	5,000 0	5,000 0	5,000 0
55901	Depreciation		0	0	0	0
33301	OPERATING COSTS		748,114	686,028	686,028	686,028
56101	Land		0	0	0	0
56201	Buildings		0	0	0	0
56301	Improvements Other Than Buildings		0	0	0	0
56401	Machinery & Equipment		45,865	0	0	0
56501	Construction in Progress		0	0	0	0
56601	Books, Publications & Library Materials		0	0	0	0
	CAPITAL OUTLAY		45,865	0	0	0
57101	Principal		0	0	0	0
57201	Interest		0	0	0	0
57301	Other Debt Service Costs		0	0	0	0
	DEBT SERVICE		0	0	0	0
58101	Aids to Governmental Agencies		0	0	0	0
58201	Aids to Private Organizations		0	0	0	0
58301	Other Grants and Aids		0	0	0	0
	GRANTS AND AIDS		0	0	0	0
59101 59801	Transfers		658,222	658,222	658,222	658,222
2900.1	Reserves NON-OPERATING COSTS		658,222	0 658,222	0 658,222	658,222
	TOTAL BUDGET	\$	1,452,201 \$	1,344,250 \$	1,344,250 \$	1,344,250
	RESOURCES					
	E-911 Operations Fund Revenue	\$	1,452,201 \$	1,344,250 \$	1,344,250 \$	1,344,250
	TOTAL REVENUES	\$	1,452,201 \$	1,344,250 \$	1,344,250 \$	1,344,250
					·	· · · · ·

FUND: Emergency Medical Service
FUNCTION: Public Safety
ACTIVITY: Ambulance/Rescue Services

DEPARTMENT: Public Safety
DIVISION: Emergency Medical Services
COST CENTER: Operations



Account	Title		Actual FY 14-15	Adopted FY 15-16	Proposed FY 16-17	Adopted FY 16-17
51101	Executive Salaries	\$	0\$	0 \$	0 \$	0
51201	Regular Salaries & Wages		3,653,242	4,051,817	4,163,731	4,170,303
51301	Other Salaries & Wages		513,934	797,021	774,900	774,900
51401	Overtime		831,812	787,000	787,000	787,000
51501	Special pay		0	64,800	58,500	57,000
52101	FICA Taxes		365,856	436,094	442,486	442,874
52201 52301	Retirement Contributions		5,039,164	1,210,861	1,250,583	1,251,727
52301 52401	Life & Health Insurance Workers' Compensation		985,740 288.054	1,000,620 292,682	1,041,120 315,339	1,041,120 315,637
52501	Unemployment Compensation		200,054	292,002	0	0
52601	OPEB-Other Post Emp Benefits		35,661	0	0	0
02001	PERSONNEL COSTS	_	11,713,463	8,640,895	8,833,659	8,840,561
53101	Professional Services		(20)	0	0	0
53201	Accounting & Auditing		Ó	0	0	0
53301	Court Reporter Services		0	0	0	0
53401	Other Contractual Services		128,883	96,000	150,000	150,000
53501	Investigations		0	0	0	0
53601	Pension Benefits		0	0	0	0
54001	Travel & Per Diem		19,387	9,500	12,000	12,000
54101	Communications		53,025	52,000	55,000	55,000
54201	Postage & Freight		2,341	2,000	3,000	3,000
54301	Utility Services		16,998	17,000	17,000	17,000
54401	Rentals & Leases		19,990	12,000	15,000	15,000
54501	Insurance		138,944	145,868	169,499	169,499
54601	Repair & Maintenance Services		608,185	575,000	600,000	600,000
54701	Printing & Binding		3,711	5,000	5,000	5,000
54801 54901	Promotional Activities		1,601	1,000	3,000 500,000	3,000 500.000
54901	Other Current Charges & Obligations Host Ordinance Items		417,678 747	498,662 0	0	500,000
55101	Office Supplies		9,097	8,000	10,000	10,000
55201	Operating Supplies		857,589	950,000	950,000	950,000
55301	Road Materials & Supplies		007,500	0	0	0
55401	Books, Publications, Subscriptions & Memberships		2,520	5,000	8,000	8,000
55501	Training & Registration		27,750	20,000	75,000	75,000
55801	Bad Debt		0	0	0	0
55901	Depreciation		923,795	900,603	923,795	923,795
	OPERATING COSTS		3,232,218	3,297,633	3,496,294	3,496,294
56101	Land		0	0	0	0
56201	Buildings		0	0	0	0
56301	Improvements Other Than Buildings		0	0	0	0
56401	Machinery & Equipment		0	0	65,000	65,000
56501	Construction in Progress		0	0	0	0
56601	Books, Publications & Library Materials		0	0	0	0
	CAPITAL OUTLAY		0	0	65,000	65,000
57101	Principal		0	0	0	0
57201	Interest		0	0	0	0
57301	Other Debt Service Costs		0	0	0	0
	DEBT SERVICE		0	0	0	0
58101	Aids to Governmental Agencies		0	0	0	0
58201	Aids to Private Organizations		0	0	0	0
58301	Other Grants and Aids		0	0	0	0
	GRANTS AND AIDS		0	0	0	0
59101	Transfers		246,756	252,442	333,510	333,510
59801	Reserves		0	0	0	0
	NON-OPERATING COSTS	_	246,756	252,442	333,510	333,510
		¢		,	12,728,463 \$	
	TOTAL BUDGET	\$	<u>15,192,437</u> \$	12,190,970 \$	12,120,403	12,735,365
	RESOURCES					
	EMS Fund Revenues	\$	15,192,437 \$	12,190,970 \$	12,728,463 \$	12,735,365
	TOTAL REVENUES	<u> </u>	15,192,437 \$	12,190,970 \$	12,728,463 \$	12,735,365
	TOTAL REVENUES	Ψ	10,182,431 \$	12,130,370 \$	12,120,403	12,130,305





Account	Title		Actual FY 14-15	Adopted FY 15-16	Proposed FY 16-17	Adopted FY 16-17
51101	Executive Salaries	\$	0 \$	0\$	0 \$	0
51201	Regular Salaries & Wages	Ψ	367,773	355,586	341,314	341,314
51301	Other Salaries & Wages		0	0	0	0
51401	Overtime		3,660	2,000	2,000	2,000
51501	Special pay		0	0	0	0
52101	FICA Taxes		26,887	27,354	26,264	26,264
52201	Retirement Contributions		27,983	28,397	28,256	28,256
52301	Life & Health Insurance		97,903	99,000	99,000	99,000
52401	Workers' Compensation		906	896	868	868
52501	Unemployment Compensation PERSONNEL COSTS		<u>0</u> 525,112	513,233	497,702	497,702
53101	Professional Services		0	0	0	0
53201	Accounting & Auditing		0	0	5,000	5,000
53301	Court Reporter Services		0	0	0	0
53401	Other Contractual Services		71,604	82,000	82,000	82,000
53501	Investigations		0	0	0	0
53601	Pension Benefits		0	0	0	0
54001	Travel & Per Diem		4,120	6,000	6,000	6,000
54101	Communications		0	0	0	0
54201	Postage & Freight		27,299	35,000	33,000	33,000
54301 54401	Utility Services		0	0	0	0
54401 54501	Rentals & Leases Insurance		9,060 0	9,500 0	9,500 0	9,500 0
54601	Repair & Maintenance Services		13,668	26,970	34,470	34.470
54701	Printing & Binding		1,204	3,500	2,000	2,000
54801	Promotional Activities		0	0,500	2,000	2,000
54901	Other Current Charges & Obligations		22.096	23,000	20,000	20,000
54931	Host Ordinance Items		0	0	0	0
55101	Office Supplies		7,915	7,500	7,500	7,500
55201	Operating Supplies		1,020	5,000	24,200	24,200
55301	Road Materials & Supplies		0	0	0	0
55401	Books, Publications, Subscriptions & Memberships		15,349	2,500	15,000	15,000
55501	Training & Registration		5,284	5,500	7,000	7,000
55801	Bad Debt		0	6,000,000	6,000,000	6,000,000
55901	Depreciation		0	0	0	0
	OPERATING COSTS		178,620	6,206,470	6,245,670	6,245,670
56101	Land		0	0	0	0
56201	Buildings		0	0	0	0
56301	Improvements Other Than Buildings		0	0	0	0
56401	Machinery & Equipment		0	0	0	0
56501	Construction in Progress		0	0	0	0
56601	Books, Publications & Library Materials		0	0	0	0
	CAPITAL OUTLAY		0	0	0	0
57101	Principal		0	0	0	0
57201	Interest		0	0	0	0
57301	Other Debt Service Costs		0	0	0	0
	DEBT SERVICE		0	0	0	0
58101	Aids to Governmental Agencies		0	0	0	0
	<u> </u>		0 0	0	0 0	0
58201 58301	Aids to Private Organizations Other Grants and Aids		0	0	0	0
30301	GRANTS AND AIDS	_		0		0
59101	Transfers		0	0	0	0
59801	Reserves		0	0	0	0
	NON-OPERATING COSTS		0	0	0	0
	TOTAL BUDGET	\$	703,732 \$	6,719,703\$	6,743,372 \$	6,743,372
	RESOURCES					
	EMS Fund Revenues	\$	703,732 \$	6,719,703\$	6,743,372 \$	6,743,372
	TOTAL REVENUES	\$	703,732 \$	6,719,703\$	6,743,372 \$	6,743,372
	-		<u> </u>	, <u>, ,, ,, ,, , , , , , , , , , , , , ,</u>	, -,-: <u>-</u> ,	, -,

FUND: General Fund DEPARTMENT: Public Safety
FUNCTION: Public Safety DIVISION: Business Operations
ACTIVITY: Emergency/Disaster Relief COST CENTER: Business Operations



Account	Title		Actual FY 14-15	Adopted FY 15-16	Proposed FY 16-17	Adopted FY 16-17
51101	Executive Salaries	\$	0\$	0 \$	0 \$	0
51201	Regular Salaries & Wages		70,226	49,345	49,248	49,248
51301	Other Salaries & Wages		0	0	0	0
51401	Overtime		0	0	0	0
51501 52101	Special pay FICA Taxes		0 5,270	0 3,775	0 3,767	0 3,767
52101	Retirement Contributions		4,626	3,582	3,704	3,707
52301	Life & Health Insurance		4,040	8,820	8,820	8,820
52401	Workers' Compensation		176	123	125	125
52501	Unemployment Compensation		0	0	0	0
	PERSONNEL COSTS		84,338	65,645	65,664	65,664
53101	Professional Services		0	0	0	0
53201	Accounting & Auditing		0	0	0	0
53301	Court Reporter Services		0	0	0	0
53401	Other Contractual Services		0	0	0	0
53501	Investigations		0	0	0	0
53601 54001	Pension Benefits Travel & Per Diem		0 0	0 0	0	0
54101	Communications		0	0	0	0
54201	Postage & Freight		0	0	0	0
54301	Utility Services		0	0	0	0
54401	Rentals & Leases		0	0	0	0
54501	Insurance		0	0	0	0
54601	Repair & Maintenance Services		0	0	0	0
54701	Printing & Binding		0	0	0	0
54801	Promotional Activities		0	0	0	0
54901	Other Current Charges & Obligations		0	0	0	0
54931	Host Ordinance Items		0	0	0	0
55101 55201	Office Supplies Operating Supplies		0	0 0	0	0 0
55301	Road Materials & Supplies		0	0	0	0
55401	Books, Pubs, & Subs		0	0	0	0
55501	Training & Registrations		0	0	0	0
55801	Bad Debt		0	0	0	0
55901	Depreciation		0	0	0	0
	OPERATING COSTS		0	0	0	0
56101	Land		0	0	0	0
56201	Buildings		0	0	0	0
56301	Improvements Other Than Buildings		0	0	0	0
56401	Machinery & Equipment		0	0	0	0
56501	Construction in Progress		0	0	0	0
56601	Books, Publications & Library Materials	_	0			0
	CAPITAL OUTLAY		0	0	0	0
57101	Principal		0	0	0	0
57201	Interest		0	0	0	0
57301	Other Debt Service Costs	_	0	0	0	0
	DEBT SERVICE		0	0	0	0
58101	Aids to Governmental Agencies		0	0	0	0
58201	Aids to Private Organizations		0	0	0	0
58301	Other Grants and Aids	_	0	0	0	0
	GRANTS AND AIDS		0	0	0	0
59101	Transfers		0	0	0	0
59801	Reserves	_	0	0	0	0
	NON-OPERATING COSTS		0	0	0	0
	TOTAL BUDGET	\$_	84,338 \$	65,645 \$	65,664 \$	65,664
	RESOURCES					
	General Fund Revenues Transfer from Fire Services Fund	\$	84,338 \$ 0	65,645 \$ 0	65,664 \$ 0	65,664 0
		. —				
	TOTAL REVENUES	\$ <u></u>	84,338 \$	65,645	65,664 \$	65,664

FUND: General

FUNCTION: Public Safety
ACTIVITY: Emergency/Disaster Relief

DEPARTMENT: Public Safety DIVISION: Santa Rosa Island

COST CENTER: Santa Rosa Island Public Safety



Account	Title	ctual 14-15	Adopted FY 15-16	Proposed FY 16-17	Adopted FY 16-17
51101	Executive Salaries	\$ 0 \$	0 \$	0 \$	0
51201	Regular Salaries & Wages	0	92,980	145,469	145,469
51301	Other Salaries & Wages	0	687,736	687,736	687,736
51401	Overtime	0	0	0	0
51501	Special pay	0	0	0	0
52101	FICA Taxes	0	59,725	63,740	63,740
52201	Retirement Contributions	0	20,493	10,939	10,939
52301	Life & Health Insurance	0	18,000	27,000	27,000
52401	Workers' Compensation	0	41,559	40,237	40,237
52501	Unemployment Compensation PERSONNEL COSTS	 0 0	920,493	975,121	975,121
53101	Professional Services	0	0	0	0
53201	Accounting & Auditing	0	0	0	0
53301	Court Reporter Services	0	0	0	0
53401	Other Contractual Services	0	7,120	2,500	2,500
53501	Investigations	0	0	0	0
53601	Pension Benefits	0	0	0	0
54001	Travel & Per Diem	0	3,000	1,500	1,500
54101	Communications	0	0	0	0
54201	Postage & Freight	0	0	0	0
54301	Utility Services	0	8,472	32,892	32,892
54401	Rentals & Leases	0	13,095	0	0
54501	Insurance	0	0	0	0
54601	Repair & Maintenance Services	0	17,860	22,480	22,480
54701	Printing & Binding	0	6,000	6,000	6,000
54801	Promotional Activities	0	0	0	0
54901	Other Current Charges & Obligations	0	0	0	0
54931	Host Ordinance Items	0	0	0	0
55101	Office Supplies	0	0	0	0
55201	Operating Supplies	0	55,800	57,300	57,300
55301	Road Materials & Supplies	0	0	0	0
55401	Books, Pubs, & Subs	0	0	0	0
55501	Training & Registrations	0	0	0	0
55801	Bad Debt	0	0	0	0
55901	Depreciation	 0	0	0	0
	OPERATING COSTS	0	111,347	122,672	122,672
56101	Land	0	0	0	0
56201	Buildings	0	0	0	0
56301	Improvements Other Than Buildings	0	0	0	0
56401	Machinery & Equipment	0	0	0	0
56501	Construction in Progress	0	0	0	0
56601	Books, Publications & Library Materials	 0	0	0	0
	CAPITAL OUTLAY	0	0	0	0
57101	Principal	0	0	0	0
57201	Interest	0	0	0	0
57301	Other Debt Service Costs	 0	0	0	0
	DEBT SERVICE	0	0	0	0
58101	Aids to Governmental Agencies	0	0	0	0
58201	Aids to Private Organizations	0	0	0	0
58301	Other Grants and Aids	 0	0	0	0
	GRANTS AND AIDS	0	0	0	0
59101	Transfers	0	0	0	0
59801	Reserves	0	0	0	0
	NON-OPERATING COSTS	 0	0	0	0
	TOTAL BUDGET	\$ 0 \$	1,031,840 \$	1,097,793 \$	1,097,793
	RESOURCES				
	General Fund Revenues	\$ 0 \$	1,031,840 \$	1,097,793 \$	1,097,793
	TOTAL REVENUES	\$ 0 \$	1,031,840 \$	1,097,793 \$	1,097,793

FUND: Fire Protection Fund DEPARTMENT: Public Safety
FUNCTION: Public Safety DIVISION: Fire Services
ACTIVITY: Fire Control COST CENTER: Fire Department Paid



ST301 Other Salaries & Wages Value ST500 ST5	Account	Title	_	Actual FY 14-15	Adopted FY 15-16	Proposed FY 16-17	Adopted FY 16-17
S1201 Regular Salaries & Wages 4,071,656 5,645,453 6,665,631 6,665,631 6,1007 6,0007 6,0007 6,0007 6,0007 6,0007 6,0007 6,0007 6,0007 6,0007 6,0007 6,0007 6,0007 6,0007 6,0007 6,0007 6,0007 6,0007 6,0007 6,0007 6,0007 6,0007 6,0007 6,0007 6,0007 6,0007 6,0007 6,0007 6,0007 6,0007 6,0007 6,0007 6,0007 6,0007 6,0007 6,0007 6,0007 6,0007 6,0007 6,0007 6,0007 6,0007 6,0007 6,0007 6,0007 6,0007 6,0007 6,0007 6,0007 6,0007 6,0007 6,0007 6,0007 6,0007 6,0007 6,0007 6,0007 6,0007 6,0007 6,0007 6,0007 6,0007 6,0007 6,0007 6,0007 6,0007 6,0007 6,0007 6,0007 6,0007 6,0007 6,0007 6,0007 6,0007 6,0007 6,0007 6,0007 6,0007 6,0007 6,0007 6,0007 6,0007 6,0007 6,0007 6,0007 6,0007 6,0007 6,0007 6,0007 6,0007 6,0007 6,0007 6,0007 6,0007 6,0007 6,0007 6,0007 6,0007 6,0007 6,0007 6,0007 6,0007 6,0007 6,0007 6,0007 6,0007 6,0007 6,0007 6,0007 6,0007 6,0007 6,0007 6,0007 6,0007 6,0007 6,0007 6,0007 6,0007 6,0007 6,0007 6,0007 6,0007 6,0007 6,0007 6,0007 6,0007 6,0007 6,0007 6,0007 6,0007 6,0007 6,0007 6,0007 6,0007 6,0007 6,0007 6,0007 6,0007 6,0007 6,0007 6,0007 6,0007 6,0007 6,0007 6,0007 6,0007 6,0007 6,0007 6,0007 6,0007 6,0007 6,0007 6,0007 6,0007 6,0007 6,0007 6,0007 6,0007 6,0007 6,0007 6,0007 6,0007 6,0007 6,0007 6,0007 6,0007 6,0007 6,0007 6,0007 6,0007 6,0007 6,0007 6,0007 6,0007 6,0007 6,0007 6,0007 6,0007 6,0007 6,0007 6,0007 6,0007 6,0007 6,0007 6,0007 6,0007 6,0007 6,0007 6,0007 6,0007 6,0007 6,0007 6,0007 6,0007 6,0007 6,0007 6,0007 6,0007 6,0007 6,0007 6,0007 6,0007 6,0007 6,0007 6,0007 6,0007 6,0007 6,0007 6,0007 6,0007 6,0007 6,0007 6,0007 6,0007 6,0007 6,0007 6,0007 6,0007							
51301 Other Salaries & Wages Value			\$	- •		·	0
S1302 Other Salaries & Wages-Volunter FF 305,550 500,000 650,000 650,000 650,000 650,000 650,000 650,000 650,000 650,000 650,000 650,000 650,000 650,000 650,000 650,000 650,000 650,000 650,000 650,000 650,000 650,000 650,000 650,000 650,000 650,000 650,000 650,000 650,000 650,000 650,000 650,000 650,000 650,000 650,000 650,000 650,000 650,000 650,000 650,000 650,000 650,000 650,000 650,000 650,000 650,000 650,000 650,000 650,000 650,000 650,000 650,000 650,000 650,000 650,000 650,000 650,000 650,000 650,000 650,000 650,000 650,000 650,000 650,000 650,000 650,000 650,000 650,000 650,000 650,000 650,000 650,000 650,000 650,000 650,000 650,000 650,000 650,000 650,000 650,000 650,000 650,000 650,000 650,000 650,000 650,000 650,000 650,000 650,000 650,000 650,000 650,000 650,000 650,000 650,000 650,000 650,000 650,000 650,000 650,000 650,000 650,000 650,000 650,000 650,000 650,000 650,000 650,000 650,000 650,000 650,000 650,000 650,000 650,000 650,000 650,000 650,000 650,000 650,000 650,000 650,000 650,000 650,000 650,000 650,000 650,000 650,000 650,000 650,000 650,000 650,000 650,000 650,000 650,000 650,000 650,000 650,000 650,000 650,000 650,000 650,000 650,000 650,000 650,000 650,000 650,000 650,000 650,000 650,000 650,000 650,000 650,000 650,000 650,000 650,000 650,000 650,000 650,000 650,000 650,000 650,000 650,000 650,000 650,000 650,000 650,000 650,000 650,000 650,000 650,000 650,000 650,000 650,000 650,000 650,000 650,000 650,000 650,000 650,000 650,000 650,000 650,000 650,000 650,000 650,000 650,000 650,000 650,000 650,000 650,000 650,000 650,000 650,000 650,000 650,000 650,000 650,000 650,000 650,000 650,000				,- ,			6,665,631
Station							375,248
Special pay		S				,	650,000
Section FICA Taxes 438,893 550,533 680,032 680,032 680,032 680,032 680,032 680,032 680,032 680,032 680,032 680,032 680,032 680,032 680,032 680,032 680,032 680,032 680,032 680,032 680,032 680,032 680,032 680,032 680,032 680,032 680,032 680,032 680,032 680,032 680,032 680,032 680,032 680,032 680,032 680,032 680,032 680,032 680,032 680,032 680,032 680,032 680,032 680,032 680,032 680,032 680,032 680,032 680,032 680,032 680,032 680,032 680,032 680,032 680,032 680,032 680,032 680,032 680,032 680,032 680,032 680,032 680,032 680,032 680,032 680,032 680,032 680,032 680,032 680,032 680,032 680,032 680,032 680,032 680,032 680,032 680,032 680,032 680,032 680,032 680,032 680,032 680,032 680,032 680,032 680,032 680,032 680,032 680,032 680,032 680,032 680,032 680,032 680,032 680,032 680,032 680,032 680,032 680,032 680,032 680,032 680,032 680,032 680,032 680,032 680,032 680,032 680,032 680,032 680,032 680,032 680,032 680,032 680,032 680,032 680,032 680,032 680,032 680,032 680,032 680,032 680,032 680,032 680,032 680,032 680,032 680,032 680,032 680,032 680,032 680,032 680,032 680,032 680,032 680,032 680,032 680,032 680,032 680,032 680,032 680,032 680,032 680,032 680,032 680,032 680,032 680,032 680,032 680,032 680,032 680,032 680,032 680,032 680,032 680,032 680,032 680,032 680,032 680,032 680,032 680,032 680,032 680,032 680,032 680,032 680,032 680,032 680,032 680,032 680,032 680,032 680,032 680,032 680,032 680,032 680,032 680,032 680,032 680,032 680,032 680,032 680,032 680,032 680,032 680,032 680,032 680,032 680,032 680,032 680,032 680,032 680,032 680,032 680,032 680,032 680,032 680,032 680,032 680,032 680,032 680,032 680,032 6							758,664
Se2201 Retirement Contributions 999,881 1,552,714 1,914,25 1,914,25 1,914,25 1,914,25 1,914,25 1,914,25 1,914,25 1,914,25 1,914,25 1,914,25 1,914,25 1,914,25 1,914,25 1,914,25 1,914,25 1,914,25 1,914,25 1,914,25 1,914,25 1,914,25 1,914,25 1,914,25 1,914,25 1,914,25 1,914,25 1,914,25 1,914,25 1,914,25 1,914,25 1,914,25 1,914,25 1,914,25 1,914,25 1,914,25 1,914,25 1,914,25 1,914,25 1,914,25 1,914,25 1,914,25 1,914,25 1,914,25 1,914,25 1,914,25 1,914,25 1,914,25 1,914,25 1,914,25 1,914,25 1,914,25 1,914,25 1,914,25 1,914,25 1,914,25 1,914,25 1,914,25 1,914,25 1,914,25 1,914,25 1,914,25 1,914,25 1,914,25 1,914,25 1,914,25 1,914,25 1,914,25 1,914,25 1,914,25 1,914,25 1,914,25 1,914,25 1,914,25 1,914,25 1,914,25 1,914,25 1,914,25 1,914,25 1,914,25 1,914,25 1,914,25 1,914,25 1,914,25 1,914,25 1,914,25 1,914,25 1,914,25 1,914,25 1,914,25 1,914,25 1,914,25 1,914,25 1,914,25 1,914,25 1,914,25 1,914,25 1,914,25 1,914,25 1,914,25 1,914,25 1,914,25 1,914,25 1,914,25 1,914,25 1,914,25 1,914,25 1,914,25 1,914,25 1,914,25 1,914,25 1,914,25 1,914,25 1,914,25 1,914,25 1,914,25 1,914,25 1,914,25 1,914,25 1,914,25 1,914,25 1,914,25 1,914,25 1,914,25 1,914,25 1,914,25 1,914,25 1,914,25 1,914,25 1,914,25 1,914,25 1,914,25 1,914,25 1,914,25 1,914,25 1,914,25 1,914,25 1,914,25 1,914,25 1,914,25 1,914,25 1,914,25 1,914,25 1,914,25 1,914,25 1,914,25 1,914,25 1,914,25 1,914,25 1,914,25 1,914,25 1,914,25 1,914,25 1,914,25 1,914,25 1,914,25 1,914,25 1,914,25 1,914,25 1,914,25 1,914,25 1,914,25 1,914,25 1,914,25 1,914,25 1,914,25 1,914,25 1,914,25 1,914,25 1,914,25 1,914,25 1,914,25 1,914,25 1,914,25 1,914,25 1,914,25 1,914,25 1,914,25 1,914,25 1,914,25 1,914,25 1,914,25 1,914,				22,590	136,560	178,200	178,200
1.14	52101	FICA Taxes		483,693	550,533	660,032	660,032
Sezent	52201	Retirement Contributions		999,861	1,552,714	1,914,251	1,914,251
Description	52301	Life & Health Insurance		1,146,562	1,177,560	1,393,560	1,393,560
PERSONNEL COSTS 8.479,048 10,850,061 13,100,609 13,100,609 13,100,609 13,100,609 13,100,609 13,100,609 13,100,609 13,100,609 13,100,609 13,100,609 13,100,609 13,100,609 13,100,609 13,100,609 13,100,609 13,100,609 13,100,609 13,100,609 13,100,609 13,100,609 13,100,609 13,100,609 13,100,609 13,100,609 13,100,609 13,100,609 13,100,609 13,100,609 13,100,609 13,100,609 13,100,609 13,100,609 13,100,609 13,100,609 13,100,609 13,100,609 13,100,609 13,100,609 13,100,609 13,100,609 13,100,609 13,100,609 13,100,609 13,100,609 13,100,609 13,100,609 13,100,609 13,100,609 13,100,609 13,100,609 13,100,609 13,100,609 13,100,609 13,100,609 13,100,609 13,100,609 13,100,609 13,100,609 13,100,609 13,100,609 13,100,609 13,100,609 13,100,609 13,100,609 13,100,609 13,100,609 13,100,609 13,100,609 13,100,609 13,100,609 13,100,609 13,100,609 13,100,609 13,100,609 13,100,609 13,100,609 13,100,609 13,100,609 13,100,609 13,100,609 13,100,609 13,100,609 13,100,609 13,100,609 13,100,609 13,100,609 13,100,609 13,100,609 13,100,609 13,100,609 13,100,609 13,100,609 13,100,609 13,100,609 13,100,609 13,100,609 13,100,609 13,100,609 13,100,609 13,100,609 13,100,609 10,000 10,000 10,000 10,000 10,000 10,000 10,000 10,000 10,000 10,000 10,000 10,000 10,000 10,000 10,000 10,000 10,000 10,000 10,000 10,000 10,000 10,000 10,000 10,000 10,000 10,000 10,000 10,000 10,000 10,000 10,000 10,000 10,000 10,000 10,000 10,000 10,000 10,000 10,000 10,000 10,000 10,000 10,000 10,000 10,000 10,000 10,000 10,000 10,000 10,000 10,000 10,000 10,000 10,000 10,000 10,000 10,000 10,000 10,000 10,000 10,000 10,000 10,000 10,000 10,000 10,000 10,000 10,000 10,000 10,000 10,000 10,000 10,000 10,000 10,000 10,000 10,000 10,000 10,000 10,000 10,000 10,000 10,000 10,000 10,000 10,000 10,000 10,000 10,000 10,000 10,000 10,000 10,000 10,000 10,000 10,000 10,000 10,000 10,000 10,000 10,000 10,000 10,000 10,000 10,000 10,000 10,000 10,000 10,000 10,000 10,000 10,000 10,000 10,000 10,000 10,000 10,000 10,000 10,000 10,000 10,000 10,000 10,000 10,000 10,000 10,000 10,000 10,000 1	52401	Workers' Compensation		286,387	372,785	505,023	505,023
Professional Services 76,734	52501	Unemployment Compensation		0	0	0	0
53201		PERSONNEL COSTS		8,479,048	10,850,061	13,100,609	13,100,609
53301 Court Reporter Services 0 0 0 0 53402 Other Contractual Services 10,521 35,000 20,000 20,00 53501 Investigations 0 0 0 0 53601 Pension Benefits 0 0 0 0 54001 Travel & Per Dism 12,081 20,000 20,000 20,00 54101 Communications 130,230 115,000 131,000 131,00 54201 Postage & Freight 1,373 3,000 20,000 260,00 54301 Utility Services 259,542 230,000 200,000 260,00 54401 Rentals & Lesses 14,622 15,000 17,000 17,000 17,000 17,000 17,000 17,000 17,000 17,000 17,000 17,000 17,000 17,000 17,000 17,000 17,000 17,000 17,000 17,000 17,000 17,000 17,000 17,000 17,000 17,000 17,000 17,000 17,000 17,000 17,000 13,000 13,000	53101	Professional Services		76,734	114,831	30,000	30,000
Saduration	53201	Accounting & Auditing		0	0	0	0
Sa3422	53301	Court Reporter Services		0	0	0	0
Investigations	53401	Other Contractual Services		10,521	35,000	20,000	20,000
Sabot	53422	Volunteer Fire Stipends		135,150	0	0	0
S4001 Travel & Per Diem	53501	Investigations		0	0	0	0
Section 12.081 20.000 20.000 20.000 20.000 20.000 20.000 20.000 20.000 20.000 20.000 20.000 20.000 20.000 20.000 20.000 20.000 20.000 20.000 20.000 20.000 20.000 20.000 20.000 20.000 20.000 20.000 20.000 20.000 20.000 20.000 20.000 20.000 20.000 20.000 20.000 20.000 20.000 20.000 20.000 20.000 20.000 20.000 20.000 20.000 20.000 20.000 20.000 20.000 20.000 20.000 20.000 20.000 20.000 20.000 20.000 20.000 20.000 20.000 20.000 20.000 20.000 20.000 20.000 20.000 20.000 20.000 20.000 20.000 20.000 20.000 20.000 20.000 20.000 20.000 20.000 20.000 20.000 20.000 20.000 20.000 20.000 20.000 20.000 20.000 20.000 20.000 20.000 20.000 20.000 20.000 20.000 20.000 20.000 20.000 20.000 20.000 20.000 20.000 20.000 20.000 20.000 20.000 20.000 20.000 20.000 20.000 20.000 20.000 20.000 20.000 20.000 20.000 20.000 20.000 20.000 20.000 20.000 20.000 20.000 20.000 20.000 20.000 20.000 20.000 20.000 20.000 20.000 20.000 20.000 20.000 20.000 20.000 20.000 20.000 20.000 20.000 20.000 20.000 20.000 20.000 20.000 20.000 20.000 20.000 20.000 20.000 20.000 20.000 20.000 20.000 20.000 20.000 20.000 20.000 20.000 20.000 20.000 20.000 20.000 20.000 20.000 20.000 20.000 20.000 20.000 20.000 20.000 20.000 20.000 20.000 20.000 20.000 20.000 20.000 20.000 20.000 20.000 20.000 20.000 20.000 20.000 20.000 20.000 20.000 20.000 20.000 20.000 20.000 20.000 20.0000 20.0000 20.0000 20.0000 20.0000 20.0000 20.0000 20.0000 20.0000 20.0000 20.0000 20.0000 20.0000 20.0000 20.0000 20.0000 20.0000 20.0000 20.0000 20.00000 20.00000 20.00000 20.0000000000	53601	Pension Benefits		0	0	0	0
S4101 Communications 130,230 115,000 131,000 2,000 2,000 2,000 2,000 2,000 2,000 2,000 2,000 2,000 2,000 2,000 2,000 2,000 2,000 2,000 2,000 2,000 2,000 2,000 2,000 2,000 2,000 2,000 2,000 2,000 2,000 2,000 2,000 2,000 2,000 2,000 2,000 2,000 2,000 2,000 2,000 2,000 2,000 2,000 2,000 2,000 2,000 2,000 2,000 2,000 2,000 2,000 2,000 2,000 2,000 2,000 2,000 2,000 2,000 2,000 2,000 2,000 2,000 2,000 2,000 2,000 2,000 2,000 2,000 2,000 2,000 2,000 2,000 2,000 2,000 2,000 2,000 2,000 2,000 2,000 2,000 2,000 2,000 2,000 2,000 2,000 2,000 2,000 2,000 2,000 2,000 2,000 2,000 2,000 2,000 2,000 2,000 2,000 2,000 2,000 2,000 2,000 2,000 2,000 2,000 2,000 2,000 2,000 2,000 2,000 2,000 2,000 2,000 2,000 2,000 2,000 2,000 2,000 2,000 2,000 2,000 2,000 2,000 2,000 2,000 2,000 2,000 2,000 2,000 2,000 2,000 2,000 2,000 2,000 2,000 2,000 2,000 2,000 2,000 2,000 2,000 2,000 2,000 2,000 2,000 2,000 2,000 2,000 2,000 2,000 2,000 2,000 2,000 2,000 2,000 2,000 2,000 2,000 2,000 2,000 2,000 2,000 2,000 2,000 2,000 2,000 2,000 2,000 2,000 2,000 2,000 2,000 2,000 2,000 2,000 2,000 2,000 2,000 2,000 2,000 2,000 2,000 2,000 2,000 2,000 2,000 2,000 2,000 2,000 2,000 2,000 2,000 2,000 2,000 2,000 2,000 2,000 2,000 2,000 2,000 2,000 2,000 2,000 2,000 2,000 2,000 2,000 2,000 2,000 2,000 2,000 2,000 2,000 2,000 2,000 2,000 2,000 2,000 2,000 2,000 2,000 2,000 2,000 2,000 2,000 2,000 2,000 2,000 2,000 2,000 2,000 2,000 2,000 2,000 2,000 2,000 2,000 2,000 2,000 2,000 2,000 2,000 2,000 2,000 2,000 2,000 2,000 2,000 2,000 2,000 2,000 2,000 2,000 2,00		Travel & Per Diem		12.081	20.000	20.000	20.000
Postage & Freight					,	,	131,000
S4301 Utility Services 259,542 230,000 260,000 260,000 260,000 260,000 260,000 260,000 260,000 260,000 260,000 260,000 260,000 260,000 260,000 260,000 260,000 260,000 260,000 260,000 260,000 260,000 260,000 260,000 260,000 260,000 260,000 260,000 260,000 260,000 260,000 260,000 260,000 260,000 260,000 260,000 260,000 260,000 260,000 260,000 260,000 260,000 260,000 260,000 260,000 260,000 260,000 260,000 260,000 260,000 260,000 260,000 260,000 260,000 260,000 260,000 260,000 260,000 260,000 260,000 260,000 260,000 260,000 260,000 260,000 260,000 260,000 260,000 260,000 260,000 260,000 260,000 260,000 260,000 260,000 260,000 260,000 260,000 260,000 260,000 260,000 260,000 260,000 260,000 260,000 260,000 260,000 260,000 260,000 260,000 260,000 260,000 260,000 260,000 260,000 260,000 260,000 260,000 260,000 260,000 260,000 260,000 260,000 260,000 260,000 260,000 260,000 260,000 260,000 260,000 260,000 260,000 260,000 260,000 260,000 260,000 260,000 260,000 260,000 260,000 260,000 260,000 260,000 260,000 260,000 260,000 260,000 260,000 260,000 260,000 260,000 260,000 260,000 260,000 260,000 260,000 260,000 260,000 260,000 260,000 260,000 260,000 260,000 260,000 260,000 260,000 260,000 260,000 260,000 260,000 260,000 260,000 260,000 260,000 260,000 260,000 260,000 260,000 260,000 260,000 260,000 260,000 260,000 260,000 260,000 260,000 260,000 260,000 260,000 260,000 260,000 260,000 260,000 260,000 260,000 260,000 260,000 260,000 260,000 260,000 260,000 260,000 260,000 260,000 260,000 260,000 260,000 260,000 260,000 260,000 260,000 260,000 260,000 260,000 260,000 260,000 260,000 260,000 260,000 260,000 260,000 260,000							2,000
54401 Renfals & Leases 14,622 15,000 17,000 17,000 54501 Repair & Maintenance Services 63,982 750,000 750,00 750,00 54701 Printing & Binding 53,970 100 55,000 55,00 54801 Promotional Activities 26,808 26,590 40,000 40,00 54901 Other Current Charges & Obligations 629,703 590,900 855,348 855,34 54931 Host Ordinance Items 353 0 0 0 55101 Office Supplies 6,668 18,000 15,652 15,61 55201 Operating Supplies 610,367 821,544 789,544 789,54 55301 Road Materials & Supplies 0 0 0 0 0 55401 Books, Pubs, Subs & Memberships 19,027 20,000 24,658 24,61 55501 Bad Debt 0 0 0 0 0 55801 Bad Debt 0 0 0 <td></td> <td>5 5</td> <td></td> <td></td> <td></td> <td></td> <td>260,000</td>		5 5					260,000
54501 Insurance		•			,		17,000
Sef-01 Repair & Maintenance Services 663,982 750,000 750,000 750,000 54701 Printing & Binding 53,970 100 55,000 55,000 55,001 54801 Promotional Activities 26,808 26,590 40,000 40,00 54901 Other Current Charges & Obligations 629,703 599,900 855,348 855,3 54931 Host Ordinance Items 353 0 0 0 0 0 0 0 0 0							
54701							
54801		•					
54901 Other Current Charges & Obligations 629,703 590,900 855,348 855,348 54931 Host Ordinance Items 353 0 0 0 55101 Office Supplies 6,668 18,000 15,652 15,66 55201 Operating Supplies 0 0 0 0 0 55301 Road Materials & Supplies 0 0 0 0 24,658 24,61 55501 Training & Registrations 31,566 20,000 20,000 20,00 20,00 55801 Bad Debt 0 0 0 0 0 0 0 0 0 0 0 0 0 0 0 0 0 0 0 0 0 0 0 0 0 0 0 0 0 0 0 0 0 0 0 0 0 0 0 0 0 0 0 0 0 0		9		,			
S4931				,		,	
55101 Office Supplies 6,668 18,000 15,652 15,66		9					000,046
S5201 Operating Supplies 610,367 821,544 789,544 789,545 78301 Road Materials & Supplies 0 0 0 0 0 0 0 0 0 0 0 0 0 0 0 0 0 0							
South		• •					
South							
S5501 Training & Registrations 31,566 20,000 20,000 20,000 55801 Bad Debt 0 0 0 0 0 0 0 0 0 0 0 0 0 0 0 0 0 0		• •					0
S5801 Bad Debt 0		·					24,658
Depreciation							20,000
OPERATING COSTS 3,104,605 3,207,159 3,459,065 3,459,065 56101 Land 0 0 0 0 56201 Buildings 0 0 0 0 56301 Improvements Other Than Buildings 2,677 0 0 0 56401 Machinery & Equipment 223,612 30,000 0 0 56501 Construction in Progress 0 0 0 0 0 56601 Books, Publications & Library Materials 0 0 0 0 0 0 0 0 0 0 0 0 0 0 0 0 0 0 0 0 0 0 0 0 0 0 0 0 0 0 0 0 0 0 0 0 0 0 0 0 0 0 0 0 0 0 0 0 0 0 0 0							0
Second	55901	•	_				3,459,065
Second Buildings Second							
56301 Improvements Other Than Buildings 2,677 0 0 56401 Machinery & Equipment 223,612 30,000 0 56501 Construction in Progress 0 0 0 56601 Books, Publications & Library Materials 0 0 0 CAPITAL OUTLAY 226,289 30,000 0 57101 Principal 0 0 0 57201 Interest 0 0 0 57301 Other Debt Service Costs 0 0 0 DEBT SERVICE 0 0 0 0 58101 Aids to Governmental Agencies 0 0 0 58201 Aids to Private Organizations 0 0 0 58301 Other Grants and Aids 0 0 0 GRANTS AND AIDS 0 0 0 59801 Reserves 0 0 0 NON-OPERATING COSTS 0 0 0 TOTAL BUDG							0
56401 Machinery & Equipment 223,612 30,000 0 56501 Construction in Progress 0 0 0 56601 Books, Publications & Library Materials 0 0 0 CAPITAL OUTLAY 226,289 30,000 0 57101 Principal 0 0 0 1 Interest 0 0 0 0 57201 Interest 0 0 0 0 57301 Other Debt Service Costs 0 0 0 0 0 58101 Aids to Governmental Agencies 0 0 0 0 0 58201 Aids to Private Organizations 0 0 0 0 0 58301 Other Grants and Aids 0 0 0 0 0 59801 Transfers 0 0 0 0 0 59801 Reserves 0 0 0 0 0 NON-OPERATING C		Buildings					0
56501 Construction in Progress 0 0 0 56601 Books, Publications & Library Materials 0 0 0 CAPITAL OUTLAY 226,289 30,000 0 57101 Principal 0 0 0 57201 Interest 0 0 0 57301 Other Debt Service Costs 0 0 0 DEBT SERVICE 0 0 0 0 58101 Aids to Governmental Agencies 0 0 0 58201 Aids to Private Organizations 0 0 0 58301 Other Grants and Aids 0 0 0 GRANTS AND AIDS 0 0 0 59801 Reserves 0 0 0 NON-OPERATING COSTS 0 0 0 TOTAL BUDGET \$ 11,809,943 \$ 14,087,220 \$ 16,559,674 \$ 16,559,674 \$ 16,559,674				,			0
Books, Publications & Library Materials		, , ,		223,612	30,000		0
CAPITAL OUTLAY 226,289 30,000 0 57101 Principal 0 0 0 57201 Interest 0 0 0 0 57301 Other Debt Service Costs 0 0 0 0 0 0 0 0 0 0 0 0 0 0 0 0 0 0 0 0 0 0 0 0 0 0 0 0 0 0 0 0 0 0 0 0 0 0 0 0 0 0 0 0 0 0 0 0 0 0 0 0 0 0 0 0 0 0 0 0 0 0 0 0 0 0 0 0 0 0 0 0 0 0 0 0 0 0 0 0 0 0 0	56501			0			0
57101 Principal 0 0 0 57201 Interest 0 0 0 57301 Other Debt Service Costs 0 0 0 DEBT SERVICE 0 0 0 58101 Aids to Governmental Agencies 0 0 0 58201 Aids to Private Organizations 0 0 0 58301 Other Grants and Aids 0 0 0 GRANTS AND AIDS 0 0 0 59101 Transfers 0 0 0 59801 Reserves 0 0 0 NON-OPERATING COSTS 0 0 0 TOTAL BUDGET \$ 11,809,943 \$ 14,087,220 \$ 16,559,674 \$ 16,559,674 RESOURCES Fire Protection Fund Revenues \$ 11,809,943 \$ 14,087,220 \$ 16,559,674 \$ 16,559,674	56601	Books, Publications & Library Materials	_	0	0	0	0
57201 Interest 0 0 0 57301 Other Debt Service Costs 0 0 0 DEBT SERVICE 0 0 0 58101 Aids to Governmental Agencies 0 0 0 58201 Aids to Private Organizations 0 0 0 58301 Other Grants and Aids 0 0 0 GRANTS AND AIDS 0 0 0 59101 Transfers 0 0 0 59801 Reserves 0 0 0 NON-OPERATING COSTS 0 0 0 TOTAL BUDGET \$ 11,809,943 \$ 14,087,220 \$ 16,559,674 \$ 16,559,676		CAPITAL OUTLAY		226,289	30,000	0	0
57301 Other Debt Service Costs DEBT SERVICE 0 0 0 0 58101 Aids to Governmental Agencies 0 0 0 0 58201 Aids to Private Organizations 0 0 0 0 58301 Other Grants and Aids OF GRANTS AND AIDS 0 0 0 0 59101 Transfers OF GRANTS AND AIDS 0 0 0 0 59801 Reserves OF GRANTS AND AIDS 0 0 0 0 59801 Transfers OF GRANTS AND AIDS 0 0 0 0 59801 Transfers OF GRANTS AND AIDS 0 0 0 0 TOHAL BUDGET \$ 11,809,943 \$ 14,087,220 \$ 16,559,674 \$ 16,559,674 RESOURCES Fire Protection Fund Revenues \$ 11,809,943 \$ 14,087,220 \$ 16,559,674 \$ 16,559,674	57101	Principal		0	0	0	0
DEBT SERVICE 0 0 0 58101 Aids to Governmental Agencies 0 0 0 58201 Aids to Private Organizations 0 0 0 58301 Other Grants and Aids 0 0 0 GRANTS AND AIDS 0 0 0 59101 Transfers 0 0 0 59801 Reserves 0 0 0 NON-OPERATING COSTS 0 0 0 TOTAL BUDGET \$ 11,809,943 \$ 14,087,220 \$ 16,559,674 \$ 16,559,674 RESOURCES Fire Protection Fund Revenues \$ 11,809,943 \$ 14,087,220 \$ 16,559,674 \$ 16,559,674	57201	Interest		0	0	0	0
58101 Aids to Governmental Agencies 0 0 0 58201 Aids to Private Organizations 0 0 0 58301 Other Grants and Aids 0 0 0 GRANTS AND AIDS 0 0 0 59101 Transfers 0 0 0 59801 Reserves 0 0 0 NON-OPERATING COSTS 0 0 0 TOTAL BUDGET \$ 11,809,943 \$ 14,087,220 \$ 16,559,674 \$ 16,559,674 RESOURCES Fire Protection Fund Revenues \$ 11,809,943 \$ 14,087,220 \$ 16,559,674 \$ 16,559,674 \$ 16,559,674	57301	Other Debt Service Costs		0	0	0	0
58201 Aids to Private Organizations 0 0 0 58301 Other Grants and Aids GRANTS AND AIDS 0 0 0 0 59101 Transfers 0 0 0 0 0 59801 Reserves ODNON-OPERATING COSTS 0 0 0 0 0 0 0 0 0 0 0 0 0 0 0 0 0 0 0 0 0 0 0 0 0 0 0 0 0 0 0 0 0 0 0 0 0 0 0 0 0 0 0 0 0 0 0 0 0 0 0 0 0 0 0 0 0 0 0 0 0 0 0 0 0 0 0 0 0 0 0 0 0 0 0 0 0 0		DEBT SERVICE		0	0	0	0
58201 Aids to Private Organizations 0 0 0 58301 Other Grants and Aids GRANTS AND AIDS 0 0 0 0 59101 Transfers 0 0 0 0 0 59801 Reserves O O O O O O O O O O O O O O O O O O O	58101	Aids to Governmental Agencies		0	0	0	0
58301 Other Grants and Aids GRANTS AND AIDS 0 0 0 0 59101 Transfers 0 0 0 0 59801 Reserves 0 0 0 0 NON-OPERATING COSTS 0 0 0 0 0 TOTAL BUDGET \$ 11,809,943 \$ 14,087,220 \$ 16,559,674 \$ 16,559,674 RESOURCES Fire Protection Fund Revenues \$ 11,809,943 \$ 14,087,220 \$ 16,559,674 \$ 16,559,674							0
GRANTS AND AIDS 0 0 0 0 0 59101 Transfers 0 0 0 0 0 0 0 0 0 0 0 0 0 0 0 0 0 0 0		9		0	0	0	0
59801 Reserves NON-OPERATING COSTS 0 0 0 0 0 0 0 0 0 0 0 0 0 0 0 0 0 0 0 0 0 0 0 0 0 0 0 0 0 0 0 0 0 0 0 0 0 0 0 0 0 0 0 0 0 0 0 0 0 0 0 0 0 0 0 0 0 0 0 0 0 0 0 0 0 0 0 0 0 0 0 0 0 0 0 0 0 0 0 0 0 0 0 0 0 0 0 0 0 0 0 0 0 0 0 0 0 0 0 0 0 0 0 <			_				0
59801 Reserves NON-OPERATING COSTS 0 0 0 0 0 0 0 0 0 0 0 0 0 0 0 0 0 0 0 0 0 0 0 0 0 0 0 0 0 0 0 0 0 0 0 0 0 0 0 0 0 0 0 0 0 0 0 0 0 0 0 0 0 0 0 0 0 0 0 0 0 0 0 0 0 0 0 0 0 0 0 0 0 0 0 0 0 0 0 0 0 0 0 0 0 0 0 0 0 0 0 0 0 0 0 0 0 0 0 0 0 0 0 <	59101	Transfers		0	0	0	0
NON-OPERATING COSTS 0 0 0 TOTAL BUDGET \$ 11,809,943 \$ 14,087,220 \$ 16,559,674 \$ 16,559,674 RESOURCES Fire Protection Fund Revenues \$ 11,809,943 \$ 14,087,220 \$ 16,559,674 \$ 16,559,674							0
TOTAL BUDGET \$ 11,809,943 \$ 14,087,220 \$ 16,559,674 \$ 16,559,675 RESOURCES Fire Protection Fund Revenues \$ 11,809,943 \$ 14,087,220 \$ 16,559,674 \$ 16,559,675	33001		_				0
RESOURCES Fire Protection Fund Revenues \$ 11,809,943 \$ 14,087,220 \$ 16,559,674 \$ 16,559,674				-		-	•
Fire Protection Fund Revenues \$ 11,809,943 \$ 14,087,220 \$ 16,559,674 \$ 16,559,67		TOTAL BUDGET	\$_	11,809,943 \$	14,087,220 \$	16,559,674 \$	16,559,674
<u> </u>		RESOURCES					
TOTAL REVENUES \$\frac{11,809,943}{2} \\$\frac{14,087,220}{2} \\$\frac{16,559,674}{2} \\$\frac{16,559,674}{2}		Fire Protection Fund Revenues	\$	11,809,943 \$	14,087,220 \$	16,559,674 \$	16,559,674
		TOTAL REVENUES	\$	11,809,943 \$	14,087,220 \$	16,559,674 \$	16,559,674

FUND: Fire Protection Fund FUNCTION: Public Safety ACTIVITY: Fire Control DEPARTMENT: Public Safety DIVISION: Fire Services

COST CENTER: Pensacola Beach Fire Department



Account	Title		Actual FY 14-15	Adopted FY 15-16	Proposed FY 16-17	Adopted FY 16-17
51101	Executive Salaries	\$	0 \$	0 \$	0 \$	0
51201	Regular Salaries & Wages		462,523	510,098	509,628	509,628
51301 51401	Other Salaries & Wages Overtime		0 117,021	0 100,000	0 100,000	100,000
51501	Special pay		600	18,600	19,140	19,140
52101	FICA Taxes		43,194	48,096	48,100	48,100
52201	Retirement Contributions		119,182	138,564	141,913	141,913
52301	Life & Health Insurance		61,345	108,000	108,000	108,000
52401	Workers' Compensation		36,131	33,466	37,627	37,627
52501	Unemployment Compensation		0	0	0	0
	PERSONNEL COSTS		839,997	956,824	964,408	964,408
53101	Professional Services		0	1,500	0	0
53201	Accounting & Auditing		0	0	0	0
53301	Court Reporter Services		0	0	0	0
53401	Other Contractual Services		140	250	666	666
53422	Volunteer Fire Stipends		0	0	0	0
53501 53601	Investigations Pension Benefits		0 0	0	0 0	0
54001	Travel & Per Diem		0	750	750	750
54101	Communications		2.061	2,200	2,200	2,200
54201	Postage & Freight		16	100	100	100
54301	Utility Services		29,441	27,500	30,000	30,000
54401	Rentals & Leases		0	600	0	00,000
54501	Insurance		0	0	0	0
54601	Repair & Maintenance Services		13,273	15,000	15,000	15,000
54701	Printing & Binding		0	0	0	0
54801	Promotional Activities		0	0	0	0
54901	Other Current Charges & Obligations		0	0	0	0
55101	Office Supplies		0	750	750	750
55201	Operating Supplies		9,157	20,000	15,000	15,000
55301	Road Materials & Supplies		0	0	0	0
55401	Books, Pubs, Subs & Memberships		0	750	750	750
55501	Training & Registrations		0	750	750	750
55801	Bad Debt		0	0	0	0
55901	Depreciation		0	0	0	0
	OPERATING COSTS		54,088	70,150	65,966	65,966
56101	Land		0	0	0	0
56201	Buildings		0	0	0	0
56301	Improvements Other Than Buildings		0	0	0	0
56401	Machinery & Equipment		0	0	0	0
56501	Construction in Progress		0	0	0	0
56601	Books, Publications & Library Materials CAPITAL OUTLAY		0 0	0 -	0 -	0
	CAPITAL OUTLAT		O	O	U	U
57101	Principal		0	0	0	0
57201	Interest		0	0	0	0
57301	Other Debt Service Costs		0			0
	DEBT SERVICE		0	0	0	0
58101	Aids to Governmental Agencies		0	0	0	0
58201	Aids to Private Organizations		0	0	0	0
58301	Other Grants and Aids		0	0	0	0
	GRANTS AND AIDS		0	0	0	0
59101	Transfers		0	0	0	0
59801	Reserves		0	0	0	0
	NON-OPERATING COSTS		0	0	0	0
	TOTAL BUDGET	\$	894,085 \$	1,026,974 \$	1,030,374 \$	1,030,374
	RESOURCES					
	Fire Protection Fund Revenues	\$	894,085 \$	1,026,974 \$	1,030,374 \$	1,030,374
	TOTAL REVENUES	<u> </u>	894,085 \$	1,026,974 \$	1,030,374 \$	1,030,374
		· =		· · · · · · · · · · · · · · · · · · ·	, <u>, , , , , , , , , , , , , , , , , , </u>	, ,

FUND: Fire Protection Fund FUNCTION: Other Uses ACTIVITY: Interfund Transfer DEPARTMENT: Public Safety
DIVISION: Fire Services
COST CENTER: Transfers



Account	Title		Actual FY 14-15	Adopted FY 15-16	Proposed FY 16-17	Adopted FY 16-17
			- 4		- 4	_
51101	Executive Salaries	\$	0 \$	0 \$	0 \$	0
51201	Regular Salaries & Wages		0	0	0	0
51301	Other Salaries & Wages		0	0	0	0
51401	Overtime		0	0	0	0
51501	Special pay		0	0	0	0
52101	FICA Taxes		0	0	0	0
52201	Retirement Contributions		0	0	0	0
52301	Life & Health Insurance		0	0	0	0
52401	Workers' Compensation		0	0	0	0
52501	Unemployment Compensation		0	0	0	0
	PERSONNEL COSTS		0	0	0	0
53101	Professional Services		0	0	0	0
53201	Accounting & Auditing		0	0	0	0
53301	Court Reporter Services		0	0	0	0
53401	Other Contractual Services		0	0	0	0
53422	Volunteer Fire Stipends		0	0	0	0
53501	Investigations		0	0	0	0
53601	Pension Benefits		0	0	0	0
54001	Travel & Per Diem		0	0	0	0
54101	Communications		0	0	0	0
54201	Postage & Freight		0	0	0	0
54301	Utility Services		0	0	0	0
54401	Rentals & Leases		0	0	0	0
54501	Insurance		0	0	0	0
54601	Repair & Maintenance Services		0	0	0	0
54701	Printing & Binding		0	0	0	0
54801	Promotional Activities		0	0	0	0
54901	Other Current Charges & Obligations		0	0	0	0
55101	Office Supplies		0	0	0	0
55201	Operating Supplies		0	0	0	0
55301	Road Materials & Supplies		0	0	0	0
55401	Books, Pubs, & Subs		0	0	0	0
55501	Training & Registrations		0	0	0	0
55801	Bad Debt		0	0	0	0
55901	Depreciation		0	0	0	0
	OPERATING COSTS		0	0	0	0
56101	Land		0	0	0	0
56201	Buildings		0	0	0	0
56301	Improvements Other Than Buildings		0	0	0	0
56401	Machinery & Equipment		0	0	0	0
56501	Construction in Progress		0	0	0	0
56601	Books, Publications & Library Materials		0	0	0	0
00001	CAPITAL OUTLAY		0 -	0	0	0
57101	Principal		0	0	0	0
57201	Interest		0	0	0	0
57301	Other Debt Service Costs		0	0	0	0
	DEBT SERVICE		0	0	0	0
58101	Aids to Governmental Agencies		0	0	0	0
58201	Aids to Private Organizations		0	0	0	0
58301	Other Grants and Aids		0	0	0	0
30301	GRANTS AND AIDS	-	0 -	0 -		0
50101	Transfers		246 756	252 442	257 029	257.039
59101 59801	Reserves		246,756 0	252,442 0	257,038 0	257,038
39001	NON-OPERATING COSTS		246,756	252,442	257,038	257,038
	NON-OPERATING COSTS		240,730	232,442	257,036	237,036
	TOTAL BUDGET	\$	246,756 \$	252,442 \$	257,038 \$	257,038
	DESCRIPCES					
	RESOURCES					
	Fire Protection Fund Revenues	\$	246,756 \$	252,442 \$	257,038 \$	257,038
	TOTAL REVENUES	\$	246,756 \$	252,442 \$	257,038 \$	257,038
		· -				

FUND: Local Option Sales Tax III FUNCTION: Public Safety ACTIVITY: Fire Suppression DEPARTMENT: Public Safety
DIVISION: Fire Services
COST CENTER: Fire/Rescue LOST III



Account	Title		Actual FY 14-15	Adopted FY 15-16	Proposed FY 16-17	Adopted FY 16-17
51101	Executive Salaries	\$	0 \$	0 \$	0 \$	0
51201	Regular Salaries & Wages	Ψ	0	0	0	0
51301	Other Salaries & Wages		0	0	0	0
51401	Overtime		0	0	0	0
51501	Special pay		0	0	0	0
52101	FICA Taxes		0	0	0	0
52201	Retirement Contributions		0	0	0	0
52301	Life & Health Insurance		0	0	0	0
52401	Workers' Compensation		0	0	0	0
52501	Unemployment Compensation		0	0	0	0
	PERSONNEL COSTS	_	0	0	0	0
53101	Professional Services		0	0	0	0
53201	Accounting & Auditing		0	0	0	0
53301	Court Reporter Services		0	0	0	0
53401	Other Contractual Services		0	0	0	0
53501	Investigations		0	0	0	0
53601	Pension Benefits		0	0	0	0
54001	Travel & Per Diem		0	0	0	0
54101	Communications		0	0	0	0
54201	Postage & Freight		0	0	0	0
54301	Utility Services		0	0	0	0
54401	Rentals & Leases		0	0	0	0
54501	Insurance		0	0	0	0
54601	Repair & Maintenance Services		0	0	0	0
54701	Printing & Binding		0	0	0	0
54801	Promotional Activities		0	0	0	0
54901	Other Current Charges & Obligations		0	0	0	0
55101	Office Supplies		0	0	0	0
55201	Operating Supplies		0	0	0	0
55301	Road Materials & Supplies		0	0	0	0
55401	Books, Publications, Subscriptions & Memberships		0	0	0	0
55801	Bad Debt		0	0	0	0
55901	Depreciation		0	0	0	0
33301	OPERATING COSTS	-	0	0	0	0
50404	Land		4.000	0	0	0
56101	Land		4,636	0	0	0
56201	Buildings		0	0	0	0
56301	Improvements Other Than Buildings		339,000	0	0	0
56401	Machinery & Equipment		144,872	398,659	387,854	387,854
56501	Construction in Progress		0	0	0	0
56601	Books, Publications & Library Materials	_	0 _	0	0	0
	CAPITAL OUTLAY		488,508	398,659	387,854	387,854
57101	Principal		0	0	0	0
57201	Interest		0	0	0	0
57301	Other Debt Service Costs	_	0	0	0	0
	DEBT SERVICE		0	0	0	0
58101	Aids to Governmental Agencies		0	0	0	0
58201	Aids to Private Organizations		0	0	0	0
58301	Other Grants and Aids		0	0	0	0
00001	GRANTS AND AIDS	_	0	0	0	0
59101	Transfers		0	0	0	0
59801	Reserves		0	0	0	0
33001	NON-OPERATING COSTS	-	0	0	0	0
	TOTAL BUDGET	\$_	488,508 \$	398,659 \$	387,854 \$	387,854
	RESOURCES					
	Interest	\$	0 \$	0 \$	0 \$	0
	Local Option Sales Tax III	*	488,508	398,659	387,854	387,854
	TOTAL REVENUES	\$	488,508 \$	398,659 \$	387,854 \$	387,854
	- :=::=:=: = : =	~ =		φ	55.,551 W	33.,00 т

FUND: Local Option Sales Tax III FUNCTION: General Government ACTIVITY: Debt Service Payments DEPARTMENT: Public Safety
DIVISION: Fire Services
COST CENTER: Debt Service



Account	Title		Actual FY 14-15	Adopted FY 15-16	Proposed FY 16-17	Adopted FY 16-17
Account	THE		111410	111010	111017	111017
54404	F	•	2.0	0.0	2.0	•
51101 51201	Executive Salaries Regular Salaries & Wages	\$	0 \$ 0	0 \$ 0	0 \$ 0	0
51301	Other Salaries & Wages		0	0	0	0
51401	Overtime		0	0	0	0
51501	Special pay		0	0	0	0
52101	FICA Taxes		0	0	0	0
52201	Retirement Contributions		0	0	0	0
52301 52401	Life & Health Insurance Workers' Compensation		0 0	0 0	0 0	0
52501	Unemployment Compensation		0	0	0	0
	PERSONNEL COSTS	_	0	0	0	0
53101	Professional Services		0	0	0	0
53201	Accounting & Auditing		0	0	0	0
53301	Court Reporter Services		0	0	0	0
53401	Other Contractual Services		0	0	0	0
53501	Investigations		0	0	0	0
53601 54001	Pension Benefits Travel & Per Diem		0 0	0	0 0	0
54101	Communications		0	0	0	0
54201	Postage & Freight		0	0	0	0
54301	Utility Services		0	0	0	0
54401	Rentals & Leases		0	0	0	0
54501	Insurance		0	0	0	0
54601	Repair & Maintenance Services		0	0	0	0
54701	Printing & Binding		0	0	0	0
54801 54901	Promotional Activities Other Current Charges & Obligations		0 0	0 0	0 0	0
55101	Office Supplies		0	0	0	0
55201	Operating Supplies		0	0	0	0
55301	Road Materials & Supplies		0	0	0	0
55401	Books, Publications, Subscriptions & Memberships		0	0	0	0
55801	Bad Debt		0	0	0	0
55901	Depreciation	_	0		0	0
	OPERATING COSTS		0	0	0	0
56101	Land		0	0	0	0
56201 56301	Buildings Improvements Other Than Buildings		0 0	0 0	0 0	0
56401	Machinery & Equipment		0	0	0	0
56501	Construction in Progress		0	0	0	0
56601	Books, Publications & Library Materials		0	0	0	0
	CAPITAL OUTLAY		0	0	0	0
57101	Principal		0	582,240	601,778	601,778
57201	Interest		2,972	17,760	9,027	9,027
57301	Other Debt Service Costs DEBT SERVICE	_	<u>0</u> 2,972	600,000	610,805	0 610,805
	DEBT SERVICE		2,312	000,000	010,003	010,003
58101	Aids to Governmental Agencies		0	0	0	0
58201	Aids to Private Organizations		0	0	0	0
58301	Other Grants and Aids	_	0 -	0 -	0	0
	GRANTS AND AIDS		U	U	U	U
59101	Transfers		0	0	0	0
59801	Reserves	_	0		0	0
	NON-OPERATING COSTS		0	0	0	0
	TOTAL BUDGET	\$_	2,972 \$	600,000 \$	610,805 \$	610,805
	RESOURCES					
	Interest	\$	0 \$	0 \$	0 \$	0
	Local Option Sales Tax III	•	2,972	600,000	610,805	610,805
	TOTAL REVENUES	\$	2,972 \$	600,000 \$	610,805 \$	610,805
		_		<u>=</u>		<u></u>



FACILITIES MANAGEMENT DEPARTMENT

-Custodial Services

—Design/Construction

-Maintenance

└─Utilities





DEPARTMENT: FACILITIES MANAGEMENT

MISSION STATEMENT

To provide efficient, responsive services that enhance the quality of life, meet common needs, and promote a safe and healthy community.

OBJECTIVES

Maintenance Division

- Maintain all buildings and infrastructure for the Board of County Commissioners, Property Appraiser, Supervisor of Elections, Tax Collector, Sheriff, Department of Juvenile Justice, and Article V agencies (Courts, Clerk, State Attorney, Public Defender and Guardian Ad Litem). Services provided are structural, mechanical, plumbing, electrical, roofing, emergency generator, heating/air conditioning and other critical building systems.
- Manage security and access control in all buildings. This includes key control and accountability, employee access cards and authorizations, coordinating installation and alterations to building's physical security configurations, maintenance and replacement of system components, and recording and rekeying various types of locking hardware.
- 3. Comply with and enforce ADA accessibility for all County-owned buildings, Indoor Air Quality issues, and State regulated conveyance systems and pressure vessels.
- 4. Maintain and certify all life safety and fire protection systems.

Custodial Section

- 1. Provide In-House Custodial Services to the M.C. Blanchard Judicial Building.
- 2. Manage the large Custodial Contract that is responsible for 57 other County-owned or leased facilities.

Design and Construction Administration Team (DCAT)

- 1. Provide administrative oversight and project management to support the Board of County Commissioners and other Agencies. Support includes all design and construction efforts for the construction of new facilities and/or the renovation of existing facilities.
- 2. Responsible for the planning and development of construction projects in scope development, space needs planning, project budgeting, and selection/ negotiating with Architectural and Engineering firms, General Contractors and administering those services.

Utilities Section

- 1. Management of all water/sewer, electric, and gas utilities servicing County-owned and leased facilities.
- 2. Support other agencies during planning, construction, and renovation projects.

GOAL

The goal of the Facilities Management Department is to provide safe, clean, and comfortable facilities for County departments, agencies, and the citizens who frequent them.

PERFORMANCE MEASURES

Performance Measures	FY 2013-14 Actual	FY 2014-15 Actual	FY 2015-16 Adopted	FY 2016-17 Estimate
Maintenance Program Square Foot Cost	\$1.44 sq. ft.	\$1.47 sq. ft.	\$1.58 sq. ft.	\$1.66 sq. ft.
Utilities Square Foot Cost	\$4,443,979 \$2.20 sq. ft.	\$4,141,063 \$2.04 sq. ft.	\$4,225,872 \$2.25 sq. ft.	\$4,222,783 \$2.25 sq. ft.
Custodial Program Square Foot Cost	\$0.84 sq, ft.	\$0.84 sq, ft.	\$0.86 sq, ft.	\$0.87 sq. ft.
Design Construction Administration Team (DCAT) Total Cost % of Project Budget	1.82% of Project Cost	2.46% of Project Cost	3.61% of Project Cost	3.40% of Project Cost



DEPARTMENT: FACILITIES MANAGEMENT

STATUTORY RESPONSIBILITIES

Constitution of the State of Florida, Article V, Section 14 (Judiciary)

Florida Statute, Chapter 255 (Public Property and Publicly Owned Buildings)

Florida Statute Chapter 386 (Particular Conditions Affecting Public Health - Indoor Air Quality)

Florida Statute Chapter 29 (Court System Funding)

Florida Statute Chapter 125 (County Government - Provide and Maintain County Buildings)

ADVISORY BOARD

None

BENCHMARKING

Benchmark Data	Escambia County	Benchmark
Square Foot Maintenance Cost	\$1.66 sq. ft.	<\$1.85 sq. ft.
Square Foot Custodial Cost	\$0.87 sq. ft.	<\$1.48 sq. ft.
Square Foot Utilities Cost	\$2.25 sq. ft.	<\$2.23 sq. ft.
Administrative Percentage of Capital Project Budget	3.40%	<4%

Benchmark Sources:

International Facilities Management Association (IFMA) Southeast Region Comparison

FEMA CEF for Large Projects Instructional Guide V2.1 (September 2009)

SIGNIFICANT CHANGES FOR FY 2016-2017

Forecasted for Fiscal Year 2016/17 is the award of the Design-Build Entity to design and construct a new 700-bed correctional facility to replace the Central Booking and Detention Facility (CBDF) that was destroyed in the April 2014 rain/explosion event. The Department is tasked to manage the design and construction of a new Fire Station located in Beulah, a new beachside restroom and boardwalk facility on Pensacola Beach, a new restroom facility at the Bauer Road sporting complex, and a major FEMA flood repair/mitigation project at the Community Corrections building. Also during this fiscal year, the \$1.3M repair project to the Brownsville Resource Community Center will be complete and become operational in April 2017.



DEPARTMENT: FACILITIES MANAGEMENT

STAFFING ALLOCATION								
Position Classification	Pay <u>Grade</u>	2014-15 Authorized	2015-16 <u>Authorized</u>	2016-17 Adopted				
<u>Administration</u>								
Accounting Technician Department Director II Director's Aide	B21 E82 B32	1 1 1	1 1 1	1 1 1				
TOTAL		3	3	3				
<u>Maintenance</u>								
Administrative Supervisor Division Manager Maintenance Shop Supervisor Maintenance Shop Supervisor Maintenance Technician Maintenance Technician Maintenance Worker Maintenance Worker Program Manager Senior Office Support Assistant Storekeeper/Warehouse Assistant	B31 D63 B22 B23 A13 B22 A12 B21 B31 A12 A13	1 1 3 0 30 0 10 0 2 2	1 1 0 3 0 30 0 10 2 2	1 1 0 3 0 30 0 10 2 2				
TOTAL		50	50	50				
Custodial								
Custodial Manager Custodial Manager Custodial Supervisor Custodial Worker TOTAL	B21 B31 A13 A11	1 0 1 7	0 1 1 7	0 1 1 7				
<u>Utilities</u>		3	Ŭ	Ŭ				
Energy Manager	C43	1	1	1				
TOTAL			1	1				
D.C.A.T.								
Administrative Assistant Construction Manager Division Manager	B22 C51 D63	1 1 1	1 1 1	1 1 1				
TOTAL		3	3	3				
TOTAL DEPARTMENT		66	66	66				

FUND: General Fund DEPARTMENT: Facilities Management FUNCTION: General Government DIVISION: Administration COST CENTER: Administration



Account	Title		Actual FY 14-15	Adopted FY 15-16	Proposed FY 16-17	Adopted FY 16-17
51101	Executive Salaries	\$	0 \$	0 \$	0 \$	0
51201	Regular Salaries & Wages		168,709	184,197	182,447	182,447
51301	Other Salaries & Wages		0	0	0	0
51401	Overtime		0	0	0	0
51501	Special pay		4,800	4,800	4,800	4,800
52101 52201	FICA Taxes Retirement Contributions		12,702	14,458	14,324	14,324 28.543
52301	Life & Health Insurance		24,318 21,394	27,704 27,000	28,543 27,000	27,000
52401	Workers' Compensation		486	473	27,000 474	474
52501	Unemployment Compensation		0	0	0	0
32301	PERSONNEL COSTS	_	232,409	258,632	257,588	257,588
53101	Professional Services		0	0	0	0
53201	Accounting & Auditing		0	0	0	0
53301	Court Reporter Services		0	0	0	0
53401	Other Contractual Services		0	0	0 0	0
53501	Investigations		0	0	0	0
53601 54001	Pension Benefits Travel & Per Diem		1,479	735	735	735
54101	Communications		1,479	733	733	735
54201	Postage & Freight		45	0	0	0
54301	Utility Services		0	0	0	0
54401	Rentals & Leases		0	0	0	0
54501	Insurance		0	0	0	0
54601	Repair & Maintenance Services		343	1,000	1.000	1,000
54701	Printing & Binding		1,165	1,000	1,000	1,000
54801	Promotional Activities		0	0	0	0
54901	Other Current Charges & Obligations		0	0	0	0
54931	Host Ordinance Items		953	1,000	1,000	1,000
55101	Office Supplies		4,170	8,000	5,000	5,000
55201	Operating Supplies		2,517	4,215	4,215	4,215
55301	Road Materials & Supplies		0	0	0	0
55401	Books, Publications, Subscriptions & Memberships		2,640	3,250	3,250	3,250
55501	Training & Registrations		1,625	8,000	8,000	8,000
55801	Bad Debt		0	0	0	0
55901	Depreciation	_	0	0	0	0
	OPERATING COSTS		14,937	27,200	24,200	24,200
56101	Land		0	0	0	0
56201	Buildings		0	0	0	0
56301	Improvements Other Than Buildings		0	0	0	0
56401	Machinery & Equipment		0	0	0	0
56501	Construction in Progress		0	0	0	0
56601	Books, Publications & Library Materials	_	0	0	0	0
	CAPITAL OUTLAY		0	0	0	0
57101	Principal		0	0	0	0
57201	Interest		0	0	0	0
57301	Other Debt Service Costs	_	0	0	0	0
	DEBT SERVICE		0	0	0	0
58101	Aids to Governmental Agencies		0	0	0	0
58201	Aids to Private Organizations		0	0	0	0
58301	Other Grants and Aids		0	0	0	0
	GRANTS AND AIDS	_	0	0	0	0
59101	Transfers		0	0	0	0
59801	Reserves		0	0	0	0
	NON-OPERATING COSTS		0	0	0	0
	TOTAL BUDGET	\$	247,346 \$	285,832 \$	281,788 \$	281,788
		-	, <u>,,,,,</u> ,,	,, ,,,	* <u>-</u>	,
	RESOURCES					
	General Fund Revenues	\$	247,346 \$	285,832 \$	281,788 \$	281,788
	TOTAL REVENUES	\$	247,346 \$	285,832 \$	281,788 \$	281,788
	TOTAL NEVENOLS	Φ=	<u>241,340</u> \$	Z00,03Z \$	201,700 \$	201,188

FUND: General Fund
FUNCTION: General Government
ACTIVITY: Other General Gov't Services DEPARTMENT: Facilities Management Facilities Maintenance

COST CENTER: Maintenance



Account	Title		Actual FY 14-15	Adopted FY 15-16	Proposed FY 16-17	Adopted FY 16-17
51101	Executive Salaries	\$	0 \$	0 \$	0 \$	0
51201	Regular Salaries & Wages	Ψ.	1,508,576	1,862,199	1,809,739	1,809,739
51301	Other Salaries & Wages		0	10,671	21,080	21,080
51401	Overtime		15,956	15,000	15,000	15,000
51501	Special pay		0	0	0	0
52101	FICA Taxes		108,566	144,420	141,210	141,210
52201	Retirement Contributions		128,055	161,087	150,761	150,761
52301	Life & Health Insurance		417,363	450,000	450,000	450,000
52401	Workers' Compensation		78,203	88,319	87,980	87,980
52501	Unemployment Compensation		0	0	0	0
	PERSONNEL COSTS		2,256,719	2,731,696	2,675,770	2,675,770
53101	Professional Services		0	0	0	0
53201	Accounting & Auditing		0	0	0	0
53301	Court Reporter Services		0	0	0	0
53401	Other Contractual Services		49,581	77,660	55,000	55,000
53501	Investigations		0	0	0	0
53601	Pension Benefits		0	0	0	0
54001	Travel & Per Diem		0	0	0	0
54101	Communications		20,977	22,000	22,000	22,000
54201	Postage & Freight		779	750	750	750
54301	Utility Services		118,148	133,863	133,863	133,863
54401	Rentals & Leases		14,249	21,200	21,200	21,200
54501	Insurance		1,000	5,000	5,000	5,000
54601	Repair & Maintenance Services		563,232	593,122	625,022	625,022
54701	Printing & Binding		0	0	0	0
54801	Promotional Activities		0	0	0	0
54901	Other Current Charges & Obligations		3,496	6,930	6,930	6,930
54931	Host Ordinance		0,430	0,330	0,550	0,330
55101	Office Supplies		0	0	0	0
55201	Operating Supplies		151,614	191,000	184,760	184,760
55301	Road Materials & Supplies		0	0	0	0
55401	Books, Publications, Subscriptions & Memberships		0	0	0	0
	· · · · · · · · · · · · · · · · · · ·		0	0	0	0
55501	Training & Registrations					
55801	Bad Debt		0	0	0	0
55901	Depreciation	_	0	0	0	0
	OPERATING COSTS		923,075	1,051,525	1,054,525	1,054,525
56101	Land		0	0	0	0
56201	Buildings		0	0	0	0
56301	Improvements Other Than Buildings		0	0	0	0
56401	Machinery & Equipment		0	0	0	0
56501	Construction in Progress		0	0	0	0
56601	Books, Publications & Library Materials		0	0	0	0
	CAPITAL OUTLAY		0	0	0	0
57101	Principal		0	0	0	0
57201	Interest		0	0	0	0
57301	Other Debt Service Costs		0	0	0	0
	DEBT SERVICE		0	0	0	0
58101	Aids to Governmental Agencies		0	0	0	0
58201	Aids to Private Organizations		0	0	0	0
58301	Other Grants and Aids		0	0	0	0
00001	GRANTS AND AIDS	_	0	0	0	0
59101	Transfers		0	0	0	0
59801	Reserves		0	0	0	0
00001	NON-OPERATING COSTS	_	0	0 -	0	0
	NON-OF ENATING COOTS		O	O	O	Ü
	TOTAL BUDGET	\$	3,179,795 \$	3,783,221 \$	3,730,295 \$	3,730,295
	RESOURCES					
	General Fund Revenues	\$	3,179,795 \$	3,783,221 \$	3,730,295 \$	3,730,295
	TOTAL REVENUES	\$	3,179,795 \$	3,783,221 \$	3,730,295 \$	3,730,295

DEPARTMENT: Facilities Management DIVISION: Maintenance

FUND: General Fund FUNCTION: General Government ACTIVITY: Other General Gov't Services COST CENTER: Custodial



Account	Title		Actual FY 14-15	Adopted FY 15-16	Proposed FY 16-17	Adopted FY 16-17
F1101	Everything Coloring	œ	0.0	0.4	0.4	0
51101 51201	Executive Salaries	\$	0 \$ 238,346	0 \$ 237,789	0 \$	0 245,983
51301	Regular Salaries & Wages		238,346	237,769	243,062 0	245,963
51401	Other Salaries & Wages Overtime		366	3,000		3 000
					3,000	3,000
51501	Special pay		0	0	0	40.040
52101	FICA Taxes		16,988	18,420	18,823	19,046
52201	Retirement Contributions		19,592	18,884	19,908	21,672
52301	Life & Health Insurance		66,544	81,000	81,000	81,000
52401	Workers' Compensation		13,095	12,238	13,074	13,229
52501	Unemployment Compensation PERSONNEL COSTS	_	<u>0</u> 354,931	<u>0</u> 371,331	<u>0</u> 378,867	383,930
53101	Professional Services		0	0	0	0
53201	Accounting & Auditing		0	0	0	0
53301	Court Reporter Services		0	0	0	0
53401	Other Contractual Services		689,864	745,500	748,631	748,631
53501	Investigations		0	0	0	0
53601	Pension Benefits		0	0	0	0
54001	Travel & Per Diem		0	0	0	0
54101	Communications		0	0	0	0
54201	Postage & Freight		0	0	0	0
54301	Utility Services		0	0	0	0
54401	Rentals & Leases		0	0	0	0
54501	Insurance		0	0	0	0
54601	Repair & Maintenance Services		17	500	500	500
54701	Printing & Binding		0	0	0	0
54801	Promotional Activities		0	0	0	0
54901	Other Current Charges & Obligations		0	0	0	0
	Host Ordinance		0	0	0	0
54931			0	0	0	0
55101	Office Supplies					-
55201	Operating Supplies		35,721	37,500	37,500	37,500
55301	Road Materials & Supplies		0	0	0	0
55401	Books, Publications, Subscriptions & Memberships		0	0	0	0
55501	Training & Registrations		0	0	0	0
55801	Bad Debt		0	0	0	0
55901	Depreciation		0	0	0	0
	OPERATING COSTS		725,602	783,500	786,631	786,631
56101	Land		0	0	0	0
56201	Buildings		0	0	0	0
56301	Improvements Other Than Buildings		0	0	0	0
56401	Machinery & Equipment		0	0	0	0
56501	Construction in Progress		0	0	0	0
56601	Books, Publications & Library Materials		0	0	0	0
	CAPITAL OUTLAY	_	0	0	0	0
57101	Principal		0	0	0	0
57201	Interest		0	0	0	0
57301	Other Debt Service Costs		0	0	0	0
	DEBT SERVICE		0	0	0	0
58101	Aids to Governmental Agencies		0	0	0	0
58201	Aids to Private Organizations		0	0	0	0
58301	Other Grants and Aids		0	0	0	0
	GRANTS AND AIDS	_	0	0	0	0
59101	Transfers		0	0	0	0
59801	Reserves		0	0	0	0
	NON-OPERATING COSTS	_	0	0		0
			-	•	-	v
	TOTAL BUDGET	\$	1,080,533 \$	1,154,831 \$	1,165,498 \$	1,170,561
	RESOURCES					
	General Fund Revenues	\$	1,080,533 \$	1,154,831 \$	1,165,498 \$	1,170,561
	TOTAL DEVENUES	_	4 000 500 A	4.454.004	1 1CF 100 A	4 470 501
	TOTAL REVENUES	\$_	1,080,533 \$	1,154,831 \$	1,165,498 \$	1,170,561

FUND: General Government ACTIVITY: Finance & Administrative DEPARTMENT: Facilities Management DIVISION: Administration COST CENTER: Utilities



Account	Title		Actual FY 14-15	Adopted FY 15-16	Proposed FY 16-17	Adopted FY 16-17
51101	Executive Salaries	\$	0 \$	0 \$	0 \$	0
51201	Regular Salaries & Wages	Ψ	52,018	55,702	52.425	52,425
51301	Other Salaries & Wages		0	0	0	0
51401	Overtime		0	0	0	0
51501	Special pay		0	0	0	0
52101	FICA Taxes		3,979	4,261	4,011	4,011
52201	Retirement Contributions		3,820	4,044	3,942	3,942
52301	Life & Health Insurance		5,406	9,000	9,000	9,000
52401	Workers' Compensation		141	140	133	133
52501	Unemployment Compensation PERSONNEL COSTS		65,363	73,147	<u>0</u> 69,511	<u>0</u> 69,511
53101	Professional Services		0	0	0	0
53201	Accounting & Auditing		0	0	0	0
53301	Court Reporter Services		0	0	0	0
53401 53501	Other Contractual Services		0	0	0 0	0
53601	Investigations Pension Benefits		0	0	0	0
54001	Travel & Per Diem		0	0	0	0
54101	Communications		0	0	0	0
54201	Postage & Freight		0	0	0	0
54301	Utility Services		3,783,216	4,138,723	4,138,723	4,138,723
54401	Rentals & Leases		0,700,210	0	0	0
54501	Insurance		0	0	0	0
54601	Repair & Maintenance Services		1,123	0	0	0
54701	Printing & Binding		0	0	0	0
54801	Promotional Activities		0	0	0	0
54901	Other Current Charges & Obligations		0	0	0	0
54931	Host Ordinance		0	0	0	0
55101	Office Supplies		0	0	0	0
55201	Operating Supplies		0	0	0	0
55301	Road Materials & Supplies		0	0	0	0
55401	Books, Publications, Subscriptions & Memberships		0	0	0	0
55501	Training & Registrations		0	0	0	0
55801	Bad Debt		0	0	0	0
55901	Depreciation OPERATING COSTS	_	3,784,339	<u>0</u> 4,138,723	4,138,723	4,138,723
56101	Land		0	0	0	0
56201	Buildings		0	0	0	0
56301	Improvements Other Than Buildings		0	0	0	0
56401	Machinery & Equipment		0	0	0	0
56501	Construction in Progress		0	0	0	0
56601	Books, Publications & Library Materials CAPITAL OUTLAY		0 0	0 0	0 0	0
57101	Principal		0	0	0	0
57201	Interest		0	0	0	0
57301	Other Debt Service Costs		0	0	0	0
	DEBT SERVICE		0	0	0	0
58101	Aids to Governmental Agencies		0	0	0	0
58201	Aids to Private Organizations		0	0	0	0
58301	Other Grants and Aids		0	0	0	0
	GRANTS AND AIDS		0	0	0	0
59101	Transfers		0	0	0	0
59801	Reserves		0	0	0	0
	NON-OPERATING COSTS		0	0	0	0
	TOTAL BUDGET	\$	3,849,702 \$	4,211,870 \$	4,208,234 \$	4,208,234
		*	σ,σ το,τ σε φ	.,211,510 φ	., <u>200,204</u> ψ	.,200,204
	RESOURCES					
	General Fund Revenues	\$	3,849,702 \$	4,211,870 \$	4,208,234 \$	4,208,234
	TOTAL REVENUES	<u> </u>	3,849,702 \$	4,211,870 \$	4,208,234 \$	4,208,234
			··	` <u></u>	· -	·

FUND: General Fund
FUNCTION: General Government
ACTIVITY: Other General Gov't Services

DEPARTMENT: Facilities Management Facilities Maintenance COST CENTER: Juvenile Justice



Account	Title		Actual FY 14-15	Adopted FY 15-16	Proposed FY 16-17	Adopted FY 16-17
Account	Title		1114-13	1-1 13-10	1-1-10-17	11 10-17
51101	Executive Salaries	\$	0 \$	0 \$	0 \$	0
51201	Regular Salaries & Wages	Ψ.	0	0	0	0
51301	Other Salaries & Wages		0	0	0	0
51401	Overtime		0	0	0	0
51501	Special pay		0	0	0	0
52101	FICA Taxes		0	0	0	0
52201	Retirement Contributions		0	0	0	0
52301	Life & Health Insurance		0	0	0	0
52401	Workers' Compensation		0	0	0	0
52501	Unemployment Compensation		0	0	0	0
	PERSONNEL COSTS		0	0	0	0
53101	Professional Services		0	0	0	0
53201	Accounting & Auditing		0	0	0	0
53301	Court Reporter Services		0	0	0	0
53401	Other Contractual Services		0	0	0	0
53501	Investigations		0	0	0	0
53601	Pension Benefits		0	0	0	0
54001	Travel & Per Diem		0	0	0	0
54101	Communications		0	0	0	0
54201	Postage & Freight		0	0	0	0
54301	Utility Services		0	0	0	0
54401	Rentals & Leases		0	0	0	0
54501	Insurance		0	0	0	0
54601	Repair & Maintenance Services		10,909	10,000	10,000	10,000
54701	Printing & Binding		0	0	0	0
54801	Promotional Activities		0	0	0	0
54901	Other Current Charges & Obligations		0	0	0	0
55101	Office Supplies		0	0	0	0
55201	Operating Supplies		7,441	10,000	10,000	10,000
55301	Road Materials & Supplies		0	0	0	0
55401	Books, Publications, Subscriptions & Memberships		0	0	0	0
55501	Training & Registrations		0	0	0	0
55801	Bad Debt		0	0	0	0
55901	Depreciation		0	0	0	0
	OPERATING COSTS		18,350	20,000	20,000	20,000
56101	Land		0	0	0	0
56201	Buildings		0	16,419	16,419	16,419
56259	Bldg Yr End Accruals		0	0	0	0
56301	Improvements Other Than Buildings		0	0	0	0
56401	Machinery & Equipment		0	21,688	23,437	23,437
56501	Construction in Progress		0	0	0	0
56601	Books, Publications & Library Materials		0	0	0	0
	CAPITAL OUTLAY		0	38,107	39,856	39,856
57101	Principal		0	0	0	0
57201	Interest		0	0	0	0
57301	Other Debt Service Costs		0	0	0	0
	DEBT SERVICE		0	0	0	0
58101	Aids to Governmental Agencies		0	0	0	0
58201	Aids to Private Organizations		0	0	0	0
58301	Other Grants and Aids		0	0	0	0
	GRANTS AND AIDS		0	0	0	0
59101	Transfers		0	0	0	0
59801	Reserves		0	0	0	0
	NON-OPERATING COSTS	_	0	0	0	0
	TOTAL BUDGET	Φ.	40.050 ft	50.407 (50.050 (50.050
	TOTAL BUDGET	\$_	<u>18,350</u> \$	58,107 \$	<u>59,856</u> \$	59,856
	RESOURCES					
	General Fund Revenues	\$	18,350 \$	58,107 \$	59,856 \$	59,856
	TOTAL DEVENILES	<u>-</u>	40 250 f	E0 107 6	E0.056 ft	E0 050
	TOTAL REVENUES	\$_	18,350 \$	58,107 \$	59,856 \$	59,856

FUND: General Fund DEPARTMENT: Facilities Management DIVISION: Facilities Maintenance ACTIVITY: Other General Gov't Services COST CENTER: DJJ Assessment Building



Account	Title		Actual FY 14-15	Adopted FY 15-16	Proposed FY 16-17	Adopted FY 16-17
710004111						
51101	Executive Salaries	\$	0 \$	0 \$	0 \$	0
51201	Regular Salaries & Wages	Ψ	0	0	0	0
51301	Other Salaries & Wages		0	0	0	0
51401	Overtime		0	0	0	0
51501	Special pay		0	0	0	0
52101	FICA Taxes		0	0	0	0
52201	Retirement Contributions		0	0	0	0
52301	Life & Health Insurance		0	0	0	0
52401	Workers' Compensation		0	0	0	0
52501	Unemployment Compensation		0	0	0	0
	PERSONNEL COSTS	-	0	0	0	0
53101	Professional Services		0	0	0	0
53201	Accounting & Auditing		0	0	0	0
53301	Court Reporter Services		0	0	0	0
53401	Other Contractual Services		0	0	0	0
53501	Investigations		0	0	0	0
53601	Pension Benefits		0	0	0	0
54001	Travel & Per Diem		0	0	0	0
54101	Communications		0	0	0	0
54201	Postage & Freight		0	0	0	0
54301	Utility Services		0	0	0	0
54401	Rentals & Leases		0	0	0	0
54501	Insurance		0	0	0	0
54601	Repair & Maintenance Services		0	2,000	2,000	2,000
54701	Printing & Binding		0	0	0	0
54801	Promotional Activities		0	0	0	0
54901	Other Current Charges & Obligations		0	0	0	0
55101	Office Supplies		0	0	0	0
55201	Operating Supplies		0	7,027	7,027	7,027
55301	Road Materials & Supplies		0	0	0	0
55401	Books, Publications, Subscriptions & Memberships		0	0	0	0
55501	Training & Registrations		0	0		0
55801	Bad Debt		0	0	0	0
55901	Depreciation OPERATING COSTS	-	0 0	9,027	9,027	9,027
56101	Land		0	0	0	0
56201	Buildings		0	0	0	0
56259	Bldg Yr End Accruals		0	0	0	0
56301	Improvements Other Than Buildings		0	0	0	0
56401	Machinery & Equipment		0	0	0	0
56501	Construction in Progress		0	0	0	0
56601	Books, Publications & Library Materials		0	0	0	0
	CAPITAL OUTLAY	-	0	0	0	0
57101	Principal		0	0	0	0
57201	Interest		0	0	0	0
57301	Other Debt Service Costs	_	0	0	0	0
	DEBT SERVICE		0	0	0	0
58101	Aids to Governmental Agencies		0	0	0	0
58201	Aids to Private Organizations		0	0	0	0
58301	Other Grants and Aids		0	0	0	0
	GRANTS AND AIDS	-	0	0	0	0
59101	Transfers		0	0	0	0
59801	Reserves		0	0	0	0
	NON-OPERATING COSTS	-	0	0	0	0
	TOTAL BUDGET	Ф	0 \$	0.027 \$	9,027 \$	9,027
	TOTAL BUDGET	\$_	υΦ	9,027 \$	<u>5,021</u> \$	9,027
	RESOURCES					
	General Fund Revenues	\$	0 \$	9,027 \$	9,027 \$	9,027
	T07.1. D51/5111/50					
	TOTAL REVENUES	\$	0 \$	9,027 \$	9,027 \$	9,027

FUND: Internal Service Fund

FUNCTION: Public Safety
ACTIVITY: Emergency/Disaster Relief

DEPARTMENT: Facilities Management DIVISION: DCAT

DIVISION: DCAT

COST CENTER: DCAT-Construction Services



Account	Title		Actual FY 14-15	Adopted FY 15-16	Proposed FY 16-17	Adopted FY 16-17
51101	Executive Salaries	\$	0 \$	0 \$	0 \$	0
51201	Regular Salaries & Wages		162,390	187,074	192,678	192,678
51301	Other Salaries & Wages		0	0	0	0
51401	Overtime		0	0	0	0
51501	Special pay		0	0	0	0
52101	FICA Taxes		11,728	14,311	14,740	14,740
52201	Retirement Contributions		11,911	13,581	14,489	14,489
52301	Life & Health Insurance		33,823	27,000	27,000	27,000
52401	Workers' Compensation		2,523	2,205	2,299	2,299
52501	Unemployment Compensation PERSONNEL COSTS	_	222,375	0 244,171	<u>0</u> 251,206	251,206
53101	Professional Services		0	0	0	0
53201	Accounting & Auditing		0	0	0	0
53301	Court Reporter Services		0	0	0	0
53401	Other Contractual Services		0	0	0	0
53501	Investigations		0	0	0	0
53601	Pension Benefits		0	0	0	0
54001	Travel & Per Diem		0	0	0	0
54101	Communications		0	0	0	0
54201	Postage & Freight		0	0	0	0
54301	Utility Services		0	0	0 0	0
54401 54501	Rentals & Leases			0		0
54501 54601	Insurance Repair & Maintenance Services		0	0 0	0 0	0
54701	Printing & Binding		0	0	0	0
54801	Promotional Activities		0	0	0	0
54901	Other Current Charges & Obligations		0	0	0	0
54931	Host Ordinance		0	0	0	0
55101	Office Supplies		0	0	0	0
55201	Operating Supplies		0	0	0	0
55301	Road Materials & Supplies		0	0	0	0
55401	Books, Publications, Subscriptions & Memberships		0	0	0	0
55501	Training & Registrations		0	0	0	0
55801	Bad Debt		0	0	0	0
55901	Depreciation OPERATING COSTS	_	0 0	0 0	0 0	0
56101	Land		0	0	0	0
56201	Buildings		0	Õ	0	0
56301	Improvements Other Than Buildings		0	0	0	0
56401	Machinery & Equipment		0	0	0	0
56501	Construction in Progress		0	0	0	0
56601	Books, Publications & Library Materials		0	0	0	0
	CAPITAL OUTLAY		0	0	0	0
57101	Principal		0	0	0	0
57201	Interest		0	0	0	0
57301	Other Debt Service Costs	_	0	0	0	0
	DEBT SERVICE		0	0	0	0
58101	Aids to Governmental Agencies		0	0	0	0
58201	Aids to Private Organizations		0	0	0	0
58301	Other Grants and Aids GRANTS AND AIDS	_	0 -	0 -	0 -	0
59101	Transfers		0	0	0	0
59801	Reserves		0	0	0	0
	NON-OPERATING COSTS	_	0	0	0	0
	TOTAL BUDGET	\$_	222,375 \$	244,171_\$	251,206 \$	251,206
	RESOURCES					
	Disaster Recovery Revenues	\$	222,375 \$	244,171 \$	251,206 \$	251,206
	TOTAL REVENUES	\$	222,375 \$	244,171 \$	251,206 \$	251,206
		_				

FUND: General Fund FUNCTION: General Government ACTIVITY: Other General Gov't Services DEPARTMENT: Facilities Management Facilities Maintenance COST CENTER: Priority One



Account	Title		Actual FY 14-15	Adopted FY 15-16	Proposed FY 16-17	Adopted FY 16-17
51101	Executive Salaries	\$	0 \$	0 \$	0 \$	0
51201	Regular Salaries & Wages		0	0	0	0
51301 51401	Other Salaries & Wages Overtime		0	0 0	0 0	0
51401	Special pay		0	0	0	0
52101	FICA Taxes		0	0	0	0
52201	Retirement Contributions		0	0	0	0
52301	Life & Health Insurance		0	0	0	0
52401	Workers' Compensation		0	0	0	0
52501	Unemployment Compensation PERSONNEL COSTS	_	0 0	0 0	0 0	0
53101	Professional Services		3,580	0	0	0
53201	Accounting & Auditing		0	0	0	0
53301	Court Reporter Services		0	0	0	0
53401	Other Contractual Services		0	0	0	0
53501	Investigations		0	0	0	0
53601	Pension Benefits		0	0	0	0
54001	Travel & Per Diem		0	0	0	0
54101	Communications		0	0	0	0
54201	Postage & Freight		0	0	0	0
54301	Utility Services		0	0	0	0
54401	Rentals & Leases		0	0	0	0
54501	Insurance		0	0	0	0
54601 54704	Repair & Maintenance Services		224,906	229,040	307,625	307,625
54701 54801	Printing & Binding Promotional Activities		0	0	0	0
54901	Other Current Charges & Obligations		0	0	0	0
55101	Office Supplies		0	0	0	0
55201	Operating Supplies		0	0	0	0
55301	Road Materials & Supplies		0	0	0	0
55401	Books, Publications, Subscriptions & Memberships		0	0	0	0
55501	Training & Registrations		0	0	0	0
55801	Bad Debt		0	0	0	0
55901	Depreciation		0	0	0	0
	OPERATING COSTS	_	228,486	229,040	307,625	307,625
56101	Land		0	0	0	0
56201	Buildings		93,038	55,000	0	0
56259	Bldg Yr End Accruals		0	0	0	0
56301	Improvements Other Than Buildings		10,025	0	0	0
56401	Machinery & Equipment		6,868	20,000	0	0
56501 56601	Construction in Progress Books, Publications & Library Materials		0	0	0 0	0 0
36601	CAPITAL OUTLAY	_	109,932	75,000	0 -	0
	5			_		
57101	Principal		0	0	0	0
57201 57201	Interest		0	0	0	0
57301	Other Debt Service Costs DEBT SERVICE	_	0 -	0 -	0 0	0
	DEBT SERVICE		U	U	U	U
58101	Aids to Governmental Agencies		0	0	0	0
58201	Aids to Private Organizations		0	0	0	0
58301	Other Grants and Aids		0	0	0	0
	GRANTS AND AIDS		0	0	0	0
59101	Transfers		0	0	0	0
59801	Reserves		0	0	0	0
	NON-OPERATING COSTS		0	0	0	0
	TOTAL BUDGET	\$_	338,418 \$	304,040 \$	307,625 \$	307,625
	RESOURCES					
	General Fund Revenues	\$	338,418 \$	304,040 \$	307,625 \$	307,625
	TOTAL REVENUES	\$_	338,418 \$	304,040 \$	307,625 \$	307,625



BUILDING SERVICES DEPARTMENT

-Building Inspections

-Animal Services





MISSION STATEMENT

To provide efficient, responsive services that enhance the quality of life, meet common needs and promote a safe and healthy community.

OBJECTIVES

BUILDING INSPECTIONS DIVISION:

- Review of construction plans prior to permit issuance to ensure structures are designed in accordance with applicable codes.
- Conduct field inspections of permitted structures to ensure compliance with applicable building codes and Land Development Code.
- Provide staff support to the Contractor Competency Board, Board of Electrical Examiners and Inspections Fund Advisory Board.
- Review products, methods and materials for use in construction.
- Investigate complaints of unpermitted work, unlicensed contracting and contractor complaints.

ANIMAL SERVICES DIVISION:

- To ensure and enforce compliance with animal related State statutes and County ordinances.
- To provide education and assistance to the citizens and the pets of Escambia County.
- To humanely provide limited term housing for ill, unwanted, stray, dangerous, and/or injured animals in a safe
 and healthy environment, and to provide a variety of fee supported animal-related services to citizens including
 adoptions, animal tags, owner redemptions, spay/neuter services for adopters, microchip implantation, and
 vaccinations.

GOAL

During Fiscal Year 2016-17, the Building Inspections Department will continue to comply with Section 468.604, Florida Statutes, Responsibilities of Building Code Administrators, Plans Examiners, Inspectors, as well as all other applicable Florida Statutes, Codes, Rules, Regulations, Laws and Ordinances.

During Fiscal Year 2016-17, the Animal Services Division will continue to improve the quality of life for citizens of Escambia County and their pets by providing responsive, effective and humane animal care and control services, and provide community education and outreach regarding humane animal care and welfare.

PERFORMANCE MEASURES

BUILDING INSPECTIONS DIVISION: Performance Measures	FY 2013-14 Actual	FY 2014-15 Actual	FY 2015-16 (Oct - March)	FY 2016-17 Estimate
# of inspections performed	34,491	32,450	15,802	34,764
# of permits issued	19,415	18,786	9,122	20,369
# of plans reviews performed	4,504	4,610	1,919	4,222
% of plans reviewed same day	69%	66%	58%	58%

ANIMAL SERVICES DIVISION:	FY 2013-14	FY 2014-15	FY 2015-16	FY 2016-17
Performance Measures	Actual	Actual	(Oct - March)	Estimate
Live release rate	37%	40%	49%	59%



STATUTORY RESPONSIBILITIES

BUILDING INSPECTIONS DIVISION:

101 Life Safety Code – F.S. Chapter 633.025; Florida Mechanical Code; Florida Plumbing Code & F.S. Chapter 553.01 – 553.14; National Electrical Code & F.S. Chapter 553.15 – 553.23, Florida Gas Code, Florida Building Code & F. S. Chapter 553.75, Florida Energy Code – F.S. Chapter 553.900 – 553.975; Florida Americans With Disabilities Act – F.S. Chapter 553.45 – 553.495; Contractor Licensing; Swimming Pool Code, Florida/County Mobile Homes Installation; F. S. Administrative Rule, Chapter 15C-1.10, Floodplain Management; Florida Fire Code, F.S. Chapter 633.025; Florida Construction Lien Laws – F.S. Chapter 713.135; Funding of the Building Code Administrators and Inspectors Board, F.S. Chapter 468.631; Funding of the Florida Building Commission, F.S. Chapter 553.721; Mandatory Building Inspector Certification, F.S. Chapter 468.601 & 468.633; Carbon Monoxide Detection by Occupancy, F. S. Chapter 509.211

ANIMAL SERVICES DIVISION:

Animals - Florida Statute Chapter 828; Animal Industry - Florida Statute 585.14-585-68; Department of Health - Florida Administrative Code 64B16-29, 64D-3.038, 64D-3.039; Escambia County Animal Control Ordinance - Animal Shelter Section 10-4

ADVISORY BOARDS

Inspection Fund Advisory Board (IFAB)
Escambia County Contractor Competency Board
Escambia County Board of Electrical Examiners

BENCHMARKING

Building Inspections Division

Permit Review Time Frames	Single	Family	Commercial		
	Total Days	% Reviewed Same Day	Total Days	% Reviewed Same Day	
2013 – 2014 Actual	3	68%	10	54%	
2014 – 2015 Actual	3	70%	10	53%	
2015 - 2016 (Oct - Mar)	3	75%	15	54%	

Animal Services Division

Benchmark Data	Escambia County	Benchmark
	Fiscal Year 2014-15	Seminole County
Animal Services:		
Total Adoptions (Dogs/Cats)	1,372 / 771	1,257 / 993
Total Intake (Dogs/Cats)	4,089 / 5,216	3,192 / 5,719
Percentage Adopted of Overall Intake	34% / 15%	39% / 16%

SIGNIFICANT CHANGES FOR FY 2016-2017

During FY 2016/2017, the Building Inspections Division will continue to implement the enhancements related to the recent upgrade to its land development software (Accela Automation) to version 7.3, allowing for further automation, including limited online permitting and utilization of the Accela Inspector app.

No significant changes expected for the Animal Services Division during FY 2016/2017.



	STAFFING ALLOCATION							
Position Classification	Pay <u>Grade</u>	2014-15 <u>Authorized</u>	2015-16 Authorized	2016-17 Adopted				
Administration								
Accountant Administrative Assistant Building Codes Manager Department Director I Department Director II Director's Aide Senior Office Support Assistant	C42 B22 C43 E81 E82 B32 A12	1 0 1 1 0 0	1 1 1 0 1 1	1 1 1 0 1 1				
TOTAL		3	6	6				
Permitting								
Accounting Technician Administrative Assistant Administrative Supervisor Customer Service Technician Records Clerk Senior Office Support Assistant TOTAL	B21 B22 B31 A13 A13	0 1 1 0 0 8	0 0 1 1 1 5 	1 0 1 1 1 4				
1017/12		10	Ü	Ü				
Plumbing/Gas/Mechanical								
Building Codes Inspector BI Chief Construction Supervisor BI Construction Inspector Inspections Supervisor	B21 B32 B22 B31	3 0 0 1	0 1 2 0	0 1 2 0				
TOTAL		4	3	3				



S	TAFFING A	LLOCATION		
Position Classification	Pay <u>Grade</u>	2014-15 Authorized	2015-16 Authorized	2016-17 Adopted
<u>Electrical</u>				
Building Codes Inspector BI Chief Construction Supervisor BI Construction Inspector Inspections Supervisor Lead Building Codes Inspector TOTAL	B21 B32 B22 B31 B22	3 0 0 1 1	0 1 2 0 0	0 1 2 0 0
Building				
Building Codes Inspector BI Chief Construction Supervisor BI Construction Inspector Inspections Supervisor	B21 B32 B22 B31	3 0 0 1	0 1 3 0	0 1 3 0
TOTAL		4	4	4
Combination Inspections				
BI Combination Inspector BI Combination Supervisor	B23 B32	0 0	2 1	2 1
TOTAL		0	3	3
Plans Review				
Plans Examiner Senior Office Support Assistant	B23 A12	1 3	1 2	1 2
TOTAL		4	3	3
Licensing & Investigations				
Building Code Enforcement Official Senior Building Code Enforcement Official Senior Office Support Assistant	B22 B31 A12	2 1 1	2 1 0	2 1 0
TOTAL		4	3	3
Contractor Licensing				
Senior Office Support Assistant	A12	0	1	1
TOTAL		0	1	1



STAFFING ALLOCATION							
Position Classification	Pay <u>Grade</u>	2014-15 Authorized	2015-16 Authorized	2016-17 Adopted			
Animal Services*							
Administrative Supervisor Animal Services Manager Kennel Supervisor Kennel Technician Office Support Assistant Senior Kennel Technician Vet Technician Veterinarian (full-time) TOTAL	B31 D63 B31 A13 A11 B21 B22 D61	0 0 0 0 0 0 0	1 1 7 2 0 2 1	1 1 1 9 0 1 2 1			
Animal Control**							
Animal Control Communications Clerk Animal Control Officer Animal Control Supervisor Lead Animal Control Officer Senior Office Support Assistant TOTAL	A12 B21 B31 B22 A12	0 0 0 0 0	0 12 1 0 1	1 10 1 2 1 1			
TOTAL DEPARTMENT		34	63	65			

^{*}Previously Animal Services was under Community Services **Previously Animal Control was under Corrections

FUND: Inspection Fund FUNCTION: Public Safety ACTIVITY: Protective Inspections DEPARTMENT: Building Services
DIVISION: Administration
COST CENTER: Building Inspections Administration



Account	Title	Actual FY 14-15	Adopted FY 15-16	Proposed FY 16-17	Adopted FY 16-17
51101	Executive Salaries \$	0 \$	0 \$	0 \$	0
51201 51301	Regular Salaries & Wages Other Salaries & Wages	149,531 0	331,098 0	300,086 0	300,086 0
51401	Overtime	0	0	0	0
51501	Special pay	4,800	4,800	4,800	4,800
52101	FICA Taxes	11,357	25,697	23,324	23,324
52201	Retirement Contributions	31,921	40,826	37,245	37,245
52301 52401	Life & Health Insurance Workers' Compensation	19,559 511	54,000 843	54,000 771	54,000 771
52501	Unemployment Compensation	0	0	0	0
0200.	PERSONNEL COSTS	217,679	457,264	420,226	420,226
53101	Professional Services	25,515	0	0	0
53201	Accounting & Auditing	0	0	0	0
53301	Court Reporter Services	0	0	0	0
53401	Other Contractual Services	58,822	57,222	60,200	60,200
53501 53601	Investigations Pension Benefits	0	0	0	0
54001	Travel & Per Diem	3,515	2,800	2,800	2,800
54101	Communications	25,395	36,000	36,000	36,000
54201	Postage & Freight	481	2,000	2,000	2,000
54301	Utility Services	99	0	0	0
54401	Rentals & Leases	536	537	537	537
54501 54601	Insurance Repair & Maintenance Services	6,757 91,755	8,044 93,233	10,236 149,294	10,236 149,294
54701	Printing & Binding	91,755	500	500	500
54801	Promotional Activities	0	0	0	0
54901	Other Current Charges & Obligations	4,286	8,300	8,300	8,300
54931	Host Ordinance Items	0	0	0	0
55101	Office Supplies	3,829	6,000	6,000	6,000
55201	Operating Supplies	3,175	5,000	3,200	3,200
55301 55401	Road Materials & Supplies Books, Publications, Subscriptions & Membersh	0 1,455	0 1,500	0 1,500	0 1,500
55501	Training & Registrations	2,067	3,394	2,000	2,000
55801	Bad Debt	0	100	100	100
55901	Depreciation	1,003	1,094	1,094	1,094
	OPERATING COSTS	228,688	225,724	283,761	283,761
56101	Land	0	0	0	0
56201	Buildings	0	0	0	0
56301	Improvements Other Than Buildings	0	0	0	0
56401 56499	Machinery & Equipment Equip YR End Reclass	81,440 (81,440)	0	0	0
56501	Construction in Progress	(81,440)	0	0	0
56601	Books, Publications & Library Materials	0	0	0	0
	CAPITAL OUTLAY	0	0	0	0
57101	Principal	0	0	0	0
57201	Interest	0	0	0	0
57301	Other Debt Service Costs	0	0		0
	DEBT SERVICE	0	0	0	0
58101	Aids to Governmental Agencies	0	0	0	0
58201	Aids to Private Organizations	0	0	0	0
58301	Other Grants and Aids GRANTS AND AIDS	0 -	0 -	0 -	0
59101	Transfers	0	0	0	0
59801	Reserves	0 -	0	0	0
	NON-OPERATING COSTS	U	U	U	U
	TOTAL BUDGET \$	446,367 \$	682,988 \$	703,987 \$	703,987
	RESOURCES				
		440.007.0	000.000.0	500 /07 *	F00 10=
	Inspection Revenues \$ \$5 Construction Tech Fees	446,367 \$ 0	682,988 \$ 0	599,487 \$ 110,000	599,487 110,000
	Less: 5% Anticipated Receipts	0	0	110,000 (5,500)	110,000 (5,500)
		Ŭ	Ŭ	(3,000)	(0,000)
	TOTAL REVENUES \$	446,367 \$	682,988 \$	703,987 \$	703,987
	-				

FUND: Inspection Fund FUNCTION: Public Safety ACTIVITY: Protective Inspections DEPARTMENT: Building Services
DIVISION: Inspections
COST CENTER: Building Section



Account	Title	Actual FY 14-15	Adopted FY 15-16	Proposed FY 16-17	Adopted FY 16-17
54404	For the Orbeits	0.0	0.0	0.0	•
51101	Executive Salaries \$	0 \$	0 \$	0 \$	0
51201	Regular Salaries & Wages	76,016	144,934	147,429	147,429
51301 51401	Other Salaries & Wages Overtime	0 24,408	0	0	0
51501	Special pay	24,400	0	0	0
52101	FICA Taxes	7,366	11,088	11,278	11,278
52201	Retirement Contributions	5,887	10,521	13,986	13,986
52301	Life & Health Insurance	468,206	36,000	36,000	36,000
52401	Workers' Compensation	20,832	2,433	3,714	3,714
52501	Unemployment Compensation	3,256	0	0	0
52601	OPEB-Other Post Emp Benefits	8,055	0	0	0
	PERSONNEL COSTS	614,025	204,976	212,407	212,407
53101	Professional Services	0	0	0	0
53201	Accounting & Auditing	0	0	0	0
53301	Court Reporter Services	0	0	0	0
53401	Other Contractual Services	0	0	0	0
53501	Investigations	0	0	0	0
53601	Pension Benefits	0	0	0	0
54001	Travel & Per Diem	2,868	500	2,500	2,500
54101	Communications	14	300	300	300
54201 54301	Postage & Freight	0	0	0	0
54401	Utility Services Rentals & Leases	0	0	0	0
54501	Insurance	0	0	0	0
54601	Repair & Maintenance Services	0	650	500	500
54701	Printing & Binding	48	450	450	450
54801	Promotional Activities	0	0	0	0
54901	Other Current Charges & Obligations	28,540	33,600	31,750	31.750
54931	Host Ordinance Items	0	0	0	0
55101	Office Supplies	522	500	500	500
55201	Operating Supplies	5,052	15,000	10,000	10,000
55301	Road Materials & Supplies	0	0	0	0
55401	Books, Publications, Subscriptions & Members	1,811	1,800	1,800	1,800
55501	Training & Registrations	989	1,302	1,300	1,300
55801	Bad Debt	0	0	0	0
55901	Depreciation OPERATING COSTS	2,803 42,647	1,641 55,743	1,641 50,741	1,641 50,741
=0.404		,	,	•	ŕ
56101	Land	0	0	0	0
56201	Buildings	0	0	0	0
56301 56401	Improvements Other Than Buildings	0	0 0	0 0	0
56501	Machinery & Equipment Construction in Progress	0	0	0	0
56601	Books, Publications & Library Materials	0	0	0	0
30001	CAPITAL OUTLAY	0	0	0	0
57101	Principal	0	0	0	0
57201	Interest	0	0	0	0
57301	Other Debt Service Costs	0	0	0	0
	DEBT SERVICE	0	0	0	0
58101	Aids to Governmental Agencies	0	0	0	0
58201	Aids to Private Organizations	0	0	0	0
58301	Other Grants and Aids	0	0	0	0
	GRANTS AND AIDS	0	0	0	0
59101	Transfers	0	0	0	0
59801	Reserves	0	0	0	0
	NON-OPERATING COSTS	0	0	0	0
	TOTAL BUDGET \$	656,672 \$	260,719 \$	263,148 \$	263,148
	RESOURCES				
	Building Inspection Fees \$	615,682 \$	625,000 \$	625,000 \$	625,000
	Sign Inspection Fees	8,654	9,200	8,500	8,500
	Setback Inspection Fees	12,998	10,000	11,000	11,000
	Other Inspection Fund Revenues	19,338	(351,271)	(349,127)	(349,127)
	Less: 5% Anticipated Receipts	0	(32,210)	(32,225)	(32,225)
	TOTAL REVENUES \$	656,672 \$	260,719 \$	263,148 \$	263,148
	TOTAL REVENUES \$	\$ \$	<u>200,719</u> \$	203,148	263,1

FUND: Inspection Fund FUNCTION: General Government ACTIVITY: Comprehensive Planning DEPARTMENT: Building Services
DIVISION: Permitting
COST CENTER: Permitting



Account	Title	Actual FY 14-15	Adopted FY 15-16	Proposed FY 16-17	Adopted FY 16-17
51101	Executive Salaries \$	0 \$	0 \$	0 \$	0
51201	Regular Salaries & Wages	307,845	244,442	261,630	261,630
51301	Other Salaries & Wages	0	0	0	0
51401	Overtime	21,697	0	0	0
51501 52101	Special pay FICA Taxes	0 24,243	0 18,700	0 20,015	0 20,015
52201	Retirement Contributions	25,375	17,748	22,384	22,384
52301	Life & Health Insurance	62,030	72,000	72.000	72.000
52401	Workers' Compensation	843	612	663	663
52501	Unemployment Compensation	0	0	0	0
	PERSONNEL COSTS	442,033	353,502	376,692	376,692
53101	Professional Services	0	0	0	0
53201	Accounting & Auditing	0	0	0	0
53301	Court Reporter Services	0	0	0	0
53401	Other Contractual Services	0	0	0	0
53501	Investigations	0	0	0 0	0
53601 54001	Pension Benefits Travel & Per Diem	2,758	0	0	0
54101	Communications	1,350	1,200	1,200	1,200
54201	Postage & Freight	0	100	100	100
54301	Utility Services	0	0	0	0
54401	Rentals & Leases	0	0	0	0
54501	Insurance	0	0	0	0
54601	Repair & Maintenance Services	330	1,000	500	500
54701	Printing & Binding	0	500	500	500
54801	Promotional Activities	0	0	0	0
54901	Other Current Charges & Obligations	37,629	49,200	41,100	41,100
54931	Host Ordinance Items	106	0	0	0
55101	Office Supplies	4,296	5,000	5,000	5,000
55201	Operating Supplies	376	1,000	1,000	1,000
55301 55401	Road Materials & Supplies Books, Publications, Subscriptions & Members	0	0 1,500	0 1,000	1,000
55501	Training & Registrations	1,099	2,444	2,000	2,000
55801	Bad Debt	0	0	2,000	2,000
55901	Depreciation	3,261	3,556	3,556	3,556
-	OPERATING COSTS	51,205	65,500	55,956	55,956
56101	Land	0	0	0	0
56201	Buildings	0	0	0	0
56301	Improvements Other Than Buildings	0	0	0	0
56401	Machinery & Equipment	0	0	0	0
56501	Construction in Progress	0	0	0	0
56601	Books, Publications & Library Materials	0	0	0	0
	CAPITAL OUTLAY	0	0	0	0
57101	Principal	0	0	0	0
57201	Interest	0	0	0	0
57301	Other Debt Service Costs	0	0	0	0
	DEBT SERVICE	0	0	0	0
58101	Aids to Governmental Agencies	0	0	0	0
58201	Aids to Private Organizations	0	0	0	0
58301	Other Grants and Aids GRANTS AND AIDS	0 0	0 0	0 0	0
59101	Transfers	0	0	0	0
59801	Reserves NON-OPERATING COSTS	0 0	0 0	0 -	0
	TOTAL BUDGET \$	493,238 \$	419,002 \$	432,648 \$	432,648
	PERCURPAGE				
	RESOURCES				
	Permit Application Processing Fee \$	517,468 \$	475,000 \$	490,000 \$	490,000
	Copies & Research	6,288	2,500	4,000	4,000
	Interest Earnings Miscellaneous Revenues	28,285 17,694	20,000 7,400	18,000 15,000	18,000 15,000
	State Surcharge - Amount Retained	9,180	6,800	8,000	8,000
	Other Inspection Fund Revenues	(85,678)	(67,113)	(75,602)	(75,602)
	Less: 5% Anticipated Receipts	0	(25,585)	(26,750)	(26,750)
	• • • • • • • • • • • • • • • • • • • •		/		. ,
	TOTAL REVENUES \$	493,238 \$	419,002 \$	432,648 \$	432,648

FUND: Inspection Fund DEPARTMENT: Building Services FUNCTION: Public Safety DIVISION: Inspections ACTIVITY: Protective Inspections COST CENTER: Electrical Section



Account	Title	Actual FY 14-15	Adopted FY 15-16	Proposed FY 16-17	Adopted FY 16-17
51101	Executive Salaries \$	0 \$	0 \$	0 \$	0
51201	Regular Salaries & Wages	219,936	137,946	162,496	162,496
51301	Other Salaries & Wages	0	0	0	0
51401	Overtime	7,150	0	0	0
51501 52101	Special pay FICA Taxes	0 16,274	0 10,552	0	12.430
52101	Retirement Contributions	18,751	10,015	12,430 12,220	12,430 12,220
52301	Life & Health Insurance	45,174	27,000	27,000	27,000
52401	Workers' Compensation	6,495	3,402	4,094	4,094
52501	Unemployment Compensation	0	0	0	0
	PERSONNEL COSTS	313,780	188,915	218,240	218,240
53101	Professional Services	0	0	0	0
53201	Accounting & Auditing	0	0	0	0
53301	Court Reporter Services	0	0	0	0
53401	Other Contractual Services	0	0	0	0
53501 53601	Investigations Pension Benefits	0	0	0	0
54001	Travel & Per Diem	867	500	1,000	1,000
54101	Communications	227	300	300	300
54201	Postage & Freight	0	0	0	0
54301	Utility Services	0	0	0	0
54401	Rentals & Leases	0	0	0	0
54501	Insurance	0	0	0	0
54601	Repair & Maintenance Services	0	650	500	500
54701	Printing & Binding	0	450	300	300
54801 54901	Promotional Activities Other Current Charges & Obligations	0 9,640	0 12,500	0 11,250	0 11,250
54931	Host Ordinance Items	9,040	12,500	0	11,230
55101	Office Supplies	26	500	300	300
55201	Operating Supplies	14,408	15,000	12,000	12,000
55301	Road Materials & Supplies	0	0	0	0
55401	Books, Publications, Subscriptions & Membersh	2,748	1,800	1,500	1,500
55501	Training & Registrations	995	1,314	1,300	1,300
55801	Bad Debt	0	0	0	0
55901	Depreciation	2,281	1,648	1,648	1,648
	OPERATING COSTS	31,193	34,662	30,098	30,098
56101	Land	0	0	0	0
56201 56301	Buildings Improvements Other Than Buildings	0	0 0	0 0	0
56401	Machinery & Equipment	0	0	0	0
56501	Construction in Progress	0	0	0	0
56601	Books, Publications & Library Materials	0	0	0	0
	CAPITAL OUTLAY	0	0	0	0
57101	Principal	0	0	0	0
57201	Interest	0	0	0	0
57301	Other Debt Service Costs	0	0	0	0
	DEBT SERVICE	0	0	0	0
58101	Aids to Governmental Agencies	0	0	0	0
58201	Aids to Private Organizations	0	0	0	0
58301	Other Grants and Aids	0	0	0	0
	GRANTS AND AIDS	0	0	0	0
59101	Transfers	0	0	0	0
59801	Reserves	0	0	0	0
	NON-OPERATING COSTS	0	0	0	0
	TOTAL BUDGET \$	344,972 \$	223,577 \$	248,338 \$	248,338
	Ψ	<u> </u>	Ψ	Σ.0,000 Ψ	2 10,000
	RESOURCES				
	Electrical Inspection Revenue \$	239,679 \$	205,000 \$	210,000 \$	210,000
	Other Inspection Fund Revenue	105,293	28,827	48,838	48,838
	Less: 5% Anticipated Receipts	005,293	(10,250)	(10,500)	(10,500)
		J	(.0,200)	(.5,555)	(10,000)
	TOTAL REVENUES \$	344,972 \$	223,577 \$	248,338 \$	248,338

FUND: Inspection Fund FUNCTION: Public Safety ACTIVITY: Protective Inspections BUREAU: Building Services
DIVISION: Contractor Licensing
COST CENTER: Administration



	Account	Title	Actual FY 14-15	Adopted FY 15-16	Proposed FY 16-17	Adopted FY 16-17
Section Regular Salaries & Wages						
51310 Other Salarices & Wages 0	51101	Executive Salaries \$	0 \$	0 \$	0 \$	0
St401 Overtime						,
51501 Special pay						
S2101 FICA Taxes 0						
S2201 Reirement Contributions						
S2301 Life & Health Insurance 0 9,000 9,000 9,000 5,2401 Morterst Compensation 0 0 0 0 0 0 0 S2501 Unemployment Compensation 0 0 0 0 0 0 0 0 PRESONNEL COSTS 0 37,028 37,932 37,932 37,932 37,932 37,932 37,932 37,932 37,932 37,932 37,932 37,932 37,932 37,932 37,932 37,932 37,932 37,932 37,932 37,932 37,932 37,932 37,932 37,932 37,932 37,932 37,932 37,932 37,932 37,932 37,932 37,932 37,932 37,932 37,932 37,932 37,932 37,932 37,932 37,932 37,932 37,932 37,932 37,932 37,932 37,932 37,932 37,932 37,932 37,932 37,932 37,932 37,932 37,932 37,932 37,932 37,932 37,932 37,932 37,932 37,932 37,932 37,932 37,932 37,932 37,932 37,932 37,932 37,932 37,932 37,932 37,932 37,932 37,932 37,932 37,932 37,932 37,932 37,932 37,932 37,932 37,932 37,932 37,932 37,932 37,932 37,932 37,932 37,932 37,932 37,932 37,932 37,932 37,932 37,932 37,932 37,932 37,932 37,932 37,932 37,932 37,932 37,932 37,932 37,932 37,932 37,932 37,932 37,932 37,932 37,932 37,932 37,932 37,932 37,932 37,932 37,932 37,932 37,932 37,932 37,932 37,932 37,932 37,932 37,932 37,932 37,932 37,932 37,932 37,932 37,932 37,932 37,932 37,932 37,932 37,932 37,932 37,932 37,932 37,932 37,932 37,932 37,932 37,932 37,932 37,932 37,932 37,932 37,932 37,932 37,932 37,932 37,932 37,932 37,932 37,932 37,932 37,932 37,932 37,932 37,932 37,932 37,932 37,932 37,932 37,932 37,932 37,932 37,932 37,932 37,932 37,932 37,932 37,932 37,932 37,932 37,932 37,932 37,932 37,932 37,932 37,932 37,932 37,932 37,932 37,932 37,932 37,932 37,932 37,932 37,932 37,932 37,932 37,932 37,932 37,932 37,932 37,932 37,932 37,932 37,932 37,932 37,932					,	
S2401 Workers Compensation 0						
PERSONNEL COSTS	52401	Workers' Compensation	0	61	63	63
S3101 Professional Services 0 0 0 0 0 0 0 0 0	52501					
S201 Accounting & Auditing 0		PERSONNEL COSTS	0	37,028	37,932	37,932
53301 Court Reporter Services 0 0 0 0 53401 Other Contractual Services 0 0 0 0 53501 Investigations 0 0 0 0 0 5401 Traval & Per Diem 0 250 250 250 250 5401 Traval & Per Diem 0 0 0 0 0 0 0 0 0 0 0 0 0 0 0 0 0 0 0 0 0 0 0 0 0 0 0 0 0 0 0 0 0 0 0 0 0 0 0 0 0 0 0 0 0 0 0 0 0 0 0 0 0 0 0 0 0 0 0 0 0 0 0 0 0 0 0 0 0 0 0 0 0	53101	Professional Services				
S3401 Other Contractual Services						
5301 Investigations 0		·				
54001 Travel & Per Diem 0 250 250 250 250 250 250 250 250 250 250 250 250 250 250 250 250 250 250 250 250 250 250 250 250 250 250 250 250 250 250 250 250 250 250 250 250 250 250 250 250 250 250 250 250 250 250 250 250 250 250 250 250 250 250 250 250 250 250 250 250 250 250 250 250 250 250 250 250 250 250 250 250 250 250 250 250 250 250 250 250 250 250 250 250 250 250 250 250 250 250 250 250 250 250 250 250 250 250 250 250 250 250 250 250 250 250 250 250 250 250 250 250 250 250 250 250 250 250 250 250 250 250 250 250 250 250 250 250 250 250 250 250 250 250 250 250 250 250 250 250 250 250 250 250 250 250 250 250 250 250 250 250 250 250 250 250 250 250 250 250 250 250 250 250 250 250 250 250 250 250 250 250 250 250 250 250 250 250 250 250 250 250 250 250 250 250 250 250 250 250 250 250 250 250 250 250 250 250 250 250 250 250 250 250 250 250 250 250 250 250 250 250 250 250 250 250 250 250 250 250 250 250 250 250 250 250 250 250 250 250 250 250 250 250 250 250 250 250 250 250 250 250 250 250 250 250 250 250 250 250 250 250 250 250 250 250 250 250 250 250 250 250 250 250 250 250 250 250 250 250 250 250 250 250 250 250 250 250 250 250 250 250 250 250 250 250 250 250 250 250 250 250 250 250 250 250 250 250 250 250 250 250 250 250 250 250 250 250 250 250 250 250 250 250 250 250 250 250 250 250 250 250 250 250 250 250 250 250 250 250 250 250 250 250 250 25						
54101 Communications						
54201 Postage & Freight 0						
54301 Utility Services						
Section Sect				0		
Separt A Maintenance Services 0						
54701	54501	Insurance	0	0	0	0
54801 Promotional Activities 0 0 0 0 0 0 0 0 0	54601	Repair & Maintenance Services	0	100	100	100
S4901 Other Current Charges & Obligations 0 6,125 4,975 4,975 54931 Host Ordinance tems 0 0 0 0 0 0 0 5500 5500 5500 55201 Operating Supplies 0 0 0 0 0 0 0 0 0						
Host Ordinance Items						
55101 Office Supplies				,	,	,
S201 Operating Supplies						
55301 Road Materials & Supplies 0 0 0 0 0 0 0 0 0						
S5401 Books, Publications, Subscriptions & Memberships 0						
55501 Training & Registrations 0 245 250 250 250 250 250 250 250 250 250 250 250 250 250 250 250 250 250 250 250 250 250 250 250 250 250 250 250 250 250 250 250 250 250 250 250 250 250 250 250 250 250 250 250 250 250 250 250 250 250 250 250 250 250 250 250 250 250 250 250 250 250 250 250 250 250 250 250 250 250 250 250 250 250 250 250 250 250 250 250 250 250 250 250 250 250 250 250 250 250 250 250 250 250 250 250 250 250 250 250 250 250 250 250 250 250 250 250 250 250 250 250 250 250 250 250 250 250 250 250 250 250 250 250 250 250 250 250 250 250 250 250 250 250 250 250 250 250 250 250 250 250 250 250 250 250 250 250 250 250 250 250 250 250 250 250 250 250 250 250 250 250 250 250 250 250 250 250 250 250 250 250 250 250 250 250 250 250 250 250 250 250 250 250 250 250 250 250 250 250 250 250 250 250 250 250 250 250 250 250 250 250 250 250 250 250 250 250 250 250 250 250 250 250 250 250 250 250 250 250 250 250 250 250 250 250 250 250 250 250 250 250 250 250 250 250 250 250 250 250 250 250 250 250 250 250 250 250 250 250 250 250 250 250 250 250 250 250 250 250 250 250 250 250 250 250 250 250 250 250 250 250 250 250 250 250 250 250 250 250 250 250 250 250 250 250 250 250 250 250 250 250 250 250 250 250 250 250 250 250 250 250 250 250 250 250 250 250 250 250 250 250 250 250 250 250 250 250 250 250 250 250 250 250 250 250 250 250 250 250 250 250 250 250 2		• •				
55801 Bad Deft		· · · · · · · · · · · · · · · · · · ·				
OPERATING COSTS 0 7,220 7,575 7,575 56101 Land 0 0 0 0 0 56201 Buildings 0 0 0 0 0 56301 Improvements Other Than Buildings 0 0 0 0 0 56401 Machinery & Equipment 0 0 0 0 0 0 0 0 0 0 0 0 0 0 0 0 0 0 0 0 0 0 0 0 0 0 0 0 0 0 0 0 0 0 0 0 0 0 0 0 0 0 0 0 0 0 0 0 0 0 0 0 0 0 0 0 0 0 0 0 0 0 0 0 0 0 0 0 0 <td< td=""><td></td><td></td><td></td><td></td><td></td><td></td></td<>						
Second Continue	55901	Depreciation	0	0	0	0
Secondary		OPERATING COSTS	0	7,220	7,575	7,575
Improvements Other Than Buildings	56101	Land	0	0	0	0
56401 Machinery & Equipment 0 0 0 0 56501 Construction in Progress 0 0 0 0 0 56601 Books, Publications & Library Materials 0 0 0 0 0 57101 Principal 0 0 0 0 0 57201 Interest 0 0 0 0 0 57301 Other Debt Service Costs 0 0 0 0 0 58101 Aids to Governmental Agencies 0 0 0 0 0 0 58201 Aids to Governmental Agencies 0 0 0 0 0 0 0 0 0 0 0 0 0 0 0 0 0 0 0 0 0 0 0 0 0 0 0 0 0 0 0 0 0 0 0 0 0 0	56201	Buildings	0	0	0	0
Second Construction in Progress 0	56301	Improvements Other Than Buildings	0	0	0	0
56601 Books, Publications & Library Materials 0 0 0 0 57101 Principal 0 0 0 0 0 57201 Interest 0 0 0 0 0 57301 Other Debt Service Costs 0 0 0 0 0 58101 Aids to Governmental Agencies 0 0 0 0 0 58201 Aids to Governmental Agencies 0 0 0 0 0 58301 Other Grants and Aids 0 0 0 0 0 58301 Other Grants and Aids 0 0 0 0 0 58301 Transfers 0 0 0 0 0 0 59801 Transfers 0 0 0 0 0 0 59801 Reserves 0 0 0 0 0 0 0 TOTAL BUDGET \$ 0						
CAPITAL OUTLAY						
57201 Interest 0 0 0 0 0 0 0 0 0 0 0 0 0 0 0 0 0 0 0 0 0 0 0 0 0 0 0 0 0 0 0 0 0 0 0 0 0 0 0 0 0 0 0 0 0 0 0 0 0 0 0 0 0 0 0 0 0 0 0 0 0 0 0 0 0 0 0 0 0 0 0 0 0 0 0 0 0 0 0 0 0 0 0 0 0 0 0 0 0 0 0 0 0 0 0 0 0 0 0 0 0 0 0 0 <t< td=""><td>56601</td><td></td><td></td><td></td><td></td><td></td></t<>	56601					
57201 Interest 0 0 0 0 0 0 0 0 0 0 0 0 0 0 0 0 0 0 0 0 0 0 0 0 0 0 0 0 0 0 0 0 0 0 0 0 0 0 0 0 0 0 0 0 0 0 0 0 0 0 0 0 0 0 0 0 0 0 0 0 0 0 0 0 0 0 0 0 0 0 0 0 0 0 0 0 0 0 0 0 0 0 0 0 0 0 0 0 0 0 0 0 0 0 0 0 0 0 0 0 0 0 0 0 <t< td=""><td>57101</td><td>Principal</td><td>0</td><td>0</td><td>0</td><td>0</td></t<>	57101	Principal	0	0	0	0
57301 Other Debt Service Costs DEBT SERVICE 0 0 0 0 58101 Aids to Governmental Agencies 0 0 0 0 0 58201 Aids to Private Organizations 0 0 0 0 0 58301 Other Grants and Aids 0 0 0 0 0 59101 Transfers 0 0 0 0 0 59801 Reserves 0 0 0 0 0 NON-OPERATING COSTS 0 0 0 0 0 0 TOTAL BUDGET \$ 0 \$ 44,248 \$ 45,507 \$ 45,507 RESOURCES Const Ind Renewals - Active \$ 78,996 \$ 85,000 \$ 75,000 \$ 5,500 Exams 8,100 5,809 7,100 5,500 5,500 \$ 5,500 \$ 5,500 \$ 5,500 \$ 5,500 \$		·				
DEBT SERVICE						
58201 Aids to Private Organizations 0 0 0 0 0 0 0 0 0 0 0 0 0 0 0 0 0 0 0 0 0 0 0 0 0 0 0 0 0 0 0 0 0 0 0 0 0 0 0 0 0 0 0 0 0 0 0 0 0 0 0 0 0 0 0 0 0 0 0 0 0 0 0 0 0 0 0 0 0 0 0 0 0 0 0 0 0 0 0 0 0 0 0 0 0 0 0 0 0 0 0 0 0 0 0 0 0 0 0 0 0 0 0	07001	-				
58201 Aids to Private Organizations 0 0 0 0 0 0 0 0 0 0 0 0 0 0 0 0 0 0 0 0 0 0 0 0 0 0 0 0 0 0 0 0 0 0 0 0 0 0 0 0 0 0 0 0 0 0 0 0 0 0 0 0 0 0 0 0 0 0 0 0 0 0 0 0 0 0 0 0 0 0 0 0 0 0 0 0 0 0 0 0 0 0 0 0 0 0 0 0 0 0 0 0 0 0 0 0 0 0 0 0 0 0 0	58101	Aids to Governmental Agencies	0	0	0	0
58301 Other Grants and Aids GRANTS AND AIDS 0 0 0 0 59101 Transfers 0 0 0 0 0 59801 Reserves NON-OPERATING COSTS 0 0 0 0 0 TOTAL BUDGET \$ 0 \$ 44,248 \$ 45,507 \$ 45,507 RESOURCES Const Ind Renewals - Active Const Ind Renewals - Inactive Exams \$ 78,996 \$ 85,000 \$ 75,000 \$ 75,000 5,500 5,500 5,500 5,500 5,500 6,000 6,000 6,000 6,000 6,000 6,000 Changes in Categories 8,100 6,150 7,200 6,000 7,200 6,000 6,000 6,000 6,000 6,000 6,000 6,000 6,000 6,000 6,000 6,000 6,000 6,000 6,000 6,000 6,000 6,000 6,000 6,000 6,000 6,000 6,000 6,000 6,000 6,000 6,000 6,000 6,000 6,000 6,000 6,000 6,000 6,000 6,000 6,000 6,000 6,000 6,000 6,000 6,000 6,000 6,000 6,000 6,000 6,000 6,000 6,000 6,000 6,000 6,000 6,000 6,000 6,000 6,000 6,000 6,000 6,000 6,000 6,000 6,000 6,000 6,000 6,000 6,000 6,000 6,000 6,000 6,000 6,000 6,000 6,000 6,000 6,000 6,000 6,000 6,000 6,000 6,000 6,000 6,000 6,000 6,000 6,000 6,000 6,000 6,000 6,000 6,000 6,000 6,000 6,000 6,000 6,000 6,000 6,000 6,000 6,000 6,000 6,000 6,000 6,000 6,000 6,000 6,000 6,000 6,000 6,000 6,000 6,000 6,000 6,000 6,000 6,000 6,000 6,000 6,000 6,000 6,000 6,000 6,000 6,000 6,000 6,000 6,000 6,000 6,000 6,000 6,000 6,000 6,000 6,000 6,000 6,000 6,000 6,000 6,000 6,000 6,000 6,000 6,000 6,000 6,000 6,000 6,000 6,000 6,000 6,000 6,000			0	0		
59101 Transfers 0 0 0 0 0 0 0 0 0 0 0 0 0 0 0 0 0 0 0 0 0 0 0 0 0 0 0 0 0 0 0 0 0 0 0 0 0 0 0 0 0 0 0 0 0 0 0 0 0 0 0 0 0 0 0 0 0 0 0 0 0 0 0 0 0 0 0 0 0 0 0 0 0 0 0 0 0 0 0 0 0 0 0 0 0 0 0 0 0 0 0 0 0 0 0 0 0 0 0 0 0 0 0 0 <	58301		0	0	0	0
59801 Reserves NON-OPERATING COSTS 0 0 0 0 0 0 0 0 0 0 0 0 0 0 0 0 0 0 0 0 0 0 0 0 0 0 0 0 0 0 0 0 0 0 0 0 0 0 0 0 0 0 0 0 0 0 0 0 0 0 0 0 0 0 0 0 0 0 0 0 0 0 0 0 0 0 0 0 0 0 0 0 0 0 0 0 0 0 0 0 0 0 0 0 0 0 0 0 0 0 0 0 0 0 0 0 0 0 0 0 0 0 0 <		GRANTS AND AIDS	0	0	0	0
NON-OPERATING COSTS 0 0 0 0 0 TOTAL BUDGET \$ 0 \$ 44,248 \$ 45,507 \$ 45,507 \$ 45,507 \$ 45,507 RESOURCES Const Ind Renewals - Active \$ 78,996 \$ 85,000 \$ 75,000 \$ 75,000 \$ 75,000 \$ 5,500 Const Ind Renewals - Inactive 5,809 7,100 5,500 5,500 5,500 Exams 8,100 5,800 7,000 7,000 7,000 Contribution Certification Fees 6,150 7,200 6,000 6,000 6,000 Changes in Categories 14,591 16,200 13,750 13,750 13,750 Other Inspection Fund Revenues (113,646) (70,987) (56,380) (56,380) (56,380) Less: 5% Anticipated Receipts 0 (6,065) (5,363) (5,363)	59101	Transfers	0	0	0	0
TOTAL BUDGET \$ 0 \$ 44,248 \$ 45,507 \$ 45,507 \$ RESOURCES Const Ind Renewals - Active \$ 78,996 \$ 85,000 \$ 75,000 \$ 75,000 Const Ind Renewals - Inactive 5,809 7,100 5,500 5,500 Exams 8,100 5,800 7,000 7,000 Contribution Certification Fees 6,150 7,200 6,000 6,000 Changes in Categories 14,591 16,200 13,750 13,750 Other Inspection Fund Revenues (113,646) (70,987) (56,380) (56,380) Less: 5% Anticipated Receipts 0 (6,065) (5,363)	59801	Reserves	0	0	0	0
RESOURCES Const Ind Renewals - Active \$ 78,996 \$ 85,000 \$ 75,000 \$ 75,000 Const Ind Renewals - Inactive 5,809 7,100 5,500 5,500 Exams 8,100 5,800 7,000 7,000 Contribution Certification Fees 6,150 7,200 6,000 6,000 Changes in Categories 14,591 16,200 13,750 13,750 Other Inspection Fund Revenues (113,646) (70,987) (56,380) (56,380) Less: 5% Anticipated Receipts 0 (6,065) (5,363) (5,363)		NON-OPERATING COSTS	0	0	0	0
Const Ind Renewals - Active \$ 78,996 \$ 85,000 \$ 75,000 \$ 75,000 Const Ind Renewals - Inactive 5,809 7,100 5,500 5,500 Exams 8,100 5,800 7,000 7,000 Contribution Certification Fees 6,150 7,200 6,000 6,000 Changes in Categories 14,591 16,200 13,750 13,750 13,750 Other Inspection Fund Revenues (113,646) (70,987) (56,380) (56,380) Less: 5% Anticipated Receipts 0 (6,065) (5,363) (5,363)		TOTAL BUDGET \$	0 \$	44,248 \$	45,507 \$	45,507
Const Ind Renewals - Inactive 5,809 7,100 5,500 5,500 Exams 8,100 5,800 7,000 7,000 Contribution Certification Fees 6,150 7,200 6,000 6,000 Changes in Categories 14,591 16,200 13,750 13,750 Other Inspection Fund Revenues (113,646) (70,987) (56,380) (56,380) Less: 5% Anticipated Receipts 0 (6,065) (5,363) (5,363)		RESOURCES				
Const Ind Renewals - Inactive 5,809 7,100 5,500 5,500 Exams 8,100 5,800 7,000 7,000 Contribution Certification Fees 6,150 7,200 6,000 6,000 Changes in Categories 14,591 16,200 13,750 13,750 Other Inspection Fund Revenues (113,646) (70,987) (56,380) (56,380) Less: 5% Anticipated Receipts 0 (6,065) (5,363) (5,363)		Const Ind Renewals - Active	78 996 ¢	\$5,000 \$	75,000 \$	75 000
Exams 8,100 5,800 7,000 7,000 Contribution Certification Fees 6,150 7,200 6,000 6,000 Changes in Categories 14,591 16,200 13,750 13,750 Other Inspection Fund Revenues (113,646) (70,987) (56,380) (56,380) Less: 5% Anticipated Receipts 0 (6,065) (5,363) (5,363)						
Contribution Certification Fees 6,150 7,200 6,000 6,000 Changes in Categories 14,591 16,200 13,750 13,750 Other Inspection Fund Revenues (113,646) (70,987) (56,380) (56,380) Less: 5% Anticipated Receipts 0 (6,065) (5,363) (5,363)						
Changes in Categories 14,591 16,200 13,750 13,750 Other Inspection Fund Revenues (113,646) (70,987) (56,380) (56,380) Less: 5% Anticipated Receipts 0 (6,065) (5,363) (5,363)						
Less: 5% Anticipated Receipts 0 (6,065) (5,363) (5,363)						13,750
TOTAL REVENUES \$ 0 \$ 44,248 \$ 45,507 \$ 45,507		Less: 5% Anticipated Receipts	0	(6,065)	(5,363)	(5,363)
10 THE NEVEROLD 4 0 44,240 43,307 3 45,307		TOTAL REVENUES		44 248 ¢	45 507 €	<i>1</i> 5 507
		- STALKEVEROLS	<u>_</u> _	77,240 \$	1 υ,υυ <i>ι</i> φ	40,007

FUND: Inspection Fund DEPARTMENT: Building Services FUNCTION: Public Safety DIVISION: Inspections ACTIVITY: Protective Inspections COST CENTER: Plans Review



Account	Title	Actual FY 14-15	Adopted FY 15-16	Proposed FY 16-17	Adopted FY 16-17
51101	Executive Salaries \$	0 \$	0 \$	0 \$	0
51201	Regular Salaries & Wages	121,906	124,020	93,453	93,453
51301	Other Salaries & Wages	0	0	0	0
51401	Overtime	1,932	0	0	0
51501 52101	Special pay FICA Taxes	0 9,242	9,488	7,149	7,149
52201	Retirement Contributions	11,093	11,182	7,028	7,028
52301	Life & Health Insurance	11,576	27,000	27,000	27,000
52401	Workers' Compensation	338	310	236	236
52501	Unemployment Compensation	0	0	0	0
	PERSONNEL COSTS	156,086	172,000	134,866	134,866
53101	Professional Services	0	0	0	0
53201	Accounting & Auditing	0	0	0	0
53301	Court Reporter Services	0	0	0	0
53401	Other Contractual Services	0	0	0	0
53501	Investigations	0	0	0	0
53601 54001	Pension Benefits Travel & Per Diem	0	0 100	0 100	100
54101	Communications	247	230	300	300
54201	Postage & Freight	6	0	0	0
54301	Utility Services	0	0	0	0
54401	Rentals & Leases	0	0	0	0
54501	Insurance	0	0	0	0
54601	Repair & Maintenance Services	0	300	200	200
54701	Printing & Binding	0	200	100	100
54801	Promotional Activities	0	0	0	0
54901	Other Current Charges & Obligations	13,000	13,250	12,750	12,750
54931	Host Ordinance Items	0	0	0	0
55101	Office Supplies	415	1,500	1,000	1,000
55201	Operating Supplies	296	500	500	500
55301	Road Materials & Supplies	0	0	0	0
55401	Books, Publications, Subscriptions & Members		1,500	1,000	1,000
55501	Training & Registrations	100	1,240	1,000	1,000
55801 55901	Bad Debt	0	0 1,094	0 1,094	0 1,094
55901	Depreciation OPERATING COSTS	1,253 16,489	19,914	18,044	18,044
	0. 2	10,100	.0,0	.0,0	.0,0
56101	Land	0	0	0	0
56201	Buildings	0	0	0	0
56301	Improvements Other Than Buildings	0	0	0	0
56401	Machinery & Equipment	0	0	0	0
56501 56601	Construction in Progress	0	0	0	0
30001	Books, Publications & Library Materials CAPITAL OUTLAY	0 0	0 -	0 0	0
57101	B	•	•		•
57101 57201	Principal Interest	0	0	0 0	0
57301	Interest Other Debt Service Costs	0	0	0	0
01001	DEBT SERVICE	0	0	0	0
F0404	Aide to Covernmental America	0	0	0	0
58101 58201	Aids to Governmental Agencies Aids to Private Organizations	0	0	0	0
58301	Other Grants and Aids	0	0	0	0
30301	GRANTS AND AIDS	0	0	0	0
59101	Transfers	0	0	0	0
59801	Reserves	0	0	0	0
33001	NON-OPERATING COSTS		0		0
	NON OF ENVINCE COOLS	Ŭ	Ü	O	Ü
	TOTAL BUDGET \$	172,576 \$	191,914 \$	152,910 \$	152,910
	RESOURCES				
	Plan Poviow Foco	262 400 €	255 000 A	04E 000 P	045.000
	Plan Review Fees \$ Other Inspection Fund Revenues		255,000 \$ (50,336)	245,000 \$ (79,840)	245,000 (79,840)
	Less: 5% Anticipated Receipts	(90,920) 0	(50,336) (12,750)	(79,840) (12,250)	(79,840) (12,250)
	2003. 070 Anticipated Necelpts	U	(12,700)	(12,200)	(12,200)
	TOTAL REVENUES \$	172,576 \$	191,914 \$	152,910 \$	152,910

FUND: Inspection Fund FUNCTION: Public Safety ACTIVITY: Protective Inspections

DEPARTMENT: Building Services
DIVISION: Inspections
COST CENTER: Licensing & Investigations Section



Account	Title	Actual FY 14-15	Adopted FY 15-16	Proposed FY 16-17	Adopted FY 16-17
51101	Executive Salaries \$	0 \$	0 \$	0 \$	0
51201	Regular Salaries & Wages	132,741	110,679	113,981	113.981
51301	Other Salaries & Wages	0	0	0	0
51401	Overtime	0	0	0	0
51501	Special pay	0	0	0	0
52101	FICA Taxes	9,979	8,467	8,720	8,720
52201	Retirement Contributions	9,738	8,035	8,572	8,572
52301	Life & Health Insurance	21,205	27,000	27,000	27,000
52401	Workers' Compensation	3,187	1,997	2,872	2,872
52501	Unemployment Compensation PERSONNEL COSTS	176,849	0 156,178	0 161,145	0 161,145
53101	Professional Services	4,880	5,000	5,000	5,000
53201	Accounting & Auditing	0	0	0	0
53301	Court Reporter Services	5,472	3,000	3,000	3,000
53401	Other Contractual Services	0	0	0	0
53501	Investigations	0	0	0	0
53601	Pension Benefits	0	0	0	0
54001	Travel & Per Diem Communications	0 257	750	750 300	750 300
54101 54201	Postage & Freight	1,632	250 500	1,000	1,000
54301	Utility Services	0	0	0	0
54401	Rentals & Leases	0	0	0	0
54501	Insurance	0	0	0	0
54601	Repair & Maintenance Services	0	400	300	300
54701	Printing & Binding	245	200	200	200
54801	Promotional Activities	0	0	0	0
54901	Other Current Charges & Obligations	7,245	1,025	800	800
54931	Host Ordinance Items	0	0	0	0
55101	Office Supplies	1,902	1,500	1,500	1,500
55201	Operating Supplies	4,412	4,000	4,000	4,000
55301	Road Materials & Supplies	0	0	0	0
55401	Books, Publications, Subscriptions & Members	0	1,500	500	500
55501	Training & Registrations	0	1,106	1,000	1,000
55801 55901	Bad Debt Depreciation	0	0	0 1,643	0
33901	OPERATING COSTS	1,774 27,819	1,643 20,874	19,993	1,643 19,993
56101	Lond	0	0	0	0
56201	Land Buildings	0	0	0	0
56301	Improvements Other Than Buildings	0	0	0	0
56401	Machinery & Equipment	0	0	0	0
56501	Construction in Progress	0	0	0	0
56601	Books, Publications & Library Materials	0	0	0	0
	CAPITAL OUTLAY	0	0	0	0
57101	Principal	0	0	0	0
57201	Interest	0	0	0	0
57301	Other Debt Service Costs	0	0	0	0
	DEBT SERVICE	0	0	0	0
58101	Aids to Governmental Agencies	0	0	0	0
58201	Aids to Private Organizations	0	0	0	0
58301	Other Grants and Aids GRANTS AND AIDS	0 0	0 0	0 0	0
59101	Transfers	0	0	0	0
59801	Reserves	0	0	0	0
00001	NON-OPERATING COSTS	0	0	0	0
	TOTAL BUDGET \$_	204,668 \$	177,052 \$	181,138 \$	181,138
	RESOURCES				
	Fines - Competency Board	6,450	500	500	500
	Unlic/Unperm Contractor Fines	52,787	18,200	20,000	20,000
	Other Inspection Fund Revenues	145,431	158,352	160,638	160,638
	Less: 5% Anticipated Receipts	0	(935)	(1,025)	(1,025)
	TOTAL REVENUES \$	204,668 \$	177,052 \$	181,138 \$	181,138
	_	<u> </u>	<u> </u>		

FUND: Inspection Fund
FUNCTION: Public Safety
ACTIVITY: Protective Inspections DEPARTMENT: Building Services
DIVISION: Inspections
COST CENTER: Plumbing/Gas/Mechanical Section



Account	Title	Actual FY 14-15	Adopted FY 15-16	Proposed FY 16-17	Adopted FY 16-17
51101	Executive Salaries \$	0 \$	0 \$	0 \$	0
51201	Regular Salaries & Wages	186,625	153,794	135,358	135,358
51301	Other Salaries & Wages	0	0	0	0
51401 51501	Overtime Special pov	19,212 0	0	0	0
52101	Special pay FICA Taxes	14,256	11,765	10,355	10,355
52201	Retirement Contributions	15,105	11,166	10,178	10,178
52301	Life & Health Insurance	53,430	27,000	27,000	27,000
52401	Workers' Compensation	5,381	3,793	3,410	3,410
52501	Unemployment Compensation	0	0	0	0
	PERSONNEL COSTS	294,010	207,518	186,301	186,301
53101	Professional Services	0	0	0	0
53201	Accounting & Auditing	0	0	0	0
53301	Court Reporter Services	0	0	0	0
53401 53501	Other Contractual Services Investigations	0	0	0	0
53601	Pension Benefits	0	0	0	0
54001	Travel & Per Diem	0	500	500	500
54101	Communications	230	300	300	300
54201	Postage & Freight	0	0	0	0
54301	Utility Services	0	0	0	0
54401	Rentals & Leases	0	0	0	0
54501	Insurance	0	0	0	0
54601	Repair & Maintenance Services	0	650	400	400
54701	Printing & Binding	0	450	300	300
54801 54901	Promotional Activities	0 16,755	18.500	0	20.650
54901	Other Current Charges & Obligations Host Ordinance Items	16,755	18,500 0	20,650 0	20,650 0
55101	Office Supplies	12	500	300	300
55201	Operating Supplies	12,993	15,000	12,000	12,000
55301	Road Materials & Supplies	0	0	0	0
55401	Books, Publications, Subscriptions & Membersh	2,700	2,500	1,500	1,500
55501	Training & Registrations	726	1,464	1,000	1,000
55801	Bad Debt	0	0	0	0
55901	Depreciation	1,771	1,368	1,368	1,368
	OPERATING COSTS	35,187	41,232	38,318	38,318
56101	Land	0	0	0	0
56201	Buildings	0	0	0	0
56301	Improvements Other Than Buildings	0	0	0	0
56401 56501	Machinery & Equipment Construction in Progress	0	0	0	0
56601	Books, Publications & Library Materials	0	0	0	0
30001	CAPITAL OUTLAY	0	0	0	0
57101	Principal	0	0	0	0
57201	Interest	0	0	0	0
57301	Other Debt Service Costs	0	0	0	0
	DEBT SERVICE	0	0	0	0
58101	Aids to Governmental Agencies	0	0	0	0
58201	Aids to Private Organizations	0	0	0	0
58301	Other Grants and Aids	0	0	0	0
	GRANTS AND AIDS	0	0	0	0
59101	Transfers	0	0	0	0
59801	Reserves	0	0	0	0
	NON-OPERATING COSTS	0	0	0	0
	TOTAL BUDGET \$	329,198 \$	248,750 \$	224,619 \$	224,619
	RESOURCES				
	Plumbing Inspection Fees \$	197,423 \$	180,000 \$	205,000 \$	205,000
	Mechanical Inspection Fees	197,423 \$ 173,550	115,000	160,000	160,000
	Gas Inspection Fees	39,923	37,500	37,500	37,500
	Other Inspection Fund Revenues	(81,699)	(83,750)	(177,881)	(177,881)
	Less: 5% Anticipated Receipts	0	(16,625)	(20,125)	(20,125)
	- -				
	TOTAL REVENUES \$	329,198 \$	248,750 \$	224,619 \$	224,619

FUND: Inspection Fund FUNCTION: Public Safety
ACTIVITY: Protective Inspections DEPARTMENT: Building Services
DIVISION: Inspections
COST CENTER: Combination Inspections



Account	Title	Actual FY 14-15	Adopted FY 15-16	Proposed FY 16-17	Adopted FY 16-17
51101	Executive Salaries \$	0 \$	0 \$	0 \$	0
51201	Regular Salaries & Wages	29,391	148,429	152,877	152,877
51301	Other Salaries & Wages	0	0	0	0
51401	Overtime	330	0	0	0
51501	Special pay	0	0	0	0
52101	FICA Taxes	2,214	11,355	11,695	11,695
52201	Retirement Contributions	2,777	10,776	14,564	14,564
52301	Life & Health Insurance	3,291	27,000	27,000	27,000
52401 52501	Workers' Compensation Unemployment Compensation	0 0	3,661 0	3,852 0	3,852 0
32301	PERSONNEL COSTS	38,003	201,221	209,988	209,988
53101	Professional Services	0	0	0	0
53201	Accounting & Auditing	0	0	0	0
53301	Court Reporter Services	0	0	0	0
53401	Other Contractual Services	0	0	0	0
53501	Investigations	0	0	0	0
53601	Pension Benefits	0	0	0	0
54001	Travel & Per Diem	0	500	500	500
54101	Communications	0	300	300	300
54201	Postage & Freight	0	0	0	0
54301	Utility Services	0	0	0	0
54401	Rentals & Leases	0	0	0	0
54501	Insurance	0	0	0	0
54601	Repair & Maintenance Services	0	650	650	650
54701	Printing & Binding	0	450	450	450
54801	Promotional Activities	0	0	0	0
54901 54031	Other Current Charges & Obligations	0 0	0	0	0
54931 55101	Host Ordinance Items	0	0	0 500	500
55101 55201	Office Supplies Operating Supplies	0	500 15,000	10,000	10,000
55301	Road Materials & Supplies	0	15,000	10,000	0,000
55401	Books, Publications, Subscriptions & Members	0	1,800	1,000	1,000
55501	Training & Registrations	0	1,414	1,414	1,414
55801	Bad Debt	0	0	0	0
55901	Depreciation	0	0	0	0
00001	OPERATING COSTS	0	20,614	14,814	14,814
56101	Land	0	0	0	0
56201	Buildings	0	0	0	0
56301	Improvements Other Than Buildings	0	0	0	0
56401	Machinery & Equipment	0	0	0	0
56501	Construction in Progress	0	0	0	0
56601	Books, Publications & Library Materials	0	0	0	0
	CAPITAL OUTLAY	0	0	0	0
57101	Principal	0	0	0	0
57201	Interest	0	0	0	0
57301	Other Debt Service Costs	0	0	0	0
	DEBT SERVICE	0	0	0	0
58101	Aids to Governmental Agencies	0	0	0	0
58201	Aids to Private Organizations	0	0	0	0
58301	Other Grants and Aids	0	0	0	0
	GRANTS AND AIDS	0	0	0	0
59101	Transfers	0	0	0	0
59801	Reserves	0	0	0	0
	NON-OPERATING COSTS	0	0	0	0
	TOTAL BUDGET \$	38,003 \$	221,835 \$	224,802 \$	224,802
	RESOURCES				
	Other Inspection Fund Revenues	38,003	221,835	224,802	224,802
	TOTAL REVENUES \$	38,003 \$	221,835 \$	224,802 \$	224,802

FUND: General Fund FUNCTION: Human Services ACTIVITY: Health DEPARTMENT: Building Services
DIVISION: Building Services

COST CENTER: Animal Services Administration



Account	Title		Actual FY 14-15	Adopted FY 15-16	Proposed FY 16-17	Adopted FY 16-17
51101	Executive Salaries	\$	0 \$	0 \$	0 \$	0
51201	Regular Salaries & Wages		477,432	541,480	562,683	570,075
51301	Other Salaries & Wages		0	0	0	0
51401	Overtime		22,072	16,000	0	0
51501 52101	Special pay FICA Taxes		0 37,011	0	0 43,047	0 43,612
52201	Retirement Contributions		40,486	42,647 42,452	44,293	44,848
52301	Life & Health Insurance		96,732	135,000	144,000	144,000
52401	Workers' Compensation		10,440	9,389	11,362	11,484
52501	Unemployment Compensation		0	0	0	0
	PERSONNEL COSTS	_	684,174	786,968	805,385	814,019
53101	Professional Services		3,181	7,000	7,000	7,000
53201	Accounting & Auditing		0	0	0	0
53301	Court Reporter Services		0	0	0	0
53401	Other Contractual Services		0	2,500	0	0
53501	Investigations		0	0	0	0
53601	Pension Benefits Travel & Per Diem		1 203	1.500	3 005	3 005
54001 54101	Communications		1,803 1,758	1,500 1,500	3,905 2,200	3,905 2,200
54201	Postage & Freight		268	1,500	1,500	1,500
54301	Utility Services		3,997	6,000	5,000	5,000
54401	Rentals & Leases		2,138	6,400	3,000	3,000
54501	Insurance		2,130	0,400	3,000	3,000
54601	Repair & Maintenance Services		13,838	10,000	14,000	14,000
54701	Printing & Binding		0	6,000	8,000	8,000
54801	Promotional Activities		0	500	500	500
54901	Other Current Charges & Obligations		1,830	3,000	3,000	3,000
54931	Host Ordinance Items		0	0	0	0
55101	Office Supplies		3,661	5,000	5,000	5,000
55201	Operating Supplies		171,869	203,840	199,000	199,000
55301	Road Materials & Supplies		0	0	0	0
55401	Book/Publ/Subscript/Memb		675	250	250	250
55501	Training & Registrations		1,285	1,000	1,650	1,650
55801	Bad Debt		0	0	0	0
55901	Depreciation	_	0	0	0	0
	OPERATING COSTS		206,305	255,990	254,005	254,005
56101	Land		0	0	0	0
56201	Buildings		0	0	0	0
56301	Improvements Other Than Buildings		0	0	0	0
56401	Machinery & Equipment		11,053	0	0	0
56501	Construction in Progress		0	0	0	0
56601	Books, Publications & Library Materials	_	0	0	0	0
	CAPITAL OUTLAY		11,053	0	0	0
57101	Principal		0	0	0	0
57201	Interest		0	0	0	0
57301	Other Debt Service Costs	_	0	0	0	0
	DEBT SERVICE		0	0	0	0
58101	Aids to Governmental Agencies		0	0	0	0
58201	Aids to Private Organizations		0	0	0	0
58301	Other Grants and Aids		0	0	0	0
	GRANTS AND AIDS	_	0	0	0	0
59101	Transfers		0	0	0	0
59801	Reserves	_	0	0	0	0
	NON-OPERATING COSTS		0	0	0	0
	TOTAL BUDGET	\$_	901,531 \$	1,042,958 \$	1,059,390 \$	1,068,024
	RESOURCES					
	Other Animal Control Revenues General Fund Revenues		654,717 246,815	618,000 424,958	642,500 416,890	642,500 425,524
	TOTAL REVENUES	\$_	901,531 \$	1,042,958 \$	1,059,390 \$	1,068,024

FUND: General Fund DEPARTMENT: Building Services
FUNCTION: Public Safety DIVISION: Animal Services
ACTIVITY: Protective Inspections COST CENTER: Animal Control



Account	Title		Actual FY 14-15	Adopted FY 15-16	Proposed FY 16-17	Adopted FY 16-17
51101	Executive Salaries	\$	0 \$	0 \$	0 \$	0
51201	Regular Salaries & Wages		86,520	427,183	489,922	489,922
51301	Other Salaries & Wages		0	0	0	0
51401	Overtime		20	0	2,500	2,500
51501	Special pay		0	0	0	0
52101	FICA Taxes		6,202	32,682	37,671	37,671
52201	Retirement Contributions		6,283	31,014	39,034	39,034
52301 52401	Life & Health Insurance Workers' Compensation		19,667 0	126,000 9,068	135,000 9,904	135,000 9,904
52501	Unemployment Compensation		0	9,008	9,904	9,904
02001	PERSONNEL COSTS	_	118,691	625,947	714,031	714,031
53101	Professional Services		0	20,000	0	0
53201	Accounting & Auditing		0	0	0	0
53301	Court Reporter Services		0	0	500	500
53401	Other Contractual Services		0	25,000	28,000	28,000
53501 53601	Investigations		0 0	0	0	0
54001	Pension Benefits Travel & Per Diem		0	3,500	3,925	3,925
54101	Communications		0	7,000	20,000	20,000
54201	Postage & Frieght		0	1,000	1,000	1,000
54301	Utility Services		0	0	0	0
54401	Rentals & Leases		0	3,330	3,300	3,300
54501	Insurance		0	0	0	0
54601	Repair & Maintenance Services		0	13,000	13,000	13,000
54701	Printing & Binding		0	1,500	1,500	1,500
54801	Promotional Activities		0	500	1,500	1,500
54901	Other Current Charges & Obligations		0	0	0	0
54931 55101	Host Ordinance Items Office Supplies		0 0	0 5,000	0 5,000	0 5,000
55201	Onice Supplies Operating Supplies		0	42,660	40,508	40,508
55301	Road Materials & Supplies		0	0	0	0
55401	Books, Pubs, & Subs		0	0	0	0
55501	Training & Registrations		0	0	800	800
55801	Bad Debt		0	0	1,300	1,300
55901	Depreciation	_	0	0	0	0
	OPERATING COSTS		0	122,490	120,333	120,333
56101	Land		0	0	0	0
56201	Buildings		0	0	0	0
56301	Improvements Other Than Buildings		0	0	0	0
56401	Machinery & Equipment		0	0	0	0
56501	Construction in Progress		0 0	0	0	0
56601	Books, Publications & Library Materials CAPITAL OUTLAY	_	0	0 0	0 0	0
57101	Principal		0	0	0	0
57201	Interest		0	0	0	0
57301	Other Debt Service Costs	_	0	0	0	0
	DEBT SERVICE		0	0	0	0
58101	Aids to Governmental Agencies		0	0	0	0
58201	Aids to Private Organizations		0	0	20,000	20,000
58301	Other Grants and Aids	_	0	0	0	0
	GRANTS AND AIDS		0	0	20,000	20,000
59101	Transfers		0	0	0	0
59801	Reserves		0	0	0	0
	NON-OPERATING COSTS		0	0	0	0
	TOTAL BUDGET	\$	118,691 \$	748,437_\$	854,364_\$_	854,364
		•		<u> </u>	· _	<u>, </u>
	RESOURCES					
	General Fund Revenues	\$	118,691 \$	748,437 \$	854,364 \$	854,364
	TOTAL REVENUES	\$_	118,691 \$	748,437 \$	854,364 \$	854,364
		_				

FUND: Escambia Restricted Fund FUNCTION: Human Services ACTIVITY: Health

DEPARTMENT: Building Services
DIVISION: Animal Services
COST CENTER: Kennel Sponsorships



Account	Title		Actual FY 14-15	Adopted FY 15-16	Proposed FY 16-17	Adopted FY 16-17
51101	Executive Salaries	\$	0 \$	0 \$	0 \$	0
51201	Regular Salaries & Wages	•	0	0	0	0
51301	Other Salaries & Wages		0	0	0	0
51401	Overtime		0	0	0	0
51501	Special pay		0	0	0	0
52101	FICA Taxes		0	0	0	0
52201	Retirement Contributions		0	0	0	0
52301	Life & Health Insurance		0	0	0	0
52401	Workers' Compensation		0	0	0	0
52501	Unemployment Compensation PERSONNEL COSTS	-	0 0	0 0	0 0	0
53101	Professional Services		0	0	0	0
53201	Accounting & Auditing		0	0	0	0
53301	Court Reporter Services		0	0	0	0
53401	Other Contractual Services		0	0	0	0
53501	Investigations		0	0	0	0
53601 54001	Pension Benefits			0	0	0
54001 54101	Travel & Per Diem Communications		0 0	0	0	0
54201	Postage & Freight		0	0	0	0
54301	Utility Services		0	0	0	0
54401	Rentals & Leases		0	0	0	ő
54501	Insurance		0	0	0	0
54601	Repair & Maintenance Services		0	0	0	0
54701	Printing & Binding		0	0	0	0
54801	Promotional Activities		0	0	0	0
54901	Other Current Charges & Obligations		0	0	0	0
54931	Host Ordinance Items		0	0	0	0
55101	Office Supplies		0	0	0	0
55201	Operating Supplies		1,383	5,937	12,350	12,350
55301	Road Materials & Supplies		0	0	0	0
55401	Books, Pubs & Subs		0	0	0	0
55501	Training & Registrations		0	0	0	0
55801 55901	Bad Debt Depreciation		0	0	0	0
33901	OPERATING COSTS	=	1,383	5,937	12,350	12,350
56101	Land		0	0	0	0
56201	Buildings		0	0	0	0
56301	Improvements Other Than Buildings		0	0	0	0
56401	Machinery & Equipment		0	0	0	0
56501	Construction in Progress		0	0	0	0
56601	Books, Publications & Library Materials CAPITAL OUTLAY	_	0 0	0 0	0 0	0
57101	Principal		0	0	0	0
57201	Interest		0	0	0	0
57301	Other Debt Service Costs DEBT SERVICE	_	0 -	0	0	0
			-	ŭ	ŭ	
58101 58201	Aids to Governmental Agencies Aids to Private Organizations		0 0	0 0	0 0	0
58301	Other Grants and Aids		0	0	0	0
30301	GRANTS AND AIDS	=	0	0	0	0
59101	Transfers		0	0	0	0
59801	Reserves	-	0	0 -	0 -	0
	NON-OPERATING COSTS		0	0	0	0
	TOTAL BUDGET	\$ __	1,383 \$	5,937 \$	12,350 \$	12,350
	RESOURCES					
	Animal License Fees	\$	1,383 \$	6,250 \$	13,000 \$	13,000
	Less: 5% Anticipated Receipts		0	(313)	(650)	(650)
	TOTAL REVENUES	\$	1,383 \$	5,937 \$	12,350 \$	12,350
		=	 ` <u>=</u>			<u> </u>

FUND: General Fund FUNCTION: Human Services ACTIVITY: Health DEPARTMENT: Building Services
DIVISION: Animal Services
COST CENTER: Low Income Spay Neuter



Account	Title		Actual FY 14-15	Adopted FY 15-16	Proposed FY 16-17	Adopted FY 16-17
51101	Executive Salaries	\$	0 \$	0 \$	0 \$	0
51201 51301	Regular Salaries & Wages Other Salaries & Wages		0	0 0	0	0
51401	Overtime		0	0	0	0
51501	Special pay		0	0	0	0
52101	FICA Taxes		0	0	0	0
52201	Retirement Contributions		0	0	0	0
52301	Life & Health Insurance		0	0	0	0
52401	Workers' Compensation		0	0	0	0
52501	Unemployment Compensation PERSONNEL COSTS	-	0 0	0 0	0 0	0
53101	Professional Services		0	0	0	0
53201	Accounting & Auditing		0	0	0	0
53301	Court Reporter Services		0	0	0	0
53401	Other Contractual Services		0	0	0	0
53501	Investigations		0	0	0	0
53601	Pension Benefits		0	0	0	0
54001	Travel & Per Diem		0	0	0	0
54101	Communications		0	0	0	0
54201	Postage & Freight		0	0	0	0
54301	Utility Services Rentals & Leases		0	0	0	0
54401 54501	Insurance		0	0	0	0
54601	Repair & Maintenance Services		0	0	0	0
54701	Printing & Binding		0	0	0	0
54801	Promotional Activities		0	0	0	0
54901	Other Current Charges & Obligations		0	0	0	0
54931	Host Ordinance Items		0	0	0	0
55101	Office Supplies		0	0	0	0
55201	Operating Supplies		0	0	0	0
55301	Road Materials & Supplies		0	0	0	0
55401	Books, Pubs & Subs		0	0	0	0
55501	Training & Registrations		0	0	0	0
55801	Bad Debt		0	0	0	0
55901	Depreciation		0	0	0	0
	OPERATING COSTS		0	0	0	0
56101	Land		0	0	0	0
56201	Buildings		0	0	0	0
56301	Improvements Other Than Buildings		0	0	0	0
56401	Machinery & Equipment		0	0	0	0
56501	Construction in Progress		0	0	0	0
56601	Books, Publications & Library Materials		0	0	0	0
	CAPITAL OUTLAY		0	0	0	0
57101	Principal		0	0	0	0
57201	Interest		0	0	0	0
57301	Other Debt Service Costs		0	0	0	0
	DEBT SERVICE		0	0	0	0
58101	Aids to Governmental Agencies		0	0	0	0
58201	Aids to Private Organizations		25,000	25,000	25,000	25,000
58301	Other Grants and Aids		0	0	0	0
	GRANTS AND AIDS		25,000	25,000	25,000	25,000
59101	Transfers		0	0	0	0
59801	Reserves		0	0	0	0
	NON-OPERATING COSTS		0	0	0	0
	TOTAL BUDGET	\$	25,000 \$	25,000 \$	25,000 \$	25,000
	RESOURCES					
	General Fund Revenues	\$	25,000 \$	25,000 \$	25,000 \$	25,000
	TOTAL REVENUES	\$	25,000 \$	25,000 \$	25,000 \$	25,000







DEPARTMENT BUDGET SUMMARY

DEPARTMENT: SHERIFF **FUND:** 001

MISSION STATEMENT

The mission of the Escambia Sheriff's Office is to improve the quality of life and protect the property of all individuals in Escambia County by providing responsible, effective and efficient law enforcement services to prevent crime and enforce the law with integrity and fairness.

	2015 <u>Actual</u>	2016 <u>Adopted</u>	2017 <u>Proposed</u>	2017 <u>Adopted</u>
SUMMARY OF RESOURCES:				
Sheriff	\$49,142,386	\$50,513,884	\$52,165,503	\$52,165,503
Detention	0	0	0	0
Court Security	3,118,501	3,260,950	3,273,132	3,273,132
TOTALS	\$52,260,887	\$53,774,834	\$55,438,635	\$55,438,635
SOURCES OF FUNDING:				
Fund 001	\$52,260,887	\$53,774,834	\$55,438,635	\$55,438,635

PROGRAM DESCRIPTION

The Sheriff's Office provides County-wide police protection and crime prevention including, but not limited to the following: road patrol, detective investigation, correctional services, court services, crime laboratory, community and school crime prevention programs. The Sheriff functions as an officer of the court in the service of documents and transportation of fugitives and committed persons.

- The Sheriff's Office will perform professional, efficient, effective county-wide law enforcement and crime prevention services including: the operation of the civil and criminal court process service, crime laboratory, investigative support, and community and school crime prevention programs. It will also provide a post-incarcerated program that will monitor court ordered rehabilitative programs.
- The Court Activity Division will provide security to judges and other court personnel to meet the demands presented by a multi-faceted court system through various modes of training. For FY16/17 armed Sheriff's Deputies will continue to provide court security at the Judicial Building downtown instead of contracted security services.
- 3. During FY2014-15 the Detention Activity was placed under the Board of County Commissioners, and continues to provide a safe, secure jail in compliance with State rules and regulations. This responsibility includes providing security, administrative requirements, health care, food and laundry services to operate a safe, secure, and constitutional jail in compliance with State standards for an average inmate population of 1,721.

FUND: General DEPARTMENT: Sheriff
FUNCTION: Other Uses DIVISION: Sheriff
ACTIVITY: Transfer Out/Const Officers COST CENTER: Administration



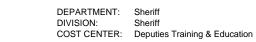
Account	Title		Actual FY 14-15	Adopted FY 15-16	Proposed FY 16-17	Adopted FY 16-17
51101	Executive Salaries	\$	160,414 \$	146,728 \$	147,077 \$	147,077
51201	Regular Salaries & Wages	Ψ	24,928,641	28,615,322	27,873,722	27,873,722
51301	Other Salaries & Wages		0	967,000	0	0
51401	Overtime		582,856	0 0	0	0
51501	Special pay		2,168,453	868,472	3,305,983	3,305,983
52101	FICA Taxes		2,161,034	2,151,985	2,205,555	2,205,555
52201	Retirement Contributions		4,474,480	4,849,122	5,136,755	5,136,755
52301	Life & Health Insurance		6,603,553	5,868,000	6,147,600	6,147,600
52401	Workers' Compensation		823,305	1,039,236	1,140,792	1,140,792
52501	Unemployment Compensation		0	0	0	0
02001	PERSONNEL COSTS	_	41,902,736	44,505,865	45,957,484	45,957,484
53101	Professional Services		54,250	125,716	125,716	125,716
53201	Accounting & Auditing		0	0	0	0
53301	Court Reporter Services		0	0	0	0
53401	Other Contractual Services		446,448	346,427	346,427	346,427
53501	Investigations		63,280	19,200	19,200	19,200
53601	Pension Benefits		0	0	0	0
54001	Travel & Per Diem		260,975	100,000	100,000	100,000
54101	Communications		489,238	376,824	376,824	376,824
54201			42,004	2,500	2,500	2,500
	Postage & Freight Utility Services					
54301	•		11,663	12,720	12,720	12,720
54401	Rentals & Leases		60,150	30,514	30,514	30,514
54501	Insurance		793,185	1,241,099	1,241,099	1,241,099
54601	Repair & Maintenance Services		937,002	582,104	582,104	582,104
54701	Printing & Binding		18,499	20,000	20,000	20,000
54801	Promotional Activities		135,708	24,000	24,000	24,000
54901	Other Current Charges & Obligations		42,578	5,000	5,000	5,000
55101	Office Supplies		100,534	150,000	150,000	150,000
55201	Operating Supplies		2,930,512	2,711,915	2,911,915	2,911,915
55301	Road Materials & Supplies		0	0	0	0
55401	Books, Publications, Subscriptions & Memberships		57,346	75,000	75,000	75,000
55501	Training and Registations		305,135	85,000	85,000	85,000
55801	Bad Debt		0	0	0	0
55901	Depreciation		0	0	0	0
	OPERATING COSTS		6,748,507	5,908,019	6,108,019	6,108,019
56101	Land		0	0	0	0
56201	Buildings		0	0	0	0
56301	Improvements Other Than Buildings		0	0	0	0
56401	Machinery & Equipment		367,271	100,000	100,000	100,000
56402	Computer Software/Hardware		123,872	0	0	0
56601	Books, Publications & Library Materials		0	0	0	0
	CAPITAL OUTLAY	_	491,143	100,000	100,000	100,000
57101	Principal		0	0	0	0
57201	Interest		0	0	0	0
57301	Other Debt Service Costs		0	0	0	0
	DEBT SERVICE		0	0	0	0
58101	Aids to Governmental Agencies		0	0	0	0
58201	Aids to Private Organizations		0	0	0	0
58301	Other Grants and Aids		0	0	0	0
30301	GRANTS AND AIDS	_	0	0	0	0
59101	Transfers		0	0	0	0
59801	Reserves		0	0	0	0
33001	NON-OPERATING COSTS	_	0 -	0		0
	NON-OFERATING COSTS		U	O	U	U
	TOTAL BUDGET	\$	49,142,386 \$	50,513,884 \$	52,165,503 \$	52,165,503
	RESOURCES					
	General Fund Revenues	\$	49,142,386 \$	50,513,884 \$	52,165,503 \$	52,165,503
	TOTAL REVENUES	<u> </u>	49,142,386 \$	50,513,884 \$	52,165,503 \$	52,165,503
	TO THE NEVEROLO	Ψ_	73,142,300 	- σ σ σ σ σ σ σ σ σ σ σ σ σ σ σ σ σ σ σ	J <u>Z, 10J,JUJ</u> \$	JZ, 100,003

FUND: General DEPARTMENT: Sheriff
FUNCTION: Other Uses DIVISION: Court Security
ACTIVITY: Transfer Out/Const Officers COST CENTER: Administration



Actual Adopted Proposed Adopted FY 14-15 FY 15-16 FY 16-17 FY 16-17 Account Title 51101 **Executive Salaries** \$ 0 \$ 0 \$ 0 \$ 0 1,740,281 2,061,849 2,043,382 2,043,382 51201 Regular Salaries & Wages 51301 Other Salaries & Wages 0 0 0 0 51401 Overtime 145,325 0 0 0 259,593 45,900 51501 Special pay 48,720 48,720 52101 **FICA Taxes** 160,159 161,243 160,046 160,046 **Retirement Contributions** 423,615 52201 351,208 428,852 428,852 363,596 432,000 451,200 451,200 52301 Life & Health Insurance 52401 Workers' Compensation 74,785 96,343 100,932 100,932 52501 **Unemployment Compensation** 0 PERSONNEL COSTS 3,094,947 3,220,950 3,233,132 3,233,132 53101 **Professional Services** 0 0 0 0 53201 Accounting & Auditing 0 0 0 0 53301 Court Reporter Services 0 0 0 0 53401 Other Contractual Services 0 0 0 0 Investigations 53501 0 0 0 53601 Pension Benefits 0 0 0 0 54001 Travel & Per Diem 2,511 0 0 0 54101 Communications 0 0 0 0 0 54201 Postage & Freight 7 0 0 54301 **Utility Services** 0 0 0 0 Rentals & Leases 54401 814 617 617 617 54501 Insurance 0 0 O 0 54601 Repair & Maintenance Services 0 1,004 1,004 1,004 54701 Printing & Binding 0 0 0 0 **Promotional Activities** 0 0 54801 0 0 Other Current Charges & Obligations 54901 0 0 0 0 55101 Office Supplies 199 55201 Operating Supplies 38,379 38,379 38,379 19.563 55301 Road Materials & Supplies 0 0 0 0 55401 Books, Publications, Subscriptions & Memberships 0 0 0 55501 Training and Registations 460 0 0 0 55801 Bad Debt 0 0 0 0 55901 Depreciation **OPERATING COSTS** 23,554 40,000 40,000 40,000 56101 Land 0 0 0 0 0 0 0 56201 Buildings 0 56301 Improvements Other Than Buildings 0 0 O 0 56401 Machinery & Equipment 0 0 0 0 Construction in Progress 0 0 0 0 56501 Books, Publications & Library Materials 56601 0 0 O 0 CAPITAL OUTLAY 0 0 0 0 57101 Principal 0 0 0 0 57201 Interest 0 0 0 0 Other Debt Service Costs 0 57301 0 0 0 **DEBT SERVICE** 0 0 0 58101 Aids to Governmental Agencies 0 0 0 0 58201 Aids to Private Organizations 0 0 0 0 58301 Other Grants and Aids 0 0 0 0 **GRANTS AND AIDS** 0 0 0 0 59101 0 0 0 0 Transfers 59801 NON-OPERATING COSTS 3,260,950 \$ TOTAL BUDGET 3,118,501 \$ 3,273,132 \$ 3,273,132 **RESOURCES** General Fund Revenues \$ 3,118,501 \$ 3,260,950 \$ 3,273,132 \$ 3,273,132 3,273,132 \$ **TOTAL REVENUES** 3,118,501 \$ 3,260,950 \$ 3,273,132

FUND: Article V/Fines & Forfeitures FUNCTION: Public Safety ACTIVITY: Law Enforcement





Account	Title		Actual FY 14-15	Adopted FY 15-16	Proposed FY 16-17	Adopted FY 16-17
51101	Executive Salaries	\$	0 \$	0 \$	0 \$	0
51201	Regular Salaries & Wages		0	0	0	0
51301	Other Salaries & Wages		0	0	0	0
51401	Overtime		0	0	0	0
51501	Special pay		0	0	0	0
52101	FICA Taxes		0	0	0	0
52201	Retirement Contributions		0	0	0	0
52301	Life & Health Insurance		0	0	0	0
52401	Workers' Compensation		0	0	0	0
52501	Unemployment Compensation PERSONNEL COSTS	_	0 0	0 0	0 0	0
53101	Professional Services		0	0	0	0
53201	Accounting & Auditing		0	0	0	0
53301	Court Reporter Services		0	0	0	0
53401	Other Contractual Services		0	0	0	0
53501	Investigations		0	0	0	0
53601	Pension Benefits		0	0	0	0
54001	Travel & Per Diem		0	0	0	0
54101	Communications		0	0	0	0
54201	Postage & Freight		0	0	0	0
54301	Utility Services		0	0	0	0
54401	Rentals & Leases		0	0	0	0
54501	Insurance		0	0	0	0
54601	Repair & Maintenance Services		0	0	0	0
54701	Printing & Binding		0	0	0	0
54801	Promotional Activities		0	0	0	0
54901	Other Current Charges & Obligations		0	0	0	0
54931	Host Ordinance		0	0	0	0
55101	Office Supplies		0	0	0	0
55201	Operating Supplies		0	0	0	0
55301	Road Materials & Supplies		0	0	0	0
55401	Books, Publications, Subscriptions & Memberships		0	0	0	0
55501	Training and Registations		9,330	42,750	52,250	52,250
55801	Bad Debt		0	0	0	0
55901	Depreciation		0	0	0	0
	OPERATING COSTS		9,330	42,750	52,250	52,250
56101	Land		0	0	0	0
56201	Buildings		0	0	0	0
56301	Improvements Other Than Buildings		0	0	0	0
56401	Machinery & Equipment		0	0	0	0
56501	Construction in Progress		0	0	0	0
56601	Books, Publications & Library Materials		0	0	0	0
	CAPITAL OUTLAY		0	0	0	0
57101 57201	Principal Interest		0	0 0	0	0
57301	Other Debt Service Costs		0	0	0	0
57301	DEBT SERVICE	_	0	0	0	0
58101	Aids to Governmental Agencies		0	0	0	0
58201	Aids to Private Organizations		0	0	0	0
58301	Other Grants and Aids		0	0	0	0
	GRANTS AND AIDS		0	0	0	0
59101	Transfers		0	0	0	0
59801	Reserves		0	0	0	0
	NON-OPERATING COSTS		0	0	0	0
	TOTAL BUDGET	\$	9,330 \$	42,750 \$	52,250 \$	52,250
	RESOURCES					
	Deputies Training & Education	\$	62,518 \$	45,000 \$	55,000 \$	55,000
	Interest		0	0	0	0
	Fund Balance		(53,188)	0	0	0
	Less 5%		0	(2,250)	(2,750)	(2,750)
		. —				
	TOTAL REVENUES	\$	9,330 \$	42,750 \$	52,250 \$	52,250

FUND: Handicapped Parking Fines FUNCTION: Public Safety ACTIVITY: Law Enforcement

DEPARTMENT: Sheriff DIVISION: Sheriff

COST CENTER: Handicapped Parking



Account	Title		Actual FY 14-15	Adopted FY 15-16	Proposed FY 16-17	Adopted FY 16-17
51101	Executive Salaries	\$	0 \$	0 \$	0 \$	0
51201	Regular Salaries & Wages		0	0	0	0
51301	Other Salaries & Wages		0	0	0	0
51401	Overtime		0	0	0	0
51501	Special pay		0	0	0	0
52101	FICA Taxes		0	0	0	0
52201	Retirement Contributions		0	0	0	0
52301	Life & Health Insurance		0	0	0	0
52401	Workers' Compensation		0	0	0	0
52501	Unemployment Compensation PERSONNEL COSTS		0 0	0 0	0 0	0
53101	Professional Services		0	0	0	0
53201	Accounting & Auditing		0	0	0	0
53301	Court Reporter Services		0	0	0	0
53401	Other Contractual Services		0	0	0	0
53501	Investigations		0	0	0	0
53601	Pension Benefits		0	0	0	0
54001	Travel & Per Diem		0	0	0	0
54101	Communications		0	0	0	0
54201	Freight & Postage Services		0	0	0	0
54301	Utility Services		0	0	0	0
54401	Rentals & Leases		0	0	0	0
54501	Insurance		0	0	0	0
54601	Repair & Maintenance Services		0	500	500	500
54701	Printing & Binding		0	0	0	0
54801 54001	Promotional Activities		0	7.500	0	0
54901 54931	Other Current Charges & Obligations Host Account		1,102 0	7,500 0	1,774	1,774
55101	Office Supplies		0	0	0	0
55201	Operating Supplies		2,127	1,548	2,500	2,500
55301	Road Materials & Supplies		0	0	2,500	2,300
55401	Books, Pubs, & Subs		0	0	0	0
55501	Training & Registrations		0	0	0	0
55801	Bad Debt		0	0	0	0
55901	Depreciation		0	0	0	0
	OPERATING COSTS		3,229	9,548	4,774	4,774
56101	Land		0	0	0	0
56201	Buildings		0	0	0	0
56301	Improvements Other Than Buildings		0	0	0	0
56401	Machinery & Equipment		0	0	0	0
56501	Construction in Progress		0	0	0	0
56601	Books, Publications & Library Materials CAPITAL OUTLAY		0 -	0 -	0 0	0
57101	Principal		0	0	0	0
57201	Interest		0	0	0	0
57301	Other Debt Service Costs		0	0	0	0
	DEBT SERVICE		0	0	0	0
58101	Aids to Governmental Agencies		0	0	0	0
58201	Aids to Private Organizations		0	0	0	0
58301	Other Grants and Aids GRANTS AND AIDS		0 0	0 0	0 0	0
E0404						
59101 59801	Transfers Reserves		0 0	0 0	0	0
59801			0	0	0	0
	NON-OPERATING COSTS		U	U	U	U
	TOTAL BUDGET	\$	3,229 \$	9,548 \$	4,774 \$	4,774
	RESOURCES					
	Handicapped Parking Fines	\$	6,282 \$	10,050 \$	5,025 \$	5,025
	Interest		0	0	0	0
	Fund Balance		(3,053)	0	0	0
	Less 5%	. —	0	(502)	(251)	(251)
	TOTAL REVENUES	\$	3,229 \$	9,548 \$	4,774 \$	4,774

FUND: Local Option Sales Tax III
FUNCTION: Public Safety
ACTIVITY: Law Enforcement DIVISION:



Sheriff COST CENTER: Sheriff's Capital Projects

DEPARTMENT: Sheriff

Account	Title		Actual FY 14-15	Adopted FY 15-16	Proposed FY 16-17	Adopted FY 16-17
51101	Executive Salaries	\$	0 \$	0 \$	0 \$	0
51201	Regular Salaries & Wages	*	0	0	0	0
51301	Other Salaries & Wages		0	0	0	0
51401	Overtime		0	0	0	0
51501	Special pay		0	0	0	0
52101	FICA Taxes		0	0	0	0
52201	Retirement Contributions		0	0	0	0
52301	Life & Health Insurance		0	0	0	0
52401	Workers' Compensation		0	0	0	0
52501	Unemployment Compensation		0	0	0	0
	PERSONNEL COSTS	-	0	0	0	0
53101	Professional Services		0	0	0	0
53201	Accounting & Auditing		0	0	0	0
53301	Court Reporter Services		0	0	0	0
53401	Other Contractual Services		0	0	0	0
53501	Investigations		0	0	0	0
53601	Pension Benefits		0	0	0	0
54001	Travel & Per Diem		0	0	0	0
54101	Communications		0	0	0	0
54201	Postage & Freight		0	0	0	0
54301	Utility Services		0	0	0	0
54401	Rentals & Leases		0	0	0	0
54501	Insurance		0	0	0	0
54601	Repair & Maintenance Services		0	0	0	0
54701	Printing & Binding		0	0	0	0
54801	Promotional Activities		0	0	0	0
54901	Other Current Charges & Obligations		0	0	0	0
55101	Office Supplies		0	0	0	0
55201	Operating Supplies		0	0	0	0
55301	Road Materials & Supplies		0	0	0	0
55401	Books, Publications, Subscriptions & Memberships		0	0	0	0
55801	Bad Debt		0	0	0	0
55901	Depreciation		0	0	0	0
	OPERATING COSTS	_	0	0	0	0
56101	Land		0	0	0	0
56201	Buildings		378,507	0	0	0
56301	Improvements Other Than Buildings		0	0	0	0
56401	Machinery & Equipment		2,609,976	4,037,983	2,681,818	2,681,818
56501	Construction in Progress		0	0	0	0
56601	Books, Publications & Library Materials		0	0	0	0
-	CAPITAL OUTLAY	_	2,988,483	4,037,983	2,681,818	2,681,818
57101	Principal		0	0	0	0
57201	Interest		0	0	0	0
57301	Other Debt Service Costs	_	0	0	0	0
	DEBT SERVICE		0	0	0	0
58101	Aids to Governmental Agencies		0	0	0	0
58201	Aids to Private Organizations		0	0	0	0
58301	Other Grants and Aids		0	0	0	0
	GRANTS AND AIDS	_	0	0	0	0
59101	Transfers		0	0	0	0
59801	Reserves		0	0	0	0
	NON-OPERATING COSTS	_	0	0	0	0
	TOTAL BUDGET	\$_	2,988,483 \$	4,037,983 \$	2,681,818 \$	2,681,818
	RESOURCES					
	Interest	\$	0 \$	0 \$	0 \$	0
	Local Option Sales Tax III	•	2,988,483	4,037,983	2,681,818	2,681,818
	TOTAL REVENUES	\$	2,988,483 \$	4,037,983 \$	2,681,818 \$	2,681,818
		=			·_	



DEPARTMENT BUDGET SUMMARY

DEPARTMENT: PROPERTY APPRAISER

FUND: 001

MISSION STATEMENT

The office of the Property Appraiser is responsible for the determination of values of all real and tangible property within Escambia County as required by the laws of the State of Florida and rules and regulations of the Florida Department of Revenue. This Office is responsible for placing these values on the tax rolls, for submitting the rolls to the Department of Revenue for approval, and for the certification of the rolls to the Tax Collector for the collection of taxes. In addition, the Office of the Property Appraiser assists all residents and qualified organizations with the establishment or renewal of homestead and other exemptions.

	2015 <u>Actual</u>	2016 <u>Adopted</u>	2017 <u>Proposed</u>	2017 <u>Adopted</u>
SUMMARY OF RESOURCES: Positions	70	70	70	70
Personal Services	\$4,6645,34	\$4,811,360	\$4,932,732	\$4,932,732
Operating Costs	654,198	639,547	549,459	633,959
Capital Costs	14,105	0	0	0
Non-Operating Costs	0	50,000	50,000	50,000
TOTALS	\$5,332,837	\$5,500,907	\$5,532,191	\$5,616,691
SOURCES OF FUNDING:				
Fund 001	\$5,320,281	\$5,488,351	\$5,518,858	\$5,603,358
NWFL Management Fee	12,556	12,556	13,333	13,333
TOTALS	\$5,332,837	\$5,500,907	\$5,532,191	\$5,616,691

SIGNIFICANT CHANGES FOR 2016-2017

A budget increase of 2.10% is included as part of the Adopted Budget. The NWFL Management Fee component of the Property Appraiser's budget has been broken out moving forward.

FUND: General
FUNCTION: Other Uses
ACTIVITY: Transfer Out/Const Officers DEPARTMENT: Property Appraiser
DIVISION: Property Appraiser
COST CENTER: Administration



51201 Regular Salaries & Wages 3,168,664 3,279,917 3,375,461 3,51301 Other Salaries & Wages 0 7,500 7,500 7,500 7,500 7,500 7,500 7,500 7,500 7,500 7,500 7,500 7,500 7,500 7,500 7,500 0 0 0 0 0 0 0 0 0 0 0 0 0 0 0 0 0 0 0 0 0 0 0 0 0 0 0 0 0 0 0 0 0 0 0 0 0 0 0 0 0 0 0 0 0 0 0 0 0 0 0 0 0 0 0 0 0 0 0 0 0 0 0 0 0 0 0 0 0 0 0 0 0 0 0 0 0 <th>Account</th> <th>Title</th> <th></th> <th>Actual FY 14-15</th> <th>Adopted FY 15-16</th> <th>Proposed FY 16-17</th> <th>Adopted FY 16-17</th>	Account	Title		Actual FY 14-15	Adopted FY 15-16	Proposed FY 16-17	Adopted FY 16-17
51201 Regular Salaries & Wages 3,168,664 3,279,917 3,375,461 3,7500 51401 Obert Salaries & Wages 0 7,500 7,500 51401 Obertime 0 0 0 51510 Special pay 0 94,000 94,000 52101 FICA Taxes 246,886 267,464 275,443 52201 Relatement Contributions 379,717 369,096 385,689 52301 Life & Health Insurance 709,878 630,000 630,000 52401 Workers' Compensation 0 2,500 2,500 52501 Unemployment Compensation 0 2,500 2,500 PERSONNEL COSTS 4,664,534 4,811,360 4,932,732 4, 53101 Proflessional Services 206,567 169,500 85,000 53201 Accounting & Auditing 3,150 4,000 4,000 53301 Court Reporter Services 590 0 0 0 53301 Court Reporter Services							
51301 Other Salaries & Wages 0 7,500 7,500 7,500 7,500 7,500 7,500 7,500 7,500 7,500 7,500 7,500 7,500 7,500 7,500 7,500 7,500 7,500 7,500 7,500 7,500 7,500 7,500 7,500 7,500 7,500 7,500 7,500 7,500 7,500 7,500 7,500 7,500 7,500 7,500 7,500 7,500 7,500 7,500 7,500 7,500 7,500 7,500 7,500 7,500 7,500 7,500 7,500 7,500 7,500 7,500 7,500 7,500 7,500 7,500 7,500 7,500 7,500 7,500 7,500 7,500 7,500 7,500 7,500 7,500 7,500 7,500 7,500 7,500 7,500 7,500 7,500 7,500 7,500 7,500 7,500 7,500 7,500 7,500 7,500 7,500 7,500 7,500 7,500 7,500 7,500 7,500 7,500 7,500 7,500 7,500 7,500 7,500 7,500 7,500 7,500 7,500 7,500 7,500 7,500 7,500 7,500 7,500 7,500 7,500 7,500 7,500 7,500 7,500 7,500 7,500 7,500 7,500 7,500 7,500 7,500 7,500 7,500 7,500 7,500 7,500 7,500 7,500 7,500 7,500 7,500 7,500 7,500 7,500 7,500 7,500 7,500 7,500 7,500 7,500 7,500 7,500 7,500 7,500 7,500 7,500 7,500 7,500 7,500 7,500 7,500 7,500 7,500 7,500 7,500 7,500 7,500 7,500 7,500 7,500 7,500 7,500 7,500 7,500 7,500 7,500 7,500 7,500 7,500 7,500 7,500 7,500 7,500 7,500 7,500 7,500 7,500 7,500 7,500 7,500 7,500 7,500 7,500 7,500 7,500 7,500 7,500 7,500 7,500 7,500 7,500 7,500 7,500 7,500 7,500 7,500 7,500 7,500 7,500 7,500 7,500 7,500 7,500 7,500 7,500 7,500 7,500 7,500 7,500 7,500 7,500 7,500 7,500 7,500 7,500 7,500 7,500 7,500 7,500 7,500 7,500 7,500 7,500 7,500 7,500 7,500 7,500 7,500 7,500 7,500 7,500 7,500 7,500 7,500 7,500 7,500 7,500 7,500 7,500 7,500 7,500 7,500 7,500 7,500 7,500 7,500 7,500 7,500 7,500 7,500 7,500 7,500 7,500 7,500 7,500 7,500 7,500	51101	Executive Salaries	\$	137,234 \$	137,234 \$	137,571 \$	137,571
51401 Overtime 0 0 0 51501 Special pay 0 94,000 94,000 5211 FICA Taxes 246,886 267,464 275,443 52201 Life & Health Insurance 700,878 630,000 630,000 52301 Ure & Health Insurance 700,878 630,000 630,000 52401 Workers' Compensation 0 2,500 2,500 52501 Unemployment Compensation 0 2,500 2,500 FERSONNEL COSTS 4,664,534 4,811,360 4,932,732 53101 Professional Services 206,567 169,500 85,000 53201 Accounting & Auditing 3,150 4,000 4,000 53301 Outr Reporter Services 0 0 0 0 53401 Other Contractual Services 590 0 0 0 53501 Investigations 0 0 0 0 0 54001 Utility Services 0 0 0 0 0 5401 Intuity Services 0 0 0 0 0		5		3,168,664	3,279,917		3,375,461
Secolar pay	51301	•				,	7,500
52101 FICA Taxes 246,886 267,464 275,443 52201 Life & Health Insurance 700,878 630,000 630,000 52301 Ulfe & Health Insurance 700,878 630,000 630,000 52401 Workers Compensation 0 2,500 2,500 52501 Unemployment Compensation 0 2,500 2,500 52701 Vorkers Compensation 0 2,500 2,500 53201 Accounting & Auditing 3,150 4,811,300 4,900 53201 Accounting & Auditing 3,150 4,000 4,000 53301 Investigations 0 0 0 0 53501 Investigations 0 0 0 0 54001 Travel & Per Diem 18,407 180,278 178,428 54101 Communications 31,672 37,000 37,000 54201 Postage & Freight 72,338 91,589 87,851 54301 Ultity Services 0 0 0 0 54401 Rentals & Leases 1,660 5,000 5,000 54401 Rentals & Leases		Overtime					0
52201 Refirement Contributions 379,171 369,096 386,669 52201 Life A Health Insurance 700,878 630,000 630,000 52401 Workers Compensation 31,155 23,649 24,588 52501 Inemployment Compensation 0 2,500 2,500 53101 Professional Services 206,567 169,500 85,000 53201 Accounting & Auditing 3,150 4,000 4,000 53301 Court Reporter Services 90 0 0 0 53401 Other Contractual Services 590 0 0 0 0 53601 Investigations 0 0 0 0 0 0 0 54001 Travel & Per Diem 188,407 180,272 37,000 37,000 37,000 37,000 37,000 37,000 37,000 37,000 37,000 37,000 37,000 37,000 37,000 37,000 37,000 37,000 37,000 37,000 37,000 37,000 37,000 37,000 37,000 37,000 37,000 37,000						,	94,000
52201 Life & Health Insurance 700,878 630,000 630,000 52401 Workers' Compensation 31,155 23,648 24,588 52501 Unemployment Compensation 0 2,500 2,500 PERSONNEL COSTS 4,664,534 4,811,360 4,932,732 4,811,360 4,932,732 4,811,360 4,932,732 4,811,360 4,932,732 4,811,360 4,932,732 4,811,360 4,932,732 4,811,360 4,932,732 4,811,360 4,932,732 4,811,360 4,932,732 4,811,360 4,000 4,000 4,000 4,000 4,000 4,000 4,000 4,000 4,000 4,000 4,000 4,000 4,000 4,000 4,000 4,000 4,000 4,000 4,000 4,000 4,000 4,000 4,000 4,000 4,000 4,000 4,000 4,000 4,000 4,000 4,000 4,000 4,000 4,000 4,000 4,000 4,000 4,000 4,000 4,000 4,000 4,000 4,000 4,000 4,000 4,000 4,000 4,000 4,000 4,000 4,000 4,000 4,000 4,000 4,000 4,000 4,000 4,000 4,000 4,000 4,000 4,000 4,000 4,000 4,000 4,000 4,000 4,000 4,000 4,000 4,000 4,000 4,000 4,000 4,000 4,000 4,000 4,000 4,000 4,000 4,000 4,000 4,000 4,000 4,000 4,000 4,000 4,000 4,000 4,000 4,000 4,000 4,000 4,000 4,000 4,000 4,000 4,000 4,000 4,000 4,000 4,000 4,000 4,000 4,000 4,000 4,000 4,000 4,000 4,000 4,000 4,000 4,000 4,000 4,000 4,000 4,000 4,000 4,000 4,000 4,000 4,000 4,000 4,000 4,000 4,000 4,000 4,000 4,000 4,000 4,000 4,000 4,000 4,000 4,000 4,000 4,000 4,000 4,000 4,000 4,000 4,000 4,000 4,000 4,000 4,000 4,000 4,000 4,000 4,000 4,000 4,000 4,000 4,000 4,000 4,000 4,000 4,000 4,000 4,000 4,000 4,000 4,000 4,000 4,000 4,000 4,000 4,000 4,000 4,000 4,000 4,000 4,000 4,000 4,000 4,000 4,000 4,000 4,000 4,000 4,000 4,000 4,000 4,000 4,000 4,000 4,000 4,000 4,000 4,000 4,000 4,000 4,000 4,000 4,000 4,000 4,000 4,000 4,000 4,000				,			275,443
52401 Workers Compensation 0 2,500 2,500 2,500				,			385,669
Demployment Compensation				,			630,000
PERSONNEL COSTS							24,588
53201 Accounting & Auditing 3,150 4,000 4,000 53301 Court Reporter Services 0 0 0 0 53301 Investigations 0 0 0 0 53601 Investigations 0 0 0 0 54001 Travel & Per Diem 188,407 180,278 178,428 54010 Communications 31,672 37,000 37,000 54201 Postage & Freight 72,838 91,589 87,851 54301 Uillity Services 0 0 0 0 54401 Rentals & Leases 1,860 5,000 5,000 54501 Insurance 128 500 500 54601 Repair & Maintenance Services 59,947 51,000 51,000 54701 Printing & Binding 18,663 28,000 28,000 54801 Fremian Authorities 0 0 0 0 54901 Other Current Charges & Obligations 131 2,100 2,100 55201 Operating Supplies 0 0 0 0 55201 Opera	52501						2,500 4,932,732
53201 Accounting & Auditing 3,150 4,000 4,000 53301 Court Reporter Services 0 0 0 0 53301 Investigations 0 0 0 0 53601 Investigations 0 0 0 0 54001 Travel & Per Diem 188,407 180,278 178,428 54010 Communications 31,672 37,000 37,000 54201 Postage & Freight 72,838 91,589 87,851 54301 Uillity Services 0 0 0 0 54401 Rentals & Leases 1,860 5,000 5,000 54501 Insurance 128 500 500 54601 Repair & Maintenance Services 59,947 51,000 51,000 54701 Printing & Binding 18,663 28,000 28,000 54801 Fremian Authorities 0 0 0 0 54901 Other Current Charges & Obligations 131 2,100 2,100 55201 Operating Supplies 0 0 0 0 55201 Opera	53101	Professional Services		206 567	169 500	85 000	169,500
53301 Court Reporter Services 0 0 0 53401 Other Contractual Services 590 0 0 53601 Investigations 0 0 0 54001 Travel & Per Diem 188,407 180,278 178,428 54101 Communications 31,672 37,000 37,000 54201 Postage & Freight 72,838 91,589 87,851 54301 Utility Services 0 0 0 54401 Rentals & Leases 1,860 5,000 5,000 54501 Insurance 128 500 500 54601 Repair & Maintenance Services 59,947 51,000 51,000 54701 Printing & Binding 13,663 28,000 28,000 54801 Promotional Activities 0 0 0 0 54901 Office Supplies 25,968 30,000 30,000 30,000 55201 Ogerating Supplies 0 0 0 0 0 0 55301 Books, Publications, Subscriptions & Memberships 44,277 40,580 40,580 40,580							4,000
53401 Other Contractual Services 590 0 0 53501 Investigations 0 0 0 53601 Pension Benefits 0 0 0 54001 Travel & Per Diem 188,407 180,278 178,428 54010 Communications 31,672 37,000 37,000 54201 Postage & Freight 72,838 91,589 87,851 54301 Uility Services 0 0 0 54401 Rentals & Leases 1,860 5,000 5,000 54501 Insurance 128 5,00 5,000 54601 Repair & Maintenance Services 59,947 51,000 51,000 54701 Printing & Binding 18,663 28,000 28,000 54901 Printing & Binding 18,663 28,000 28,000 54901 Other Current Charges & Obligations 131 2,100 2,100 54901 Other Current Charges & Obligations 131 2,100 2,100							0
53501 Investigations 0 0 0 53601 Pension Benefits 0 0 0 54001 Travel & Per Diem 188,407 180,278 176,428 54101 Communications 31,672 37,000 37,000 54201 Postage & Freight 72,838 91,589 87,851 54301 Utility Services 0 0 0 54401 Rentals & Leases 1,860 5,000 5,000 54501 Insurance 128 50 500 54601 Repair & Maintenance Services 59,947 51,000 51,000 54701 Printing & Binding 18,663 28,000 28,000 54801 Promotional Activities 0 0 0 0 54901 Other Current Charges & Obligations 131 2,100 55101 Office Supplies 25,968 30,000 30,000 55201 Operating Supplies 0 0 0 0 0		•					0
Sa601 Pension Benefits 0							0
54001 Travel & Per Diem 188,407 180,278 178,428 54101 Communications 31,672 37,000 37,000 54201 Postage & Freight 72,838 91,589 87,851 54301 Utility Services 0 0 0 54401 Rentals & Leases 1,860 5,000 5,000 54501 Insurance 128 500 500 54601 Repair & Maintenance Services 59,947 51,000 51,000 54701 Primotional Activities 0 0 0 0 54901 Other Current Charges & Obligations 131 2,100 2,100 55101 Office Supplies 25,968 30,000 30,000 55201 Office Supplies 0 0 0 55201 Road Materials & Supplies 0 0 0 55201 Books, Publications, Subscriptions & Memberships 44,277 40,580 55801 Bad Debt 0 0 0							0
54101 Communications 31,672 37,000 37,000 54201 Postage & Freight 72,838 91,589 87,851 54301 Utility Services 0 0 0 54401 Rentals & Leases 1,860 5,000 5,000 54501 Insurance 128 500 500 54601 Repair & Maintenance Services 59,947 51,000 51,000 54701 Printing & Binding 18,663 28,000 28,000 54801 Promotional Activities 0 0 0 0 54901 Office Supplies 25,968 30,000 30,000 55201 55901 Operating Supplies 0 0 0 0 0 55301 Road Materials & Supplies 0 0 0 0 0 55501 Training and Registrations 0 0 0 0 0 55501 Training and Registrations 0 0 0 0 0<							178,428
54201 Postage & Freight 72,838 91,589 87,851 54301 Utility Services 0 0 0 0 54401 Rentals & Leases 1,860 5,000 5,000 54501 Insurance 128 500 500 54601 Repair & Maintenance Services 59,947 51,000 51,000 54701 Printing & Binding 18,663 28,000 28,000 54801 Promotional Activities 0 0 0 0 54901 Other Current Charges & Obligations 131 2,100 2,100 55101 Office Supplies 25,968 30,000 30,000 55201 Operating Supplies 0 0 0 0 0 0 0 0 0 0 0 0 0 0 0 0 0 0 0 0 0 0 0 0 0 0 0 0 0 0 0 0 0 0							37,000
54301 Utility Services 0 0 0 54401 Rentals & Leases 1,860 5,000 5,000 54501 Insurance 128 500 500 54601 Repair & Maintenance Services 59,947 51,000 51,000 54701 Printing & Binding 18,663 28,000 28,000 54801 Promotional Activities 0 0 0 54901 Office Supplies 25,968 30,000 30,000 55101 Office Supplies 25,968 30,000 30,000 55201 Operating Supplies 0 0 0 0 55301 Road Materials & Supplies 0 0 0 0 0 55401 Books, Publications, Subscriptions & Memberships 44,277 40,580 40,580 55501 Training and Registrations 0 0 0 0 0 0 0 0 0 0 0 0 0 0 0 0 0 </td <td></td> <td></td> <td></td> <td></td> <td></td> <td></td> <td></td>							
54401 Rentals & Leases 1,860 5,000 5,000 54501 Insurance 128 500 500 54601 Repair & Maintenance Services 59,947 51,000 51,000 54701 Printing & Binding 18,663 28,000 29,000 54801 Promotional Activities 0 0 0 54901 Other Current Charges & Obligations 131 2,100 2,100 55101 Office Supplies 25,988 30,000 30,000 55201 Operating Supplies 0 0 0 55301 Road Materials & Supplies 0 0 0 55401 Books, Publications, Subscriptions & Memberships 44,277 40,580 40,580 55501 Training and Registrations 0 0 0 0 55801 Bad Debt 0 0 0 0 55901 Depreciation 0 0 0 0 56101 Land 0 0		5 5					87,851
128 500 500 5400 5400 5400 5400 5400 54701 54701 54701 54701 54701 54701 54701 54701 54701 54701 54701 54701 54701 54701 54701 54701 54701 54701 54701 54701 54701 54701 54701 54701 54701 54701 54701 54701 54701 54701 54701 54701 54701 54701 54701 54701 54701 54701 54701 54701 54701 54701 54701 54701 54701 54701 54701 54701 54701 54701 54701 54701 54701 54701 54701 54701 54701 54701 54701 54701 54701 54701 54701 54701 54701 54701 54701 54701 54701 54701 54701 54701 54701 54701 54701 54701 54701 54701 54701 54701 54701 54701 54701 54701 54701 54701 54701 54701 54701 54701 54701 54701 54701 54701 54701 54701 54701 54701 54701 54701 54701 54701 54701 54701 54701 54701 54701 54701 54701 54701 54701 54701 54701 54701 54701 54701 54701 54701 54701 54701 54701 54701 54701 54701 54701 54701 54701 54701 54701 54701 54701 54701 54701 54701 54701 54701 54701 54701 54701 54701 54701 54701 54701 54701 54701 54701 54701 54701 54701 54701 54701 54701 54701 54701 54701 54701 54701 54701 54701 54701 54701 54701 54701 54701 54701 54701 54701 54701 54701 54701 54701 54701 54701 54701 54701 54701 54701 54701 54701 54701 54701 54701 54701 54701 54701 54701 54701 54701 54701 54701 54701 54701 54701 54701 54701 54701 54701 54701 54701 54701 54701 54701 54701 54701 54701 54701 54701 54701 54701 54701 54701 54701 54701 54701 54701 54701 54701 54701 54701 54701 54701 54701 54701 54701 54701 54701 54701 54701 54701 54701 54701 54701 54701 54701 54701 54701 54701 54701 54701 54701 54701 54701 54701 54701 54701 54701 54701 54701 54701		•					0
54601 Repair & Maintenance Services 59,947 51,000 51,000 54701 Printing & Binding 18,663 28,000 28,000 54801 Promotional Activities 0 0 0 54901 Other Current Charges & Obligations 131 2,100 2,100 55101 Office Supplies 25,968 30,000 30,000 55201 Operating Supplies 0 0 0 55301 Road Materials & Supplies 0 0 0 55401 Books, Publications, Subscriptions & Memberships 44,277 40,580 40,580 55501 Bad Debt 0 0 0 0 55901 Bad Registrations 0 0 0 0 55901 Depreciation 0 0 0 0 56901 Depreciation 0 0 0 0 56101 Land 0 0 0 0 56201 Buildings 0 0 <td></td> <td></td> <td></td> <td>,</td> <td>,</td> <td></td> <td>5,000</td>				,	,		5,000
54701 Printing & Binding 18,663 28,000 28,000 54801 Promotional Activitities 0 0 0 54901 Other Current Charges & Obligations 131 2,100 2,100 55101 Office Supplies 25,968 30,000 30,000 55201 Operating Supplies 0 0 0 55301 Road Materials & Supplies 0 0 0 55401 Books, Publications, Subscriptions & Memberships 44,277 40,580 40,580 55501 Training and Registrations 0 0 0 0 55801 Bad Debt 0 0 0 0 0 55901 Depreciation 0 0 0 0 0 0 56101 Land 0 0 0 0 0 0 0 0 0 0 0 0 0 0 0 0 0 0 0 0 0 0							500
54801 Promotional Activities 0 0 0 54901 Other Current Charges & Obligations 131 2,100 2,100 55101 Office Supplies 25,968 30,000 30,000 55201 Operating Supplies 0 0 0 55301 Books, Publications, Subscriptions & Memberships 44,277 40,580 40,580 55501 Training and Registrations 0 0 0 0 55801 Bad Debt 0 0 0 0 55901 Depreciation 0 0 0 0 0 PERATING COSTS 654,198 639,547 549,459 56101 Land 0 0 0 0 56201 Buildings 0 0 0 0 0 56301 Improvements Other Than Buildings 0 0 0 0 0 56501 Construction in Progress 0 0 0 0 0 0 0		•					51,000
54901 Other Current Charges & Obligations 131 2,100 2,100 55101 Office Supplies 25,968 30,000 30,000 55201 Operating Supplies 0 0 0 55301 Road Materials & Supplies 0 0 0 55401 Books, Publications, Subscriptions & Memberships 44,277 40,580 40,580 55501 Training and Registrations 0 0 0 0 55801 Bad Debt 0 0 0 0 58901 Depreciation 0 0 0 0 0PERATING COSTS 654,198 639,547 549,459 56101 Land 0 0 0 0 56201 Buildings 0 0 0 0 56301 Improvements Other Than Buildings 0 0 0 0 56401 Machinery & Equipment 14,105 0 0 0 56501 Construction in Progress					,		28,000
55101 Office Supplies 25,968 30,000 30,000 55201 Operating Supplies 0 0 0 55301 Road Materials & Supplies 0 0 0 55401 Books, Publications, Subscriptions & Memberships 44,277 40,580 40,580 55501 Training and Registrations 0 0 0 0 55801 Bad Debt 0 0 0 0 59901 Depreciation 0 0 0 0 56101 Land 0 0 0 0 56201 Buildings 0 0 0 0 56301 Improvements Other Than Buildings 0 0 0 0 56401 Machinery & Equipment 14,105 0 0 0 56501 Construction in Progress 0 0 0 0 56601 Books, Publications & Library Materials 0 0 0 0 57101							0
55201 Operating Supplies 0 0 0 55301 Road Materials & Supplies 0 0 0 55401 Books, Publications, Subscriptions & Memberships 44,277 40,580 40,580 55501 Training and Registrations 0 0 0 0 55801 Bad Debt 0 0 0 0 55901 Depreciation OPERATING COSTS 654,198 639,547 549,459 56101 Land OPERATING COSTS 0 0 0 0 56201 Buildings 0 0 0 0 0 0 0 0 0 0 0 0 0 0 0 0 0 0 0 0 0 0 0 0 0		5 5			,		2,100
55301 Road Materials & Supplies 0 0 0 55401 Books, Publications, Subscriptions & Memberships 44,277 40,580 40,580 55501 Training and Registrations 0 0 0 55801 Bad Debt 0 0 0 55901 Depreciation 0 0 0 0PERATING COSTS 654,198 639,547 549,459 56101 Land 0 0 0 56201 Buildings 0 0 0 56301 Improvements Other Than Buildings 0 0 0 56301 Improvements Other Than Buildings 0 0 0 56401 Machinery & Equipment 14,105 0 0 56501 Construction in Progress 0 0 0 56601 Books, Publications & Library Materials 0 0 0 57101 Principal 0 0 0 57201 Interest 0		• •			,		30,000
55401 Books, Publications, Subscriptions & Memberships 44,277 40,580 40,580 55501 Training and Registrations 0 0 0 0 55801 Bad Debt 0 0 0 0 55901 Depreciation 0 0 0 0 5991 Depreciation 0 0 0 0 5691 Land 0 0 0 0 56101 Land 0 0 0 0 56201 Buildings 0 0 0 0 56301 Improvements Other Than Buildings 0 0 0 0 56401 Machinery & Equipment 14,105 0 0 0 56501 Construction in Progress 0 0 0 0 0 56601 Books, Publications & Library Materials 0 0 0 0 57101 Principal 0 0 0 0 0							0
55501 Training and Registrations 0 0 0 55801 Bad Debt 0 0 0 55901 Depreciation 0 0 0 0 OPERATING COSTS 654,198 639,547 549,459 56101 Land 0 0 0 56201 Buildings 0 0 0 56201 Improvements Other Than Buildings 0 0 0 56301 Improvements Other Than Buildings 0 0 0 56401 Machinery & Equipment 14,105 0 0 56501 Construction in Progress 0 0 0 0 56601 Books, Publications & Library Materials 0 0 0 0 CAPITAL OUTLAY 14,105 0 0 0 0 57101 Principal 0 0 0 0 57301 Interest 0 0 0 0 57301	55301	Road Materials & Supplies		0	0	0	0
55801 Bad Debt Depreciation OPERATING COSTS 0 0 0 0 0 0 0 0 0 0 0 0 0 0 0 0 0 0 0 0 0 0 0 0 0 0 0 0 0 0 0 0 0 0 0 0 0 0 0 0 0 0 0 0 0 0 0 0 0 0 0 0 0 0 0 0 0 0 0 0 0 0 0 0 0 0 0 0 0 0 0 0 0 0 0 0 0 0 0 0 0 0 0 0 0 0 0 0 0 0 0 0 0 0 0 0 0 0 0 0 0 0 0	55401	Books, Publications, Subscriptions & Memberships		44,277	40,580	40,580	40,580
55901 Depreciation OPERATING COSTS 0 0 0 0 0 0 0 0 0 0 0 0 0 0 0 0 0 0 0 0 0 0 0 0 0 0 0 0 0 0 0 0 0 0 0 0 0 0 0 0 0 0 0 0 0 0 0 0 0 0 0 0 0 0 0 0 0 0 0 0 0 0 0 0 0 0 0 0 0 0 0 0 0 0 0 0 0 0 0 0 0 0 0 0 0 0 0 0 0 0 0 0 0 0 0 0 0 0 0 0 0 0 0 <	55501	Training and Registrations		0	0	0	0
OPERATING COSTS 654,198 639,547 549,459 56101 Land 0 0 0 56201 Buildings 0 0 0 56301 Improvements Other Than Buildings 0 0 0 56301 Machinery & Equipment 14,105 0 0 56501 Construction in Progress 0 0 0 56601 Books, Publications & Library Materials 0 0 0 CAPITAL OUTLAY 14,105 0 0 57101 Principal 0 0 0 57201 Interest 0 0 0 57301 Other Debt Service Costs 0 0 0 DEBT SERVICE 0 0 0 58201 Aids to Governmental Agencies 0 0 0 58301 Other Grants and Aids 0 0 0 GRANTS AND AIDS 0 0 0 59801 Reserves 0 50,000 50,000	55801	Bad Debt		0	0	0	0
56101 Land 0 0 0 56201 Buildings 0 0 0 56301 Improvements Other Than Buildings 0 0 0 56401 Machinery & Equipment 14,105 0 0 56501 Construction in Progress 0 0 0 56601 Books, Publications & Library Materials 0 0 0 CAPITAL OUTLAY 14,105 0 0 0 57101 Principal 0 0 0 0 57201 Interest 0 0 0 0 57301 Other Debt Service Costs 0 0 0 0 57301 Other Debt Service Costs 0 0 0 0 58101 Aids to Governmental Agencies 0 0 0 0 58201 Aids to Private Organizations 0 0 0 0 58301 Other Grants and Aids 0 0 0 0 0 59101 Transfers 0 0 0	55901	Depreciation		0	0	0	0
56201 Buildings 0 0 0 56301 Improvements Other Than Buildings 0 0 0 56401 Machinery & Equipment 14,105 0 0 56501 Construction in Progress 0 0 0 56601 Books, Publications & Library Materials 0 0 0 CAPITAL OUTLAY 14,105 0 0 57101 Principal 0 0 0 57201 Interest 0 0 0 57301 Other Debt Service Costs 0 0 0 DEBT SERVICE 0 0 0 0 58201 Aids to Governmental Agencies 0 0 0 58201 Aids to Private Organizations 0 0 0 58301 Other Grants and Aids 0 0 0 GRANTS AND AIDS 0 0 0 59801 Reserves 0 50,000 50,000		OPERATING COSTS		654,198	639,547	549,459	633,959
56301 Improvements Other Than Buildings 0 0 0 56401 Machinery & Equipment 14,105 0 0 56501 Construction in Progress 0 0 0 56601 Books, Publications & Library Materials 0 0 0 CAPITAL OUTLAY 14,105 0 0 57101 Principal 0 0 0 57201 Interest 0 0 0 57301 Other Debt Service Costs 0 0 0 DEBT SERVICE 0 0 0 0 58101 Aids to Governmental Agencies 0 0 0 58201 Aids to Private Organizations 0 0 0 58301 Other Grants and Aids 0 0 0 GRANTS AND AIDS 0 0 0 59801 Reserves 0 50,000 50,000							0
56401 Machinery & Equipment 14,105 0 0 56501 Construction in Progress 0 0 0 56601 Books, Publications & Library Materials 0 0 0 CAPITAL OUTLAY 14,105 0 0 57101 Principal 0 0 0 57201 Interest 0 0 0 57301 Other Debt Service Costs 0 0 0 DEBT SERVICE 0 0 0 0 58101 Aids to Governmental Agencies 0 0 0 58201 Aids to Private Organizations 0 0 0 58301 Other Grants and Aids 0 0 0 GRANTS AND AIDS 0 0 0 59101 Transfers 0 0 0 59801 Reserves 0 50,000 50,000		•					0
56501 Construction in Progress 0 0 0 56601 Books, Publications & Library Materials 0 0 0 CAPITAL OUTLAY 14,105 0 0 57101 Principal 0 0 0 57201 Interest 0 0 0 57301 Other Debt Service Costs 0 0 0 DEBT SERVICE 0 0 0 0 58101 Aids to Governmental Agencies 0 0 0 58201 Aids to Private Organizations 0 0 0 58301 Other Grants and Aids 0 0 0 GRANTS AND AIDS 0 0 0 59101 Transfers 0 0 0 59801 Reserves 0 50,000 50,000							0
56601 Books, Publications & Library Materials 0 0 0 CAPITAL OUTLAY 14,105 0 0 57101 Principal 0 0 0 57201 Interest 0 0 0 57301 Other Debt Service Costs 0 0 0 DEBT SERVICE 0 0 0 0 58101 Aids to Governmental Agencies 0 0 0 0 58201 Aids to Private Organizations 0 0 0 0 58301 Other Grants and Aids 0 0 0 0 GRANTS AND AIDS 0 0 0 0 59801 Reserves 0 50,000 50,000							0
CAPITAL OUTLAY 14,105 0 0 57101 Principal 0 0 0 57201 Interest 0 0 0 57301 Other Debt Service Costs DEBT SERVICE 0 0 0 58101 Aids to Governmental Agencies 0 0 0 58201 Aids to Private Organizations 0 0 0 58301 Other Grants and Aids GRANTS AND AIDS 0 0 0 59101 Transfers 0 0 0 59801 Reserves 0 50,000 50,000		<u> </u>					0
57101 Principal 0 0 0 57201 Interest 0 0 0 57301 Other Debt Service Costs 0 0 0 DEBT SERVICE 0 0 0 58101 Aids to Governmental Agencies 0 0 0 58201 Aids to Private Organizations 0 0 0 58301 Other Grants and Aids 0 0 0 GRANTS AND AIDS 0 0 0 59101 Transfers 0 0 0 59801 Reserves 0 50,000 50,000	56601						0
57201 Interest 0 0 0 57301 Other Debt Service Costs 0 0 0 DEBT SERVICE 0 0 0 58101 Aids to Governmental Agencies 0 0 0 58201 Aids to Private Organizations 0 0 0 58301 Other Grants and Aids 0 0 0 GRANTS AND AIDS 0 0 0 59101 Transfers 0 0 0 59801 Reserves 0 50,000 50,000		CAPITAL OUTLAY		14,105	0	0	0
57301 Other Debt Service Costs DEBT SERVICE 0 0 0 0 58101 Aids to Governmental Agencies 0 0 0 0 58201 Aids to Private Organizations 0 0 0 0 58301 Other Grants and Aids GRANTS AND AIDS 0 0 0 0 59101 Transfers 0 0 0 0 59801 Reserves 0 50,000 50,000							0
DEBT SERVICE 0 0 0 58101 Aids to Governmental Agencies 0 0 0 58201 Aids to Private Organizations 0 0 0 58301 Other Grants and Aids 0 0 0 GRANTS AND AIDS 0 0 0 59101 Transfers 0 0 0 59801 Reserves 0 50,000 50,000							0
58101 Aids to Governmental Agencies 0 0 0 58201 Aids to Private Organizations 0 0 0 58301 Other Grants and Aids 0 0 0 GRANTS AND AIDS 0 0 0 59101 Transfers 0 0 0 59801 Reserves 0 50,000 50,000	5/301						0
58201 Aids to Private Organizations 0 0 0 58301 Other Grants and Aids GRANTS AND AIDS 0 0 0 59101 Transfers 0 0 0 59801 Reserves 0 50,000 50,000		DEBT SERVICE		0	0	0	0
58201 Aids to Private Organizations 0 0 0 58301 Other Grants and Aids GRANTS AND AIDS 0 0 0 59101 Transfers 0 0 0 59801 Reserves 0 50,000 50,000	58101	Aids to Governmental Agencies		0	0	0	0
58301 Other Grants and Aids GRANTS AND AIDS 0 0 0 0 59101 Transfers 0 0 0 0 59801 Reserves 0 50,000 50,000							0
GRANTS AND AIDS 0 0 0 59101 Transfers 0 0 0 59801 Reserves 0 50,000 50,000							0
59801 Reserves	00001						0
59801 Reserves	59101	Transfers		0	0	0	0
							50,000
		NON-OPERATING COSTS			50.000	50.000	50,000
					,	,	,
TOTAL BUDGET \$ 5,332,837 \$ 5,500,907 \$ 5,532,191 \$ 5,		TOTAL BUDGET	\$	5,332,837 \$	5,500,907	5,532,191 \$	5,616,691
RESOURCES		RESOURCES					
			\$				5,603,358
NWFL Management Fee 12,556 12,556 13,333		NWFL Management Fee		12,556	12,556	13,333	13,333
			_				
TOTAL REVENUES \$ 5,332,837 \$ 5,500,907 \$ 5,532,191 \$ 5,		TOTAL REVENUES	\$	5,332,837 \$	5,500,907 \$	5,532,191 \$	5,616,691
					<u>=</u>	=	<u></u>



DEPARTMENT BUDGET SUMMARY

DEPARTMENT: TAX COLLECTOR

FUND: 001

MISSION STATEMENT

The mission of the Tax Collector's Office is the collection and distribution of property tax receipts for all taxing authorities within Escambia County. The Tax Collector's Office also collects various required license fees assessed by the State of Florida for specific services. The Tax Collector serves as agent for registering and titling motor vehicles and vessels, and issues driver licenses, fishing, hunting, and local business tax receipts.

	2015 <u>Actual</u>	2016 <u>Adopted</u>	2017 <u>Proposed</u>	2017 <u>Adopted</u>
SUMMARY OF RESOURCES: Positions	100	100	100	100
Personal Services	\$5,373,720	\$5,803,159	\$5,985,584	\$5,985,584
Operating Costs	1,814,110	1,516,167	1,647,345	1,647,345
Capital Outlay	134,935	0	31,860	31,860
Debt Service	0	0	0	0
TOTALS	\$7,322,765	\$7,319,326	\$7,664,789	\$7,664,789
SOURCES OF FUNDING:				
Fees	2,964,632	2,824,969	3,243,098	3,243,098
Fund 001	4,358,133	4,494,357	4,421,691	4,421,691
TOTALS	\$7,322,765	\$7,319,326	\$7,664,789	\$7,664,789

SIGNIFICANT CHANGES FOR 2016-2017

The Tax Collector is a fee officer whose budget is approved by the Department of Revenue. The Board of County Commissioners pays a fee to the Tax Collector for collection of property taxes and local business tax receipts based on a formula in Florida Statute 192.091. The remainder of the Tax Collector's budget is funded by fees earned for collecting taxes and providing services for other governmental agencies, such as the Department of Highway Safety and Motor Vehicles, Department of Revenue, Florida Fish and Wildlife Commission, Northwest Florida Water Management, and City of Pensacola.

FUND: General DEPARTMENT: Tax Collector FUNCTION: Other Uses DIVISION: Tax Collector ACTIVITY: Transfer Out/Constitutional Officer COST CENTER: Administration



Actual Adopted Proposed Adopted FY 14-15 FY 15-16 FY 16-17 FY 16-17 Account Title 51101 **Executive Salaries** \$ 137,234 \$ 139,716 \$ 137,234 \$ 137,234 51201 Regular Salaries & Wages 3,841,217 4,134,301 4,259,914 4,259,914 51301 Other Salaries & Wages 0 0 0 0 51401 Overtime 0 0 0 0 51501 Special pay 0 0 0 0 52101 **FICA Taxes** 289,816 325,623 335,221 335,221 52201 **Retirement Contributions** 403,191 418,423 432,090 432,090 52301 Life & Health Insurance 687,546 774.000 810,000 810,000 52401 Workers' Compensation 10,800 11,096 11,125 11,125 52501 **Unemployment Compensation** 3,916 PERSONNEL COSTS 5,803,159 5,373,720 5,985,584 5,985,584 53101 **Professional Services** 91,398 25,000 25,000 25,000 53201 Accounting & Auditing 0 0 0 0 53301 Court Reporter Services n 0 0 0 Other Contractual Services 53401 54,637 43,700 133,000 133,000 53501 Investigations 0 0 0 0 53601 Pension Benefits n 0 0 0 54001 Travel & Per Diem 9,576 14,900 26,967 26,967 54101 93,881 Communications 73.613 89.660 89.660 310.252 303,780 54201 Postage & Freight 309,780 309,780 54301 **Utility Services** 40,969 65,500 65,500 65,500 54401 Rentals & Leases 249.381 383,420 384,812 384,812 54501 Insurance 5,405 6,000 7,000 7,000 54601 Repair & Maintenance Services 811,636 432,161 457,486 457,486 17,000 17,000 54701 9,380 Printing & Binding 17,000 54801 **Promotional Activities** 0 54901 Other Current Charges & Obligations 27,056 24,000 24,000 24,000 55101 Office Supplies 111,234 80,000 80,000 80,000 Operating Supplies 55201 382 1,200 1,200 1,200 55301 Road Materials & Supplies 0 0 0 0 Books, Publications, Subscriptions & Memberships 55401 19,191 25,625 25,940 25,940 55501 Training and Registrations 0 0 0 0 55801 **Bad Debt** 0 0 0 0 55901 Depreciation 0 0 0 0 1,516,167 **OPERATING COSTS** 1,814,110 1,647,345 1,647,345 56101 Land 0 0 0 0 Buildings 31,860 56201 134,935 0 31,860 Improvements Other Than Buildings 56301 0 0 O 0 Machinery & Equipment 0 0 0 0 56401 56501 Construction in Progress 0 0 0 0 Books, Publications & Library Materials 56601 0 0 0 0 **CAPITAL OUTLAY** 134,935 0 31,860 31,860 Principal 57101 0 0 0 0 57201 Interest 0 0 0 0 Other Debt Service Costs 57301 0 0 0 0 DEBT SERVICE 0 0 0 0 58101 Aids to Governmental Agencies 0 0 0 0 58201 Aids to Private Organizations 0 0 0 0 58301 Other Grants and Aids 0 0 0 0 **GRANTS AND AIDS** 0 0 59101 Transfers 0 0 0 0 59801 0 0 NON-OPERATING COSTS 0 0 0 0 TOTAL BUDGET 7,319,326 \$ 7,664,789 \$ 7,322,765 \$ **RESOURCES** General Fund Revenues 4,358,133 \$ 4,494,357 \$ 4,421,691 \$ 4,421,691 2,824,969 3,243,098 2.964.632 3.243.098 Commissions **TOTAL REVENUES** 7,664,789 7,322,765 \$ 7,319,326 \$ 7,664,789 \$



DEPARTMENT BUDGET SUMMARY

DEPARTMENT: SUPERVISOR OF ELECTIONS

FUND: 001

MISSION STATEMENT

To ensure all qualified citizens are free to exercise their fundamental right to vote in open, impartial and secure elections.

	2015 <u>Actual</u>	2016 <u>Adopted</u>	2017 <u>Proposed</u>	2017 <u>Adopted</u>
SUMMARY OF RESOURCES: Positions	15	15	15	15
Personal Services	\$1,245,833	\$1,395,404	\$1,413,308	\$1,434,574
Operating Costs	466,844	921,137	768,000	768,000
Capital Outlay	21,810	22,500	22,500	22,500
Debt Service	0	0	0	0
Other	7,476	0	0	0
TOTALS	\$1,741,963	\$2,339,041	\$2,203,808	\$2,225,074
SOURCES OF FUNDING:	\$1,741,963	\$2,339,041	\$2,203,808	\$2,225,074
Fund 001	ψ1,7 +1,303	Ψ2,000,041	Ψ2,200,000	Ψ2,220,014

PROGRAM DESCRIPTION

The Supervisor of Elections has responsibility for all matters pertaining to the registration of electors and qualifications of candidates seeking public office, including the provision of necessary facilities to permit County residents to register and vote in all public elections. The Supervisor of Elections supervises all pertinent County registration and election activities as mandated by State law. As custodian of the County's voting equipment, the Supervisor of Elections has responsibility for providing voting equipment and associated services necessary for the efficient conduct of local elections.

GOALS & OBJECTIVES - AT RECOMMENDED FUNDING LEVELS

- 1. Administer all election laws of the State of Florida.
- 2. Process all registration applications accurately, quickly, and efficiently.
- 3. Maintain the highest levels of customer service.
- 4. Conduct the Presidential General Election in November 2016.
- 5. Maintain voter database as required by the Florida Department of State, Division of Elections.
- 6. Conduct biennial list maintenance activities pursuant to Federal and Florida law.
- 7. Process documents and reports for local committees, elected officials and candidates.
- 8. Process financial disclosure reports for local officials.
- 9. Conduct voter outreach, registration drives, and education programs.
- 10. Conduct school and community elections.
- 11. Ensure all polling locations are accessible to voters as required by state and federal law.
- 12. Recruit and train more than 500 election workers for each election.
- 13. Develop and implement plan for occupying new training and equipment warehouse.
- 14. Provide training opportunities and continuing education for office personnel.

SIGNIFICANT CHANGES FOR 2016-2017

There is a 4.87% budget decrease for FY16/17. The Supervisor of Elections Office has also combined its Administration and Poll Worker's cost center into a single cost center for cost tracking purposes.

FUND: General FUNCTION: Other Uses ACTIVITY: Transfer Out Const Officer DEPARTMENT: Supervisor of Elections DIVISION: Supervisor of Elections

COST CENTER: Administration



Account	Title		Actual FY 14-15	Adopted FY 15-16	Proposed FY 16-17	Adopted FY 16-17
51101	Executive Salaries	\$	117,530 \$	117,980 \$	121,836 \$	135,978
51201	Regular Salaries & Wages		688,856	648,248	673,184	673,184
51301	Other Salaries & Wages		137,152	284,117	244,920	244,920
51401 51501	Overtime Special pay		7,644 600	25,000 600	25,000 600	25,000 600
52101	FICA Taxes		67,865	82,309	81,514	81,514
52201	Retirement Contributions		98,857	99,001	128,095	135,219
52301	Life & Health Insurance		124,258	135,000	135,000	135,000
52401	Workers' Compensation		3,071	3,149	3,159	3,159
52501	Unemployment Compensation PERSONNEL COSTS	_	1,245,833	1,395,404	1,413,308	0 1,434,574
53101	Professional Services		5,741	5,000	5,500	5,500
53201	Accounting & Auditing		0	0	0,300	0,300
53301	Court Reporter Services		0	0	0	0
53401	Other Contractual Services		104,214	350,000	251,000	251,000
53501	Investigations		0	0	0	0
53601	Pension Benefits		0	0	0	0
54001	Travel & Per Diem		11,827	9,000	9,000	9,000
54101	Communications		7,057	19,000	10,000	10,000
54201	Postage & Freight		78,235	100,000	90,000	90,000
54301	Utility Services		0	0	0	0
54401	Rentals & Leases		15,698	35,000	46,700	46,700
54501	Insurance		2,336	2,337	2,600	2,600
54601	Repair & Maintenance Services		77,026	81,000	95,000	95,000 91,000
54701 54801	Printing & Binding Promotional Activities		21,093 9,107	140,000 26,000	91,000 12,000	12,000
54901	Other Current Charges & Obligations		92,377	111,000	111,000	111,000
54931	Host Ordinance		921	1,800	1,200	1,200
55101	Office Supplies		12,891	14,000	15,000	15,000
55201	Operating Supplies		15,806	17,000	18,000	18,000
55301	Road Materials & Supplies		0	0	0	0
55401	Books, Pubs, & Subs		4,563	4,500	4,500	4,500
55501	Training & Registrations		7,952	5,500	5,500	5,500
55801	Bad Debt		0	0	0	0
55901	Depreciation	_	0	0	0	0
	OPERATING COSTS		466,844	921,137	768,000	768,000
56101	Land		0	0	0	0
56201	Buildings		0	0	0	0
56301	Improvements Other Than Buildings		0	0	0	0
56401	Machinery & Equipment		21,810	22,500	22,500	22,500
56501	Construction in Progress		0	0	0	0
56601	Books, Publications & Library Materials	_	0	0	0	0
	CAPITAL OUTLAY		21,810	22,500	22,500	22,500
57101	Principal		0	0	0	0
57201	Interest		0	0	0	0
57301	Other Debt Service Costs	_	0	0	0	0
	DEBT SERVICE		0	0	0	0
58101	Aids to Governmental Agencies		0	0	0	0
58201	Aids to Private Organizations		0	0	0	0
58301	Other Grants and Aids		0	0	0	0
	GRANTS AND AIDS	_	0	0	0	0
59101	Transfers		7,476	0	0	0
59801	Reserves		0	0	0	0
-	NON-OPERATING COSTS	_	7,476	0 -	0 -	0
	TOTAL BUDGET	\$ <u></u>	1,741,963 \$	2,339,041 \$	2,203,808 \$	2,225,074
	RESOURCES					
	General Fund Revenues	\$	1,741,963 \$	2,339,041 \$	2,203,808 \$	2,225,074
		_				
	TOTAL REVENUES	\$_	1,741,963 \$	2,339,041 \$	2,203,808 \$	2,225,074



DEPARTMENT BUDGET SUMMARY

DEPARTMENT: CLERK OF THE CIRCUIT COURT AND COMPTROLLER

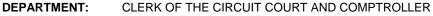
FUND: 001

MISSION STATEMENT

The mission for the Office of the Clerk of the Circuit Court and Comptroller is to serve the Citizens of Escambia County with the respect that each individual deserves when conducting business either in the court system or within the government services of Escambia County. It is the duty of this Office to invest funds wisely, as if they were our own: to properly account for transactions so as to protect the taxpayers assets; to attend the County Commission meetings to ensure that minutes are accurately recorded and published for ease of citizen review; and to maintain court records to allow for access to information to those who need to conduct their affairs as well as to serve the judiciary.

GOALS & OBJECTIVES AT RECOMMENDED FUNDING LEVEL

The individual and collective goal of the Office of the Clerk of the Circuit Court and Comptroller is to meet and surpass the expectation of the citizens. By empowering staff with the knowledge and tools to do their job effectively, they are to serve the public with integrity and efficiency, whether it is to provide a court date, pay a vendor, or record a deed. It is with honor and pleasure that we strive to do our best in delivering stellar customer service.



FUND: 00



	2015 <u>Actual</u>	2016 <u>Adopted</u>	2017 <u>Proposed</u>	2017 <u>Adopted</u>
SUMMARY OF RESOURCES: Positions	41.63	42.63	42.66	42.66
Personal Services	\$2,355,928	\$2,684,185	\$2,812,890	\$2,812,890
Operating Costs	226,310	382,565	382,565	382,565
Capital Outlay	1,526	100,000	0	0
Transfers	0	0	0	0
TOTALS	\$2,583,764	\$3,166,750	\$3,195,455	\$3,195,455
SOURCES OF FUNDING:				
Fees	\$640,214	\$352,381	\$331,930	\$331,930
Fund 001	1,943,550	2,814,369	2,863,525	2,863,525
TOTALS	\$2,583,764	\$3,166,750	\$3,195,455	\$3,195,455

SIGNIFICANT CHANGES FOR 2016-2017

For the 2016-2017 Fiscal Year, the Clerk of the Circuit Court and Comptroller's Office will include the Clerk to the Board of County Commissioners (BCC) and Finance Sections respectively. Compensated Absences will be included in the Clerk's personnel services budget. The Official Records Division is not included in the funding allocation of the BCC. However, Fees are net revenues that are available and transferred to the Comptroller (Fund 001) to offset the BCC allocation.

In Fiscal Year 2014-2015 recording fees were above average and marriage licenses nearly doubled from prior years. This allowed Official Records fees to increase well above historical amounts. In Fiscal Year 2015-2016 tax deed sales plummeted and are forecasted to remain low through Fiscal Year 2016-2017.

For the 2016-2017 Fiscal Year, retirement contribution rates have increased causing an increase to the Clerk's personnel budget. Also, three finance managers were reclassified to senior management class which has a higher contribution rate. Salaries have been increased by 3% and due to anticipated changes to the Department of Labor Fair Labor Standards Act, overtime has been budgeted for employees that will not meet the exempt classification status.

In Fiscal Year 2015-2016 the Clerk budgeted \$100,000 to substantially upgrade the Value Adjustment Board software. This software will be implemented during Fiscal Year 2015-2016 and will not be re-budgeted for Fiscal Year 2016-2017.

FUND: DEPARTMENT: Clerk of the Circuit Court General FUNCTION: Other Uses
ACTIVITY: Transfer Out/Cost Officer DIVISION: Clerk of the Circuit Court

COST CENTER: Administration



Account	Title		Actual FY 14-15	Adopted FY 15-16	Proposed FY 16-17	Adopted FY 16-17
51101	Executive Salaries	\$	68,617 \$	72,100 \$	70,850 \$	70,850
51201	Regular Salaries & Wages		1,670,352	1,895,400	1,953,000	1,953,000
51301	Other Salaries & Wages		29,659	40,300	40,500	40,500
51401	Overtime		1,599	9,100	12,100	12,100
51501	Special pay		0	0	0	0
52101	FICA Taxes		134,107	148,900	153,300	153,300
52201	Retirement Contributions		160,301	160,300	222,800	222,800
52301	Life & Health Insurance		286,080	353,250	355,140	355,140
52401	Workers' Compensation		5,213	4,835	5,200	5,200
52501	Unemployment Compensation		0	0	0	0
	PERSONNEL COSTS		2,355,928	2,684,185	2,812,890	2,812,890
53101	Professional Services		14,096	30,300	30,300	30,300
53201	Accounting & Auditing		7,204	75,000	75,000	75,000
53301	Court Reporter Services		0	0	0	0
53401	Other Contractual Services		9,082	5,900	5,900	5,900
53501	Investigations		0	0	0	0
53601	Pension Benefits		0	0	0	0
54001	Travel & Per Diem		15,791	30.600	31,725	31,725
54101	Communications		28,593	26,000	26,000	26,000
54201	Postage & Freight		21,521	25,000	25,000	25,000
54301	Utility Services		0	23,000	23,000	25,000
54401	Rentals & Leases		627			
				1,110	1,110	1,110
54501	Insurance		21	700	700	700
54601	Repair & Maintenance Services		76,725	89,650	89,650	89,650
54701	Printing & Binding		1,399	1,665	1,165	1,165
54801	Promotional Activities		0	3,000	3,000	3,000
54901	Other Current Charges & Obligations		8,509	10,115	10,115	10,115
55101	Office Supplies		30,662	17,400	21,000	21,000
55201	Operating Supplies		1,208	11,310	16,095	16,095
55230	Computer Software		0	36,500	26,500	26,500
55301	Road Materials & Supplies		0	0	0	0
55401	Books, Publications, Subscriptions & Memberships		5,967	9,845	9,835	9,835
55501	Training & Registrations		4,905	8,470	9,470	9,470
55801	Bad Debt		4,505	0,470	0,470	0,470
55901	Depreciation		0	0	0	0
33901	OPERATING COSTS				382,565	
	OPERATING COSTS		226,310	382,565	362,363	382,565
56101	Land		0	0	0	0
56201	Buildings		0	0	0	0
56301	Improvements Other Than Buildings		0	0	0	0
56401	Machinery & Equipment		1,526	0	0	0
56501	, , ,		0	0	0	0
	Construction in Progress					
56601	Books, Publications & Library Materials		0	0	0	0
56801	Intangible Computer Software		0	100,000	0	0
	CAPITAL OUTLAY		1,526	100,000	0	0
	5					_
57101	Principal		0	0	0	0
57201	Interest		0	0	0	0
57301	Other Debt Service Costs		0	0	0	0
	DEBT SERVICE		0	0	0	0
			_	_	_	_
58101	Aids to Governmental Agencies		0	0	0	0
58201	Aids to Private Organizations		0	0	0	0
58301	Other Grants and Aids		0	0	0	0
	GRANTS AND AIDS		0	0	0	0
50404	Townstown		0	0	0	0
59101	Transfers		0	0	0	0
59801	Reserves	_	0	0	0	0
	NON-OPERATING COSTS		0	0	0	0
	TOTAL BUDGET	\$	2,583,764 \$	3,166,750 \$	3,195,455 \$	3,195,455
		-	_,,Ψ	Ξ,:Ξο,:σο Ψ	Ξ,:Ξο,:Θο	2,.00,.00
	RESOURCES					
	General Fund Revenues	\$	1,943,550 \$	2,814,369 \$	2,863,525 \$	2,863,525
	Clerk's Fees	Ψ				
	CIGIN 2 LAG2		640,214	352,381	331,930	331,930
	TOTAL REVENUES	\$	2,583,764 \$	3,166,750 \$	3,195,455 \$	3,195,455
		*=	Σ,000,101	σ,σσ,/σσ	σ, . σ σ, 100 φ	3, 100, 100





DEPARTMENT BUDGET SUMMARY

DEPARTMENT: MERIT SYSTEM PROTECTION BOARD

FUND: 001

MISSION STATEMENT

	2015 <u>Actual</u>	2016 <u>Adopted</u>		
SUMMARY OF RESOURCES: Positions	0	0	0	0
Personal Services	\$0	\$0	\$0	\$0
Operating Costs	48,000	48,000	48,000	48,000
Capital Outlay	0	0	0	0
Debt Service	0	0	0	0
TOTALS	\$48,000	\$48,000	\$48,000	\$48,000
SOURCES OF FUNDING:				
Fund 001	\$48,000	\$48,000	\$48,000	\$48,000

SIGNIFICANT CHANGES FOR 2016-2017

The Merit System Protection Board (MSPB) was formed in fiscal year 2005/2006 following the termination of the Civil Service Board. The purpose of the MSPB is to hear grievances from classified employees. For FY2017, all MSPB services will be contracted out with V. Keith Wells, P.A., Attorney at Law.

FUND: General FUNCTION: General Government ACTIVITY: Finance & Administrative

DEPARTMENT: Merit System Protection Board DIVISION: Merit System Protection Board COST CENTER: Merit System Protection Board



Account	Title	<u>F</u>	Actual Y 14-15	Adopted FY 15-16	Proposed FY 16-17	Adopted FY 16-17
51101	Executive Salaries	\$	0 \$	0 \$	0 \$	0
51201	Regular Salaries & Wages	·	0	0	0	0
51301	Other Salaries & Wages		0	0	0	0
51401	Overtime		0	0	0	0
51501	Special pay		0	0	0	0
52101	FICA Taxes		0	0	0	0
52201	Retirement Contributions		0	0	0	0
52301	Life & Health Insurance		0	0	0	0
52401	Workers' Compensation		0	0	0	0
52501	Unemployment Compensation PERSONNEL COSTS		0 0	0 0	0 0	0
53101	Professional Services		48,000	48,000	48,000	48,000
53201	Accounting & Auditing		0	0	0	0
53301	Court Reporter Services		0	0	0	0
53401	Other Contractual Services		0	0	0	0
53501	Investigations		0	0	0	0
53601	Pension Benefits		0	0	0	0
54001	Travel & Per Diem		0	0	0	0
54101	Communications		0	0	0	0
54201	Postage & Freight		0	0	0	0
54301	Utility Services		0	0	0	0
54401	Rentals & Leases		0	0	0	0
54501 54601	Insurance		0	0	0 0	0
54601 54701	Repair & Maintenance Services		0	0		0
54701 54801	Printing & Binding Promotional Activities		0	0 0	0 0	0
54901	Other Current Charges & Obligations		0	0	0	0
54931	Host Ordinance		0	0	0	0
55101	Office Supplies		0	0	0	0
55201	Operating Supplies		0	0	0	0
55301	Road Materials & Supplies		0	0	0	0
55401	Books, Pubs, & Subs		0	0	0	0
55501	Training & Registrations		0	0	0	0
55801	Bad Debt		0	0	0	0
55901	Depreciation		0	0	0	0
	OPERATING COSTS		48,000	48,000	48,000	48,000
56101	Land		0	0	0	0
56201	Buildings		0	0	0	0
56301	Improvements Other Than Buildings		0	0	0	0
56401	Machinery & Equipment		0	0	0	0
56501	Construction in Progress		0	0	0	0
56601	Books, Publications & Library Materials CAPITAL OUTLAY		0 0	0 0	0 -	0
57101	Principal		0	0	0	0
57201	Interest		0	0	0	0
57301	Other Debt Service Costs		0	0	0	0
	DEBT SERVICE	<u></u>	0	0	0	0
58101	Aids to Governmental Agencies		0	0	0	0
58201	Aids to Private Organizations		0	0	0	0
58301	Other Grants and Aids		0	0	0	0
	GRANTS AND AIDS		0	0	0	0
59101	Transfers		0	0	0	0
59801	Reserves		0	0	0	0
	NON-OPERATING COSTS		0	0	0	0
	TOTAL BUDGET	\$	48,000 \$	48,000 \$	48,000 \$	48,000
	RESOURCES					
	General Fund Revenues	\$	48,000 \$	48,000 \$	48,000 \$	48,000
	TOTAL REVENUES	\$	48,000 \$	48,000 \$	48,000 \$	48,000



Department Budget Summary

DEPARTMENT: STATE ATTORNEY

FUND: 115

MISSION STATEMENT

The County is required to pay certain expenses for the Escambia County State Attorney's Office as outlined in the Florida Statutes. These expenses include communication and technology costs as defined by the Florida Statutes.

SUMMARY OF RESOURCES: Positions ¹⁸	2015 <u>Actual</u>	2016 <u>Adopted</u>	2017 <u>Proposed</u>	2017 Adopted
Positions	-	-	-	-
Operating Costs	\$625,280	\$611,331	\$699,714	\$713,730
TOTALS	\$625,280	\$611,331	\$699,714	\$713,730
SOURCES OF FUNDING:				
Fund 001	\$30,599	\$35,711	\$35,711	\$35,711
Fund 115	\$594,681	\$575,620	\$664,003	\$678,019
TOTALS	\$625,280	\$611,331	\$699,714	\$713,730

SIGNIFICANT CHANGES FOR 2016-2017

For Fiscal Year 16/17 there are five (5) cost centers used for the reporting purposes of the Office of State Attorney. These include Escambia, Santa-Rosa, Okaloosa, & Walton Counties. The adoption of Interlocal Agreements created a Circuit-wide funding arrangement between these counties for the \$2 Recording Fee Revenue /Article V, allowing easier purchasing ability and greater oversight on the Information Technology needs of the Circuit as a singular entity. Article V requires certain aspects of communications to be funded by the County additionally.

¹⁸ There are no Escambia County employees in this program.

FUND: Article V Fund
FUNCTION: Circuit Court - Criminal
ACTIVITY: State Attorney - Circuit Criminal

DEPARTMENT: Judicial Services
DIVISION: State Attorney
COST CENTER: State Attorney - Circuit Criminal



Account	Title		Actual FY 14-15	Adopted FY 15-16	Proposed FY 16-17	Adopted FY 16-17
51101	Executive Salaries	\$	0 \$	0 \$	0 \$	0
51201	Regular Salaries & Wages	Ψ	0	0	0	0
51301	Other Salaries & Wages		0	0	0	0
51401	Overtime		0	0	0	0
51501	Special pay		0	0	0	0
52101	FICA Taxes		0	0	0	0
52201	Retirement Contributions		0	0	0	0
52301	Life & Health Insurance		0	0	0	0
52401	Workers' Compensation		0	0	0	0
52501	Unemployment Compensation		0	0	0	0
32301	PERSONNEL COSTS	_	0	0	0	0
53101	Professional Services		0	0	0	0
53201	Accounting & Auditing		0	0	0	0
53301	Court Reporter Services		0	0	0	0
53401	Other Contractual Services		115,818	124,000	153,103	153,103
53501	Investigations		0	0	0	0
53601	Pension Benefits		0	0	0	0
54001	Travel & Per Diem		0	0	0	0
54101	Communications		13,290	19,880	23,400	24,276
54201	Postage & Freight		0	0	0	0
54301	Utility Services		0	0	0	0
54401	Rentals & Leases		0	0	0	0
54501	Insurance		0	0	0	0
54601	Repair & Maintenance Services		17,519	31,125	37,250	47,285
54701	Printing & Binding		0	0	0	0
54801	Promotional Activities		0	0	0	0
54901	Other Current Charges & Obligations		0	0	0	0
54931	Host Ordinance		0	0	0	0
55101	Office Supplies		0	0	0	0
55201	Operating Supplies		65,073	71,100	80,900	84,005
55301	Road Materials & Supplies		0	0	0	0
55401	Books, Publications, Subscriptions & Memberships		0	0	0	0
55501	Training & Registrations		0	0	0	0
55801	Bad Debt		0	0	0	0
55901	Depreciation		0	0	0	0
	OPERATING COSTS		211,700	246,105	294,653	308,669
56101 56201	Land Buildings		0	0	0	0
56301	Improvements Other Than Buildings		0	0	0	0
56401	Machinery & Equipment		13,151	8,000	8,000	8,000
56501	Construction in Progress		0	0	0	0,000
56601	Books, Publications & Library Materials		0	0	0	0
56801	Intangible Assets		0	0	0	0
00001	CAPITAL OUTLAY	_	13,151	8,000	8,000	8,000
57101	Principal		0	0	0	0
57201	Interest		0	0	0	0
57301	Other Debt Service Costs		0	0	0	0
	DEBT SERVICE		0	0	0	0
58101	Aids to Governmental Agencies		0	0	0	0
58201	Aids to Private Organizations		0	0	0	0
58301	Other Grants and Aids		0	0	0	0
	GRANTS AND AIDS		0	0	0	0
59101	Transfers		0	0	0	0
59801	Reserves	_	0	0	0	0
	NON-OPERATING COSTS		0	0	0	0
	TOTAL BUDGET	\$	224,851 \$	254,105 \$	302,653 \$	316,669
		_				· · · · · · · · · · · · · · · · · · ·
	RESOURCES					
	General Fund Revenues	\$	0 \$	0 \$	0 \$	0
	\$2 Recording Fee Revenues	Ψ	224,851	118,275	119,700	119,700
	Fund Balance		0	135,830	182,953	196,969
	i una Dalance		U	130,030	102,333	130,303
	TOTAL REVENUES	\$	224,851 \$	254,105 \$	302,653 \$	316,669
	-	-	, <u>,,,,</u> ,	-	<u> </u>	- 2,

FUND: Article V Fund DEPARTMENT: Judicial Services FUNCTION: General Administration DIVISION: State Attorney ACTIVITY: State Attorney COST CENTER: Communications



Account	Title		Actual FY 14-15	Adopted FY 15-16	Proposed FY 16-17	Adopted FY 16-17
51101	Executive Salaries	\$	0 \$	0 \$	0 \$	0
51201	Regular Salaries & Wages		0	0	0	0
51301	Other Salaries & Wages		0	0	0	0
51401	Overtime		0	0	0	0
51501	Special pay		0	0	0	0
52101	FICA Taxes		0	0	0	0
52201	Retirement Contributions		0	0	0	0
52301	Life & Health Insurance		0	0	0	0
52401	Workers' Compensation		0	0	0	0
52501	Unemployment Compensation PERSONNEL COSTS		0 0	0 -	0 0	0
53101	Professional Services		0	0	0	0
53201	Accounting & Auditing		0	0	0	0
53301	Court Reporter Services		0	0	0	0
53401	Other Contractual Services		0	0	0	0
53501	Investigations		0	0	0	0
53601	Pension Benefits		0	0	0	0
54001	Travel & Per Diem		0	0	0	0
54101	Communications		13,114	15,000	15,000	15,000
54201	Postage & Freight		0	0	0	0
54301	Utility Services		0	0	0	0
54401	Rentals & Leases		17,485	20,711	20,711	20,711
54501	Insurance		0	0	0	0
54601	Repair & Maintenance Services		0	0	0	0
54701	Printing & Binding		0	0	0	0
54801	Promotional Activities		0	0	0	0
54901	Other Current Charges & Obligations		0	0	0	0
54931	Host Ordinance		0	0	0	0
55101	Office Supplies		0	0	0	0
55201	Operating Supplies		0	0	0	0
55301	Road Materials & Supplies		0	0	0	0
55401	Books, Publications, Subscriptions & Memberships		0	0	0	0
55501	Training & Registrations		0	0	0	0
55801	Bad Debt		0	0	0	0
55901			0	0	0	
55901	Depreciation OPERATING COSTS	_	30,599	35,711	35,711	<u>0</u> 35,711
56101	Land		0	0	0	0
56201	Buildings		0	0	0	0
56301	Improvements Other Than Buildings		0	0	0	0
56401	Machinery & Equipment		0	0	0	0
56501	Construction in Progress		0	0	0	0
56601	Books, Publications & Library Materials		0	0	0	0
56801	Intangible Assets		0	0	0	0
	CAPITAL OUTLAY		0	0	0	0
57101	Principal		0	0	0	0
57201	Interest		0	0	0	0
57301	Other Debt Service Costs		0	0	0	0
37301	DEBT SERVICE	_	0	0	0	0
58101	Aids to Governmental Agencies		0	0	0	0
58201	Aids to Private Organizations		0	0	0	0
58301	Other Grants and Aids		0	0	0	0
	GRANTS AND AIDS	_	0	0	0	0
59101	Transfers		0	0	0	0
59801	Reserves		0	0	0	0
	NON-OPERATING COSTS		0	0	0	0
	TOTAL BUDGET	\$	30,599 \$	35,711 \$	35,711 \$	35,711
	RESOURCES					
	General Fund Transfer	\$	30,599 \$	35,711 \$	35,711 \$	35,711
	\$2 Recording Fee Revenues	Ψ	0	0	0	0
	TOTAL REVENUES	_		35,711 \$		35,711
		\$	30,599 \$		35,711 \$	

FUND: Article V Fund FUNCTION: General Operations ACTIVITY: Information Systems DEPARTMENT: Judicial Services
DIVISION: State Attorney
COST CENTER: Santa Rosa Technology



Account	Title		Actual FY 14-15	Adopted FY 15-16	Proposed FY 16-17	Adopted FY 16-17
51101	Executive Salaries	\$	0 \$	0 \$	0 \$	0
51201 51301	Regular Salaries & Wages Other Salaries & Wages		0	0	0	0
51401	Overtime		0	0	0	0
51501	Special pay		0	0	0	0
52101	FICA Taxes		0	0	0	0
52201	Retirement Contributions		0	0	0	0
52301	Life & Health Insurance		0	0	0	0
52401	Workers' Compensation		0	0	0	0
52501	Unemployment Compensation PERSONNEL COSTS	-	0 0	0 0	0 0	0
53101	Professional Services		0	0	0	0
53201	Accounting & Auditing		0	0	0	0
53301	Court Reporter Services		0	0	0	0
53401	Other Contractual Services		47,065	30,000	44,215	44,215
53501	Investigations		0	0	0	0
53601 54001	Pension Benefits Travel & Per Diem		0	0	0	0
54101	Communications		31,244	20,000	33,485	33.485
54201	Postage & Freight		0	0	0	0
54301	Utility Services		0	0	0	0
54401	Rentals & Leases		0	0	0	0
54501	Insurance		0	0	0	0
54601	Repair & Maintenance Services		17,976	10,000	15,000	15,000
54701 54801	Printing & Binding Promotional Activities		0	0	0	0
54901	Other Current Charges & Obligations		3,825	4,350	4,650	4,650
54931	Host Ordinance		0,020	0	0	0
55101	Office Supplies		0	0	0	0
55201	Operating Supplies		13,127	18,300	15,000	15,000
55301	Road Materials & Supplies		0	0	0	0
55401	Books, Publications, Subscriptions & Memberships		0	0	0	0
55501	Training and Registations		0	0	0	0
55801 55901	Bad Debt Depreciation		0	0	0	0
30301	OPERATING COSTS	-	113,237	82,650	112,350	112,350
56101	Land		0	0	0	0
56201	Buildings		0	0	0	0
56301	Improvements Other Than Buildings		0	0	0	0
56401	Machinery & Equipment		1,265	0	0 0	0
56501 56601	Construction in Progress Books, Publications & Library Materials		0	0	0	0
56801	Intangible Assets		0	0	0	0
	CAPITAL OUTLAY	_	1,265	0	0	0
57101	Principal		0	0	0	0
57201	Interest		0	0	0	0
57301	Other Debt Service Costs DEBT SERVICE	-	0 -	0 -	0 -	0
58101	Aids to Governmental Agencies		0	0	0	0
58201	Aids to Private Organizations		0	0	0	0
58301	Other Grants and Aids		0	0	0	0
	GRANTS AND AIDS		0	0	0	0
59101	Transfers		0	0	0	0
59801	Reserves	_	0	0	0	0
	NON-OPERATING COSTS		0	0	0	0
	TOTAL BUDGET	\$_	114,502 \$	82,650 \$	112,350 \$	112,350
	RESOLIDOES					
	RESOURCES					
	General Fund Revenues	\$	0 \$	0 \$	0 \$	0
	\$2 Recording Fee Revenues		114,502	82,650	88,350	88,350
	Fund Balance		0	0	24,000	24,000
	TOTAL REVENUES	\$	114,502 \$	82,650 \$	112,350 \$	112,350
	TO THE NEVEROLO	Φ=	114,002 \$	02,000 \$	112,300 Þ	112,330

FUND: Article V Fund
FUNCTION: General Operations
ACTIVITY: Information Systems

DEPARTMENT: Judicial Services
DIVISION: State Attorney
COST CENTER: Okaloosa Technology



Account	Title		Actual FY 14-15	Adopted FY 15-16	Proposed FY 16-17	Adopted FY 16-17
51101	Executive Salaries	\$	0 \$	0 \$	0 \$	0
51201	Regular Salaries & Wages		0	0	0	0
51301 51401	Other Salaries & Wages Overtime		0 0	0 0	0	0
51501	Special pay		0	0	0	0
52101	FICA Taxes		0	0	0	0
52201	Retirement Contributions		0	0	0	0
52301	Life & Health Insurance		0	0	0	0
52401	Workers' Compensation		0	0	0	0
52501	Unemployment Compensation PERSONNEL COSTS	_	0 0	0 0	0 0	0
53101	Professional Services		0	0	0	0
53201	Accounting & Auditing		0	0	0	0
53301	Court Reporter Services		0	0	0	0
53401	Other Contractual Services		75,745	65,830	86,247	86,247
53501	Investigations		0	0	0	0
53601 54001	Pension Benefits Travel & Per Diem		0	0 0	0 0	0
54101	Communications		28,405	17,940	17,020	17,020
54201	Postage & Freight		0	0	0	0
54301	Utility Services		0	0	0	0
54401	Rentals & Leases		0	0	0	0
54501	Insurance		0	0	0	0
54601	Repair & Maintenance Services		17,798	28,720	28,683	28,683
54701	Printing & Binding Promotional Activities		0	0	0	0
54801 54901	Other Current Charges & Obligations		4,800	4,950	4,950	4,950
54931	Host Ordinance		4,000	4,930	4,950	4,930
55101	Office Supplies		0	0	0	0
55201	Operating Supplies		34,015	3,500	5,150	5,150
55301	Road Materials & Supplies		0	0	0	0
55401	Books, Publications, Subscriptions & Memberships		0	0	0	0
55501	Training and Registations		0	0	0	0
55801 55901	Bad Debt		0	0 0	0	0
55901	Depreciation OPERATING COSTS	_	160,763	120,940	142,050	142,050
56101	Land		0	0	0	0
56201	Buildings		0	0	0	0
56301	Improvements Other Than Buildings		0	0	0	0
56401	Machinery & Equipment		0	14,000	0	0
56501	Construction in Progress		0	0	0	0
56601	Books, Publications & Library Materials		0 0	0	0 0	0
56801	Intangible Assets CAPITAL OUTLAY	_	0	14,000	0 -	0
57101	Principal		0	0	0	0
57201	Interest		0	0	0	0
57301	Other Debt Service Costs		0	0	0	0
	DEBT SERVICE		0	0	0	0
58101	Aids to Governmental Agencies		0	0	0	0
58201	Aids to Private Organizations		0	0	0	0
58301	Other Grants and Aids GRANTS AND AIDS	_	0 0	0 0	0 -	0
59101	Transfers Reserves		0	0	0	0
59801	NON-OPERATING COSTS	_	0 0	0 -	0 0	0
	Note of Environce cools		Ü	Ŭ	ŭ	· ·
	TOTAL BUDGET	\$	160,763 \$	134,940 \$	142,050 \$	142,050
	RESOURCES					
	Canaral Fund Bayerine	r.	2 6	٥.6	0.6	^
	General Fund Revenues	\$	0 \$ 160,763	0 \$ 94,050	0 \$ 94,050	94,050
	\$2 Recording Fee Revenues Fund Balance		160,763	94,050 40,890	94,050 48,000	94,050 48,000
	i and balance		U	+0,000	+0,000	70,000
	TOTAL REVENUES	\$	160,763 \$	134,940 \$	142,050 \$	142,050

FUND: Article V Fund
FUNCTION: General Operations
ACTIVITY: Information Systems

DEPARTMENT: Judicial Services
DIVISION: State Attorney
COST CENTER: Walton Technology



Account	Title		Actual FY 14-15	Adopted FY 15-16	Proposed FY 16-17	Adopted FY 16-17
51101	Executive Salaries	\$	0 \$	0 \$	0 \$	0
51201	Regular Salaries & Wages	Ψ	0	0	0	0
51301	Other Salaries & Wages		0	0	0	0
51401	Overtime		0	0	0	0
51501	Special pay		0	0	0	0
52101	FICA Taxes		0	0	0	0
52201	Retirement Contributions		0	0	0	0
52301 52401	Life & Health Insurance Workers' Compensation		0	0	0	0
52501	Unemployment Compensation		0	0	0	0
02001	PERSONNEL COSTS		0	0	0	0
53101	Professional Services		0	0	0	0
53201	Accounting & Auditing		0	0	0	0
53301	Court Reporter Services		0	0	0	0
53401	Other Contractual Services		42,103	37,250	47,437	47,437
53501	Investigations		0	0	0	0
53601	Pension Benefits		0	0	0	0
54001	Travel & Per Diem		0	0	0	0
54101 54201	Communications		24,754 0	25,200 0	25,680 0	25,680 0
54301	Postage & Freight Utility Services		0	0	0	0
54401	Rentals & Leases		0	0	0	0
54501	Insurance		0	0	0	0
54601	Repair & Maintenance Services		16,392	28,425	19,783	19,783
54701	Printing & Binding		0	0	0	0
54801	Promotional Activities		0	0	0	0
54901	Other Current Charges & Obligations		3,150	4,050	4,050	4,050
54931	Host Ordinance		0	0	0	0
55101	Office Supplies		0	0	0	0
55201	Operating Supplies		8,166	9,000	10,000	10,000
55301	Road Materials & Supplies		0	0	0	0
55401 55501	Books, Publications, Subscriptions & Memberships Training and Registations		0	0	0	0
55801	Bad Debt		0	0	0	0
55901	Depreciation Depreciation		0	0	0	0
00001	OPERATING COSTS		94,565	103,925	106,950	106,950
56101	Land		0	0	0	0
56201	Buildings		0	0	0	0
56301	Improvements Other Than Buildings		0	0	0	0
56401	Machinery & Equipment		0	0	0	0
56501	Construction in Progress		0	0	0	0
56601	Books, Publications & Library Materials		0	0	0	0
56801	Intangible Assets CAPITAL OUTLAY		0	0	0 0	0
				_		
57101	Principal		0	0	0	0
57201	Interest Other Debt Service Costs		0	0	0	0
57301	DEBT SERVICE		0	0	0 -	0
E0404	Aids to Governmental Agencies		0	0	0	0
58101 58201	Aids to Governmental Agencies Aids to Private Organizations		0	0	0	0
58301	Other Grants and Aids		0	0	0	0
00001	GRANTS AND AIDS		0	0	0	0
59101	Transfers		0	0	0	0
59801	Reserves		0	0	0	0
	NON-OPERATING COSTS		0	0	0	0
	TOTAL BUDGET	\$	94,565 \$	103,925 \$	106,950 \$	106,950
	TOTAL BODGET	φ	<u>94,505</u> φ	103,923 φ	100,930 \$	100,930
	RESOURCES					
	General Fund Revenues	\$	0 \$	0 \$	0 \$	0
	\$2 Recording Fee Revenues	Ψ	94,565	76,950	76,950	76,950
	Fund Balance		0	26,975	30,000	30,000
	TOTAL REVENUES	\$	94,565	103,925 \$	106,950 \$	106,950



Department Budget Summary

DEPARTMENT: PUBLIC DEFENDER

FUND: 115

MISSION STATEMENT

It is the function of the Office of the Public Defender to represent, without additional compensation, any person who is determined by the court to be indigent and who is: arrested for or charged with a felony; arrested for or charged with a misdemeanor, a violation of Chapter 316, F. S. which is punishable by imprisonment, a violation of a municipal or county ordinance in county court, in which the defendant faces imprisonment; by petition involuntarily placed (as a mentally ill person), or involuntarily admitted to residential services (as a person with developmental disabilities). [Chapter 27.51, F. S.]

	2015 <u>Actual</u>	2016 <u>Adopted</u>	2017 <u>Proposed</u>	2017 <u>Adopted</u>
SUMMARY OF RESOURCES:				
Positions ¹⁹	-	-	-	-
Operating Costs	\$365,224	\$332,330	\$339,036	\$339,036
TOTALS	\$365,224	\$332,330	\$339,036	\$339,036
SOURCES OF FUNDING:				
Fund 001	\$7,407	\$8,120	\$6,830	\$6,830
Fund 115	\$357,817	\$324,210	\$332,206	\$332,206
TOTALS	\$365,224	\$332,330	\$339,036	\$339,036

SIGNIFICANT CHANGES FOR 2016-2017

For Fiscal Year 16/17 there are five (5) cost centers used for the reporting purposes of the Office of Public Defender. These include Escambia, Santa-Rosa, Okaloosa, & Walton Counties. The adoption of Interlocal Agreements created a Circuit-wide funding arrangement between these counties for the \$2 Recording Fee Revenue /Article V, allowing easier purchasing ability and greater oversight on the Information Technology needs of the Circuit as a singular entity. Article V requires certain aspects of communications to be funded by the County additionally.

¹⁹ There are no Escambia County employees in this program.

FUND: Article V Fund DEPARTMENT: Judicial Services FUNCTION: General Administration DIVISION: Public Defender ACTIVITY: Public Defender COST CENTER: Administration



Account	Title		Actual FY 14-15	Adopted FY 15-16	Proposed FY 16-17	Adopted FY 16-17
51101	Executive Salaries	\$	0 \$	0 \$	0 \$	0
51201	Regular Salaries & Wages	φ	0	0	0	0
51301	Other Salaries & Wages		0	0	0	0
51401	Overtime		0	0	0	0
51501	Special pay		0	0	0	0
52101	FICA Taxes		0	0	0	0
52201	Retirement Contributions		0	0	0	0
52301	Life & Health Insurance		0	0	0	0
52401	Workers' Compensation		0	0	0	0
52501	•		0	0	0	0
32301	Unemployment Compensation PERSONNEL COSTS	-	0	0	0	0
53101	Professional Services		34,372	35,067	35,241	35,241
53201	Accounting & Auditing		0	0	0	0
53301	Court Reporter Services		0	0	0	0
53401	Other Contractual Services		0	0	0	0
53501	Investigations		0	0	0	0
53601	Pension Benefits		0	0	0	0
			0	0	0	
54001	Travel & Per Diem					0
54101	Communications		766	804	804	804
54201	Postage & Freight		0	0	0	0
54301	Utility Services		0	0	0	0
54401	Rentals & Leases		0	0	0	0
54501	Insurance		0	0	0	0
54601	Repair & Maintenance Services		32,240	22,359	22,021	22,021
54701	Printing & Binding		0	0	0	0
54801	Promotional Activities		0	0	0	0
54901	Other Current Charges & Obligations		0	0	0	0
54931	Host Ordinance		0	0	0	0
55101	Office Supplies		8,840	10,000	8.700	8,700
55201	Operating Supplies		40,300	41,155	50,420	50,420
55301	Road Materials & Supplies		0	0	0	0
55401			0	0	0	0
	Books, Publications, Subscriptions & Memberships					
55501	Training and Registations		0	0	0	0
55801	Bad Debt		0	0	0	0
55901	Depreciation		0	0	0	0
	OPERATING COSTS		116,518	109,385	117,186	117,186
56101	Land		0	0	0	0
56201	Buildings		0	0	0	0
56301	Improvements Other Than Buildings		0	0	0	0
56401	Machinery & Equipment		0	1,600	0	0
56501	Construction in Progress		0	0	0	0
56601	Books, Publications & Library Materials		0	0	0	0
56801	Intangible Assets		0	0	0	0
	CAPITAL OUTLAY		0	1,600	0	0
57101	Principal		0	0	0	0
57201	Interest		0	0	0	0
57301	Other Debt Service Costs		0	0	0	0
	DEBT SERVICE		0	0	0	0
58101	Aids to Governmental Agencies		0	0	0	0
58201	Aids to Private Organizations		0	0	0	0
58301	Other Grants and Aids		0	0	0	0
30301	GRANTS AND AIDS		0 -	0	0	0
59101	Transfers		0	0	0	0
59801	Reserves		0	0	0	0
	NON-OPERATING COSTS	-			0	0
	11011 01 210111110 00010		· ·	v	v	· ·
	TOTAL BUDGET	\$	116,518 \$	110,985 \$	117,186 \$	117,186
	RESOURCES					
	General Fund Revenues	\$	0 \$	0 \$	0 \$	0
	\$2 Recording Fee Revenues		116,518	78,850	79,800	79,800
	Fund Balance		0	32,135	37,386	37,386
	TOTAL REVENUES	\$	116,518 \$	110,985 \$	117,186 \$	117,186

FUND: Article V Fund DEPARTMENT: Judicial Services FUNCTION: General Administration DIVISION: Public Defender ACTIVITY: Public Defender COST CENTER: Communications



Account	Title		Actual FY 14-15	Adopted FY 15-16	Proposed FY 16-17	Adopted FY 16-17
			_			
51101	Executive Salaries	\$	0 \$	0 \$	0 \$	0
51201	Regular Salaries & Wages		0	0	0	0
51301	Other Salaries & Wages		0	0	0	0
51401	Overtime		0	0	0	0
51501	Special pay		0	0	0	0
52101	FICA Taxes		0	0	0	0
52201	Retirement Contributions		0	0	0	0
52301	Life & Health Insurance		0	0	0	0
52401	Workers' Compensation		0 0	0 0	0 0	0
52501	Unemployment Compensation PERSONNEL COSTS	_	0	0	0	0
53101	Professional Services		2,500	3,000	3,000	3,000
53201	Accounting & Auditing		0	0	0	0
53301	Court Reporter Services		0	0	0	0
53401	Other Contractual Services		0	0	0	0
53501	Investigations		0	0	0	0
53601	Pension Benefits		0	0	0	0
54001	Travel & Per Diem		0	0	0	0
54101	Communications		4,823	4,620	3,130	3,130
54201	Postage & Freight		0	0	0	0
54301	Utility Services Rentals & Leases		0	0	0	0
54401 54501	Insurance		0	0	0 0	0
54601	Repair & Maintenance Services		84	500	700	700
54701	Printing & Binding		0	0	0	0
54801	Promotional Activities		0	0	0	0
54901	Other Current Charges & Obligations		0	0	0	0
54931	Host Ordinance		0	0	0	0
55101	Office Supplies		0	0	0	0
55201	Operating Supplies		0	0	0	0
55301	Road Materials & Supplies		0	0	0	0
55401	Books, Publications, Subscriptions & Memberships		0	0	0	0
55501	Training and Registations		0	0	0	0
55801	Bad Debt		0	0	0	0
55901	Depreciation		0	0	0	0
	OPERATING COSTS	_	7,407	8,120	6,830	6,830
56101	Land		0	0	0	0
56201	Buildings		0	0	0	0
56301	Improvements Other Than Buildings		0	0	0	0
56401	Machinery & Equipment		0	0	0	0
56501	Construction in Progress		0	0	0	0
56601	Books, Publications & Library Materials	_	0	0	0	0
	CAPITAL OUTLAY		0	0	0	0
57101	Principal		0	0	0	0
57201	Interest		0	0	0	0
57301	Other Debt Service Costs	_	0	0	0	0
	DEBT SERVICE		0	0	0	0
58101	Aids to Governmental Agencies		0	0	0	0
58201	Aids to Private Organizations		0	0	0	0
58301	Other Grants and Aids	_	0	0	0	0
	GRANTS AND AIDS		0	0	0	0
59101	Transfers		0	0	0	0
59801	Reserves		0	0	0	0
	NON-OPERATING COSTS		0	0	0	0
	TOTAL BUDGET	\$_	7,407 \$	8,120 \$	6,830 \$	6,830
	RESOURCES					
	General Fund Transfer \$2 Recording Fee Revenues	\$	7,407 \$ 0	8,120 \$ 0	6,830 \$ 0	6,830 0
	<u>-</u>	. —				
	TOTAL REVENUES	\$	7,407 \$	8,120 \$	6,830 \$	6,830

DEPARTMENT: Judicial Services
DIVISION: Public Defender
COST CENTER: Santa Rosa Technology



Account	Title		Actual FY 14-15	Adopted FY 15-16	Proposed FY 16-17	Adopted FY 16-17
51101	Executive Salaries	\$	0 \$	0 \$	0 \$	0
51201	Regular Salaries & Wages	•	0	0	0	0
51301	Other Salaries & Wages		0	0	0	0
51401	Overtime		0	0	0	0
51501	Special pay		0	0	0	0
52101	FICA Taxes		0	0	0	0
52201	Retirement Contributions		0	0	0	0
52301	Life & Health Insurance		0	0	0	0
52401	Workers' Compensation		0	0	0	0
52501	Unemployment Compensation PERSONNEL COSTS	-	0 0	0	0 0	0
53101	Professional Services		31,510	17,567	17,641	17,641
53201	Accounting & Auditing		0	0	0	0
53301	Court Reporter Services		0	0	0	0
53401	Other Contractual Services		0	0	0	0
53501	Investigations		0	0	0	0
53601	Pension Benefits		0	0	0	0
54001	Travel & Per Diem		0	0	0	0
54101	Communications		14,967	14,004	12,850	12,850
54201			0	14,004	12,650	12,650
	Postage & Freight					
54301	Utility Services		0	0	0	0
54401	Rentals & Leases		0	0	0	0
54501	Insurance		0	0	0	0
54601	Repair & Maintenance Services		23,169	11,346	9,523	9,523
54701	Printing & Binding		0	0	0	0
54801	Promotional Activities		0	0	0	0
54901	Other Current Charges & Obligations		2,550	2,900	3,100	3,100
54931	Host Ordinance		0	0	0	0
55101	Office Supplies		1,599	2,400	2,000	2,000
55201	Operating Supplies		7,365	6,883	13,786	13,786
55301	Road Materials & Supplies		0	0,000	0	0
55401			0	0	0	0
	Books, Publications, Subscriptions & Memberships					
55501	Training and Registations		0	0	0	0
55801	Bad Debt		0	0	0	0
55901	Depreciation OPERATING COSTS	-	81,160	55,100	<u>0</u> 58,900	<u>0</u> 58,900
56101	Land		0	0	0	0
56201	Buildings		0	0	0	0
56301	Improvements Other Than Buildings		0	0	0	0
56401	Machinery & Equipment		0	0	0	0
56501	Construction in Progress		0	0	0	0
56601	Books, Publications & Library Materials		0	0	0	0
56801	Intangible Assets		0	0	0	0
30001	CAPITAL OUTLAY	-	0	0	0	0
57101	Principal		0	0	0	0
57201	Interest		0	0	0	0
57301	Other Debt Service Costs		0	0	0	0
	DEBT SERVICE	_	0	0	0	0
58101	Aids to Governmental Agencies		0	0	0	0
58201	Aids to Private Organizations		0	0	0	0
58301	Other Grants and Aids		0	0	0	0
	GRANTS AND AIDS	_	0	0	0	0
59101	Transfers		0	0	0	0
59801	Reserves	_	0	0	0	0
	NON-OPERATING COSTS		0	0	0	0
	TOTAL BUDGET	\$_	81,160 \$	55,100 \$	58,900 \$	58,900
	RESOURCES					
		•	2.2	2 *	2.4	_
	General Fund Revenues	\$	0 \$	0 \$	0 \$	0
	\$2 Recording Fee Revenues		81,160	55,100	58,900	58,900
	Fund Balance		0	0	0	0
	TOTAL REVENUES	\$_	<u>81,160</u> \$	55,100 \$	<u>58,900</u> \$	58,900

DEPARTMENT: Judicial Services
DIVISION: Public Defender
COST CENTER: Okaloosa Technology



Account	Title		Actual FY 14-15	Adopted FY 15-16	Proposed FY 16-17	Adopted FY 16-17
51101	Executive Salaries	\$	0\$	0 \$	0 \$	0
51201	Regular Salaries & Wages		0	0	0	0
51301 51401	Other Salaries & Wages Overtime		0	0 0	0	0
51501	Special pay		0	0	0	0
52101	FICA Taxes		0	0	0	0
52201	Retirement Contributions		0	0	0	0
52301	Life & Health Insurance		0	0	0	0
52401	Workers' Compensation		0	0	0	0
52501	Unemployment Compensation PERSONNEL COSTS	-	0 0	0 0	0 0	0
53101	Professional Services		34,372	35,067	35,241	35,241
53201	Accounting & Auditing		0	0	0	0
53301	Court Reporter Services		0	0	0	0
53401 53501	Other Contractual Services		0	0	0 0	0
53601	Investigations Pension Benefits		0	0	0	0
54001	Travel & Per Diem		0	0	0	0
54101	Communications		19,297	32,104	28,718	28,718
54201	Postage & Freight		0	0	0	0
54301	Utility Services		0	0	0	0
54401	Rentals & Leases		0	0	0	0
54501	Insurance		0	0	0	0
54601	Repair & Maintenance Services		23,199	19,359	19,021	19,021
54701	Printing & Binding		0	0	0	0
54801	Promotional Activities		0	0	0	0
54901 54931	Other Current Charges & Obligations Host Ordinance		3,200 0	3,300 0	3,300 0	3,300 0
55101	Office Supplies		5,430	4,400	5,000	5,000
55201	Operating Supplies		9,543	12,145	13,540	13,540
55301	Road Materials & Supplies		0,010	0	0	0
55401	Books, Publications, Subscriptions & Memberships		0	0	0	0
55501	Training and Registations		0	0	0	0
55801	Bad Debt		0	0	0	0
55901	Depreciation	_	0	0	0	0
	OPERATING COSTS		95,041	106,375	104,820	104,820
56101	Land		0	0	0	0
56201	Buildings		0	0	0	0
56301	Improvements Other Than Buildings		0	0	0 0	0
56401 56501	Machinery & Equipment Construction in Progress		0	0	0	0
56601	Books, Publications & Library Materials		0	0	0	0
56801	Intangible Assets		0	0	0	0
	CAPITAL OUTLAY	_	0	0	0	0
57101	Principal		0	0	0	0
57201	Interest		0	0	0	0
57301	Other Debt Service Costs	_	0	0	0	0
	DEBT SERVICE		0	0	0	0
58101	Aids to Governmental Agencies		0	0	0	0
58201	Aids to Private Organizations		0	0	0	0
58301	Other Grants and Aids	_	0	0	0	0
	GRANTS AND AIDS		0	0	0	0
59101	Transfers		0	0	0	0
59801	Reserves	_	0	0	0	0
	NON-OPERATING COSTS		0	0	0	0
	TOTAL BUDGET	\$_	95,041 \$	106,375 \$	104,820 \$	104,820
	PERCUPACE					
	RESOURCES					
	General Fund Revenues	\$	0\$	0 \$	0 \$	0
	\$2 Recording Fee Revenues		95,041	62,700	62,700	62,700
	Fund Balance		0	43,675	42,120	42,120
	TOTAL REVENUES	e -	95,041 \$	106,375 \$	104,820 \$	104,820
	TOTAL REVENUES	\$_	95,041 \$	100,3/5 φ	104,620 \$	104,820

DEPARTMENT: Judicial Services
DIVISION: Public Defender
COST CENTER: Walton Technology



Account	Title		Actual FY 14-15	Adopted FY 15-16	Proposed FY 16-17	Adopted FY 16-17
51101	Executive Salaries	\$	0 \$	0 \$	0 \$	0
51201	Regular Salaries & Wages		0	0	0	0
51301	Other Salaries & Wages		0	0	0	0
51401	Overtime		0	0	0	0
51501	Special pay		0	0	0	0
52101	FICA Taxes		0	0	0	0
52201	Retirement Contributions		0	0	0	0
52301	Life & Health Insurance		0	0	0	0
52401	Workers' Compensation		0	0	0	0
52501	Unemployment Compensation		0	0	0	0
	PERSONNEL COSTS		0	0	0	0
53101	Professional Services		25,785	17,567	17,641	17,641
53201	Accounting & Auditing		0	0	0	0
53301	Court Reporter Services		0	0	0	0
53401	Other Contractual Services		0	0	0	0
53501	Investigations		0	0	0	0
53601	Pension Benefits		0	0	0	0
54001	Travel & Per Diem		0	0	0	0
54101	Communications		10,817	14,004	14,538	14,538
54201	Postage & Freight		0	0	0	0
54301	Utility Services		0	0	0	0
54401	Rentals & Leases		0	0	0	0
54501	Insurance		0	0	0	0
54601	Repair & Maintenance Services		20,669	12,046	8,505	8,505
54701	Printing & Binding		0	0	0	0
54801	Promotional Activities		0	0	0	0
54901	Other Current Charges & Obligations		2,100	2,700	2,700	2,700
54931	Host Ordinance		0	0	0	0
55101	Office Supplies		46	600	600	600
55201	Operating Supplies		5,681	4,833	7,316	7,316
55301	Road Materials & Supplies		0	0	0	0
55401	Books, Publications, Subscriptions & Memberships		0	0	0	0
55501	Training and Registations		0	0	0	0
55801	Bad Debt		0	0	0	0
55901	Depreciation OPERATING COSTS	-	<u>0</u> 65,098	<u>0</u> 51,750	<u>0</u> 51,300	51,300
56101	Land		0	0	0	0
56201	Buildings		0	0	0	0
56301	Improvements Other Than Buildings		0	0	0	0
56401	Machinery & Equipment		0	0	0	0
56501	Construction in Progress		0	0	0	0
56601	Books, Publications & Library Materials		0	0	0	0
56801	Intangible Assets		0	0	0	0
00001	CAPITAL OUTLAY	-	0	0	0	0
57101	Principal		0	0	0	0
57201	Interest		0	0	0	0
57301	Other Debt Service Costs		0	0	0	0
	DEBT SERVICE	-	0	0	0	0
58101	Aids to Governmental Agencies		0	0	0	0
58201	Aids to Private Organizations		0	0	0	0
58301	Other Grants and Aids		0	0	0	0
	GRANTS AND AIDS	-	0	0	0	0
59101	Transfers		0	0	0	0
59801	Reserves		0	0	0	0
	NON-OPERATING COSTS	_	0	0	0	0
	TOTAL BUDGET	\$ _	65,098 \$	51,750_\$	51,300 \$	51,300
	RESOURCES					
	0 15 15		- 4	- 4		
	General Fund Revenues	\$	0 \$	0 \$	0 \$	0 54 300
	\$2 Recording Fee Revenues		65,098	51,300	51,300	51,300
	Fund Balance		0	450	0	0
	TOTAL REVENUES	\$	65,098 \$	51,750 \$	51,300 \$	51,300
	TOTAL NEVENOLS	Φ =	05,090 p	51,75U Þ	51,300 p	51,300



Department Budget Summary

DEPARTMENT: MEDICAL EXAMINER

FUND: 001

MISSION STATEMENT

The mission that incorporates the obligation of the Medical Examiner's Office, District One, Florida, has been established as follows:

- Investigate thoroughly and professionally the cause, manner, circumstance and mechanism of death in those death
 cases defined under the Florida Statute, Chapter 406 and according to recommendations provided under the
 Administrative Procedures Act, Rule Chapter 11G.
- Provide credible, objective, truthful and scientifically sound medico legal testimony.
- Provide statistical data to State and public agencies as requested.
- Educate and train medico legal experts.
- Treat bereaved families with respect, sensitivity and consideration. Provide families and loved ones of decedents with timely reports and explanations.
- Render courteous and professional service to public and private agencies and to the public in general.
- Engage in legal, ethical, and meaningful research.

	2015	2016	2017	2017
SUMMARY OF RESOURCES:	<u>Actual</u>	<u>Adopted</u>	<u>Proposed</u>	<u>Adopted</u>
Positions ²⁰	-	-	-	-
Operating Costs Capital Costs	\$847,370	\$847,370	\$872,370	\$872,370
TOTALS	\$847,370	\$847,370	\$872,370	\$872,370
SOURCES OF FUNDING:				
Fund 001	\$847,370	\$847,370	\$872,370	\$872,370
TOTALS	\$847,370	\$847,370	\$872,370	\$872,370

SIGNIFICANT CHANGES FOR 2016-2017

The Medical Examiner's budget has increased by approximately 2.95% for FY16/17. The County approved Ordinance 2012-72 allowing the medical examiner to levy a fee of \$40 for cremation authorization services to assist in defraying the cost of services provided.

 $^{^{\}rm 20}$ There are no Escambia County employees in this program.

FUND: General Fund DEPARTMENT: Judicial Services
FUNCTION: Public Safety DIVISION: Medical Examiner
ACTIVITY: Medical Examiners COST CENTER: Administration



Account	Title		Actual FY 14-15	Adopted FY 15-16	Proposed FY 16-17	Adopted FY 16-17
		_				
51101	Executive Salaries	\$	0 \$	0 \$	0 \$	0
51201	Regular Salaries & Wages	•	0	0	0	0
51301	Other Salaries & Wages		0	0	0	0
51401	Overtime		0	0	0	0
51501	Special pay		0	0	0	0
52101	FICA Taxes		0	0	0	0
52201	Retirement Contributions		0	0	0	0
52301	Life & Health Insurance		0	0	0	0
52401	Workers' Compensation		0	0	0	0
52501	Unemployment Compensation PERSONNEL COSTS	_	0 -	0 0	0 0	0
53101	Professional Services		0	0	0	0
53201	Accounting & Auditing		0	0	0	0
53301	Court Reporter Services		0	0	0	0
53401	Other Contractual Services		0	0	0	0
53501	Investigations		0	0	0	0
53601	Pension Benefits		0	0	0	0
54001	Travel & Per Diem		0	0	0	0
54101	Communications		0	0	0	0
54201	Postage & Freight		0	0	0	0
54301	Utility Services		0	0	0	0
54401	Rentals & Leases		0	0	0	0
54501	Insurance		0	0	0	0
54601	Repair & Maintenance Services		0	0	0	0
54701	Printing & Binding		0	0	0	0
54801	Promotional Activities		0	0	0	0
54901	Other Current Charges & Obligations		0	0	0	0
54931	Host Ordinance		0	0	0	0
55101	Office Supplies		0	0	0	0
55201	Operating Supplies		0	0 0	0 0	0
55301	Road Materials & Supplies		0 0	0	0	0
55401 55501	Books, Pubs, & Subs Training & Registrations		0	0	0	0
55801	Bad Debt		0	0	0	0
55901	Depreciation		0	0	0	0
33901	OPERATING COSTS		0 -	0 -	0	0
			-	-	•	_
56101	Land		0	0	0	0
56201	Buildings		0	0	0	0
56301	Improvements Other Than Buildings		0	0	0	0
56401	Machinery & Equipment		0	0	0	0
56501	Construction in Progress		0	0	0	0
56601	Books, Publications & Library Materials		0	0	0	0
	CAPITAL OUTLAY		0	0	0	0
57101	Principal		0	0	0	0
57201	Interest		0	0	0	0
57301	Other Debt Service Costs		0	0	0	0
	DEBT SERVICE		0	0	0	0
58101	Aids to Governmental Agencies		847,370	847,370	872,370	872,370
58201	Aids to Private Organizations		0	0	0	0
58301	Other Grants and Aids		0	0	0	0
	GRANTS AND AIDS		847,370	847,370	872,370	872,370
59101	Transfers		0	0	0	0
59801	Reserves		0	0	0	0
	NON-OPERATING COSTS		0	0	0	0
					•	
	TOTAL BUDGET	\$ <u></u>	847,370 \$	847,370 \$	872,370 \$	872,370
	RESOURCES					
	General Fund Revenues	\$	847,370 \$	847,370 \$	872,370 \$	872,370
	TOTAL REVENUES	\$	847,370 \$	847,370 \$	872,370 \$	872,370



Department Budget Summary

DEPARTMENT: JUDICIAL SERVICES

FUND: 115

MISSION STATEMENT

The County is required to pay certain expenses for Judicial Services as outlined in the Florida Statutes. These expenses include funding of furnishings in the Acommon areas@ of the courts and communication related expenses.

	2015 <u>Actual</u>	2016 <u>Adopted</u>	2017 <u>Proposed</u>	2017 <u>Adopted</u>
SUMMARY OF RESOURCES:				
Positions ²¹	-	-	-	-
Operating Costs	\$28,213	\$17,000	\$18,500	\$18,500
TOTALS	\$28,213	\$17,000	\$18,500	\$18,500
SOURCES OF FUNDING:				
Fund 001	\$28,213	\$17,000	\$18,500	\$18,500
Fund 115 (\$2.00 recording fee)	_ 	-	<u></u>	
TOTALS	\$28,213	\$17,000	\$18,500	\$18,500

SIGNIFICANT CHANGES FOR 2016-2017

None.

 $^{^{\}rm 21}$ There are no Escambia County employees in this program.

FUND: Article V/Fines & Forfeitures FUNCTION: General Administration ACTIVITY: Court Administration

DEPARTMENT: Judicial Services
DIVISION: Court Administration

COST CENTER: Court Administration - Communications



Account	Title		Actual FY 14-15	Adopted FY 15-16	Proposed FY 16-17	Adopted FY 16-17
54404	Free systems Collection	œ.	ο Φ	0. 6	ο Φ	0
51101	Executive Salaries	\$	0 \$	0 \$	0 \$	0
51201	Regular Salaries & Wages		0	0	0	0
51301	Other Salaries & Wages		0	0	0	0
51401	Overtime		0	0	0	0
51501	Special pay		0	0	0	0
52101	FICA Taxes		0	0	0	0
52201	Retirement Contributions		0	0	0	0
52301	Life & Health Insurance		0	0	0	0
52401	Workers' Compensation		0	0	0	0
52501	Unemployment Compensation PERSONNEL COSTS		0 0	0 0	0 0	0
53101	Professional Services		0	0	0	0
53201	Accounting & Auditing		0	0	0	0
53301	Court Reporter Services		0	0	0	0
53401	Other Contractual Services		0	0	0	0
53501	Investigations		0	0	0	0
53601	Pension Benefits		0	0	0	0
54001	Travel & Per Diem		0	0	0	0
54101	Communications		5,791	7,000	7,000	7,000
54201	Postage & Freight		0	0	0	0
54301	Utility Services		0	0	0	0
54401	Rentals & Leases		0	0	0	0
54501	Insurance		0	0	0	0
54601	Repair & Maintenance Services		465	6,000	6,000	6,000
54701	Printing & Binding		0	0	0	0
54801	Promotional Activities		0	0	0	0
54901	Other Current Charges & Obligations		0	0	0	0
54931	Host Ordinance		0	500	500	500
55101	Office Supplies		60	0	0	0
55201	Operating Supplies		4,545	3,500	5,000	5,000
55301	Road Materials & Supplies		0	0	0	0
55401	Books, Pubs, & Subs		0	0	0	0
55501	Training & Registrations		1,150	0	0	0
55801	Bad Debt		0	0	0	0
55901	Depreciation		0	0	0	0
	OPERATING COSTS		12,011	17,000	18,500	18,500
56101	Land		0	0	0	0
56201	Buildings		0	0	0	0
56301	Improvements Other Than Buildings		0	0	0	0
56401	Machinery & Equipment		16,202	0	0	0
56501	Construction in Progress		0	0	0	0
56601	Books, Publications & Library Materials		0	0	0	0
	CAPITAL OUTLAY		16,202	0	0	0
57101	Principal		0	0	0	0
57201	Interest		0	0	0	0
57301	Other Debt Service Costs		0	0	0	0
	DEBT SERVICE		0	0	0	0
58101	Aids to Governmental Agencies		0	0	0	0
58201	Aids to Private Organizations		0	0	0	0
58301	Other Grants and Aids		0	0	0	0
	GRANTS AND AIDS		0	0	0	0
59101	Transfers		0	0	0	0
59801	Reserves		0	0	0	0
	NON-OPERATING COSTS		0	0	0	0
	TOTAL BUDGET	\$	28,213 \$	17,000 \$	18,500 \$	18,500
	RESOURCES					
	Transfer from the General Fund	\$	28,213 \$	17,000 \$	18,500 \$	18,500
		*	, - .0 Ψ	,σσσ ψ	. 3,000 \$. 5,550
	TOTAL REVENUES	\$	28,213 \$	17,000 \$	18,500 \$	18,500



Department Budget Summary

DEPARTMENT: JUDICIAL SERVICES TECHNOLOGY **FUND:** Article V Fine and Forfeitures / 115

MISSION STATEMENT

The County is required to pay certain expenses for Judicial Services Technology as outlined in the Florida Statutes 29.008 (1)(f)2 and 29.008 (1)(h). These expenses include funding of court-related technology and any county-funded support staff of this system. Florida Statutes require that an integrated computer system be in place by July 1, 2006.

	2015 <u>Actual</u>	2016 <u>Adopted</u>	2017 <u>Proposed</u>	2017 <u>Adopted</u>
SUMMARY OF RESOURCES:				
Positions ²²	3	7	7	7
Operating Costs	\$541,039	\$710,477	\$700,847	\$700,847
TOTALS	\$541,039	\$710,477	\$700,847	\$700,847
SOURCES OF FUNDING:				
Fund 115	\$541,039	\$710,477	\$530,662	\$530,662
Fund 001	-	-	\$170,185	\$170,185
TOTALS	\$541,039	\$710,477	\$700,847	\$700,847

SIGNIFICANT CHANGES FOR 2016-2017

For Fiscal Year 16/17 there are three (3) cost centers that will be used for the reporting purposes of Court Administration. These include Escambia, Santa-Rosa, & Okaloosa Counties, Walton County is no longer participating in the Circuit. The adoption of Interlocal Agreements created a Circuit-wide funding arrangement between these counties for the \$2 Recording Fee Revenue / Article V, allowing easier purchasing ability and greater oversight on the Information Technology needs of the Circuit as a singular entity.

 $^{^{\}rm 22}$ Article V Statutes require that the County fund information technology staffing.

DEPARTMENT: Judicial Services
DIVISION: COURT Administration
COST CENTER: Court Technology



Account	Title		Actual FY 14-15	Adopted FY 15-16	Proposed FY 16-17	Adopted FY 16-17
51101	Executive Salaries	\$	0 \$	0 \$	0 \$	0
51201	Regular Salaries & Wages		102,390 0	176,541	180,367	180,367
51301 51401	Other Salaries & Wages Overtime		0	0 0	0 0	0
51501	Special pay		0	0	0	0
52101	FICA Taxes		7,402	13,505	13,798	13,798
52201	Retirement Contributions		7,512	12,817	13,563	13,563
52301	Life & Health Insurance		23,288	33,300	33,300	33,300
52401	Workers' Compensation		192	442	457	457
52501	Unemployment Compensation		0	0	0	0
	PERSONNEL COSTS		140,784	236,605	241,485	241,485
53101	Professional Services		0	30	30	30
53201	Accounting & Auditing		0	0	0	0
53301	Court Reporter Services		0 671	0	0	0
53401 53501	Other Contractual Services Investigations		0	500 0	500 0	500 0
53601	Pension Benefits		0	0	0	0
54001	Travel & Per Diem		1,403	2,000	3,000	3,000
54101	Communications		33,264	23,425	22,500	22,500
54201	Postage & Freight		0	0	0	0
54301	Utility Services		0	0	0	0
54401	Rentals & Leases		0	0	0	0
54501	Insurance		0	0	0	0
54601	Repair & Maintenance Services		49,935	56,700	63,570	63,570
54701	Printing & Binding		0	0	0	0
54801	Promotional Activities		0	0	0	0
54901	Other Current Charges & Obligations		375	0	0	0
54931 55101	Host Ordinance Office Supplies		474 0	0 100	0 100	0 100
55201	Onice Supplies Operating Supplies		28,539	49,000	38,500	38,500
55301	Road Materials & Supplies		20,339	49,000	0	0
55401	Books, Pubs, & Subs		215	0	0	0
55501	Training & Registrations		0	0	0	0
55801	Bad Debt		0	0	0	0
55901	Depreciation		0	0	0	0
	OPERATING COSTS		114,876	131,755	128,200	128,200
56101	Land		0	0	0	0
56201	Buildings		0	0	0	0
56301	Improvements Other Than Buildings		0	0	0	0
56401	Machinery & Equipment		11,289	17,000	0	0
56501	Construction in Progress		0	0	0	0
56601 56801	Books, Publications & Library Materials Inangible Assets		0	0 0	0 0	0
50001	CAPITAL OUTLAY	_	11,289	17,000	0	0
57101	Principal		0	0	0	0
57201	Interest		0	0	0	0
57301	Other Debt Service Costs		0	0	0	0
	DEBT SERVICE	_	0	0	0	0
58101	Aids to Governmental Agencies		0	0	0	0
58201	Aids to Private Organizations		0	0	0	0
58301	Other Grants and Aids		0	0	0	0
	GRANTS AND AIDS		0	0	0	0
59101	Transfers		0	0	0	0
59801	Reserves	_	0	0	0	0
	NON-OPERATING COSTS		0	0	0	0
	TOTAL BUDGET	\$	266,949 \$	385,360 \$	369,685 \$	369,685
	RESOURCES					
	\$2 per page Recording Fee	\$	214,826 \$	207,500 \$	210,000 \$	210,000
	Regional Conflict Counsel	Ψ	0	0	0	210,000
	General Fund Transfer		52,123	188,235	170,185	170,185
	Less: 5% Anticipated Receipts		0	(10,375)	(10,500)	(10,500)
	•	_		<u> </u>		
	TOTAL REVENUES	\$	266,949 \$	385,360 \$	369,685 \$	369,685

DEPARTMENT: Judicial Services
DIVISION: COURT Administration
COST CENTER: Santa Rosa Technology



Account	Title		Actual FY 14-15	Adopted FY 15-16	Proposed FY 16-17	Adopted FY 16-17
51101	Executive Salaries	\$	0 \$	0 \$	0 \$	0
51201 51301	Regular Salaries & Wages Other Salaries & Wages		25,363 0	47,382 0	47,382 0	47,382 0
51401	Overtime		0	0	0	0
51501	Special pay		0	0	0	0
52101	FICA Taxes		1,826	3,625	3,625	3,625
52201	Retirement Contributions		1,861	3,440	3,563	3,563
52301	Life & Health Insurance		9,675	9,000	9,000	9,000
52401	Workers' Compensation		108	119	120	120
52501	Unemployment Compensation PERSONNEL COSTS		38,833	63,566	63,690	63,690
53101	Professional Services		0	0	0	0
53201	Accounting & Auditing		0	0	0	0
53301	Court Reporter Services		0	0	0	0
53401	Other Contractual Services		681	500	500	500
53501	Investigations		0	0	0	0
53601	Pension Benefits		0	0	0	0
54001	Travel & Per Diem		347	500	500	500
54101	Communications		11,173	11,600	9,600	9,600
54201	Postage & Freight		0	0	0	0
54301 54401	Utility Services Rentals & Leases		0	0	0	0
54501	Insurance		0	0	0	0
54601	Repair & Maintenance Services		21,893	20,764	24,833	24,833
54701	Printing & Binding		0	0	0	0
54801	Promotional Activities		0	0	0	0
54901	Other Current Charges & Obligations		6,375	7,250	7,750	7,750
54931	Host Ordinance		0	0	0	0
55101	Office Supplies		0	0	0	0
55201	Operating Supplies		29,003	28,570	3,050	3,050
55301	Road Materials & Supplies		0	0	0	0
55401	Books, Publications, Subscriptions & Memberships		50	0	0	0
55501	Training and Registations		0	0	0	0
55801 55001	Bad Debt		0	0	0	0
55901	Depreciation OPERATING COSTS		69,522	69,184	46,233	46,233
56101	Land		0	0	0	0
56201	Buildings		0	0	0	0
56301	Improvements Other Than Buildings		0	0	0	0
56401	Machinery & Equipment		43,344	5,000	0	0
56501	Construction in Progress		0	0	0	0
56601	Books, Publications & Library Materials		0	0	0	0
56801	Intangible Assets CAPITAL OUTLAY	_	43,344	5,000	0 -	0
57101	Principal		0	0	0	0
57201	Interest		0	0	0	0
57301	Other Debt Service Costs		0	0	0	0
	DEBT SERVICE		0	0	0	0
58101	Aids to Governmental Agencies		0	0	0	0
58201	Aids to Private Organizations		0	0	0	0
58301	Other Grants and Aids		0	0	0	0
	GRANTS AND AIDS		0	0	0	0
59101	Transfers		0	0	0	0
59801	Reserves NON-OPERATING COSTS		0 0	0 -	37,327 37,327	37,327 37,327
	TOTAL BUDGET	\$	151,699 \$	137,750 \$	147,250 \$	147,250
	RESOURCES					
	General Fund Revenues	\$	0 \$	0 \$	0 \$	0
	\$2 Recording Fee Revenues	Ψ	151,699	137,750	147,250	147,250
	Regional Conflict Counsel		0	0	0	147,230
	Fund Balance			0	0	0
	runu balance		0	U		
	rund balance				147,250 \$	

DEPARTMENT: Judicial Services
DIVISION: COST CENTER: Okaloosa Technology



Account	Title		Actual FY 14-15	Adopted FY 15-16	Proposed FY 16-17	Adopted FY 16-17
				- 4	- •	
51101 51201	Executive Salaries	\$	0 \$ 47,565	0 \$ 80,572	0 \$ 82.602	0 82,602
51301	Regular Salaries & Wages Other Salaries & Wages		47,565	00,572	02,602	02,002
51401	Overtime		0	0	0	0
51501	Special pay		0	0	0	0
52101	FICA Taxes		3,592	6,164	6,319	6,319
52201	Retirement Contributions		3,489	5,849	6,212	6,212
52301	Life & Health Insurance		3,225	11,700	11,700	11,700
52401	Workers' Compensation		120	202	209	209
52501	Unemployment Compensation PERSONNEL COSTS		<u>0</u> 57,991	104,487	107,042	107,042
53101	Professional Services		0	0	0	0
53201	Accounting & Auditing		0	0	0	0
53301	Court Reporter Services		0	0	0	0
53401	Other Contractual Services		185	300	300	300
53501	Investigations		0	0	0	0
53601	Pension Benefits		0	0	0	0
54001	Travel & Per Diem		508	1,500	500	500
54101	Communications		2,034	3,800	3,800	3,800
54201	Postage & Freight Utility Services		0	0	0	0
54301 54401	Rentals & Leases		0	0	0	0
54501	Insurance		0	0	0	0
54601	Repair & Maintenance Services		11,426	35,872	39,020	39,020
54701	Printing & Binding		0	0	0	00,020
54801	Promotional Activities		0	0	0	0
54901	Other Current Charges & Obligations		9,290	8,250	8,250	8,250
54931	Host Ordinance		0	0	0	0
55101	Office Supplies		0	0	0	0
55201	Operating Supplies		11,527	33,158	25,000	25,000
55301	Road Materials & Supplies		0	0	0	0
55401	Books, Publications, Subscriptions & Memberships		430	0	0	0
55501	Training and Registations		0	0	0	0
55801 55901	Bad Debt Depreciation		0	0	0	0
33901	OPERATING COSTS		35,400	82,880	76,870	76,870
56101	Land		0	0	0	0
56201	Buildings		0	0	0	0
56301	Improvements Other Than Buildings		0	0	0	0
56401	Machinery & Equipment		29,000	0	0	0
56501	Construction in Progress		0	0	0	0
56601	Books, Publications & Library Materials		0	0	0	0
56801	Intangible Assets CAPITAL OUTLAY	_	29,000	0 0	0 0	0
57404	Police dans I		0	0	•	
57101	Principal		0	0	0	0
57201 57301	Interest Other Debt Service Costs		0	0	0	0
37301	DEBT SERVICE	_	0	0	0	0
58101	Aids to Governmental Agencies		0	0	0	0
58201	Aids to Private Organizations		0	0	0	0
58301	Other Grants and Aids		0	0	0	0
	GRANTS AND AIDS		0	0	0	0
59101	Transfers		0	0	0	0
59801	Reserves		0	0	0	0
	NON-OPERATING COSTS		0	0	0	0
	TOTAL BUDGET	\$	122,391 \$	187,367 \$	183,912 \$	183,912
	RESOURCES					
	General Fund Revenues	\$	0\$	0 \$	0 \$	0
	\$2 Recording Fee Revenues		122,391	156,750	156,750	156,750
	Fund Balance		0	30,617	27,162	27,162
	TOTAL REVENUES	s	122,391 \$	187,367 \$	183,912 \$	183,912





MISSION STATEMENT

The mission of the Court Administration Office is to provide administrative support to the offices of the Circuit and County Court Judges and operate in accordance with the guidelines established under Article V of the Florida State Constitution, the Florida Rules of Judicial Administration, and applicable Florida Statutes.

PROGRAM DESCRIPTION

The Court Administration Office: provides circuit-wide support and assistance to the judges in management areas of budget and fiscal administration, facilities management, personnel administration, courtroom scheduling and public information monitors functions of programs integral to court operations in the areas of Security, Family and Small Claims Mediation, Child Support Hearing Officer, Court Interpreters, Drug Court, and various grant activities, serves as chief liaison between the Court and various governmental agencies and provides administrative support to judges in cases involving special, sensitive, and/or high profile issues.

- Provide the required fiscal, personnel, and administrative support to all divisions within the judiciary.
- Respond to requests for assistance or information from the public, judiciary, and all state and local governments and agencies.
- Participate in various committee and activities that serve to enhance the overall justice system in terms of service and cost efficiency.
- Assist the chief judge in developing an administrative plan for the Circuit to run efficiently and properly.
- Provide general direction for repair and maintenance of all court facilities and to regulate the use of courtrooms and other areas within the facilities.
- Provide the public full access to prompt legal recourse for all matters coming before the Criminal and Civil courts.
- Provide Pro Se assistance to parties involved in Dissolution of Marriage when they are unrepresented by an attorney.
- The Law Library is now a component of Court Administration and no longer operating as an independent entity.

SIGNIFICANT CHANGES FOR 2016-2017

The Law Library Operation and its two employees have been added for FY 16/17.

STAFFING ALLOCATION

Position Classification	Pay <u>Grade</u>	2014-15 <u>Authorized</u>	2015-16 <u>Authorized</u>	2016-17 <u>Adopted</u>
Probate Case Manager	U/C	0	0	1
Unified Family Court Case Manager	U/C	0	0	1
Student Assistant	U/C	0	0	1
Office Support Assistant	U/C	1	1	0
Administrative Assistant	U/C	1	1	0
Veteran's Court Coordinator	U/C	0	1	1
Sr. Court Program Specialist	U/C	0	1	1
Mental Health Court Coordinator	U/C	1	1	1
Law Librarian	U/C	0	0	1
Librarian (PT)	U/C	0	0	1
TOTAL		3	5	8

FUND: Article V/Fines & Forfeitures DEPARTMENT: Judicial Services
FUNCTION: General Operations DIVISION: Court Administration
ACTIVITY: Courthouse Security COST CENTER: Courthouse Security



Account	Title		Actual FY 14-15	Adopted FY 15-16	Proposed FY 16-17	Adopted FY 16-17
54404	E e e fi e Odlede	•	2.4	٥. ٥	٥. ٥	0
51101	Executive Salaries	\$	0 \$	0 \$	0 \$	0
51201	Regular Salaries & Wages		0	0	0	0
51301	Other Salaries & Wages		0	0	0	0
51401	Overtime		0	0	0	0
51501	Special pay		0	0	0	0
52101	FICA Taxes		0	0	0	0
52201	Retirement Contributions		0	0	0	0
52301	Life & Health Insurance		0	0	0	0
52401	Workers' Compensation		0	0	0	0
52501	Unemployment Compensation PERSONNEL COSTS		0 -	0 -	0 0	0
53101	Professional Services		0	0	0	0
53201	Accounting & Auditing		0	0	0	0
53301	Court Reporter Services		0	0	0	0
53401	Other Contractual Services		66,651	0	0	0
53501	Investigations		0	0	0	0
53601	Pension Benefits		0	0	0	0
54001	Travel & Per Diem		0	0	0	0
54101	Communications		0	85	85	85
54201	Postage & Freight		0	0	0	0
54301	Utility Services		0	0	0	0
54401	Rentals & Leases		0	0	0	0
54501	Insurance		0	0	0	0
54601	Repair & Maintenance Services		6,688	10,000	10,000	10,000
54701	Printing & Binding		0	0	0	0
54801	Promotional Activities		0	0	0	0
54901	Other Current Charges & Obligations		2,119	3,000	3,000	3,000
54931	Host Ordinance		2,113	0,000	0,000	0,000
55101	Office Supplies		1,554	250	250	250
55201	Operating Supplies		1,199	11,000	10,000	
55301			1,199	0	10,000	10,000 0
	Road Materials & Supplies					
55401	Books, Pubs, & Subs		0	140	140	140
55501	Training & Registrations		0	0	0	0
55801	Bad Debt		0	0	0	0
55901	Depreciation OPERATING COSTS		<u>0</u> 	<u>0</u> 24,475	23,475	23,475
	OFERATING COSTS		70,211	24,475	23,473	23,475
56101	Land		0	0	0	0
56201	Buildings		48,500	0	50,000	50,000
56301	Improvements Other Than Buildings		39,596	0	0	0
56401	Machinery & Equipment		0	0	0	0
56501	Construction in Progress		0	0	0	0
56601	Books, Publications & Library Materials		0	0	0	0
	CAPITAL OUTLAY		88,096	0	50,000	50,000
57101	Principal		0	0	0	0
57201	Interest		0	0	0	0
57301	Other Debt Service Costs		0	0	0	0
	DEBT SERVICE	-	0	0	0	0
58101	Aids to Governmental Agencies		0	0	0	0
58201	Aids to Governmental Agencies Aids to Private Organizations		0	0	0	0
58301	Other Grants and Aids		0	0	0	0
30301	GRANTS AND AIDS		0 -	0 -	0 -	0
59101	Transfers		164,733	0	0	0
59801	Reserves			0	0	0
39601			0 164,733			0
	NON-OPERATING COSTS		104,733	U	U	U
	TOTAL BUDGET	\$ <u></u>	331,040 \$	24,475 \$	73,475 \$	73,475
	RESOURCES					
	Transfer from the General Fund Fund Balance	\$	331,040 \$ 0	0 \$ 24,475	50,000 \$ 23,475	50,000 23,475
				<u> </u>		
	TOTAL REVENUES	\$	331,040 \$	24,475 \$	73,475 \$	73,475

FUND: Article V/Fines & Forfeitures FUNCTION: Human Services ACTIVITY: Mental Health

DEPARTMENT: Judicial Services
DIVISION: Court Administration COST CENTER: Mental Health Court



Account	Title		Actual FY 14-15	Adopted FY 15-16	Proposed FY 16-17	Adopted FY 16-17
E1101	Evacutiva Calariaa	¢	0.0	0.0	0 \$	0
51101 51201	Executive Salaries	\$	0 \$	0 \$	39.520	0
	Regular Salaries & Wages		39,672	40,706	,	39,520
51301	Other Salaries & Wages		0	0	0	0
51401	Overtime		0	0	0	0
51501	Special pay		0	0	0	0
52101	FICA Taxes		2,779	3,114	3,023	3,023
52201	Retirement Contributions		2,911	2,955	2,972	2,972
52301	Life & Health Insurance		19,253	9,000	9,000	9,000
52401	Workers' Compensation		103	102	100	100
52501	Unemployment Compensation PERSONNEL COSTS		64,718	<u>0</u> 55,877	<u>0</u> 54,615	<u>0</u> 54,615
53101	Professional Services		0	0	0	0
53201	Accounting & Auditing		0	0	0	0
53301	Court Reporter Services		0	0	0	0
53401	Other Contractual Services		0	0	0	0
53501	Investigations		0	0	0	0
53601	Pension Benefits		0	0	0	0
54001	Travel & Per Diem		661	0	1,050	1,050
54101	Communications		0	0	0	0
54201	Postage & Freight		0	0	0	0
54301	Utility Services		0	0	0	0
54401	Rentals & Leases		0	0	0	0
54501	Insurance		0	0	0	0
54601	Repair & Maintenance Services		0	0	0	0
54701	Printing & Binding		0	0	0	0
54801	Promotional Activities		0	0	0	0
54901	Other Current Charges & Obligations		0	0	0	0
54931	Host Ordinance		0	0	0	0
55101	Office Supplies		0	0	0	0
55201	Operating Supplies		929	2,750	1,350	1,350
55301	Road Materials & Supplies		0	2,730	0	0
55401	Books, Pubs, & Subs		0	0	0	0
55501	Training & Registrations		398	0	400	400
55801	Bad Debt		0	0	0	0
55901	Depreciation		0	0	0	0
33901	OPERATING COSTS		1,988	2,750	2,800	2,800
56101	Land		0	0	0	0
56201	Buildings		0	0	0	0
56301	Improvements Other Than Buildings		0	0	0	0
56401	1 0		0	0	0	0
	Machinery & Equipment		0	0	0	0
56501	Construction in Progress					
56601	Books, Publications & Library Materials CAPITAL OUTLAY		0 -	0 0	0 -	0
57101	Principal		0	0	0	0
57201	Interest		0	0	0	0
57301	Other Debt Service Costs		0	0	0	0
	DEBT SERVICE		0	0	0	0
58101	Aids to Governmental Agencies		0	0	0	0
58201	Aids to Private Organizations		0	0	0	0
58301	Other Grants and Aids		0	0	0	0
	GRANTS AND AIDS		0	0	0	0
59101	Transfers		0	0	0	0
59801	Reserves		0	0	0	0
	NON-OPERATING COSTS		0	0	0	0
	TOTAL BUDGET	\$	66,706 \$	58,627 \$	57,415 \$	57,415
	RESOURCES					
	Transfer from the General Fund Fund Balance	\$	66,706 \$ 0	58,627 \$ 0	57,415 \$ 0	57,415 0
	TOTAL REVENUES	\$	66,706 \$	58,627 \$	57,415 \$	57,415
	IOTAL NEVENUES	Ψ	σο, εσο φ	<u>υυ,υ∠ι</u> φ	<u> </u>	51,410

FUND: Article V/Fines & Forfeitures FUNCTION: General Administration ACTIVITY: Judicial Support

DEPARTMENT: **Judicial Services** DIVISION: Court Administration COST CENTER: Juvenile Alternative Programs

Proposed

Actual



Adopted Adopted Account Title FY 14-15 FY 15-16 FY 16-17 FY 16-17 0 \$ 51101 **Executive Salaries** \$ 0 \$ 0 \$ O 51201 Regular Salaries & Wages 18,763 25,276 25,276 25,276 Other Salaries & Wages 51301 0 0 0 0 0 51401 Overtime 0 0 0 51501 Special pay 0 0 0 0 52101 FICA Taxes 1,436 1,934 1,934 1,934 **Retirement Contributions** 52201 1,374 1,835 1,901 1,901 52301 Life & Health Insurance 6,300 226 6.300 6.300 Workers' Compensation 52401 66 63 64 64 52501 **Unemployment Compensation** 0 PERSONNEL COSTS 21,865 35,408 35,475 35,475 53101 **Professional Services** 2,310 10,000 10,000 10,000 53201 Accounting & Auditing 0 53301 Court Reporter Services 0 0 0 0 53401 Other Contractual Services 12,434 0 0 0 53501 Investigations 0 0 0 0 53601 Pension Benefits 0 0 0 0 54001 Travel & Per Diem 1,237 2,000 2,000 2,000 54101 Communications 0 0 0 0 Postage & Freight 54201 0 200 200 200 54301 **Utility Services** 0 0 54401 Rentals & Leases 0 0 0 0 54501 Insurance 0 0 0 0 54601 Repair & Maintenance Services 0 0 0 0 54701 Printing & Binding 0 0 0 0 54801 Promotional Activities 0 0 0 0 54901 Other Current Charges & Obligations 0 0 0 0 54931 Host Ordinance 0 0 0 0 55101 Office Supplies 67 1,500 1,500 1,500 55201 Operating Supplies 0 1,500 1,500 1,500 Road Materials & Supplies 55301 0 0 0 0 55401 Books, Pubs, & Subs 0 500 500 500 55501 Training & Registrations 0 2,000 2,000 2,000 Bad Debt 0 55801 0 0 0 55901 Depreciation 0 0 0 0 **OPERATING COSTS** 3,614 30,134 17,700 17,700 56101 0 Land 0 0 0 56201 Buildings 0 0 0 0 56301 Improvements Other Than Buildings 0 0 0 0 56401 Machinery & Equipment 0 0 0 0 Construction in Progress 0 0 56501 0 0 56601 Books, Publications & Library Materials 0 0 0 0 CAPITAL OUTLAY 0 0 0 0 57101 Principal 0 0 0 0 57201 Interest 0 0 0 0 Other Debt Service Costs 57301 O 0 0 0 DEBT SERVICE 0 0 0 0 58101 Aids to Governmental Agencies 0 0 0 0 58201 Aids to Private Organizations 0 0 0 0 58301 Other Grants and Aids 0 0 0 **GRANTS AND AIDS** 0 59101 Transfers 0 0 0 0 59801 Reserves 0 3,333 24,725 24,725 NON-OPERATING COSTS 3,333 24,725 24,725 TOTAL BUDGET 25,479 \$ 68,875 \$ 77,900 \$ 77,900 **RESOURCES** 87,555 \$ 72,500 \$ 82,000 \$ \$65 Court Cost \$ 82,000 Fund Balance (62,076)0 0 (4,100)Less: 5% Anticipated Receipts 0 (3,625)(4,100)**TOTAL REVENUES** 25,479 \$ 77,900 68,875 \$ 77,900 \$

FUND: Article V/Fines & Forfeitures FUNCTION: General Administration ACTIVITY: Judicial Support

DEPARTMENT: Judicial Services DIVISION: Court Administration

COST CENTER: Administration - Local Options



Account	Title		Actual FY 14-15	Adopted FY 15-16	Proposed FY 16-17	Adopted FY 16-17
51101	Executive Salaries	\$	0 \$	0 \$	0 \$	0
51201	Regular Salaries & Wages		79,640	113,502	193,914	193,914
51301	Other Salaries & Wages		0	0	0	0
51401 51501	Overtime Special pay		0 0	0 0	0 0	0
52101	FICA Taxes		5,855	8,683	14,835	14,835
52201	Retirement Contributions		5,718	8,240	11,028	11,028
52301	Life & Health Insurance		13,200	29,700	38,700	38,700
52401	Workers' Compensation		147	284	490	490
52501	Unemployment Compensation		0	0	0	0
	PERSONNEL COSTS		104,560	160,409	258,967	258,967
53101	Professional Services		0	0	0	0
53201	Accounting & Auditing		0	0	0	0
53301	Court Reporter Services		0	0	0	0
53401	Other Contractual Services		19,719 0	20,000 0	20,000 0	20,000
53501 53601	Investigations Pension Benefits		0	0	0	0
54001	Travel & Per Diem		6,090	5,000	5,000	5,000
54101	Communications		0	0	0	0
54201	Postage & Freight		0	0	0	0
54301	Utility Services		0	0	0	0
54401	Rentals & Leases		0	0	0	0
54501	Insurance		0	0	0	0
54601	Repair & Maintenance Services		0	0	0	0
54701	Printing & Binding		0	0	0	0
54801	Promotional Activities		0	0	0	0
54901	Other Current Charges & Obligations		692	0	0	0
54931 55101	Host Ordinance		5,331 0	2,500 0	2,500 0	2,500 0
55201	Office Supplies Operating Supplies		8,441	0	3,500	3,500
55301	Road Materials & Supplies		0,441	0	0,500	0,300
55401	Books, Pubs, & Subs		60	0	0	0
55501	Training & Registrations		14,529	5,000	5,000	5,000
55801	Bad Debt		0	0	0	0
55901	Depreciation		0	0	0	0
	OPERATING COSTS		54,862	32,500	36,000	36,000
56101	Land		0	0	0	0
56201	Buildings		0	0	0	0
56301 56401	Improvements Other Than Buildings		0 53.310	0	0 2,500	2.500
56401 56501	Machinery & Equipment Construction in Progress		52,310 25,800	0 0	2,500	2,500 0
56601	Books, Publications & Library Materials		25,800	0	0	0
00001	CAPITAL OUTLAY		78,110	0	2,500	2,500
57101	Principal		0	0	0	0
57201	Interest		0	0	0	0
57301	Other Debt Service Costs		0	0	0	0
	DEBT SERVICE		0	0	0	0
58101	Aids to Governmental Agencies		0	0	0	0
58201	Aids to Private Organizations		0	0	0	0
58301	Other Grants and Aids		0	0	0	0
	GRANTS AND AIDS		0	0	0	0
59101	Transfers		0	0	0	0
59801	Reserves		0	0	0	0
	NON-OPERATING COSTS		0	0	0	0
	TOTAL BUDGET	\$	237,532 \$	192,909 \$	297,467 \$	297,467
	DESCUIDOES					
	RESOURCES					
	\$65 Court Cost	\$	87,555 \$	72,500 \$	82,000 \$	82,000
	Fund Balance		149,977	124,034	219,567	219,567
	Less: 5% Anticipated Receipts		0	(3,625)	(4,100)	(4,100)
	TOTAL REVENUES	s	237,532 \$	192,909 \$	297,467 \$	297,467
		Ψ	φ	102,000 φ	201, τοι ψ	201,701

DEPARTMENT: Judicial Services
DIVISION: Legal Aid
COST CENTER: Legal Aid



Account	Title		Actual FY 14-15	Adopted FY 15-16	Proposed FY 16-17	Adopted FY 16-17
51101	Executive Salaries	\$	0 \$	0 \$	0 \$	0
51201	Regular Salaries & Wages	•	0	0	0	0
51301	Other Salaries & Wages		0	0	0	0
51401	Overtime		0	0	0	0
51501	Special pay		0	0	0	0
52101	FICA Taxes		0	0	0	0
52201	Retirement Contributions		0	0	0	0
52301	Life & Health Insurance		0	0	0	0
52401	Workers' Compensation		0	0	0 0	0
52501	Unemployment Compensation PERSONNEL COSTS		0 0	0 0	0	0
53101	Professional Services		0	0	0	0
53201	Accounting & Auditing		0	0	0	0
53301	Court Reporter Services		0	0	0	0
53401	Other Contractual Services		0	0	0	0
53501	Investigations		0	0	0	0
53601	Pension Benefits		0	0	0	0
54001	Travel & Per Diem		0	0	0	0
54101	Communications		0	0	0	0
54201	Postage & Freight		0	0	0	0
54301 54401	Utility Services Rentals & Leases		0 0	0 0	0 0	0
54501	Insurance		0	0	0	0
54601	Repair & Maintenance Services		0	0	0	0
54701	Printing & Binding		0	0	0	0
54801	Promotional Activities		0	0	0	0
54901	Other Current Charges & Obligations		0	0	0	0
54931	Host Ordinance		0	0	0	0
55101	Office Supplies		0	0	0	0
55201	Operating Supplies		0	0	0	0
55301	Road Materials & Supplies		0	0	0	0
55401	Books, Pubs, & Subs		0	0	0	0
55501	Training & Registrations		0	0	0	0
55801	Bad Debt		0	0	0	0
55901	Depreciation OPERATING COSTS		0 -	0 -	0 0	0
	of Elvining goods		O	· ·	O .	0
56101	Land		0	0	0	0
56201	Buildings		0	0	0	0
56301	Improvements Other Than Buildings		0	0	0	0
56401	Machinery & Equipment		0	0	0	0
56501	Construction in Progress		0	0 0	0	0
56601	Books, Publications & Library Materials CAPITAL OUTLAY	_	0	0	0 -	0
57101	Principal		0	0	0	0
57201	Interest		0	0	0	0
57301	Other Debt Service Costs		0	0	0	0
0.00.	DEBT SERVICE		0	0	0	0
58101	Aids to Governmental Agencies		0	0	0	0
58201	Aids to Private Organizations		124,688	124,688	124,688	124,688
58301	Other Grants and Aids GRANTS AND AIDS		0 124,688	0 124,688	0 124,688	124,688
	GRANTS AND AIDS		124,000	124,000	124,000	124,000
59101	Transfers		0	0	0	0
59801	Reserves		0	0	0	0
	NON-OPERATING COSTS		0	0	0	0
	TOTAL BUDGET	\$ <u></u>	124,688 \$	124,688 \$	124,688 \$	124,688
	RESOURCES					
	\$65 Court Cost	\$	87,555 \$	64,125 \$	77,900 \$	77,900
	General Fund Transfer		37,133	60,563	46,788	46,788
	TOTAL REVENUES	\$	124,688 \$	124,688 \$	124,688 \$	124,688
	TOTAL NEVENUES	Φ	124,000 \$	124,000 \$	124,000 \$	124,000

DEPARTMENT: Judicial Services
DIVISION: Law Library
COST CENTER: Law Library



Account	Title	Actual FY 14-15		Adopted FY 15-16	Proposed FY 16-17	Adopted FY 16-17
51101	Executive Salaries	\$	0 \$	0 \$	0 \$	0
51201 51301	Regular Salaries & Wages		0 0	0 0	40,716	40,716
51401	Other Salaries & Wages Overtime		0	0	0 0	0
51501	Special pay		0	0	0	0
52101	FICA Taxes		0	0	3,114	3,114
52201	Retirement Contributions		0	0	3,062	3,062
52301	Life & Health Insurance		0	0	9,000	9,000
52401	Workers' Compensation		0	0	103	103
52501	Unemployment Compensation PERSONNEL COSTS	-	0 -	0 -	<u>0</u> 55,995	55,995
53101	Professional Services		5,500	5,600	5,600	5,600
53201	Accounting & Auditing		0	0	0	0
53301	Court Reporter Services		0	0	0	0
53401	Other Contractual Services		0	0	0	0
53501	Investigations		0	0	0	0
53601	Pension Benefits		0	0	0	0
54001	Travel & Per Diem		0	0	0	0
54101 54201	Communications		0	0	0	0
54301	Postage & Freight Utility Services		0 0	0 0	0	0
54401	Rentals & Leases		0	0	0	0
54501	Insurance		270	350	350	350
54601	Repair & Maintenance Services		0	0	0	0
54701	Printing & Binding		0	0	0	0
54801	Promotional Activities		0	0	0	0
54901	Other Current Charges & Obligations		0	0	0	0
54931	Host Ordinance		0	0	0	0
55101	Office Supplies		0	0	0	0
55201	Operating Supplies		0	0	15,955	15,955
55301	Road Materials & Supplies		0	0	0	0
55401	Books, Pubs, & Subs		0	0	0	0
55501	Training & Registrations		0	0	0	0
55801	Bad Debt		0	0	0	0
55901	Depreciation OPERATING COSTS		5,770	<u>0</u> 5,950	21,905	21,905
56101	Land		0	0	0	0
56201	Buildings		0	0	0	0
56301	Improvements Other Than Buildings		0	0	0	0
56401	Machinery & Equipment		0	0	0	0
56501	Construction in Progress		0	0	0	0
56601	Books, Publications & Library Materials CAPITAL OUTLAY		0 0	0 0	0 0	0
57101	Principal		0	0	0	0
57201	Interest		0	0	0	0
57301	Other Debt Service Costs		0	0	0	0
	DEBT SERVICE		0	0	0	0
58101	Aids to Governmental Agencies		81,785	62,925	0	0
58201	Aids to Private Organizations		0	0	0	0
58301	Other Grants and Aids		0	0	0	0
	GRANTS AND AIDS		81,785	62,925	0	0
59101	Transfers		0	0	0	0
59801	Reserves		0	0	0	0
	NON-OPERATING COSTS		0	0	0	0
	TOTAL BUDGET	\$	87,555 \$	68,875 \$	77,900 \$	77,900
	RESOURCES					
	\$65 Court Cost	\$	87,555 \$	72,500 \$	82,000 \$	82,000
	Fund Balance	*	0	0	0	0
	Less: 5% Anticipated Receipts		0	(3,625)	(4,100)	(4,100)
	TOTAL REVENUES	\$	87,555 \$	68,875 \$	77,900 \$	77,900
	TO THE NEVEROLS	Ψ	<u>στ,σσσ</u> φ	υσ,στο φ	Ψ <u>υυε, τ τ</u>	11,900

DEPARTMENT: Judicial Services
DIVISION: COST CENTER: Other Article V Costs



Account	Title		Actual FY 14-15	Adopted FY 15-16	Proposed FY 16-17	Adopted FY 16-17
51101	Executive Salaries	\$	0 \$	0 \$	0 \$	0
51201	Regular Salaries & Wages		0	0	0	0
51301	Other Salaries & Wages		0	0	0	0
51401 51501	Overtime Special pay		0 0	0 0	0	0
52101	FICA Taxes		0	0	0	0
52201	Retirement Contributions		0	0	0	0
52301	Life & Health Insurance		0	0	0	0
52401	Workers' Compensation		0	0	0	0
52501	Unemployment Compensation		0	0	0	0
	PERSONNEL COSTS		0	0	0	0
53101	Professional Services		4,603	10,000	10,000	10,000
53201	Accounting & Auditing		0	0	0	0
53301	Court Reporter Services		0	0	0	0
53401 53501	Other Contractual Services		0 0	0	0	0
53601	Investigations Pension Benefits		0	0	0	0
54001	Travel & Per Diem		0	0	0	0
54101	Communications		0	0	0	0
54201	Postage & Freight		0	0	0	0
54301	Utility Services		0	0	0	0
54401	Rentals & Leases		0	0	0	0
54501	Insurance		0	0	0	0
54601	Repair & Maintenance Services		0	0	0	0
54701	Printing & Binding		0	0	0	0
54801	Promotional Activities		0	0	0	0
54901 54931	Other Current Charges & Obligations Host Ordinance		0 0	0	0	0
55101	Office Supplies		0	0	0	0
55201	Operating Supplies		0	0	0	0
55301	Road Materials & Supplies		0	Ő	0	0
55401	Books, Pubs, & Subs		0	0	0	0
55501	Training & Registrations		0	0	0	0
55801	Bad Debt		0	0	0	0
55901	Depreciation		0	0	0	0
	OPERATING COSTS		4,603	10,000	10,000	10,000
56101	Land		0	0	0	0
56201	Buildings		0	0	0	0
56301	Improvements Other Than Buildings		0	0	0	0
56401	Machinery & Equipment		0	0	0	0
56501 56601	Construction in Progress		0 0	0	0	0
30001	Books, Publications & Library Materials CAPITAL OUTLAY		0	0	0	0
57101	Principal		0	0	0	0
57201	Interest		0	0	0	0
57301	Other Debt Service Costs		0	0	0	0
0,001	DEBT SERVICE		0	0		0
58101	Aids to Governmental Agencies		0	0	0	0
58201	Aids to Private Organizations		0	0	0	0
58301	Other Grants and Aids		0	0	0	0
	GRANTS AND AIDS		0	0	0	0
59101	Transfers		745,750	855,000	893,000	893,000
59801	Reserves		0	0	0	0
	NON-OPERATING COSTS		745,750	855,000	893,000	893,000
	TOTAL BUDGET	\$	750,353 \$	865,000 \$	903,000 \$	903,000
	RESOURCES					
	Transfers from the General Fund	\$	0 \$	0 \$	0 \$	0
	\$30 Facility Fee Surcharge	Ψ	992,435	900,000	940,000	940,000
	Less: 5% Anticipated Receipts		0	(45,000)	(47,000)	(47,000)
	Fund Balance		(242,082)	10,000	10,000	10,000
	TOTAL REVENUES	\$	750,353 \$	865,000 \$	903,000 \$	903,000
	TO THE NEW COLO	Ψ	100,000 p	500,000 B	303,000 \$	303,000

FUND: Family Mediation Fund DEPARTMENT: Judicial Services
FUNCTION: County Court - Criminal DIVISION: Court Administration
ACTIVITY: Alternative Dispute Resolution COST CENTER: Family Mediation



Account	Title			FY 15-16	FY 16-17	FY 16-17
51101	Executive Salaries	\$	0 \$	0 \$	0 \$	0
51201	Regular Salaries & Wages	Ψ	0	0	0	0
51301	Other Salaries & Wages		0	0	0	0
51401	Overtime		0	0	0	0
51501	Special pay		0	0	0	0
52101	FICA Taxes		0	0	0	0
52201	Retirement Contributions		0	0	0	0
52301	Life & Health Insurance		0	0	0	0
				0	0	0
	Workers' Compensation		0			
52501	Unemployment Compensation PERSONNEL COSTS		0 0	0 0	0 0	0
53101	Professional Services		0	0	0	0
53201	Accounting & Auditing		0	0	0	0
53301	Court Reporter Services		0	0	0	0
53401	Other Contractual Services		3,150	10,000	10,000	10,000
53501	Investigations		0	0	0	0
53601	Pension Benefits		0	0	0	0
	Travel & Per Diem		193	1,500	1,500	1,500
54101	Communications		0	0	0	0
54201	Postage & Freight		0	0	0	0
	= =					
54301	Utility Services Rentals & Leases		0	0	0	0
54401			0	0	0	0
54501	Insurance		0	0	0	0
54601	Repair & Maintenance Services		0	0	0	0
	Printing & Binding		0	0	0	0
54801	Promotional Activities		0	0	0	0
54901	Other Current Charges & Obligations		0	0	0	0
54931	Host Ordinance		0	1,500	1,500	1,500
55101	Office Supplies		0	500	500	500
55201	Operating Supplies		0	200	200	200
55301	Road Materials & Supplies		0	0	0	0
55401	Books, Pubs, & Subs		0	200	200	200
55501	Training & Registrations		0	0	0	0
55801	Bad Debt		0	0	0	0
55901	Depreciation		0	0	0	0
	OPERATING COSTS		3,343	13,900	13,900	13,900
56101	Land		0	0	0	0
56201	Buildings		0	0	0	0
56301	Improvements Other Than Buildings		0	0	0	0
56401	Machinery & Equipment		0	0	0	0
	Construction in Progress		0	0	0	0
	Books, Publications & Library Materials		0	0	0	0
00001	CAPITAL OUTLAY		0	0	0	0
57101	Principal		0	0	0	0
57201	Interest		0	0	0	0
57301	Other Debt Service Costs		0	0	0	0
	DEBT SERVICE		0	0	0	0
58101	Aids to Governmental Agencies		0	0	0	0
58201	Aids to Private Organizations		0	0	0	0
	Other Grants and Aids		0		0	
58301	GRANTS AND AIDS	_	0 -	0 0		0
59101	Transfers		0	0	0	0
	Reserves					
59801			0 -	66,100	66,100	66,100
	NON-OPERATING COSTS		0	66,100	66,100	66,100
	TOTAL BUDGET	\$	3,343 \$	80,000 \$	80,000 \$	80,000
	RESOURCES					
	Family Mediation	\$	3,343 \$	80,000 \$	80,000 \$	80,000
	TOTAL REVENUES	\$	3,343 \$	80,000 \$	80,000 \$	80,000

DEPARTMENT: DIVISION:

Judicial Services Clerk's - Court Admininstration

FUND: Other Grants and Projects
FUNCTION: Circuit Court - Criminal
ACTIVITY: Drug Court - Circuit Criminal COST CENTER: Drug Court Treatment Emergency Fund



Account	Title	Actual FY 14-15		Adopted FY 15-16	Proposed FY 16-17	Adopted FY 16-17	
51101	Executive Salaries	\$	0 \$	0 \$	0 \$	0	
51201	Regular Salaries & Wages	Ψ	0	0	0	0	
51301	Other Salaries & Wages		0	0	0	0	
51401	Overtime		0	0	0	0	
51501	Special pay		0	0	0	0	
52101	FICA Taxes		0	0	0	0	
52201	Retirement Contributions		0	0	0	0	
52301	Life & Health Insurance		0	0	0	0	
52401	Workers' Compensation		0	0	0	0	
52501	Unemployment Compensation PERSONNEL COSTS	_	0 0	0 0	0 0	0	
53101	Professional Services		0	0	0	0	
53201	Accounting & Auditing		0	0	0	0	
53301	Court Reporter Services		0	0	0	0	
53401	Other Contractual Services		0	0	0	0	
53501	Investigations		0	0	0	0	
53601	Pension Benefits		0	0	0	0	
54001	Travel & Per Diem		218	3,000	3,000	3,000	
54101	Communications		29	100	100	100	
54201	Postage & Freight		62	200	200	200	
54301	Utility Services		0	0	0	0	
54401	Rentals & Leases		0	0	0	0	
54501	Insurance		0	0	0	0	
54601	Repair & Maintenance Services		0	400	400	400	
54701	Printing & Binding		0	100	100	100	
54801	Promotional Activities		0	0	0	0	
54901	Other Current Charges & Obligations		0	0	0	0	
54931	Host Ordinance		490	400	500	500	
55101	Office Supplies		355	300	400	400	
55201	Operating Supplies		0	1,000	1,000	1,000	
55301	Road Materials & Supplies		0	0	0	0	
55401	Books, Pubs, & Subs		0	1,000	800	800	
55501	Training & Registrations		0	500	500	500	
55801	Bad Debt		0	0	0	0	
55901	Depreciation OPERATING COSTS		<u>0</u> 1,154	7,000	7,000	7,000	
	OPERATING COSTS		1,154	7,000	7,000	7,000	
56101	Land		0	0	0	0	
56201	Buildings		0	0	0	0	
56301	Improvements Other Than Buildings		0	0	0	0	
56401	Machinery & Equipment		0	0	0	0	
56501	Construction in Progress		0	0	0	0	
56601	Books, Publications & Library Materials		0	0	0	0	
	CAPITAL OUTLAY		0	0	0	0	
57101	Principal		0	0	0	0	
57201	Interest		0	0	0	0	
57301	Other Debt Service Costs		0	0	0	0	
	DEBT SERVICE		0	0	0	0	
58101	Aids to Governmental Agencies		0	0	0	0	
58201	Aids to Private Organizations		0	0	0	0	
58301	Other Grants and Aids		3,083	6,000	6,000	6,000	
	GRANTS AND AIDS	_	3,083	6,000	6,000	6,000	
59101	Transfers		0	0	0	0	
59801	Reserves		0	0	0	0	
39001	NON-OPERATING COSTS	_				0	
	NON-OFERATING COSTS		U	U	O	0	
	TOTAL BUDGET	\$	4,237 \$	13,000 \$	13,000 \$	13,000	
	RESOURCES						
	Grant Revenues	\$	4,237 \$	13,000 \$	13,000 \$	13,000	
	TOTAL REVENUES	\$	4,237 \$	13,000 \$	13,000 \$	13,000	

FUND: Other Grants and Projects
FUNCTION: Circuit Court - Juvenile
ACTIVITY: Juvenile Drug Court

DEPARTMENT: Judicial Services
DIVISION: COURT Administration
COST CENTER: Drug Abuse Trust Fund



Account	_Title	Actual FY 14-15		Adopted FY 15-16	Proposed FY 16-17	Adopted FY 16-17
51101	Executive Salaries	\$	0 \$	0 \$	0 \$	0
51201	Regular Salaries & Wages		0	0	0	0
51301	Other Salaries & Wages		0	0	0	0
51401 51501	Overtime Special pay		0	0 0	0 0	0
52101	Special pay FICA Taxes		0	0	0	0
52201	Retirement Contributions		0	0	0	0
52301	Life & Health Insurance		0	0	0	0
52401	Workers' Compensation		0	0	0	0
52501	Unemployment Compensation		0	0	0	0
	PERSONNEL COSTS		0	0	0	0
53101	Professional Services		0	0	0	0
53201	Accounting & Auditing		0	0	0	0
53301	Court Reporter Services		0	100,000	0	104.000
53401 53501	Other Contractual Services		31,543 0	198,000 0	194,000 0	194,000 0
53601	Investigations Pension Benefits		0	0	0	0
54001	Travel & Per Diem		0	1,600	1,600	1,600
54101	Communications		2,640	3,800	3,600	3,600
54201	Postage & Freight		150	0	200	200
54301	Utility Services		0	0	0	0
54401	Rentals & Leases		0	0	0	0
54501	Insurance		0	0	0	0
54601	Repair & Maintenance Services		0	0	0	0
54701	Printing & Binding		0	200	200	200
54801	Promotional Activities		0	0	0	0
54901	Other Current Charges & Obligations		0	0	0	0
54931	Host Ordinance		0	1,400	1,400	1,400
55101	Office Supplies		0	0	0	0
55201	Operating Supplies		4,028	1,000	5,000	5,000
55301 55401	Road Materials & Supplies Books, Pubs, & Subs		0 0	0 500	0 500	0 500
55501	Training & Registrations		0	0	0	0
55801	Bad Debt		0	0	0	0
55901	Depreciation		0	0	0	0
00001	OPERATING COSTS		38,361	206,500	206,500	206,500
56101	Land		0	0	0	0
56201	Buildings		0	0	0	0
56301	Improvements Other Than Buildings		0	0	0	0
56401	Machinery & Equipment		0	0	0	0
56501	Construction in Progress		0	0	0	0
56601	Books, Pubs, & Subs		0	0	0	0
	CAPITAL OUTLAY		0	0	0	0
57101	Principal		0	0	0	0
57201	Interest		0	0	0	0
57301	Other Debt Service Costs		0	0	0	0
	DEBT SERVICE		0	0	0	0
58101	Aids to Governmental Agencies		0	0	0	0
58201	Aids to Private Organizations		0	0	0	0
58301	Other Grants and Aids		0	0	0	0
	GRANTS AND AIDS		0	0	0	0
59101	Transfers		0	0	0	0
59801	Reserves		0	0	0	0
	NON-OPERATING COSTS		0	0	0	0
	TOTAL BUDGET	\$	38,361 \$	206,500 \$	206,500 \$	206,500
	RESOURCES					
	Grant Revenues	\$	38,361 \$	206,500 \$	206,500 \$	206,500
	Grant Nevenues	Φ	эо,эот ф	۷٠٠,٥٠٠ \$	200,300 φ	200,000
	TOTAL REVENUES	\$	38,361 \$	206,500 \$	206,500 \$	206,500





DEPARTMENT: COURT ADMINISTRATION

FUNCTION: JUVENILE SERVICES/TEEN COURT

MISSION STATEMENT

The mission of the Teen Court Program is to provide a short term, cost effective, educational alternative to the court system for juveniles who have committed misdemeanor crimes, or traffic offenses.

PROGRAM DESCRIPTION

Teen Court is a "peer court" program for first time misdemeanor and traffic offenders. With the assistance of the Program Supervisor and student assistants, teen volunteer students conduct actual court hearings for juvenile offenders. The teen jury renders a sentence for each defendant based upon information presented in the hearing. Minimum sentencing guidelines require that each offender participate in Teen Court as a juror, perform community service work, pay restitution, and complete at least one other sanction (e.g., essay, apology letter, jail tour, educational or civic project). Referrals for this diversion program are accepted from the Department of Juvenile Justice, State Attorney, School Resource Officers, and Traffic Court Clerk.

Participants are supervised by the Teen Court Program Supervisor and student assistant(s) who monitor deadlines and sanctions; arrange community service work, schedule jail tours, document and report progress, etc. Juveniles and their families are assessed for mental health and/or substance abuse concerns and may be required to participate in counseling services.

Once a child is sentenced by the teen jury, it is his/her responsibility to cooperate and complete all requirements within a specified period of time. If the child performs all of the requirements completely and in a timely manner, the case will be dismissed (i.e., no petition will be filed by the state attorney/no fine, or DMV notification will be invoked by the clerk of traffic court). If the child does not cooperate or complete his/her sentence, the referral agency will be notified to pursue formal prosecution channels.

Teen Court provides a unique opportunity for offenders and student volunteers to experience the inner workings of the courtroom and master the trial process. Defendants have the opportunity to avoid a juvenile record and gain exposure to positive youth in the community as well as conscientious adult role models, including attorneys and judges. These educational and character building activities are intended to educate the youth about the consequences of crime and delinquency, and interest them in more productive, community minded activities.

GOALS & OBJECTIVES - AT RECOMMENDED FUNDING LEVEL

Establish Program Need and Standards

- (1) To provide services to 350 first-time criminal offenders and 100 traffic offenders in Escambia County during the four quarters.
- (2) To have 90% of the participants complete the program successfully and avoid court prosecution.
- (3) To ensure that 90% of the defendants complete the program in less than 6 months.
- (4) To educate defendants about laws and consequences and deter them from future crime.
- (5) To incorporate community restorative activities through community service projects and activities.
- (6) To promote positive activities through volunteering and an opportunity for a scholarship at Pensacola State College. (The Teen Court Scholarship fund raises money through donations and a \$3.00 program fee for anyone who pleads guilty or nolo contendere, or who is convicted of a violation of criminal law or Municipal/County Ordinance.



DEPARTMENT: COURT ADMINISTRATION

FUNCTION: JUVENILE SERVICES/TEEN COURT

Measure Outcome of Participants

- (1) To report a recidivism rate of less than 30% by end of third quarter.
- (2) To survey at least 25% of participating youth and their parents regarding the effectiveness of the program and what they have learned and report by end of third quarter.
- (3) To have at least 5% of the defendants become regular Teen Court volunteers and review statistics at end of fourth quarter.

Staff Training

- (1) To continue with regular meetings with supervisor and staff for training on new laws, resources, and other matters relevant to the program.
- (2) To require a minimum of 16 hours of professional training per year per employee related to Florida Statutes Chapter 985 and treatment of delinquency.
- (3) To participate in training opportunities related to practical use of restorative justice measures in Teen Court.

Volunteer Training and Activities

- (1) To utilize videotaping, mock trials and shadowing to train volunteers.
- (2) To arrange educational programs for the teens with various private and public agencies from the legal profession.

SIGNIFICANT CHANGES FOR 2016-2017

No significant changes are anticipated for FY 16/17.

	STAFFING ALLOCATION						
Position Classification	Pay	2014-15	2015-16	2016-17			
	<u>Grade</u>	Authorized	Authorized	Adopted			
Program Coordinator	U/C	1	1	1			
Student Assistant	U/C	2	1	1			
TOTAL		3					

FUND: Article V/Fines & Forfeitures
FUNCTION: Circuit Court - Juvenile
ACTIVITY: Other Court - Juvenile

DEPARTMENT: Judicial Services
DIVISION: Court Administration

COST CENTER: Juvenile Programs - Teen Court



Account	Title	Actual FY 14-15		Adopted FY 15-16	Proposed FY 16-17	Adopted FY 16-17
51101	Executive Salaries	\$	0 \$	0 \$	0 \$	0
51201	Regular Salaries & Wages	·	44,555	45,737	45,737	45,737
51301	Other Salaries & Wages		0	0	0	0
51401	Overtime		0	0	0	0
51501	Special pay		0	0	0	0
52101	FICA Taxes		3,279	3,499	3,499	3,499
52201	Retirement Contributions		2,312	2,279	2,360	2,360
52301	Life & Health Insurance		10,389	9,000	9,000	9,000
52401 52501	Workers' Compensation Unemployment Compensation		119 0	115 0	115 0	115 0
32301	PERSONNEL COSTS		60,654	60,630	60,711	60,711
53101	Professional Services		0	20	7	7
53201	Accounting & Auditing		0	0	0	0
53301	Court Reporter Services		0	0	0	0
53401	Other Contractual Services		4,752	6,000	6,000	6,000
53501	Investigations		0	0	0	0
53601	Pension Benefits		0	0	0	0
54001	Travel & Per Diem		0	150	150	150
54101	Communications		1,561	1,500	1,600	1,600
54201	Postage & Freight		0	0	300	300
54301	Utility Services		0	0	0	0
54401	Rentals & Leases		0	0	0	0
54501 54601	Insurance		476	0 650	0 650	0 650
54701	Repair & Maintenance Services Printing & Binding		0	0	0	0
54801	Promotional Activities		0	0	0	0
54901	Other Current Charges & Obligations		0	0	0	0
54931	Host Ordinance		0	0	0	0
55101	Office Supplies		845	600	500	500
55201	Operating Supplies		0	100	200	200
55301	Road Materials & Supplies		0	0	0	0
55401	Books, Pubs, & Subs		0	0	0	0
55501	Training & Registrations		0	0	0	0
55801	Bad Debt		0	0	0	0
55901	Depreciation		0	0	0	0
	OPERATING COSTS		7,634	9,020	9,407	9,407
56101	Land		0	0	0	0
56201	Buildings		0	0	0	0
56301	Improvements Other Than Buildings		0	0	0	0
56401 56501	Machinery & Equipment Construction in Progress		0	0 0	0	0
56601	Books, Publications & Library Materials		0	0	0	0
30001	CAPITAL OUTLAY		0	0	0	0
57101	Principal		0	0	0	0
57201	Interest		0	0	0	0
57301	Other Debt Service Costs		0	0	0	0
	DEBT SERVICE		0	0	0	0
58101	Aids to Governmental Agencies		0	0	0	0
58201	Aids to Private Organizations		0	0	0	0
58301	Other Grants and Aids		0	0	0	0
	GRANTS AND AIDS		0	0	0	0
59101	Transfers		0	0	0	0
59801	Reserves		0	276,600	288,007	288,007
	NON-OPERATING COSTS		0	276,600	288,007	288,007
	TOTAL BUDGET	\$	68,288 \$	346,250 \$	358,125 \$	358,125
	DESCHIBLES					
	RESOURCES					
	\$3 Court Cost	\$	96,588 \$	75,000 \$	87,500 \$	87,500
	Fund Balance		(28,300)	275,000	275,000	275,000
	Less: 5% Anticipated Receipts		0	(3,750)	(4,375)	(4,375)
	TOTAL REVENUES	\$	68,288 \$	346,250 \$	358,125 \$	358,125
		-				





PROPRIETARY FUNDS

Enterprise Funds

These funds account for operations that are financed and operated in the manner of a private business. The intent is that the cost of providing goods or services to the general public should be recovered or financed through user charges. Escambia County utilizes four enterprise funds and one internal service fund.

Solid Waste Fund

Accounts for the provision of Solid Waste and Code Enforcement services to the residents of Escambia County, Florida. All activities necessary to provide such services are accounted for in this fund, including administration, operations, maintenance and billing and collection.

Inspections Fund

Accounts for the provision of building inspection services to the residents of Escambia County. All activities necessary to provide such services are accounted for in this fund.

Emergency Services Fund

Accounts for the cost of ambulance and advance life support units of Escambia County. All activities necessary to provide such services are accounted for in this fund with the exception of ambulance replacements. Vehicle replacement costs are reflected in the Local Option Sales Tax fund.

Civic Center Fund

Accounts for the construction, operations and renewal and replacement of the Pensacola Civic Center. All activities necessary to provide such services are accounted for in this fund.

Internal Service Fund

This fund accounts for the financing of goods or services provided by one governmental department to other departments or agencies on a cost reimbursement basis.

Internal Self-Insurance Fund

Accounts for interfund charges for property/casualty insurance, the workers' compensation program, health and life insurance, the fuel distribution program and to cover current costs and future reserves.





OPERATIONS AND WORKING CAPITAL SUMMARY FISCAL YEAR 2016-2017 FUND 401 - SOLID WASTE

	Actual FY 12-13	Actual FY 13-14	Actual FY 14-15	Adopted FY 15-16	Adopted FY 16-17
OPERATING REVENUES					
Charges for Services	\$11,998,108	\$13,617,833	\$13,484,802	\$10,596,625	\$13,494,817
Miscellaneous Revenue	0	0	0	0	0
Total Operating Revenue	11,998,108	13,617,833	13,484,802	10,596,625	13,494,817
OPERATING EXPENSES					
Personal Costs	2,284,955	2,656,447	3,777,035	2,825,795	2,850,846
Operating Costs	4,952,961	4,435,074	4,380,703	5,624,426	5,629,891
Depreciation	2,805,103	2,823,991	3,006,570	2,930,000	3,250,000
Total Operating Expenses	10,043,019	9,915,512	11,164,307	11,380,221	11,730,737
Net Operating Income	1,955,089	3,702,321	2,320,495	(783,596)	1,764,080
NONOPERATING REVENUES/EXPENSES					
Interest Income	27,078	86,093	208,625	136,000	145,000
Franchise Fees	0	0	0	0	0
Gain/(Loss) on Investments					
Interest Expense	(5,142)	(3,310)	(2,493)	0	0
Grant Revenue	(-, ,	(-,,	())		
Miscellaneous	49,910	433,466	26,565	0	0
Aids to Private Org	.0,0.0	.00,.00	20,000	· ·	· ·
Gain/(Loss) on Sale of Property	60,590	0	124,214	0	0
Total Non-Operating Revenue/(Expenses)	132,436	516,250	356,911	136,000	145,000
Net Income/(Loss) before Transfers	2,087,524	4,218,571	2,677,406	(647,596)	1,909,080
Transfers Out Transfers In	(312,043)	(313,114)	(337,805)	(350,566)	(353,201)
Net Income/(Loss)	1,775,481	3,905,457	2,339,601	(998,162)	1,555,879
Beginning Retained Earnings	38,070,292	39,845,773	43,751,230		
Contributed Capital	0		0		
Ending Retained Earnings	39,845,773	43,751,230	46,090,831		
Current Assets	15,353,665	20,177,624	24,409,308.18		
Current Liabilities	795,839	719,066	571,136.13		
Norking Capital	14,557,826	19,458,558	23,838,172		
Beginning Working Capital add: Depreciation Loan Proceeds Contributed Capital				5,560,974 2,930,000	2,658,716 3,250,000
ess: Principal Payments Acquisition of Fixed Assets				829,012 6,663,800	0 6,434,100
Less Reserves				0	1,030,495
Ending Working Capital	\$14,557,826	\$19,458,558	\$23,838,172	\$0	\$0
MEMORANDUM ONLY					
Capital Purchases	\$5,071,436	\$1,724,363	\$1,840,015	\$6,663,800	\$6,434,100
Principal Payments	\$0	\$0	\$0	\$829,012	\$0
· ·····s.par · aymono	Ψ	ΨΟ	ΨΟ	Ψ020,012	ΨΟ



OPERATIONS AND WORKING CAPITAL SUMMARY FISCAL YEAR 2016-2017 FUND 408 - EMS FUND

	Actual FY 12-13	Actual FY 13-14	Actual FY 14-15	Adopted FY 15-16	Adopted FY 16-17
OPERATING REVENUES					
Charges for Services	\$11,289,091	\$11,945,507	\$11,813,646	\$15,791,246	\$16,984,973
Miscellaneous Revenue	178,545	410,887	206,556	108,000	103,000
Total Operating Revenue	11,467,635	12,356,395	12,020,203	15,899,246	17,087,973
OPERATING EXPENSES					
Personal Costs	7,021,598	7,701,123	14,273,066	9,154,128	9,338,263
Operating Costs	2,018,280	2,193,901	2,487,042	8,603,500	8,818,169
Depreciation	870,823	900,603	923,795	900,603	923,795
Total Operating Expenses	9,910,701	10,795,626	17,683,903	18,658,231	19,080,227
Net Operating Income	1,556,934	1,560,768	(5,663,701)	(2,758,985)	(1,992,254)
NONOPERATING REVENUES/EXPENSES					
Interest Income	22,311	74,828	147,328	0	0
Gain/(Loss) on Investments	,	,	,		
Interest Expense					
Miscellaneous	0		654,297	0	0
Gain/(Loss) on Sale of Property	(1,517)	(143,205)	5,026	0	0
Total Non-Operating Revenue/(Expenses)	20,794	(68,377)	806,651	0	0
Net Income/(Loss) before Transfers	1,577,728	1,492,391	(4,857,050)	(2,758,985)	(1,992,254)
Transfers Out Transfers In	(180,971)	(224,214)	(246,756)	(252,442)	(333,510)
Net Income/(Loss)	1,396,757	1,268,177	(5,103,806)	(3,011,427)	(2,325,764)
Beginning Retained Earnings	11,278,927	14,193,235	15,555,891		
Contributed Capital	1,517,551	94,479	654,297		
Ending Retained Earnings	14,193,235	15,555,891	11,106,381		
Current Assets	16,693,636	17,844,781	19,048,479		
Current Liabilities	340,626	376,197	461,087		
Working Capital	16,353,010	17,468,585	18,587,392		
Beginning Working Capital				2,110,824	1,466,969
add: Depreciation				900,603	923,795
Loan Proceeds				,	,
Contributed Capital					
Jose: Principal Payments				0	0
less: Principal Payments Acquisition of Fixed Assets				0	65,000
Less Reserves				0	0
Ending Working Capital	\$16,353,010	\$17,468,585	\$18,587,392	\$0	\$0
MEMORANDUM ONLY					
Capital Purchases Principal Payments	\$235,271	\$1,166,997	\$208,469	\$0	\$65,000



OPERATIONS AND WORKING CAPITAL SUMMARY FISCAL YEAR 2016-2017 FUND 406 - INSPECTIONS FUND

	Actual FY 12-13	Actual FY 13-14	Actual FY 14-15	Adopted FY 15-16	Adopted FY 16-17
OPERATING REVENUES					
Licenses and Permit Fees	\$1,921,903	\$2,131,241	\$2,068,874	\$2,033,000	\$2,099,250
Charges for Services	2,545	5,627	6,288	2,500	114,000
Fines and Fofeitures	20,930	25,008	59,237	18,700	20,500
Miscellaneous Revenue	153,492	145,869	145,532	14,200	23,000
Total Operating Revenue	2,098,870	2,307,745	2,279,931	2,068,400	2,256,750
OPERATING EXPENSES					
Personal Costs	1,551,790	1,705,234	2,545,657	1,978,602	1,957,797
Operating Costs	314,747	351,932	419,082	480,939	507,256
Depreciation	9,540	12,045	14,145	12,044	12,044
Total Operating Expenses	1,876,077	2,069,211	2,978,884	2,471,585	2,477,097
Net Operating Income	222,792	238,534	(698,953)	(403,185)	(220,347)
NONOPERATING REVENUES/EXPENSES					
	2 220	44.404	20.205	20,000	10.000
Interest Income	2,220	14,181	28,285	20,000	18,000
Gain/(Loss) on Investments					
Interest Expense	0.545	7044			
Miscellaneous	8,545	7,214	_		
Gain/(Loss) on Sale of Property			0		
Total Non-Operating Revenue/(Expenses)	10,765	21,395	28,285	20,000	18,000
Net Income/(Loss) before Transfers	233,557	259,929	(670,668)	(383,185)	(202,347)
Transfers Out	0	0	0	0	0
Transfers In					
Net Income/(Loss)	233,557	259,929	(670,668)	(383,185)	(202,347)
Beginning Retained Earnings	1,735,112	1,977,214	2,244,357		
Contributed Capital	8,545	7,214	0		
Ending Retained Earnings	1,977,214	2,244,357	1,573,689		
Current Assets	2,715,578	2,973,448	3,142,712		
Current Liabilities	365,481	363,324	479,516		
Working Capital	2,350,097	2,610,125	2,663,197		
Beginning Working Capital				371,141	190,303
• • • •					12,044
add: Depreciation				12,044	12,044
Loan Proceeds Contributed Capital					
less: Principal Payments Acquisition of Fixed Assets				0	0
Less Reserves				0	0
Ending Working Capital	\$2,350,097	\$2,610,125	\$2,663,197	\$0	\$0
MEMORANDUM ONLY					
Capital Purchases	\$5,580	\$0	\$0	\$0	\$0



OPERATIONS AND WORKING CAPITAL SUMMARY FISCAL YEAR 2016-2017 FUND 409 - CIVIC CENTER FUND

	Actual FY 12-13	Actual FY 13-14	Actual FY 14-15	Adopted FY 15-16	Adopted FY 16-17
OPERATING REVENUES					
Charges for Services	\$3,904,667	\$4,558,230	\$4,380,693	\$4,244,555	\$4,933,969
Miscellaneous Revenue	32,949	5,495	54,094	5,711	10,000
Total Operating Revenue	3,937,616	4,563,726	4,434,787	4,250,266	4,943,969
OPERATING EXPENSES					
Personal Costs	0	0	0	0	0
Operating Costs	5,708,021	5,725,509	5,883,627	5,579,946	6,273,649
Depreciation	874,536	834,606	800,808	1,310,000	1,310,000
Total Operating Expenses	6,582,557	6,560,115	6,684,435	6,889,946	7,583,649
Net Operating Income	(2,644,941)	(1,996,390)	(2,249,648)	(2,639,680)	(2,639,680)
NONOPERATING REVENUES/EXPENSES					
Interest Income	1,613	2,300	2,215	0	0
Gain/(Loss) on Investments					
Interest Expense	0	0	0	0	0
Miscellaneous			80,909		
Gain/(Loss) on Sale of Property	0	0	(267)	0	0
Total Non-Operating Revenue/(Expenses)	1,613	2,300	82,857	0	0
Net Income/(Loss) before Transfers	(2,643,328)	(1,994,090)	(2,166,791)	(2,639,680)	(2,639,680)
Transfers Out	0	0	0	0	0
Transfers In	1,400,000	1,300,000	1,300,000	1,300,000	1,300,000
Net Income/(Loss)	(1,243,328)	(694,090)	(866,791)	(1,339,680)	(1,339,680)
Beginning Retained Earnings	(5,778,582)	(6,992,231)	(7,656,641)		
Contributed Capital	29,680	29,680	80,909		
Ending Retained Earnings	(6,992,231)	(7,656,641)	(8,442,523)		
Current Assets	1,385,469	1,968,150	1,466,479		
Current Liabilities	791,620	1,264,898	560,188		
Working Capital	593,848	703,252	906,291		
Beginning Working Capital				0	0
add: Depreciation				1,310,000	1,310,000
Loan Proceeds					
Contributed Capital				29,680	29,680
less: Principal Payments Acquisition of Fixed Assets				0 0	0 0
Less Reserves				0	0
Ending Working Capital	\$593,848	\$703,252	\$906,291	\$0	\$0
MEMORANDUM ONLY					
MEMORANDUM ONLY	60	60	¢27.04.4	60	# 0
Capital Purchases Principal Payments	\$0 \$0	\$0 \$0	\$37,914 \$0	\$0 \$0	\$0 \$0
i iliopai rayilicilis	ΦU	Φυ	Φυ	φυ	ΦО



OPERATIONS AND WORKING CAPITAL SUMMARY FISCAL YEAR 2016-2017 FUND 501* - SELF-INSURANCE FUND

	Actual FY 12-13	Actual FY 13-14	Actual FY 14-15	Adopted FY 15-16	Adopted FY 16-17
OPERATING REVENUES					
Charges for Services**	\$24,804,975	\$31,800,512	\$31,560,113	\$36,897,489	\$37,604,662
Miscellaneous Revenue	0	0	0	0	0
Total Operating Revenue	24,804,975	31,800,512	31,560,113	36,897,489	37,604,662
OPERATING EXPENSES					
Personal Costs	1,491,883	769,516	1,214,007	925,603	1,101,223
Operating Costs	28,234,695	43,883,628	43,007,342	36,072,884	36,613,939
Depreciation	78,854	81,542	85,721	81,542	85,721
Total Operating Expenses	29,805,432	44,734,685	44,307,070	37,080,029	37,800,883
Net Operating Income	(5,000,457)	(12,934,173)	(12,746,957)	(182,540)	(196,221)
NONOPERATING REVENUES/EXPENSES					
Interest Income	29,243	64,076	155,750	100,998	110,500
Gain/(Loss) on Investments					
Interest Expense					
Miscellaneous	2,820,181	11,744,820	15,548,778		
Gain/(Loss) on Sale of Property	-		(63)		
Total Non-Operating Revenue/(Expenses)	2,849,425	11,808,896	15,704,466	100,998	110,500
Net Income/(Loss) before Transfers	(2,151,033)	(1,125,277)	2,957,509	(81,542)	(85,721)
Transfers Out Transfers In	(1,028,436)				
Net Income/(Loss)	(3,179,469)	(1,125,277)	2,957,509	(81,542)	(85,721)
Beginning Retained Earnings	13,435,735	10,258,212	9,134,638		
Capital Contributions	1,946	1,703	1,030		
Ending Retained Earnings	10,258,212	9,134,638	12,093,177		
Current Assets	16,948,631	18,852,891	21,664,728		
Current Liabilities	4,199,985	7,452,493	4,265,015		
Working Capital	12,748,646	11,400,398	17,399,713		
Beginning Working Capital				0	0
add: Depreciation				81,542	85,721
Loan Proceeds				01,012	00,721
Contributed Capital					
less: Principal Payments				0	0
Acquisition of Fixed Assets				0	0
Less Reserves				0	0
Ending Working Capital	\$12,748,646	\$11,400,398	\$17,399,713	\$0	\$0
MEMORANDUM ONLY					
Capital Purchases	\$3,000	\$0	\$2,117,408	\$0	\$0
Principal Payments					





Description of County Debt

Escambia County has no outstanding General Obligation Debt pledged against its Ad Valorem Taxes. All outstanding bond issues are pledged against specific non-ad valorem revenues restricted to the repayment of debt service for specific bond issues. There is no locally imposed limit on the issuance of debt by the Board of County Commissioners pledged against non-ad valorem revenues.

2002 Sales Tax Refunding Revenue Bonds

\$89,730,000 in bonds were issued September 1, 2002 to refund the County's outstanding 1993 Sales Tax Revenue Refunding Bonds and to fund certain capital projects in the County. These bonds bear interest rates from 2.0% to 5.25% with the last maturity being October 1, 2033. Revenues are provided from the County's Half-Cent Sales Tax.

2002 Tourist Development Refunding Revenue Bonds

\$16,885,000 in bonds were issued October 1, 2002 to refund the County's outstanding 1992 Tourist Development Revenue Bonds and the County's outstanding promissory note payable to the Florida Local Government Finance Commission, to fund certain beach nourishment projects on Santa Rosa Island and to fund certain capital projects at the Pensacola Civic Center. These bonds bear interest rates from 2.0% to 5.0% with the last maturity being October 1, 2019. Revenues are provided from the toll on the Bob Sikes Toll Bridge, portions of the County's Tourist Development Tax (TDT) and lease fees paid to the Santa Rosa Island Authority. A partial Bond defeasement for 2012 will free the TDT payment until 2017.

2002 Capital Improvement Revenue Bonds

\$22,305,000 in bonds were issued on November 15, 2002 to fund capital projects on Santa Rosa Island. These bonds bear interest rates between 2.75% and 5.25% with the last maturity being October 1, 2031. Revenues are provided from the toll on the Bob Sikes Toll Bridge.

Gulf Breeze Loan Pool 1997

\$10 million in loan proceeds were drawn during 1997, 1998 and 1999 to fund capital projects. This loan carries a variable rate based on the PSA plus .35%. The County's Electric Franchise Fee is pledged as a guarantee to repay the loan. This loan has been satisfied.

Gulf Breeze Loan Pool 1998

\$20 million in loan proceeds were drawn during 1998 and 1999 to fund capital projects. This loan carries a variable rate based on the PSA plus .34% with the last maturity 02/01/07. Revenues are provided from the County's Local Option Sales Tax. This loan has been satisfied.

Gulf Breeze Loan Pool 1999

\$30 million in loan proceeds were received in 1999 to fund capital projects. This loan carries interest rates from 4.1% to 4.8% with the last maturity 05/01/07. Revenues are provided from the County's Local Option Sales Tax. This loan has been satisfied.

Gulf Breeze Loan Pool 2003

\$3 million in loan proceeds in 2003 to construct a new work release center. This loan carries a variable interest rate based on the PSA plus .34%. Work Release fees paid by the participants of the program will repay the loan. This loan has been satisfied.





DEBT SERVICE AND BOND REDEMPTION

PROGRAM SUMMARY									
Bond Issue	Amount Issued	FY 15/16 Balance	FY 16/17 Principal Payments	FY 16/17 Ending Balance					
Sales Tax Revenue, Series 2002	\$89,730,000	\$68,930,000	\$2,895,000	\$66,035,000					
Tourist Development Revenue, Series 2002	\$16,885,000	\$4,967,000	\$1,213,000	\$3,754,000					
Capital Improvement Revenue, Series 2002	\$22,305,000	\$16,460,000	\$810,000	\$15,650,000					
Total	\$128,920,000	\$90,357,000	\$4,918,000	\$85,439,000					

	DT	RA	TI	\sim	c
υE	DІ	RA		u	J

Direct Debt	FY 12/13	FY 13/14	FY 14/15	FY 15/16	FY 16/17
Direct Debt	103,245,000	98,370,000	93,230,000	90,357,000	85,439,000
Pop	297,619	299,511	301,120	303,907	306,944
Per Capita	347	328	310	297	278

^{*} All Gulf Breeze Loan Pool Bond Series Debt Service has been satisfied.



ESCAMBIA COUNTY, FLORIDA, CAPITAL IMPROVEMENT REVENUE BONDS, \$22,305,000

PURPOSE: To provide moneys to 1). Finance costs of acquiring, constructing and equipping certain capital improvements on Santa Rosa Island including (i) constructing certain road improvements to Via de Luna Drive and Fort Pickens Road, (ii) constructing a water reclamation and reuse system (iii) making certain improvements to stormwater management system (iv) burying existing above-ground utilities, and (v) making certain landscape improvements 2). To pay a portion of the costs of issuance of the bonds including costs of municipal bond insurance and a debt service reserve fund insurance policy.

SECURITY: The Bonds are payable solely from and secured by an irrevocable lien upon and pledge of 1). The Net Revenues derived from the Tolls and other income from the Bob Sikes Toll Bridge, 2). Lease fees paid to the Santa Rosa Island Authority.

DEBT COVERAGE: The debt coverage test using Bob Sikes toll Bridge Revenues and Santa Rosa Island Authority Lease Fees equals 4.50 times the Maximum Bond Service Requirement for all debt.

RATINGS:

Moody's - Aaa Standard & Poor's - AAA Fitch - AAA Insurer - MBIA Insurance Corporation

DEBT SERVICE SCHEDULE: (as of 9/30/16)

Year	% Interest	Principal	Interest	Total P & I	Remaining Principal
04/01/16		•	255,953	255,953	16,460,000
10/01/16		810,000	255,953	1,065,953	15,650,000
04/01/17			243,358	243,358	15,650,000
10/01/17		835,000	243,358	1,078,358	14,815,000
04/01/18			230,373	230,373	14,815,000
10/01/18		860,000	230,373	1,090,373	13,955,000
04/01/19			217,000	217,000	13,955,000
10/01/19		885,000	217,000	1,102,000	13,070,000
04/01/20			203,239	203,239	13,070,000
10/01/20		915,000	203,239	1,118,239	12,155,000
04/01/21			189,010	189,010	12,155,000
10/01/21		945,000	189,010	1,134,010	11,210,000
04/01/22			174,316	174,316	11,210,000
10/01/22		975,000	174,316	1,149,316	10,235,000
04/01/23			159,154	159,154	10,235,000
10/01/23		1,005,000	159,154	1,164,154	9,230,000
04/01/24			143,527	143,527	9,230,000
10/01/24		1,030,000	143,527	1,173,527	8,200,000



ESCAMBIA COUNTY, FLORIDA, CAPITAL IMPROVEMENT REVENUE BONDS, \$22,305,000 (Continued)

				Total	Remaining
Year	% Interest	Principal	Interest	P & I	Principal
04/01/25			127,510	127,510	8,200,000
10/01/25		1,065,000	127,510	1,192,510	7,135,000
04/01/26			110,949	110,949	7,135,000
10/01/26		1,100,000	110,949	1,210,949	6,035,000
04/01/27			93,844	93,844	6,035,000
10/01/27		1,135,000	93,844	1,228,844	4,900,000
04/01/28			76,195	76,195	4,900,000
10/01/28		1,170,000	76,195	1,246,195	3,730,000
04/01/29			58,002	58,002	3,730,000
10/01/29		1,205,000	58,002	1,263,002	2,525,000
04/01/30			39,264	39,264	2,525,000
10/01/30		1,245,000	39,264	1,284,264	1,280,000
04/01/31			19,904	19,904	1,280,000
10/01/31		1,280,000	19,904	1,299,904	0



ESCAMBIA COUNTY, FLORIDA, SALES TAX REVENUE BONDS, SERIES 2002, \$89,730,000

PURPOSE: To provide funds to 1) finance the costs of a current refunding of all of the County's Sales Tax Revenue Refunding Bonds, Series 1993 and, 2) finance the cost of certain capital improvement projects of the County pursuant to plans and specifications on file with the County and, 3) pay a portion of the costs of issuance of the 2002 bonds, including the costs of financial guaranty insurance and a reserve account insurance policy.

SECURITY: The Bonds are limited and special obligations of the County payable solely from receipts received from the proceeds of the local government half-cent sales tax as defined and described in and distributed to the County by the State, under Part VI, Chapter 218, Florida Statutes.

DEBT COVERAGE: The debt coverage test using the Local Government Half-Cent Sales Tax Revenues for Additional Parity Bonds equals 3.58 times the Maximum Bond Service Requirement for all debt.

RATINGS:

Moody's - Aaa Standard & Poor's - AAA Insurer - Ambac Assuance

DEBT SERVICE SCHEDULE: (as of 9/30/16)

				Total	Remaining
Year	% Interest	Principal	Interest	P & I	Principal
10/01/16		2,780,000	2,964,354	5,744,354	68,930,000
10/01/17		2,895,000	2,849,064	5,744,064	66,035,000
10/01/18		3,020,000	2,728,612	5,748,612	63,015,000
10/01/19		3,140,000	2,602,693	5,742,693	59,875,000
10/01/20		3,270,000	2,475,375	5,745,375	56,605,000
10/01/21		3,400,000	2,342,527	5,742,527	53,205,000
10/01/22		3,540,000	2,204,052	5,744,052	49,665,000
10/01/23		3,685,000	2,061,310	5,746,310	45,980,000
10/01/24		3,830,000	1,915,509	5,745,509	42,150,000
10/01/25		3,980,000	1,763,751	5,743,751	38,170,000
10/01/26		4,140,000	1,605,712	5,745,712	34,030,000
10/01/27		4,305,000	1,441,088	5,746,088	29,725,000
10/01/28		4,475,000	1,269,640	5,744,640	25,250,000
10/01/29		4,650,000	1,091,046	5,741,046	20,600,000
10/01/30		4,840,000	905,154	5,745,154	15,760,000
10/01/31		5,035,000	711,336	5,746,336	10,725,000
10/01/32		5,240,000	509,438	5,749,438	5,485,000
10/01/33		5,485,000	260,538	5,745,538	0



ESCAMBIA COUNTY, FLORIDA, TOURIST DEVELOPMENT REFUNDING REVENUE BONDS, SERIES 2002, \$16,885,000

PURPOSE: To 1) finance the costs of refunding all of the County's Tourist Development Revenue Bonds, Series 2002; 2) finance the costs of refunding the County's outstanding promissory note payable to the Florida Local Government Finance Commission 3), to finance the costs of acquiring, constructing and equipping of certain capital improvements pursuant plans and specifications on file with the County and, 4) to pay a portion of the costs of issuance including the costs of municipal bond insurance and a debt service reserve fund insurance policy.

SECURITY: The Bonds are payable solely from 1) the Tourist Development Tax levied and collected by the County.

DEBT COVERAGE: The debt coverage test using the Tourist Development Tax Revenues for Additional Parity Bonds equals 2.03 times the Maximum Bond Service Requirement for all debt.

RATINGS:

Moody's - Aaa Standard & Poor's - AAA Fitch - AAA Insurer - MBIA Insurance Corporation

DEBT SERVICE SCHEDULE: (as of 9/30/16)

			Total	Remaining
Year	Principal	Interest	P & I	Principal
04/01/16		39,711	39,711	4,967,000
10/01/16	1,213,000	39,711	1,252,711	3,754,000
04/01/17		30,013	30,013	3,754,000
10/01/17	1,235,000	30,013	1,265,013	2,519,000
04/01/18		20,139	20,139	2,519,000
10/01/18	1,249,000	20,139	1,269,139	1,270,000
04/01/19		10,154	10,154	1,270,000
10/01/19	1,270,000	10,154	1,280,154	0





PURPOSE OF THE CAPITAL IMPROVEMENT PROGRAM

The Capital Improvements Program (CIP) provides a planned and programmed approach to utilizing the County's financial resources in the most responsive and efficient manner to meet its service and facility needs. The CIP serves as a "blueprint" for the future of the community. It is a dynamic tool, not a static accounting document. Development of the CIP requires the integration of financial, engineering, and planning functions. The CIP is developed to achieve the following results:

- Consolidating and coordinating all department requests with the goal of reducing unnecessary delays and coordinating the individual improvement programs of the departments;
- Establishing a system of procedures and priorities by which each proposal can be evaluated in terms of public need, the comprehensive planning of the area, the inter-relationship of projects, and cost requirements;
- Scheduling capital projects over an extended period so that the most efficient financial plan for the CIP can be achieved;
- Relating needed projects to existing and projected fiscal capacity; and
- Providing that public facilities and services meet or exceed the standards established in the Capital Improvements Element (CIE) required by Florida Statutes 163.3177 and are available when needed for development, or that development orders and permits are conditioned on the availability of these public facilities and services necessary to serve the proposed development. Not later than one year after its due date established by the state land planning agency's rule for submission of local comprehensive plans pursuant to F.S. 163.3167(2)k a local government shall not issue a development order or permit which results in a reduction in the level of service for the affected public facilities below the level of services provided in the comprehensive plan of the local government.

Capital Expenditures Defined: Expenditures which result in the acquisition of, or addition to, general fixed assets, with a value of more than one thousand dollars, and a useful life of more than one year. Additionally, capital purchases of major equipment items which are not permanently attached to a public facility. This would include the replacement or addition of major motorized and other equipment.

The CIP establishes the proper interface with the Capital Improvements Element as required by the County's Comprehensive Plan, adopted on October 20, 1993, which states:

The County shall formalize a process for the update and refinement of multi-year projections of fiscal resources such that a financially feasible schedule of capital improvements is maintained.

Adoption of annual budgets included a specific capital budget which implemented adequate funding sources and which was consistent with the CIE.

The CIP shall embody and be consistent with the following:

- The maintenance of existing infrastructure, including renewal/replacement of worn-out facilities, shall be specifically projected and funding identified;
- Debt obligations shall be specifically identified and projected to ensure compliance with debt covenants, including coverage requirements;



- A debt management strategy and set of criteria which shall be based upon debt management principals;
- Maintenance of levels of budgeted and undesignated reserves adequate to serve sound public fiscal management purposes; and
- Equity of the uses of a revenue source relative to the populace generating the revenue.

Impact of the Capital Program on the Operating Budget:

In approving the capital program each year, the Board of County Commissioners considers a detailed analysis of the projected impacts of the program on future operating budgets. These include, but are not limited to, the direct impacts of capital financing and increased operating expenses and staff requirements. In many instances, operating impacts are negligible and difficult to compute. For example paving dirt roads eliminates the need for continual grading but creates a need for periodic right-of-way maintenance. As more projects are added to the Capital Improvement Plan, staff members are striving to quantify better estimates for future operating expenses to insure all funds remain structurally balanced.

The presentation that follows includes the Capital Improvement Plan and the Capital Budget. The Capital Improvement Plan contains funding for those projects with a value of \$25,000 and above. The Capital Budget contains the plan for the purchase of all capital items with a value of \$1,000 and above. The difference, therefore, between the aggregate funding in the Capital Budget and the funding in the CIP represents those capital outlays with a value between \$1,000 and \$25,000.

	(ROUTINE)	Adopted Total	Five-Year Operating Projection				TORIDA	
	Description	2016/17	2017/18	2018/19	2019/20	2020/21	2021/22	
UND:	GENERAL FUND Facilities Management - Juvenile Justice							
1	Carpet Replacement	700	0	0	0	0		
	Installation of New Water Coolers	6,419	100	100	100	100	10	
	Kitchen Equipment Upgrades	11,737	400	400	400	400	40	
	Master Control Upgrades	7,000	0	0	0	0		
	Replace Kitchen Cabinets Replace Stationary Chairs	10,000 4,000	0 0	0 0	0 0	0		
	Geographic Information Systems							
1	Digital Scanner for Underground Images	3,000	50	50	50	50	5	
	Information Resources - Telecommunications							
1	CivicHR Software	27,500	0	0	0	0		
	Detention/Jail							
1	Automated External Defibrillator (AED) Units (12)	17,244	50	50	100	100	10	
	Supervisor of Elections							
	Server Upgrade/Replacement (2) Laptop Replacement (3)	18,000 4,500	0	0 0	0	0 0		
·	Total General Fund	110,100	600	600	650	650	65	
FUND:	OTHER GRANTS AND PROJECTS Emergency Preparedness Grant	,						
110	Digital Audio Visual Upgrades in Training Facility	12,000	0	0	0	0		
	DCA Civil Defense Grant							
110	Unmanned Arial Vehicle/Camera	6,000	250	250	300	300	30	
	Florida Boating Improvement Funds							
110	Perdido Bay Boat Ramp Construction	58,000	0	0	0	0		
	Total Other Grants and Projects Fund	76,000	0	0	0	0		
FUND:	LIBRARY Library Operations							
113	Books, Publications and Library Materials	423,044	0	0	0	0		
	Total Library Fund	423,044	0	0	0	0		
UND:	ARTICLE V FUND State Attorney - Escambia County (Circuit Criminal)							
115	Server Replacement	8,000	0	0	0	0		
	Court Administration - Local Options							
115	Desktop PC's (2)	2,500	0	0	0	0		
	Court Security							
	Security Infrastructure Hardening	50,000	0	0	0	0		
115	,							

	(ROUTINE)	Adopted	Five-Year Operating Projection				ORIDA	
	Description	Total 2016/17	2017/18	2018/19	2019/20	2020/21	2021/22	
UND:	CDBG HUD ENTITLEMENT FUND 2016 HUD Community Block Development							
129	County Facility H/C Access Improvements	250,000	0	0	0	0		
	2015 HUD Community Block Development							
	Fire Hydrant/Main Upgrade Improvements County Facility H/C Access Improvements	150,000 55,000	0 0	0 0	0 0	0 0		
	2014 HUD Community Block Development							
	Fire Hydrant/Main Upgrade Improvements	95,000	0	0	0	0		
	County Facility H/C Access Improvements Neighborhood Improvement Projects (CRA & County Projects TBD)	45,000 149,751	0	0	0	0		
	2013 HUD Community Block Development							
	County Facility H/C Access Improvements Neighborhood Improvement Projects (CRA & County Projects TBD)	45,000 80,305	0	0	0	0		
123	2012 HUD Community Block Development	80,303	U	O	0	U		
129	County Facility H/C Access Improvements	50,000	0	0	 0			
	Neighborhood Improvement Projects (CRA & County Projects TBD)	138,379	0	0	0	0		
	2011 HUD Community Block Development							
129	County Facility H/C Access Improvements	1,650	0	0	0	0		
	2010 HUD Community Block Development							
129	County Facility H/C Access Improvements	6,635	0	0	0	0		
	Total CDBG HUD Entitlement Fund	1,066,720	0	0	0	0		
	COMMUNITY REDEVELOPMENT FUND Community Redevelopment Brownsville							
	Brownsville Gateway Park Amenities	37,000	0	0	0	0		
	Community Redevelopment Warrington							
	Beach Haven Area Sidewalks	99,738	0	0	0	0		
	Corry Field Sidewalk Resurface Marie Ella Davis Park Improvements	120,000 50,000	0	0	0 0	0		
	Navy Point Bridge Lights	52,000	0	0	0	0		
	Navy Point Triangle Park	80,000	0	0	0	0		
	Community Redevelopment Palafox							
151	Montclair Sidewalk Project Phase 1	30,000	0	0	0	0		
	Community Redevelopment Barrancas							
	Barrancas Median Beautification Park Amenities at Lexington Terrace	21,143 100,000	0	0	0	0		
	Total Community Redevelopment Fund	589,881	0	0	0	0		
	TRANSPORTATION TRUST FUND Road Prison - Care and Custody							
	Automated External Defibrillator (AED) Units (2)	2,874	50	50	50	50		
	Total Transportation Trust Fund	2,874	50	50	50	50		

	(ROUTINE)	Adopted Total	on 🍳	ORIDA			
	Description	2016/17	2017/18	2018/19	2019/20	2020/21	2021/22
	MSBU ASSESSMENT PROGRAM FUND Office of Management and Budget						
	Valkyry Way Road and Drainage Improvements	273,062	0	0	0	0	(
	Total MSBU Assessment Program Fund	273,062	100	100	100	100	100
UND:	MASTER DRAINAGE BASINS Engineering						
181	Drainage Projects	94,406	0	0	0	0	(
	Total Master Drainage Basins	94,406	0	0	0	0	C
	LOCAL OPTION SALES TAX III Public Facilities & Projects						
352	District IV Project	50,000	0	0	0	0	(
	Libraries/Community Center	209,807	0	0	0	0	(
	Maintenance Shop/Storage - Main Jail Pensacola Bay Center Capital Improvements	125,000 200,000	0 10,000	0 10.000	0 10,000	0 10,000	10,000
332		200,000	10,000	10,000	10,000	10,000	10,000
	Transportation Beulah Road Improvements/Beltway	700,000	0	0	0	0	
	Bridge Renovations	1,016,666	0	0	0	0	(
	Congestion Improvements	1,618,000	0	0	0	0	(
	Dirt Road Paving	3,000,000	0	0	0	0	(
352	East/West Longleaf Drive	900,000	0	0	0	0	(
	ITS Application (Box)	1,462,936	0	0	0	0	(
	Jacks Branch Road Shoulder Paving	950,000	0	0	0	0	(
	JPA/Design Box	300,154	0	0	0	0	(
	Kingsfield Extension Neighborhood Enhancements	665,193 2,800,000	0	0	0	0	(
	Resurfacing	1,584,622	0	0	0	0	(
	Sidewalks	900,000	0	0	0	0	(
352	Sidewalks District I	100,000	0	0	0	0	(
	Drainage						
	Muscogee Road Phase 1-5	1,047,000	0	0	0	0	(
	Ponderosa Drive Drainage Improvements	725,000	0	0	0	0	(
	Rebel Road	2,000,000	0	0	0	0	(
352	Water Quality/Flood Control	190,000	0	0	0	0	(
	LOST Project Salaries						
	Design Team Transportation and Drainage	(332,413) (994,317)	0	0	0	0 0	
	Natural Resources/Community Redevelopment						
	CRA Sewer Expansion: Beach Haven, Bellshead, Mob Hwy., Englewood Environmentally Sensitive Lands Acquisition and Mitigation Bank	228,000 100,000	0 0	0 0	0 0	0 0	(
	Detention						
352	Detention Vehicle Replacement	200,000	20,000	20,000	20,000	20,000	20,000
	Fire Services						
352	Vehicle/Apparatus Replacement	387,854	70,000	70,000	70,000	70,000	70,000
	Public Safety						
352	3/4 Ton Cab/Chassis and/or 4WD P/U	55,000	2,000	2,000	2,000	2,000	2,000
		00 000					
	Ambulances Animal Transport Unit	90,000 17,000	6,300 1,500	6,300 1,500	6,400 1,500	6,400 1,500	6,400 1,500

	(ROUTINE)	Adopted	Five-Year Operating Projection				
	Description	Total 2016/17	2017/18	2018/19	2019/20	2020/21	2021/22
	Parks and Recreation						
352	Land Acquisition	100,000	0	0	0	0	(
	Park Development	68,117	1 000	1 000	1 000	1 000	1.00
352	Park Maintenance Equipment	68,182	1,000	1,000	1,000	1,000	1,00
	Sheriff						
352	Sheriff Vehicle Replacement	2,681,818	268,181	268,181	268,181	268,181	268,18
	Total Local Option Sales Tax III Fund	23,213,619	378,981	378,981	379,081	379,081	379,08
UND:	SOLID WASTE FUND Administration Division						
	Copier Laptop Computer (3)	7,500 4,200	0	0 0	0	0	
	Printers (3)	3,600	240	240	240	240	24
	Engineering & Environmental Quality Division						
401	Submersible Pumps (3)	18,000	100	100	100	100	10
	Laptop Computer (2)	3,000	0	0	0	0	
	Recycling Division						
	Forklift	25,000	0	0	0	0	
401	Recycling Containers (7)	25,000	0	0	0	0	
	Palafox Transfer Station						
	Tractor - Trailer Walking Floor Trailer	150,000 80,000	20,000 6,000	20,000 6,000	20,000 8,000	30,000 8,000	30,00
401	-	80,000	0,000	0,000	8,000	8,000	8,00
401	Landfill Gas to Energy De-watering Pumps (3)	10,000	 150	150	150	150	 15
	Operations Division	,					
401	Computer-Aided Grading System	300,000	5,000	6,000	6,000	7,000	7,00
401	Dell Optiplex Computer	1,400	0	0	0	0	,
	Dump Truck (25 Ton 6x6 Articulated) D6 WDA Dozer	400,000	60,000	60,000	65,000	65,000	65,00
	Laptop Computer	450,000 1,400	50,000 0	50,000 0	50,000 0	50,000 0	50,00
	Trailer (100 cubic yd)	75,000	800	1,000	1,100	1,200	1,30
401	50-Ton Lowboy	70,000	1,000	1,000	1,000	1,200	1,20
	Projects Division						
	Fencing Perimeter of Borrow Pit	50,000	0	0	0	0	
	Scalehouse Upgrades - Extended Awning/Cover Service Haul Road to Class I Landfill	60,000 300,000	0 0	0	0 0	0	
	Total Solid Waste Fund	2,034,100	143,290	144,490	151,590	162,890	162,99
UND:	EMERGENCY SERVICES FUND Emergency Medical Services						
	Adult Airway Management Trainer (2)	5,500	0	0	0	0	
	GETAC Computers (15) Computers	56,500 3,000	0	0 0	0 0	0	
	Total Master Drainage Basins	65,000	0	0	0	0	
	_						



		Adopted Total	Adopted Five-Year Operating Projection Total						
	Description	2016/17	2017/18	2018/19	2019/20	2020/21	2021/22		
UND:	LOCAL OPTION SALES TAX (LOST III) Detention/Jail								
401	Design Phase of a New County Jail	7,561,796	0	0	0	0	0		
	Completion Date: Has not been determined at this time. Annual Operating Costs/Savings: Funds are being used \$100,000,000. At this time, there are no operating costs as		facility. Jail c	onstruction is	estimated to b	oe approximate	ely		
	Description: The initial construction will incorporate phase infirmary capabilities and observation as well as open dorm								
JND:	SOLID WASTE FUND Projects Division								
401	Section 5 - Cell 1A Landfill Expansion	3,900,000	2,500,000	2,500,000	2,500,000	2,500,000	2,500,000		
	Completion Date: Fiscal Year 2017/2018 Annual Operating Costs/Savings: Operating costs associated with this project will include personnel, equipment, and materials for waste disposal, stormwater controls, and leachate management activities.								
	Description: Construction of a 15 acre lined landfill cell, in mined area of Perdido Landfill. Cell 1A will provide the Cou	· ·			astructure, to b	oe built on a pr	eviously		
401	Gas Collection and Control System	500,000	3,000	3,000	4,000	5,000	6,500		
	Completion Date: Fiscal Year 2017/2018 Annual Operating Costs/Savings: Operating costs associated with this project will include equipment and materials to maintain and repair the system to ensure efficiency and compliance with environmental requirements.								
	Description: Design and construct gas collection and congas which is conveyed to Gulf Power gas-to-energy facility.					stem collects n	nethane		
	GRAND TOTAL:	11,961,796	2,503,000	2,503,000	2,504,000	2,505,000	2,506,500		



	Description	Adopted Total 2016/17	2017/18	2018/19	2019/20	2020/21
FUND:	GENERAL FUND Facilities Management - Juvenile Justice					
	Carpet Replacement	700	0	0	0	0
	Installation of New Water Coolers	6,419	0	0	0	0
	Kitchen Equipment Upgrades Master Control Upgrades	11,737 7,000	0	0	0	0
	Replace Kitchen Cabinets	10,000	0	0	0	0
1	Replace Stationary Chairs	4,000	0	0	0	0
	Geographic Information Systems					
1	Digital Scanner for Underground Images	3,000	0	0	0	0
	Information Resources - Telecommunications					
1	CivicHR Software	27,500	0	0	0	0
	Detention/Jail					
1	Automated External Defibrillator (AED) Units (12)	17,244	0	0	0	0
	Supervisor of Elections					
1	Server Upgrade/Replacement (2)	18,000	0	0	0	0
	Laptop Replacement (3)	4,500	0	0	0	0
	Total General Fund	110,100	0	0	0	0
FUND:	OTHER GRANTS AND PROJECTS Emergency Preparedness Grant					
110	Digital Audio Visual Upgrades in Training Facility	12,000	0	0	0	0
	DCA Civil Defense Grant					
110	Unmanned Arial Vehicle/Camera	6,000	0	0	0	0
	Florida Boating Improvement Funds					
110	Perdido Bay Boat Ramp Construction	58,000	0	0	0	0
	Total Other Grants and Projects Fund	76,000	0	0	0	0
FUND:	LIBRARY Library Operations					
113	Books, Publications and Library Materials	423,044	0	0	0	0
	Total Library Fund	423,044	0	0	0	0
FUND:	ARTICLE V FUND State Attorney - Escambia County (Circuit Criminal)					
115	Server Replacement	8,000	0	0	0	0
	Court Administration - Local Options					
115	Desktop PC's (2)	2,500	0	0	0	0
	Court Security					
115	Security Infrastructure Hardening	50,000	0	0	0	0
	Total Article V Fund	60,500	0	0	0	0



	Description	Adopted Total 2016/17	2017/18	2018/19	2019/20	2020/21
	CDBG HUD ENTITLEMENT FUND 2016 HUD Community Block Development					
129	County Facility H/C Access Improvements	250,000	0	0	0	0
	2015 HUD Community Block Development					
	Fire Hydrant/Main Upgrade Improvements County Facility H/C Access Improvements	150,000 55,000	0	0	0	0
	2014 HUD Community Block Development					
129 129	Fire Hydrant/Main Upgrade Improvements County Facility H/C Access Improvements Neighborhood Improvement Projects (CRA & County Projects TBD) 2013 HUD Community Block Development	95,000 45,000 149,751	0 0 0	0 0 0	0 0 0	0 0 0
	County Facility H/C Access Improvements	45,000	0	0	0	
	Neighborhood Improvement Projects (CRA & County Projects TBD)	80,305	0	0	0	0
	2012 HUD Community Block Development					
	County Facility H/C Access Improvements Neighborhood Improvement Projects (CRA & County Projects TBD)	50,000 138,379	0	0	0	0 0
	2011 HUD Community Block Development					
129	County Facility H/C Access Improvements	1,650	0	0	0	0
	2010 HUD Community Block Development					
129	County Facility H/C Access Improvements	6,635	0	0	0	0
	Total CDBG HUD Entitlement Fund	1,066,720	0	0	0	0
	COMMUNITY REDEVELOPMENT FUND Community Redevelopment Brownsville					
151	Brownsville Gateway Park Amenities	37,000	0	0	0	0
	Community Redevelopment Warrington					
	Beach Haven Area Sidewalks	99,738	0	0	0	0
	Corry Field Sidewalk Resurface Marie Ella Davis Park Improvements	120,000 50,000	0	0	0	0
	Navy Point Bridge Lights	52,000	0	0	0	0
151	Navy Point Triangle Park	80,000	0	0	0	0
	Community Redevelopment Palafox					
151	Montclair Sidewalk Project Phase 1	30,000	0	0	0	0
	Community Redevelopment Barrancas					
151	Barrancas Median Beautification	21,143	0	0	0	0
151	Park Amenities at Lexington Terrace	100,000	0	0	0	0
	Total Community Redevelopment Fund	589,881	0	0	0	0
	TRANSPORTATION TRUST FUND Road Prison - Care and Custody					
175	Automated External Defibrillator (AED) Units (2)	2,874	0	0	0	0
	Total Transportation Trust Fund	2,874	0	0	0	0



	Description	Adopted Total 2016/17	2017/18	2018/19	2019/20	2020/21
FUND:	MSBU ASSESSMENT PROGRAM FUND Office of Management and Budget					
177	Valkyry Way Road and Drainage Improvements	273,062	0	0	0	0
	Total MSBU Assessment Program Fund	273,062	0	0	0	0
FUND:	MASTER DRAINAGE BASINS Engineering					
181	Drainage Projects	94,406	0	0	0	0
	Total Master Drainage Basins	94,406	0	0	0	0
	LOCAL OPTION SALES TAX III Public Facilities & Projects					
352	District IV Project	50,000	0	0	0	0
	Libraries/Community Center Maintenance Shop/Storage - Main Jail	209,807 125,000	0	0	0	0
	Voting Machine Replacements - Supervisor of Elections	125,000	602,782	0	0	0
	Pensacola Bay Center Capital Improvements	200,000	0	0	0	0
	Transportation			0	Ü	Ü
352	Beulah Road Improvements/Beltway	700,000	0	0	0	0
	Bridge Renovations	1,016,666	516,670	0	0	0
	Congestion Improvements	1,618,000	0	0	0	0
	Dirt Road Paving	3,000,000	0	0	0	0
	East/West Longleaf Drive	900,000	960,000	0	0	0
	ITS Application (Box)	1,462,936	0	0	0	0
	Jacks Branch Road Shoulder Paving	950,000	500.046	0	0	0
	JPA/Design Box Kingsfield Extension	300,154 665,193	599,846 0	0	0	0
	Neighborhood Enhancements	2,800,000	0	0	0	0
	Resurfacing	1,584,622	751,211	0	0	0
	Sidewalks	900,000	0	0	0	0
352	Sidewalks District I	100,000	0	0	0	0
	Drainage					
352	Muscogee Road Phase 1-5	1,047,000	0	0	0	0
	Ponderosa Drive Drainage Improvements	725,000	0	0	0	0
	Rebel Road	2,000,000	0	0	0	0
352	Water Quality/Flood Control	190,000	0	0	0	0
	LOST Project Salaries					
352	Design Team	(332,413)	0	0	0	0
352	Transportation and Drainage	(994,317)	0	0	0	0
	Natural Resources/Community Redevelopment					
	CRA Sewer Expansion: Beach Haven, Bellshead, Mob Hwy., Englewood	228,000	0	0	0	0
352	Environmentally Sensitive Lands Acquisition and Mitigation Bank	100,000	0	0	0	0
	Detention					
	Detention Facilities Detention Vehicle Replacement	7,561,796 200,000	0 200,000	0	0	0
332		200,000	200,000	0	U	0
	Fire Services					
	Fire Station near Kingsfield & Hwy 29 Vehicle/Apparatus Replacement	0 387,854	101,094 998,659	0 0	0 0	0 0
	Public Safety					
353	3/4 Ton Cab/Chassis and/or 4WD P/U	55,000	0	0	0	0
	Ambulances	90,000	0	0	0	0
	Animal Transport Unit	17,000	0	0	0	0
552	7. milia Transport Offic	17,000		0		



	Description	Adopted Total 2016/17	2017/18	2018/19	2019/20	2020/21
	Parks and Recreation					
352	Land Acquisition	100,000	0	0	0	0
	Park Mointonance Equipment	68,117	1,110,702	0	0	0
352	Park Maintenance Equipment	68,182	68,182	U	U	U
	Sheriff					
352	Sheriff Vehicle Replacement	2,681,818	2,681,818	0	0	0
	Total Local Option Sales Tax III Fund	30,775,415	8,590,964	0	0	0
FUND:	SOLID WASTE FUND Administration Division					
	Copier	7,500	0	0	0	0
	Laptop Computer (3)	4,200	0	0	0	0
401	Printers (3)	3,600	U	U	U	U
	Engineering & Environmental Quality Division					
	Submersible Pumps (3) Laptop Computer (2)	18,000 3,000	0	0	0	0
	Recycling Division	-,	-	-	-	-
401	Forklift	25,000	0	0	0	0
401	Recycling Containers (7)	25,000	0	0	0	0
	Palafox Transfer Station					
	Tractor - Trailer Walking Floor Trailer	150,000 80,000	0	0	0	0
	Landfill Gas to Energy	22,000				
401	De-watering Pumps (3)	10,000	0	0	0	0
	Operations Division	.,,,,,				
401	Computer-Aided Grading System	300,000	0	0	0	0
401	Dell Optiplex Computer	1,400	0	0	0	0
	Dump Truck (25 Ton 6x6 Articulated)	400,000	0	0	0	0
	D6 WDA Dozer Laptop Computer	450,000 1,400	0	0	0	0
	Trailer (100 cubic yd)	75,000	0	0	0	0
	50-Ton Lowboy	70,000	0	0	0	0
	Projects Division					
	Fencing Perimeter of Borrow Pit	50,000	0	0	0	0
	Gas Collection & Control System Expansion Scalehouse Upgrades - Extended Awning/Cover	500,000 60,000	0	0	0	0
	Section 5 Expansion - Perdido Landfill	3,900,000	0	0	0	250,000
	Service Haul Road to Class I Landfill	300,000	0	0	0	0
	Total Solid Waste Fund	6,434,100	0	0	0	250,000
FUND:	EMERGENCY SERVICES FUND Emergency Medical Services					
	Adult Airway Management Trainer (2)	5,500	0	0	0	0
	GETAC Computers (15) Laptop Computer (2)	56,500 3,000	0	0	0	0
	Total Master Drainage Basins	65,000	0	0	0	0
	-	·				
	GRAND TOTAL:	39,971,102	8,590,964	0	0	250,000





GLOSSARY OF TERMS

The Annual Operating Budget and financial plan contains specialized and technical terminology that is unique to public finance and budgeting. The following glossary has been included in this document to assist the reader in understanding these terms.

ACE- Acronym for the Arts, Culture, and Entertainment Organization.

<u>A.C.O.</u> <u>Reserve</u>-Accumulative Capital Outlay reserve. A reserve within a construction fund for the purpose of accumulating monies over several years for future building needs.

<u>Accrual Basis of Accounting</u>—A basis of accounting utilized by Enterprise and Internal Service types that recognizes revenues in the accounting period in which they are earned and become measurable and expenditures are recognized in the accounting period in which they are incurred.

<u>Adopted Budget</u>—The financial plan of revenues and expenditures for a fiscal year as approved by the Escambia County Board of County Commissioners.

<u>Ad Valorem Tax</u>-A tax levied in proportion to the value of the property against which it is levied. The Ad Valorem Tax is also known as the property tax.

Annual Budget-A budget applicable to a single fiscal year.

<u>Appropriation</u>-A legal authorization granted by the Board of County Commissioners to make expenditures and to incur obligations for specific purposes. An appropriation is usually limited in amount and as to the time when it may be expended.

<u>Article V</u>–Revision to the Florida Constitution, passed in 1998, requires the state to fund the majority of the costs for the Florida court system effective July 1, 2004.

<u>Article V Costs</u>—Expenditures mandated by State Legislature and funded by local dollars. Examples include: support for the Public Defender, State Attorney, Conflict Attorney and other court costs related to civil and criminal disputes.

<u>Assessed Valuation</u>-A valuation set upon real estate or other property by a government appraiser as a basis for levying property taxes.

Available Financing-All the means of financing a budget.

<u>Balanced Budget</u> – the total of the estimated receipts, including balances brought forward, shall equal the total of the appropriations and reserves (F.S., 129.01(2)(b)).

<u>Basis of Budgeting</u>—Refers to the conventions for recognition of costs and revenues in budget development and in establishing and reporting appropriations, which are the legal authority to spend or collect revenues.

BCC/BOCC (Board of County Commissioners)—Escambia County is governed by a five-member board.

BID–Acronym for Building Inspections Department.

<u>Bond</u>-A written promise to pay a sum of money on a specific date at a specific interest rate. The interest payments and the repayment of the principal are detailed in a bond ordinance. The most common types of bonds are general obligation and revenue bonds.



<u>Budget</u>-A financial plan appropriating proposed expenditures for a given period and the means of financing them. The term usually indicates a financial plan for a fiscal year. The fiscal year for the County is October 1 through September 30.

<u>Budget Amendment</u>-A procedure to revise a budgeted appropriation. The amendment may be authorized either by County Commission approval (through adoption of a supplemental appropriation), by ordinance (for any interdepartmental or interfund amendments), or by County Administrator authorization (to adjust appropriations within a departmental budget, other than one which increases the total of the salary accounts).

<u>Budget Calendar</u>-The schedule of key dates and milestones which the County follows in the preparation, adoption, and administration of the budget.

<u>Budget Document</u>-The written instrument used by the budget-making authority to present a comprehensive financial program.

<u>Budget Hearing</u>-Public hearing conducted by the Board of County Commissioners to consider and adopt the annual budget.

<u>Budget Message</u>—A written statement presented by the County Administrator to explain principal budget issues and to provide recommendations to the Board of County Commissioners.

<u>Budget Preparation Manual</u>—The set of instructions and forms sent by the Office of Management and Budget to the departments, offices and agencies of the County to assist them in preparing their budget requests for the upcoming year.

<u>Bureau</u>- An organizational device used by county management to group programs of a like nature, under the overall direction of a single manager.

<u>Capital Equipment</u>-Capital purchases of major equipment items which are not permanently attached to a public facility. This would include the replacement or addition of major motorized and other equipment.

CDBG-Community Development Block Grant.

<u>CIP (Capital Improvement Program)</u>—A five-year plan developed to meet the future needs of the County, such as road construction and long-range capital projects.

<u>Capital Outlay</u>-Expenditures which result in the acquisition of, or addition to, general fixed assets, with a value of more than one thousand dollars, and a useful life of more than one year.

<u>Capital Projects</u>-Projects which involve the construction, purchase or renovation of land, buildings, streets, or any other physical structure.

<u>Capital Projects Fund</u>-A Fund type authorized by the Florida *Uniform Accounting System*, established to account for the acquisition or construction of capital projects.

DCA–Acronym for Florida Department of Community Affairs.

<u>DCAT (Design and Construction Administration Team)</u>-Division under Facilities Management that supports the County in the development, design, and construction of new buildings and/or the renovations of existing buildings.

<u>Debt Service</u>-The County's obligation to pay principal and interest of all bonds and other debt instruments according to a pre-determined payment schedule.

<u>Debt Service Funds</u>-Funds established to account for the payment of interest and principal on bonds or other long-term borrowing.

Deepwater Disaster-Oil disaster in the Gulf of Mexico from the British Petroleum (BP) Rig explosion.

<u>Department</u>-An organizational device used by county management to group programs of a like nature, under the overall direction of a single manager.



<u>Depreciation</u>—The periodic expiration of an asset's useful life. Depreciation is a requirement in proprietary fund types (such as enterprise and internal service funds).

<u>Division</u>-A distinct organizational subunit within a department, charged with carrying out a distinct group of the activities assigned to that department.

<u>DRC (Development Review Committee)</u>-The Development Review Committee is a board of designated County officials, or their approved designees, with diverse expertise in development issues and administrative authority to review development plan applications for compliance with the requirements of the Land Development Code and the Comprehensive Plan, and to determine or recommend final approval, approval with conditions, or denial of such applications.

ECAT-Acronym for Escambia County Area Transit.

EDATE-Acronym for Economic Ad-valorem Tax Exemption.

EDR- Acronym for the Florida Office of Economic & Development Research formerly known as LCIR.

EMS–Acronym for Emergency Medical Services.

Encumbrance-An obligation in the form of a purchase order, contract, or other commitment which is chargeable to an appropriation, and for which a part of the appropriation is reserved. For any of these obligations which may exist at the close of a fiscal year, reserves must be carried over into the succeeding fiscal year. Such reserves are then called "Reserves for Encumbrances.

<u>Enterprise Activities</u>-Activities of a commercial nature, carried on by a governmental entity, and the mechanisms established to account for their operations and finances. The fundamental financial principle of enterprise activities is the need to operate on cash flow, without recourse to subsidization from a broader fund pool. As a result, enterprise activities are generally self-supporting from charges paid by users of their services. In the Escambia County Annual Budget for FY08, four Enterprise Funds account for a variety of enterprise activities, such as landfill operations.

EOC (Emergency Operations Center)—A central location utilizing personnel for initial activation and assistance to citizens before, during and after disasters. The EOC is located in the new Public Safety Building on "W" Street.

Estimated Receipts - All revenues reasonably expected to be collected in a fiscal year.

Expenditures-Decreases in net financial resources. Expenditures include current operating expenses which require the current or future use of net current assets, debt service, and capital outlays.

FDOT–Acronym for Florida Department of Transportation.

<u>Fees</u>—A charge by government associated with providing a service, permitting an activity, or imposing a fine or penalty. Major types of fees include user charges, building permits, etc.

<u>Fiscal Year-</u>Twelve-month period for which a budget is prepared. The fiscal year for the County is October 1 through September 30.

<u>Fixed Assets</u>-Assets of a long-term character which are intended to continue to be held or used: land, buildings, improvements other than buildings, and machinery and equipment.

FTE (Full Time Equivalent)—one position funded for a full year.

<u>Function</u>-A group of related activities aimed at accomplishing a major service or regulatory program for which a government is responsible. For example, public safety is a function.



Fund-A fiscal and accounting entity with a self-balancing set of accounts recording cash and other financial resources (assets), together with all related liabilities, residual equities, and balances, and changes therein, which are segregated for the purpose of carrying out specific activities or attaining certain objectives in accordance with special regulations, restrictions, or other limitations. The Florida *Uniform Accounting System* provides for 4 fund types: Governmental funds; Proprietary funds; Fiduciary funds; and Revolving funds and Clearing Accounts. The Escambia County Adopted Budget for FY08 makes use of the first two of those fund types.

Fund Balance-The fund equity of Governmental funds. In most instances, this equity equates to working capital.

<u>Fund Balance Available</u> -The amount of cash (or working capital) remaining at the close of one year, after deducting encumbrances and established reserves, which then becomes available to help finance the budget in the ensuing year.

<u>Funded Positions</u>—The number of actual authorized positions for which funding is included in a given fiscal year's budget.

<u>GASB (Governmental Accounting Standards Board)</u>

—The highest source for accounting and financial reporting guidance for state and local government.

<u>GASB 34</u>—New accounting standard used by the Governmental Accounting Standards Board that is applicable to state and local governments. Compliance with GASB Statement 34 is necessary for preparation of financial statements in accordance with Generally Accepted Accounting Principles. A significant provision of this new standard includes the preparation of government-wide financial statements that summarize the information of the government as a whole using the accrual basis of accounting (in addition to the continuing requirements for fund financial statements using the modified accrual basis of accounting). Infrastructure assets such as streets, bridge, and sidewalks are also to be included in the government-wide financial statements. There are also expanded disclosure requirements.

<u>General Fund</u>-The major County-wide fund. The General Fund accounts for most of the financial resources, as well as most of the operating services of the County government.

<u>Generally Accepted Accounting Principles(GAAP)</u>-Uniform minimum standards of/and guidelines for financial accounting and reporting. They govern the form and content of the basic financial statements of an entity. GAAP encompasses the conventions, rules, and procedures necessary to define accepted accounting practices at a particular time. The objectives of government GAAP financial reports are different from, and much broader than, the objectives of business GAAP financial reports.

<u>GFOA (Government Finance Officers' Association)</u>
–The professional association of state and local finance officers in the United States who are dedicated to the sound management of government financial resources. The association sets program standards for the GFOA's Certificate of Achievement for Excellence in Financial Report and the Distinguished Budget Presentation Award.

GIS—Acronym for Geographic Information Systems.

<u>Goals</u>-Broad statements determined at the highest level of government of what the County would like to accomplish over an extended length of time.

<u>Governmental Funds</u>-A group of funds categorized by the Florida *Uniform Accounting System* to include the General Fund, Special Revenue Funds, Debt Service Funds, and Capital Projects Funds.

<u>Grants</u>-Contributions from another governmental unit to be used or expended for a special purpose, activity, or facility. Example: "Summer Food Service" is a program financed by a state grant, and administered by the County.

HUD-Acronym for Housing and Urban Development.

<u>Inter-fund Transfers</u>-Transfers of monies from one fund which receives the revenue to a second fund through which those monies are to be expended. Inter-fund transfers occur most often in situations where the funding of a program activity is the joint responsibility of more than one budgetary fund. In such cases, it is customary budgeting practice for one fund to account for all of the costs incurred by that program, and for the other fund to merely contribute its share of costs via an inter-fund transfer between them.



<u>Intergovernmental Revenue</u>-Revenue collected by one government and distributed to another, usually through a predetermined allocation formula, such as population, retail sales, vehicle registration, etc.

<u>Internal Service Funds</u>-Funds used to account for the financing of goods and services provided by one department or agency to another, or to other governments, on a cost reimbursement basis. One Internal Service Fund accounts for the County's various self-insurance programs.

LEM (Leadership Evaluation Manager)-Management tool used for tracking defined performance measures and outcomes for management and other classes of employees.

<u>LDC (Land Development Code)</u>—Escambia County Ordinance to provide orderly growth management for the all unincorporated areas of Escambia County. The ordinance is intended to provide mechanisms for growth management in order to service the citizens, visitors and property owners of Escambia County.

<u>Line Item Budget</u>-A budget that lists each expenditure category (salary, training, travel, etc.) separately, along with the dollar amount budgeted for each specific category.

Long-term Debt-Debt with a maturity of more than one year after the date of issuance.

<u>LOST (Local Option Sales Tax)</u>—A one-cent local sales tax used to fund capital projects and equipment in accordance with the requirements of Ordinance 92-10 and a referendum dated March 10, 1992. Voters extended the tax by referendum May 13, 1997 for an additional eight-year period of June 1, 1999 through May 31, 2007. Applies to all transactions that are subject to state sales tax imposed on sales, uses services, rentals, admissions, and other authorized transactions. The tax is only subject to the first \$5,000 sales amount on any item.

<u>Mandate</u> – This term refers to unfunded costs/expenses passed down from the State Government to be paid for with local tax dollars.

<u>Medicaid</u> – Healthcare expenses associated with individuals that do not have private insurance or for individuals that are in nursing homes and considered medically needy, these costs are born by the Federal Government, and the State of Florida with a percentage paid by each County.

Millage-The tax rate applied to real property in the County, based on a ratio of One Dollar of tax for each \$1,000 of assessed property value. To determine the amount of tax which a parcel of land will owe in the current taxable year, the millage rate is multiplied by the assessed value of the property, after deducting the first \$25,000 of value (the so-called "Homestead exemption"). Example: a house assessed at \$75,000 by the Property Appraiser will first receive its homestead credit, lowering the taxable value to \$50,000. Then the millage rate will apply to the balance. Thus, a millage of 9.0 would yield a tax liability of \$450.

<u>Mission Statement</u>-A broad statement of purpose which is derived from organizational and/or community values and goals.

<u>Modified Accrual Accounting</u>-A basis of accounting utilized by governmental fund types and expendable trust funds that recognizes revenues when they are measurable and available to pay liabilities of the current period, and expenditures when the related liability is incurred.

MSBU-See "Municipal Services Benefit Unit."

<u>MSPB (Merit System Protection Board)</u>—A seven member, autonomous board that will have personnel system oversight responsibilities as well as full authority to adjudicate employee appeals and protect employee merit rights.

MSTU-See "Municipal Services Taxing Unit."

<u>Municipal Services Benefit Unit</u>-A defined geographic area of the County within which a special fee or assessment is levied for the purpose of supporting the financial needs of some County service(s) provided within that geographic area.

<u>Municipal Services Taxing Unit</u>-A defined geographic area of the County within which an *ad valorem* tax rate is levied for the purpose of supporting the financial needs of some County service(s) provided within that geographic area.

Non-Departmental Programs-Expenditures not directly related to one specific department.



NPDES (National Pollutant Discharge Elimination System)

The NPDES Stormwater Program is a national program, mandated by Congress under the Clean Water Act, to address non-agricultural sources of stormwater discharges which adversely affect the quality of our Nation's waters. The program, which is administered by the Environmental Protection Agency (EPA) and delegated to the Florida Department of Environmental Protection (FDEP), regulates the discharge of stormwater by municipalities, industries, and certain construction activities. FDEP issues permits to monitor and control the quality of stormwater being released and its affects on the receiving water bodies.

NRDA (Natural Resource Damage Assessment)- The purpose of a Natural Resource Damage Assessment (NRDA) is assess the extent of injury to a natural resource and determine appropriate ways of restoring and compensating for damage to the environment.

<u>Object-</u>A classification of expenditure or revenue, which is given a unique identification number and name. Also referred to as a "line item" or "account."

<u>Objective</u>-A simply stated, readily measurable statement of aim or expected accomplishment within a period of time, often the current fiscal year. A statement of objective should imply a specific standard of performance for a given program.

<u>Obligations</u>-Amounts which a government may be required legally to meet out of its resources. They include not only actual liabilities, but also unliquidated encumbrances.

<u>Operating Budget</u>-Plans of current expenditures and reserves, together with the proposed means of financing them. The annual operating budget is the summary means by which most of the financing acquisition, spending, and service delivery activities of a government are controlled. The use of annual operating budgets is usually required by law. Even where not required by law, however, annual operating budgets are essential to sound financial management and should be adopted by every government.

Operating Expenses-Fund expenses which are directly related to the fund's primary service activities.

OTTED – An acronym for the State of Florida's Office of Tourism, Trade and Economic Development

<u>Performance Measures</u>-Quantitative and Qualitative measures that analyze the level of service provided, and the effectiveness and efficiencies of Departments and Divisions.

<u>Personal Services</u>-A categorization by the Florida *Uniform Accounting System* of all the expenditure appropriations for salaries and wages, pensions, health insurance, and other compensation-related fringe benefits of the County.

<u>Proposed Budget</u>—The recommended County budget submitted by the County Administrator to the Board of County Commissioners for adoption.

<u>Proposed Millage</u>—The tax rate certified to a property appraiser by each taxing authority within a county. The proposed millage is to be sent to the County Property Appraiser within thirty days after a county's tax roll is certified by the State Department of Revenue and listed on notices sent to property owners. No taxing authority may approve a tax rate that is larger than the one it originally proposed.

<u>Proprietary Funds</u>-A group of funds categorized by the Florida *Uniform Accounting System* to include Enterprise and Internal Service Funds. The Escambia County Budget for Fiscal Year 2008 includes seven proprietary funds.

<u>Re-budget</u>—A process the County uses to reserve a portion of fund balance to honor purchase orders and contracts that are still in process when appropriations lapse at year-end.

<u>Reserve</u>-An amount in a fund used to meet cash requirements, emergency expenditures, or future defined requirements. Various types of reserves have varying requirements for their use, and often require a specific appropriation action of the Board of County Commissioners to make them available for subsequent expenditure.

<u>Reserve for Contingencies</u>—An amount set aside that can subsequently be appropriated to meet unexpected needs. Moving funds from this account requires the approval of four commissioners.



Restore Act-Passed by Congress on June 29, 2012 and signed into law on July 6, 2012 by President Obama, provides a vehicle for civil and administrative Clean Water Act penalties from the Deepwater Horizon disaster, which occurred on April 20, 2010, to be shared across the Gulf. The Act provides that 80% of penalties collected as a result of the spill will be allocated to the five Gulf States in a variety of categories. In Florida, the 23 Gulf coastal counties have access to two categories, 35% directly to the counties; and 30% to a consortium of counties. A third category provides that 30% of the funds be used for projects of Gulf-wide significance, and will be allocated according to a Comprehensive Plan developed by the Gulf Coast Ecosystem Restoration Council (Council).

<u>Retained Earnings</u>-An equity account reflecting the accumulated earnings of an Enterprise or Internal Service Fund. Retained earnings are the functional equivalent of fund balances in governmental fund types.

<u>Revenue Bonds</u>-Bonds issues by a governmental entity, the security for which is a revenue stream pledged by the issuing entity. Often, that revenue stream may be user rates and charges, or some other on-going source of income (other than the County-wide ad valorem taxes which are a general obligation of the County).

Revenues-Funds that the government receives as income. It includes such items as tax payment, fees for specific services, receipts from other governments, fines, forfeitures, grants, shared revenues, and interest. The following are not classified as revenue: (1) Increases in governmental fund type net current assets from other than expenditure refunds and residual equity transfers. Under GASB pronouncements, general long-term debt proceeds and operating transfers-in are classified as "other financing sources" rather than revenues. (2) Increases in proprietary fund type net total assets rather than expense refunds, capital contributions, and residual equity transfers. Under GASB pronouncements, operating transfers-in are classified separately from revenues.

RFP—An acronym for Request for Proposal.

Risk Management-An organized attempt to protect an organization's assets against accidental loss.

<u>Rolled Back Rate</u>-Rate that would generate prior year tax revenues less allowances for new construction, additions and deletions.

SHIP (State Housing Initiatives Partnership)—A state-funded program that enables the counties to provide rental assistance, home purchase assistance, and home repair assistance to low-income citizens.

<u>Special Revenue Funds</u>-A group of funds classified by the Florida *Uniform Accounting System* to account for revenues derived from specific external sources to be used for specific restricted types of activities. The Escambia County Budget for Fiscal Year 2008 includes 44 such funds.

SRIA-Acronym for Santa Rosa Island Authority.

Tax Base—The total property valuations on which each taxing authority levies its tax rates.

<u>Tax Roll</u>—The Certification of assessed and taxable values prepared by the Property Appraiser and presented to the taxing authority by July 1 (or later if an extension is granted by the State of Florida) each year.

<u>Tax Year</u>—The calendar year in which ad valorem property taxes are levied to finance the ensuing fiscal year budget. For example, the tax roll for the 2007 calendar year would be used to compute the ad valorem taxes levied for the Fiscal Year 2008 budget.

<u>Taxable Value</u>—The assessed value of property minus any authorized exemptions. This value is used to determine the amount of ad valorem tax to be levied. The Taxable Value is calculated by the Property Appraisers Office in compliance with State Law.

<u>Taxes</u>-Compulsory charges levied by a government for the purpose of financing services performed for the common benefit. This term does not include specific charges made against particular persons or property for current or permanent benefits such as special assessments. Neither does the term include charges for services rendered only to those paying such charges.

TDC (Tourist Development Council)—Advisory Council created in accordance with Florida Statutes through County Ordinance consisting of 9 members who shall be appointed by the governing board.



<u>Tentative Budget</u>—At its first of two public hearings in September, the Board of County Commissioners, sets a tentative millage rate and adopts a tentative budget based on the taxable value of property within the County, as certified by the Property Appraiser, for the new fiscal year beginning October 1 and ending September 30. At the second public hearing, the Board adopts a final budget and millage rate.

<u>Transfers</u>-Transfers of monies from one fund which receives the revenue to a second fund through which those monies are to be expended. Inter-fund transfers occur most often in situations where the funding of a program activity is the joint responsibility of more than one budgetary fund. In such cases, it is customary budgeting practice for one fund to account for all of the costs incurred by that program, and for the other fund to merely contribute its share of costs via an inter-fund transfer between them.

TRIM (Truth in Millage Law)—A 1980 law enacted by the Florida legislature that changed the budget process for local taxing agencies. It was designed to keep the public informed about the taxing intentions of the various taxing authorities.

<u>Trust Funds</u>-Funds used to account for assets held by a government in a trustee capacity for individuals, private organizations, other governments, and/or other funds.

<u>Uniform Accounting System</u>—The chart of accounts prescribed by the Office of the State Comptroller that is designed to standardize financial information to facilitate comparison and evaluation of reports.

<u>Uses</u>-All of the ways in which a budgetary fund can consume its available financial resources, including expenditures, reserves, and transfers to other funds.



FUND STRUCTURE AND GOVERNMENT ACCOUNTING

Escambia County develops its budget in accordance with the requirements of the State of Florida and Generally Accepted Accounting Principals (GAAP).

Fund Accounting

In governmental accounting, the revenue received by the County is put into a variety of "funds" depending on the source of that revenue. These funds therefore, are separate entities used to account for various types of revenue and expenses associated with each type of revenue. There are two major categories of funds that the County uses: Governmental Funds and Enterprise Funds.

Governmental Funds

General Fund - This fund is for the general operations of the Board of County Commissioners. The "County" portion of the ad valorem taxes and numerous miscellaneous types of revenues (fines, fees, licenses, etc.) are accounted for in this fund. The majority of the County's administrative costs are paid from this fund.

Special Revenue Funds - These funds are used to account for specific types of revenue that are legally restricted to specific expenditures. County road taxes and fire taxes are in this category and are examples of special revenues that have legally restricted expenditures. Escambia County has thirty (30) Special Revenue Funds.

Debt Service Funds - These funds are used to account for the accumulation of financial resources with which to pay the principal, interest and other costs related to the County's long-term debt. Long-term debt is in the form of revenue bonds because Escambia County has no voter approved General Obligation Debt. Enterprise Fund Debt is recorded within the respective Enterprise Fund and not in the Debt Service Funds. Escambia County has one Debt Service Fund.

Capital Projects Funds - These funds are used to account for the financial resources to be used for the acquisition or construction of major capital projects. Projects may include roads, drainage, parks, buildings, or major equipment purchases. Escambia County has six Capital Project Funds: Capital Projects, FTA Capital, New Road Construction, Road Special Assessments Local Option Sales Tax II and Local Option Sales Tax III.

Major Funds – The County's General Fund accounts for roughly 50% and the Local Options Sales Tax Fund accounts for roughly 10% of Revenues and Expenditures annually, all other funds are less than the 10% requirement to be considered a major fund.

Proprietary Funds

Enterprise Funds - These funds account for operations that are financed and operated in the manner of a private business. The intent is that the costs of providing goods or services to the general public should be recovered and financed through user charges. Escambia County has four Funds: Solid Waste, Inspection, EMS and Civic Center.

Internal Service Funds - These funds account for the financing of goods or services provided by one governmental department to other departments or agencies on a cost reimbursement basis. Escambia County uses one Internal Service Fund: Internal Self Insurance Fund. This fund records all financial information for the County's self-insurance program.

GENERAL FUND

(001) General Fund - To account for resources and expenditures traditionally associated with governments that are not required to be accounted for in other funds.



SPECIAL REVENUE FUNDS

- **(101) Escambia County Restricted Fund** to account for minor revenues restricted by law or Board direction for specific programs. These revenues include Choose Life License Plate, Perdido Key Public Improvements, Tree Restoration, Animal License Fees, Fishing Bridge revenues, Safe Neighborhoods, certain Wetland Fees, Tree Removal permits and Employee Morale Concessions.
- **(102) Economic Development Fund** to account for revenues associated with land sales at the various County commerce parks and other economic development related revenues. These funds will be used to promote economic development initiatives throughout the County.
- (103) Code Enforcement Fund to fund the County's various code enforcement programs. The primary revenue sources for this fund include solid waste tipping fees, nuisance abatement fines and a subsidy from the General Fund.
- **(104) Mass Transit Fund -** to account for the operations and maintenance of the Escambia County Transit System. Financing is provided from user fees, operating transfers from the Restricted Revenue Fund, reimbursement from the City of Pensacola and Federal Transit Administration operating grants.
- (106) M and A State I Fund to account for State contributions used for Mosquito Control programs.
- (108) Tourist Promotion Fund to account for revenues and expenditures restricted for promotion, development, and advertisement of Escambia County tourism. Financing is provided by a tourist development tax levied under Chapter 125.0104 Florida Statutes.
- (110) Other Grant Projects Fund to account for various State and Federal grants. Financing is provided by State and federal grants and required operating transfers from other funds.
- (111) Jail Inmate Commissary to account for revenues and expenses associated with vending sales and inmate phone calls, funds are used for inmate welfare programs at the County Jail.
- (112) Disaster Recovery Fund to account for the various revenues and expenditures associated with disaster response and recovery. These disasters currently include Hurricanes Ivan, Dennis and Katrina.
- (113) Library Fund to account for revenue and expenditures associated with the County Library System. Funding is generated by the levy of a County-wide Library MSTU.
- (114) Misdemeanor Probation Fund to account for the cost of supervision of the misdemeanor program. Financing is provided by a fee charged to a person on parole pursuant to Section 945.30, Florida Statutes.
- (115) Article V Fund to account for the revenues and expenses associated with Revision 7 to Article V of the State Constitution for certain court related programs.
- (116) Development Review Fee Fund to fund the County's Development Review processes. These funds are used in support of the review of all development within the County, support the Development Review Committee, Planning Board, Board of Adjustments, Rezoning Hearing examiner, and the BCC.
- (117) Perdido Key Mouse Fund to account for funds associated with an in-lieu fee utilized for impacts to the Perdido key beach mouse and habitat through development and encroachment.
- (118) Gulf Coast Restoration Fund to account for funds associated with the British Petroleum (BP) oil spill to be used for tourism, environmental, and socio-economic recovery of the local areas affected by the disaster.
- **(120) S.H.I.P. Fund** to account for the revenues and expenditures of the State Housing Initiative Partnership Fund. The grant is designed to provide stable and adequate funding for housing so that Public-Private partnerships can efficiently build, rehabilitate, and preserve affordable housing. The source of funds is a documentary stamp surcharge.



(121) Law Enforcement Trust Fund - to account for revenues and expenditures thereof. Revenue is generated from forfeiture proceedings. These monies are deposited into a special Law Enforcement Trust Fund pursuant to Section 932.704, Florida Statutes.

SPECIAL REVENUE FUNDS

- (124) Escambia County Affordable Housing Fund to account for the revenues and expenditures thereof. This fund provides funding to assist with delivery of affordable housing assistance and support for low-income families in Escambia County and the City of Pensacola, primarily in conjunction with the Escambia Consortium Home Program. This program provides a revolving housing trust fund reserve in order to advance recurring home-related project costs as required for individual home unit approval. Expenses from the fund are reimbursed with HUD-Home funds upon completion of each housing unit.
- (129) HUD Block Grant Entitlement Fund to account for Federal HUD Block Grant revenues and the expenditures thereof. The HUD-funded Community Development Block Grant program provides financial support primarily for low and moderate-income families/areas of the County.
- (130) Handicapped Parking Fines Fund to account for monies collected under Chapter 316, Florida Statutes, also known as the State Uniform Traffic Control, which authorizes counties to regulate the parking of vehicles and to enforce regulations relating to disabled persons parking.
- (131) Family Mediation Fund to account for monies provided through a private grant and authorized under Chapters 44.102 and 44.108, Florida Statutes. These funds are used to assure each minor child frequent and continuing contact with both parents after separation or dissolved marriages and to encourage parents to share the rights and responsibilities of child rearing.
- (143) Fire Protection Fund to account for monies assessed by the Board of County Commissioners to property owners in unincorporated areas of Escambia County to provide for fire protection.
- (145) Emergency 911 Operations Fund to account for monies restricted for the operation of the E-911 operations.
- (146) HUD/CDBG Housing Rehab Loan Fund to track repayments under the CDBG Housing Rehabilitation program. These funds are used to complete additional rehabilitation work on eligible housing units.
- (147) Home Fund to account for HUD Housing Assistance revenues and the expenditures thereof. This grant provides for the rehabilitation of severely substandard homes.
- **(151) Community Redevelopment Agency Fund** to account for all of the County's Community Redevelopment Agencies. The primary revenue source for this fund is tax increment financing (TIF) for each district.
- (152) Southwest Sector CRA Fund to account for tax increment financing (TIF) monies in the in the Perdido Key geographical area that are intended to be used as a repayment method for large scale infrastructural improvements when bonds are issued for those projects.
- (167) Bob Sikes Toll Facilities Fund to account for monies received from tolls, rates, fees, permits and passes for the operation, maintenance, and debt service of the Bob Sikes Toll Bridge.
- (175) Transportation Trust Fund to account for monies collected from the unincorporated area of the County and expended on transportation projects that benefit those citizens of the unincorporated areas of the County.
- (177) MSBU/Road Assessment Program Fund to account for monies collected pursuant to County Ordinance No. 80-10. The ordinance levies special assessments on property owners affected by the approved assessment for road improvements.



(181) Master Drainage Basin Fund - to account for monies generated by each of the County's eighteen (18) drainage basin districts to provide drainage within that district.

DEBT SERVICE FUND

(203) Road Improvement Bonds 1998A and B - to accumulate monies for payment of principal and interest costs of long term debt owed by the Board of County Commissioners. These funds may also include a reserve as specified by certain bond covenants.

CAPITAL PROJECT FUNDS

- (310) Capital Improvement Program Fund to account for certain large scale capital projects.
- (320) Federal Transit Administration Fund to account for federal grants provided to Escambia County. These are capital transit grants used to support Mass Transit operations provided by an Federal Transit Administration Grant (80%), State matching funds (10%), and Escambia County matching funds (10%).
- (333) New Road Construction Fund to account for 9th cent gas tax monies and used for such transportation projects as approved by the Board of County Commissioners.
- (351) Local Option Sales Tax Fund II to account for monies collected pursuant to Florida Statutes 212.055, which authorizes counties to impose a one percent (1%) local option infrastructure sales surtax upon taxable transactions occurring within Escambia County, as provided in chapter 212.054, Florida Statutes. This fund accounts for the revenues received from the levy for the time period June 1, 1999 through May 31, 2007.
- (352) Local Option Sales Tax Fund III to account for monies collected pursuant to Florida Statutes 212.055, which authorizes counties to impose a one percent (1%) local option infrastructure sales surtax upon taxable transactions occurring within Escambia County, as provided in chapter 212.054, Florida Statutes. This fund accounts for the revenues received from the levy for the time period June 1, 2007 through December 31, 2017.

ENTERPRISE FUNDS

- **(401) Solid Waste Fund** to account for the provision of solid waste services to the residents of Escambia County, Florida. All activities necessary to provide such services are accounted for in this fund, including administration, operations, maintenance, and billing and collection.
- **(406) Inspection Fund** to account for the provision of building inspection services to the residents of Escambia County. All activities necessary to provide such services are accounted for in this fund.
- (408) Ambulance Fund to account for the cost of ambulance and advanced life support units of Escambia County. All activities necessary to provide such services are accounted for in this fund.
- (409) Civic Center Fund to account for the construction and operation of the Civic Center of Escambia County. All activities necessary to provide such services are accounted for in this fund.

INTERNAL SERVICE AND TRUST FUNDS

- **(501) Internal Service Fund** to account for all of the financial information for the County's self-insurance program relating to workers' compensation, property and casualty, and health and life as well as the County's consolidated fuel distribution program.
- **(683) Expendable Trust Fund** to account for funds collected as part of the various Tax Increment Financing (TIF) districts. Increases in ad valorem tax collections in the prescribed district are transferred to this fund for eligible revitalization projects.

ESCAMBIA COUNTY BOARD OF COUNTY COMMISSIONERS ALLOCATIONS TO OUTSIDE AGENCIES FISCAL YEAR 2016-2017



Description	FY '017 Amount Adopted	FY '017 Amount Requested	FY '016 Amount Adopted	FY '015 Amount Adopted
General Fund				
ACTS (Another Chance Transitional Services Achieve Escambia*	\$20,000 0	\$20,000 15,000	\$20,000 0	\$0 0
Bay Area Resource Council (BARC)	15,000	10,000	5,000	0
Be Ready Alliance Coord. for Emergencies (BRACE)	81,250	100,000	75,000	0
Council on Aging	41,000	50,000	38,000	38,000
Escambia Community Clinics	455,160	525,000	431,880	431,880
Escambia County School Readiness Coalition	238,875	300,000	218,500	218,500
Escarosa Coalition for the Homeless	0	75,000	0	0
211 (First Call for Help)/United Way	36,250	40,000	33,250	33,250
Human Relations Commission			84,265	84,265
	84,265	84,265		
Global Corner (The)	2,000	2,000	0	0
Gulf Coast Veterans Advocacy Council, Inc.	0	50,000	0	0
Lakeview	33,659	46,178	29, <i>4</i> 86	29,486
NWFL Comprehensive Services for Children	70,000	150,000	70,000	70,000
Legal Services of North Florida, Inc.	23,394	62,344	0	0
Northwest Florida Legal Services	23,394	46,788	46,788	124,688
Pathways for Change	308,750	308,750	308,750	308,750
Pensacola Caring Hearts	13,000	50,000	6,500	0
Pensacola's Promise/Chain Reaction	19,000	19,000	19,000	19,000
United Way	90,725	125,000	90,725	90,725
Veteran's Services	0	0	0	15,000
WFL Regional Planning Council	21,161	21,161	20,275	20,275
		35.000		
Wildlife Sanctuary	35,000	,	30,951	30,951
Silver Linings/Youth Mental Health	0	20,000	20,000	0
Total General Fund	\$1,611,883	\$2,155,486	\$1,548,370	\$1,514,770
***Available Funding	\$1,611,883			
Economic Development Fund	0	0	0	0
Foundations for the Future ¹	0			0
PEDC ¹	550,000	550,000	550,000	550,000
Pensacola Bay Chamber Prospect Development	0	0	0	0
Century Chamber of Commerce	55,000	55,000	40,000	40,000
Gulf Coast African American Chamber	50,000	50,000	50,000	50,000
Utility Assistance Program	0	0	0	50,000
Total Economic Development Fund	\$655,000	\$655,000	\$640,000	\$690,000
***Available Funding	\$655,000			
Three Cents Tourist Development Tax				
Pensacola Sports Association	0	0	0	0
Perdido Key Chamber of Commerce	0	0	0	0
Pensacola Beach Chamber	0	0	0	0
Skills USA/Pensacola State College	0	0	0	0
Visit Pensacola	3,950,492	3,950,492	4,167,500	3,820,315
Visitor's Information Center	0	0	0	0
Total Three Cents Tourist Development Tax	\$3,950,492	\$3,950,492	\$4,167,500	\$3,820,315
***Available Funding	\$3,950,492			
Fourth Cent Tourist Development Tax				
African-American Heritage Society	\$25,000	\$25,000	\$25,000	\$25,000
Arts Council	0	0	0	0
Arts, Culture & Entertainment (ACE)	0	0	0	500,000
BCC Discretionary Event Funding	0	0	0	250,000
Frank Brown Songwriters' Festival	0	0	0	0
Historic Preservation Board	70,000	70,000	75,500	70,000
Maintenance & Utilities of Artel Facility	0	0	0	0
Marine Resources	0	0	0	159,608
Naval Aviation Museum	100,000	100,000	100,000	100,000
Sertoma 4th of July	75,000	75,000	75,000	75,000
Skills USA	0	0	0	0
St. Michael's Cemetery	25,000	25,000	25,000	25,000
Veteran's Memorial Park				
	0	0	0	0
VP Micro Grants	0	0	125,000	0
Visit Pensacola	1,557,920	1,557,920	1,235,150	502,164
Total Fourth Cent Tourist Development Tax ***Available Funding	\$1,852,920 \$1,852,920	\$1,852,920	\$1,660,650	\$1,706,772
Local Option Sales Tax Fund				
Pensacola State College	\$0	\$0	\$0	\$0
Total Local Option Sales Tax	\$0	\$0	\$0	\$0
***Available Funding	\$0		\$0	_
Solid Waste Management Fund			,	
Clean & Green (Keep Pensacola Beautiful, Inc.)	40,000	40,000	40,000	40,000
Total Solid Waste Management Fund	\$40,000	\$40,000	\$40,000	\$40,000
***Available Funding	\$40,000			

^{****}Available Funding \$40,000

1 For the FY 16/17 year Foundations for the Future and PEDC are combined and will be funded from the Economic Development Fund at FY 15/16 levels.



GRANTS TO BE RECEIVED IN FY 2016/2017



Escambia County receives State and Federal Grants, which assist in funding services to residents.

STATE GRANTS

<u>Grant Name</u>	<u>Description of Grant</u>	<u>Amount</u>
Drug Court Expansion Grant	Expansion of the Drug Court Program provides early intervention and serves as a meaningful alternative to incarceration for the defendants who adequately function in the community with support.	0
FDEP Low Impact Design (LID) Monitoring Grant	State Grant to be used to monitor the storm-water runoff associated with the County One-Stop Building green roof and pervious parking lot.	77,166
FDOT-Davis Highway Corridor	Florida Department of Transportation grant for joint County and State road projects on Davis Highway.	420,000
FDOT-Operating Assistance	Florida Department of Transportation grant to assist in operating the Escambia County Transit System.	825,000
FDOT-TPO Service Development	Florida Department of Transportation grant to provide mass transit route expansion/improvements.	0
Florida Boating Improvement	State Grant for boating and maritime related improvements.	78,000
Forensic Mental Health Grant	State Grant that provides forensic mental health services to individuals with persistent mental health issues that are charged with either a misdemeanor or felony.	43,628
Mosquito & Arthropod	State Grant to be used for insecticides, parts and repairs, or as needed in the Mosquito Control operations with the exception of salaries.	33,540
OSCA CTIHO Grant in Aid	State Grant used to provide for Child Support Hearing Officers.	0
State Housing Initiatives Partnership (S.H.I.P.)	State Grant provided to Escambia County and the City of Pensacola by the State of Florida Department of Community Affairs, from Documentary Stamp Surtax revenues, for the purpose of enhancing the availability and access to affordable homeownership and rental opportunities in the local area.	5,506,347
Supplemental Nutrition Assistance Program (SNAP) Grant	State Grant that provides provides eligible food stamp recipients the opportunity to gain skills, training, education or experience that will improve employment prospects.	0
Non-Urbanized Transportation	A grant from the Florida Department of Transportation to create and develop alternative methods of mass transit in rural and non-urban areas of the County.	160,000
	TOTAL STATE GRANTS	\$7,143,681

GRANTS TO BE RECEIVED IN FY 2016/2017



FEDERAL GRANTS

Grant Name	Description of Grant	<u>Amount</u>
DCA Civil Defense Grant	These funds are for the enhancement of the county emergency management plans and programs that are consistent with the State of Florida Comprehensive Emergency Management Plan and Program.	107,464
CDBG-HUD Entitlement	The HUD funded Community Development Block Grant (CDBG) provides financial support primarily for benefit to low and moderate income families/areas of Escambia County in public infrastructure, public facilities, handicapped accessibility improvements, affordable housing initiatives, public services for elderly and disadvantaged, and fair housing and enforcement.	4,976,123
HUD-HOME Investment Partnership	The HUD funded HOME Program exclusively provides funds to support the development, enhancement and preservation of affordable housing for lower income families.	3,214,625
HUD Emergency Shelter	The HUD funded Emergency Shelter Grant is being utilized by Escambia County to provide operating support for the Loaves and Fishes Soup Kitchen Homeless Center.	195,900
HUD CDBG Housing Rehab	Community Block Development Grant used to complete additional rehabilitation work on eligible housing units.	50,000
FTA Operating Assistance	FTA funding to assist with the operating costs of the Escambia Transit System.	1,158,000
FTA Flex Funds	A Federal Transit Administration grant for operating expenses associated with the Escambia Transit System.	310,000
FTA JARC Grant	A Federal Transit Administration grant for operating expenses associated with Transit Route enhancements.	0
FTA Preventive Maintenance	A Federal Transit Administration grant to assist in maintenance initiatives to prevent damage to public transit assets.	1,640,000
ADA Capital Costs	Federal funds to assist the Escambia County Area Transit System become compliant with the Americans with Disabilities Act.	300,000
Drug Court Grant	Federal funding received from the Sheriff to be used to assist with the Drug Court Program providing early intervention and services as a meaningful alternative to incarceration for the defendants who adequately function in the community with support.	206,500
Drug Court Joint Agency Grant	Federal funding received from the Sheriff to be used to assist with the Drug Court Program providing early intervention and services.	0
EMP Federal Grant	Federal funding is intended to enhance county emergency management plans and programs that are consistent with the State Comprehensive Emergency Management Plan and Program.	110,393
	TOTAL FEDERAL GRANTS	\$12,269,005
	TOTAL STATE AND FEDERAL GRANTS	\$19,412,686