10 Adopted Budgetary Cost Summary

Constitutional Officers and Other Boards/Agencies Ade	FY2106 opted Budget	% of Total Budget	FTEs
Property Appraiser	5,488,351	1.33%	70.00
Tax Collector	4,494,357	1.09%	100.00
Clerk of Courts	2,814,369	0.68%	42.63
Sheriff	53,827,132	13.06%	700.00
Supervisor of Elections	2,339,041	0.57%	15.00
Tourist Development	8,245,000	2.00%	0
County Attorney	1,463,020	0.35%	13.00
Medical Examiner	847,370	0.21%	0
Public Health Unit	337,649	0.08%	0
Merit System Protection Board	48,000	0.01%	0
Board of County Commissioners	1,221,060	0.30%	10.00
State Attorney	661,331	0.15%	0
Public Defender	332,330	0.08%	0
Court Administration	2,557,176	0.62%	14.00
Regional Conflict Counsel	0	0.00%	0
Guardian Ad Litem	0	0.00%	0
Subtotal	84,626,186	20.53%	964.63

Departments (BCC Controlled)

- op			
County Administration	1,226,635	0.30%	9.00
Corrections	43,889,454	10.65%	581.00
Neighborhood & Human Services	s 16,003,752	3.88%	21.00
Natural Resources Management	4,259,300	1.03%	59.00
Human Resources	25,240,896	6.12%	15.00
Information Technology	3,500,131	0.85%	22.00
Management and Budget	10,468,724	2.54%	18.00
Development Services	2,019,214	0.49%	28.00
Facilities Management	10,051,099	2.44%	66.00
Public Works	24,966,649	6.06%	227.00
Public Safety	39,581,299	9.60%	441.00
Parks & Recreation	1,392,295	0.34%	26.00
Community & Media Relations	367,724	0.09%	4.00
Economic Development	640,000	0.16%	0
Escambia County Area Transit	10,908,043	2.65%	0
Grants	1,481,976	0.36%	0
Northwest Florida Library	5,268,060	1.28%	77.00
Solid Waste/County Landfill	19,223,599	4.66%	47.00
Building Services	4,293,917	1.04%	63.00
Pensacola Bay Center	6,889,946	1.67%	0
Subtotal	231,672,803	56.20%	1,704.00
Total Operating Budget	316,298,989	76.73%	
Total Non Departmental	F1 002 024	12 /00/	

Total County Budget	412,201,220	100.00%	2,668.63
Total Debt Service	10,661,864	2.59%	
Local Option Sales Tax	34,146,533	8.28%	
Total Non-Departmental	51,093,834	12.40%	
	310,298,989	70.7570	





Citizen's Guide to the Adopted FY16 Budget

Top 10 Things to Know

	Escambia County Governance
2	Our Goals
3	Total Budget FY12-FY16
ļ	Where Do Your Property Taxes Go?
5	Millage Rate
5	Major Revenues
7	Adopted Total Budget
3	Capital Improvement Program Projects by Department
)	Constitutional Officers' Budgets
LO	Adopted Budgetary Cost Summary

· · ·

> ✓ Ex

Exceeding expectations and leading the way through excellence in service and quality of life.

1 Escambia County Governance

2016 Board of County Commissioners

Grover C. Robinson, IV, Chair District 4 Commissioner

Wilson Robertson, Vice Chair District 1 Commissioner

Doug Underhill District 2 Commissioner

Lumon May District 3 Commissioner

Steven Barry District 5 Commissioner

County Administrator

Jack Brown

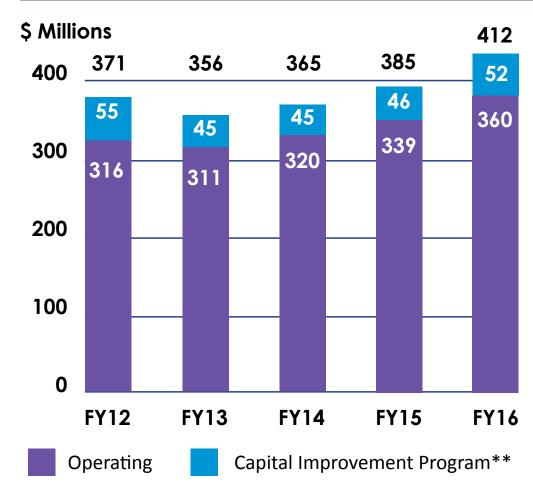


2 Our Goals

- Improve Customer Service
- Restore Public Trust, Confidence
- Improve Economic Development
- Maintain Infrastructure
- Fiscal Accountability

Vision

3 Total Budgets FY12-16



** Capital Improvement Program includes Capital and Debt Service

Where Do Your **Property Taxes Go?**

4





FY16 Escambia County (Unincorporated)

Escambia County Escambia Cour 43.0 3.1 Sheriff MSTU

Library MSTU 2.3

48.4¢

Districts

Water Management .2

.2¢

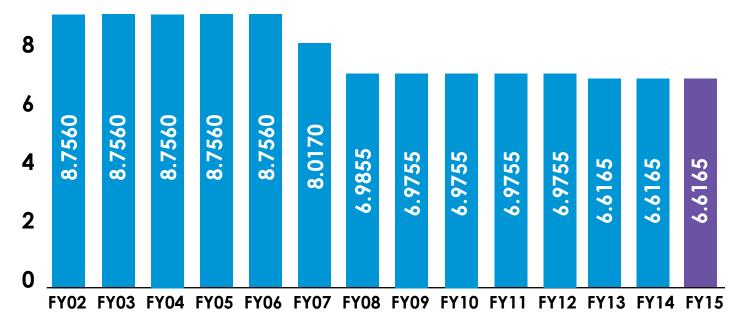
Escambia County School Board School (State) 36.1 15.3 School (Loc

51.4¢

5 Millage Rate*

Escambia County's FY15 countywide millage rate is 6.6165. Other Florida millage rates range from 3.1275 (Monroe County) to 10.0 (Dixie, Hamilton, Liberty, Madison and Union Counties).

10 Escambia Countywide Millage Rate



FY15 Millage Rates for Municipalities and Districts in Escambia County

City of Pensacola = 4.2895 Town of Century = 0.9006 NWFL Water Management = 0.0378 **Escambia School District:** By Local Board = 2.114 **By State Law = 4.999**

> *Millage Rate - the tax rate that is applied to the assessed value of real estate. One mill is equivalent to \$1 in taxes per \$1,000 in taxable value. For example, if your property has a taxable value of \$100,000, and your assessed a a 1 mill tax rate, you'll pay \$100 in taxes. To calculate your actual tax bill based on the millage rate, take that rate, multiply it by the taxable value of your property, then divide by 1,000.

DEFINITIONS debt.

Capital - Purchase of land, construction of buildings, major improvements and construction of basic infrastructure. **Reserves** - Funds that cannot be appropriated and spent or that are legally limited to use for a particular purpose. **Transfers** - Funds transferred from one fund to another to assist in financing the services of the recipient fund. **Operating** - expenses that are ongoing costs of providing government services as well as the maintenance and operations of facilities and infrastructure.

6

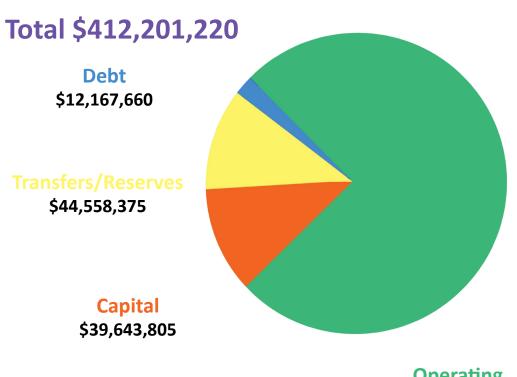
Property Local Option Half-Cent State Reve Local Opti Commerc Electric Fr Tourist De Fire MSBL Library MS TOTAL

7

Major Revenues

	FY15	FY16
ŀ	Adopted Budget	Adopted Budget
Taxes (Ad Valorem)	100,907,115	104,939,534
ion Sales Tax (LOST)	34,997,700	35,522,666
Sales Tax	21,061,000	21,350,000
enue Sharing	7,541,758	7,320,000
ion Gas Tax (LOGT)	6,850,000	6,875,000
ial Hauler Tipping Fees	9,375,000	8,900,000
ranchise Fees	10,400,000	11,000,000
evelopment Tax	7,589,039	8,100,000
J	11,591,000	13,201,049
STU	5,105,949	5,310,326
	\$215,418,561	\$222,518,575

Adopted Total Budget



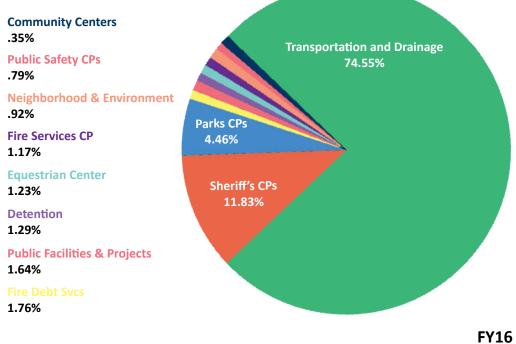
Operating \$315,831,380

Debt - Funds used to account separately for the principal and interest payments on bonds, commercial paper and other

LOST Capital Improvement 8 **Projects by Department**

Total \$34,146,533

Departments



Dublic Facilities and Duciests	ÉFFO DOF
Public Facilities and Projects	\$558,835
Transportation and Drainage	\$25,455,851
Neighborhood and Environmental Projects	\$315,000
Detention	\$440,000
Community Centers	\$118,370
Fire Services Capital Projects	\$398,659
Fire LOST Debt Services	\$600,000
Public Safety Capital Projects	\$269,503
Parks Capital Projects	\$1,521,502
Equestrian Center LOST	\$420,830
Sheriff's Capital Projects	\$4,037,983

Adopted Budget

Constitutional Officers 9 **Total Budgets**

Sheriff	\$53,827,132
Property Appraiser	\$5,488,351
Tax Collector	\$4,494,1357
Clerk of Courts	\$2,814,369
Court Administration	\$2,557,176
Supervisor of Elections	\$2,339,041
Board of County Commissioners	\$1,221,060
State Attorney	\$611,331
Public Defender	\$332,330
Regional Conflict Counsel	\$0
Guardian Ad Litem	\$0