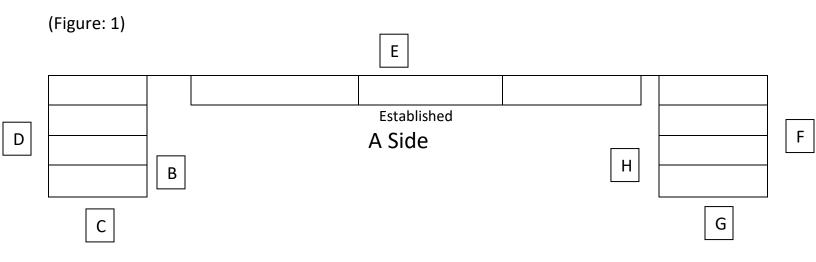
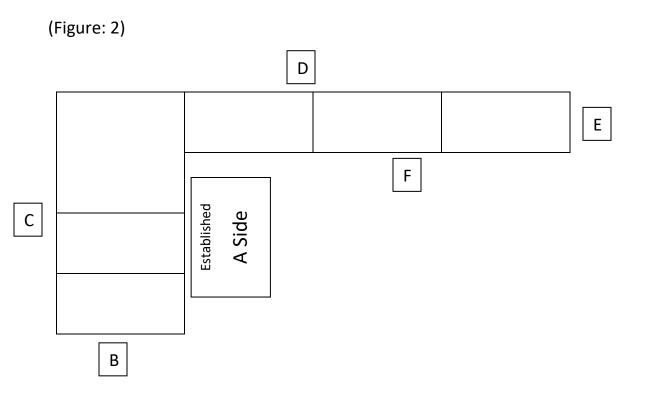
# <u>Labeling Sides – Abnormal shaped buildings</u>





## **Labeling Exposures**

Single story pod-style quadplex

(Figure: 3)

C1	C2
B1	(Fire Apartment) A1

### A Side

#### Single story row houses or strip mall

(Figure: 4)

B2	B1	(Fire apartment) A1	D1	D2
----	----	------------------------	----	----

## A Side

#### Multi story Apartments (Demonstrating stacking numbers)

(Figure: 5)

Division 2	Division 2	Division 2	Division 2	Division 2
B2	B1	A1	D1	D2
Division 1	Division 1	(Fire Apartment)	Division 1	Division 1
B2	B1	A1	D1	D2

A Side

### (Figure: 6)

| Division 2       |
|------------|------------|------------|------------|------------------|
| B4         | В3         | B2         | B1         | A1               |
| Division 1 | Division 1 | Division 1 | Division 1 | (Fire Apartment) |
| B4         | В3         | B2         | B1         | A1               |

# A Side

### (Figure: 7)

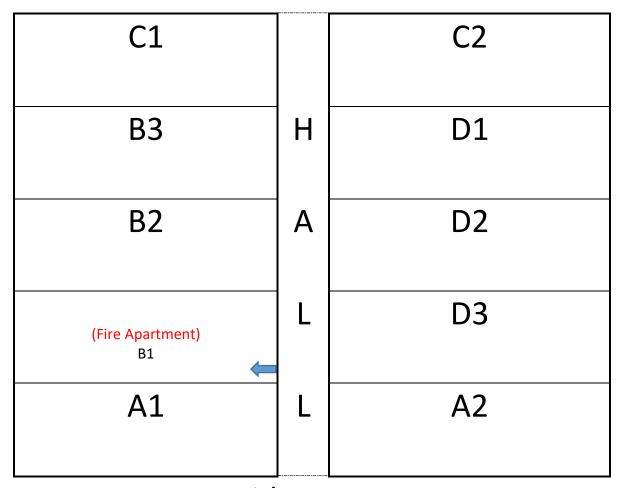
Division 2	Division 2	Division 2	Division 2	(Fire Apartment)
B4	В3	B2	B1	A1
Division 1				
B4	В3	B2	B1	A1

# A Side

(Figure: 8)

	B1		B2
	A3	Н	C1
Established A Side	A2	Α	C2
	(Fire Apartment) A1	L	C3
	D1	L	D2

(Figure: 9)



A Side

(Figure: 10)

B1	B2
HALL/S	STAIRS
A2	C1
Fire Apartment A1	C2
HALL/S	STAIRS
D1	D2

Established
A Side

#### U- Shaped strip mall

(Figure: 11)

	B1	Fire	H1	
B2				H2
		Established		
		A Side		
В3				Н3
B4				H4

(Figure: 12)

B1	Fire	H1	H2	Н3
B2		Established		H4
В3	A Side			H5
B4				Н6

#### **Detached building exposures**

(Figure: 13)

Exposure B/C Exposure C Exposure C/D

Exposure B

Fire

Exposure D

Exposure A/B Exposure A

A Side

Exposure A/D